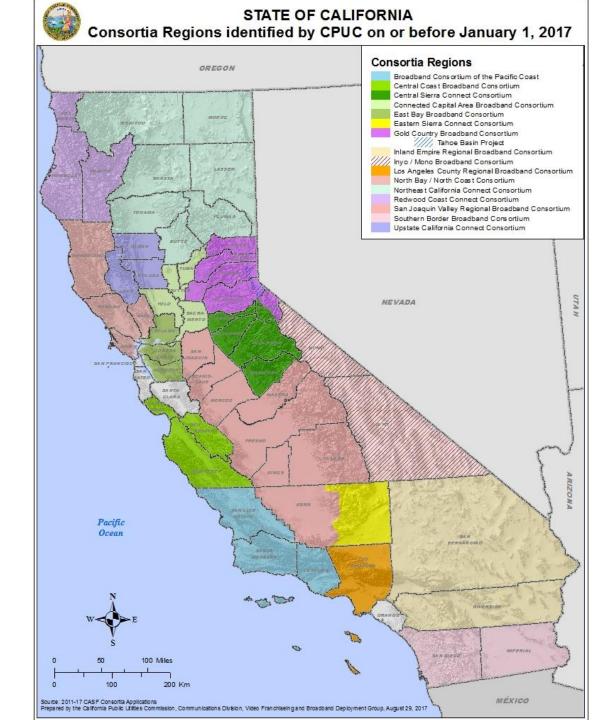


California Advanced Services Fund

Eligible High Density
Census Blocks
by
Broadband Consortia



Crescent City Hoopa Beatrice



Crescent City Del Norte County

Unserved Households – 46

Population – 108

Median Household Income - \$45,184.00

Density of Eligible Housing Units per Sq.Mi.

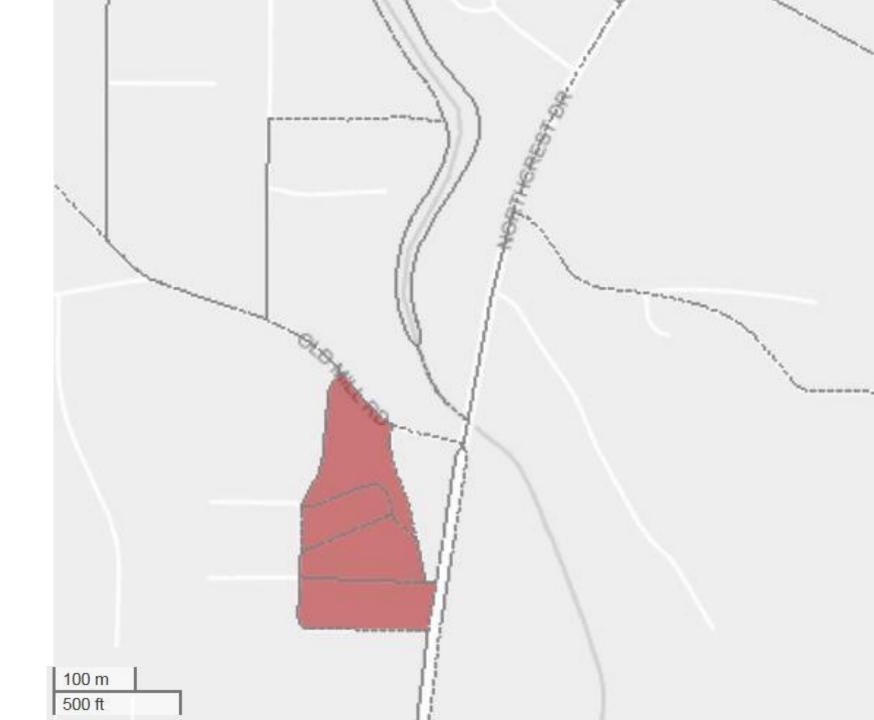
1 - 5

5 - 1

10 - 50

50 - 150

150 - 300



Hoopa Humboldt County

Unserved Households – 182

Population – 608

Median Household Income - \$29,486

CAFII Provider - Frontier

Density of Eligible Housing Units per Sq.Mi.

1 - 5

5 - 10

10 - 50

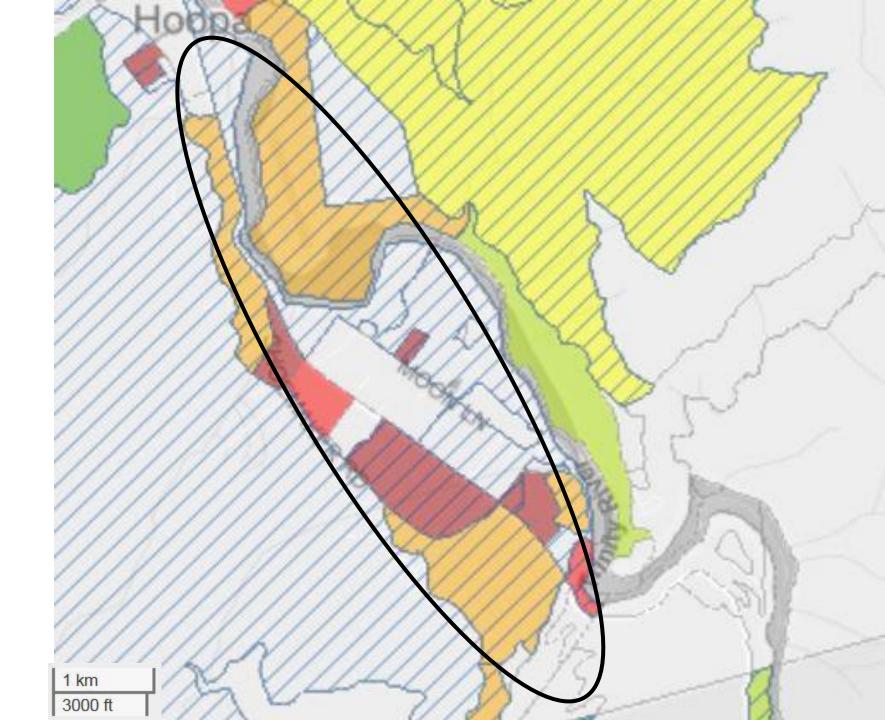
50 - 150

150 - 300

300 or Greater

CAFII Auction 903 Results

CASF Approved Last Mile Projects



Beatrice Humboldt County

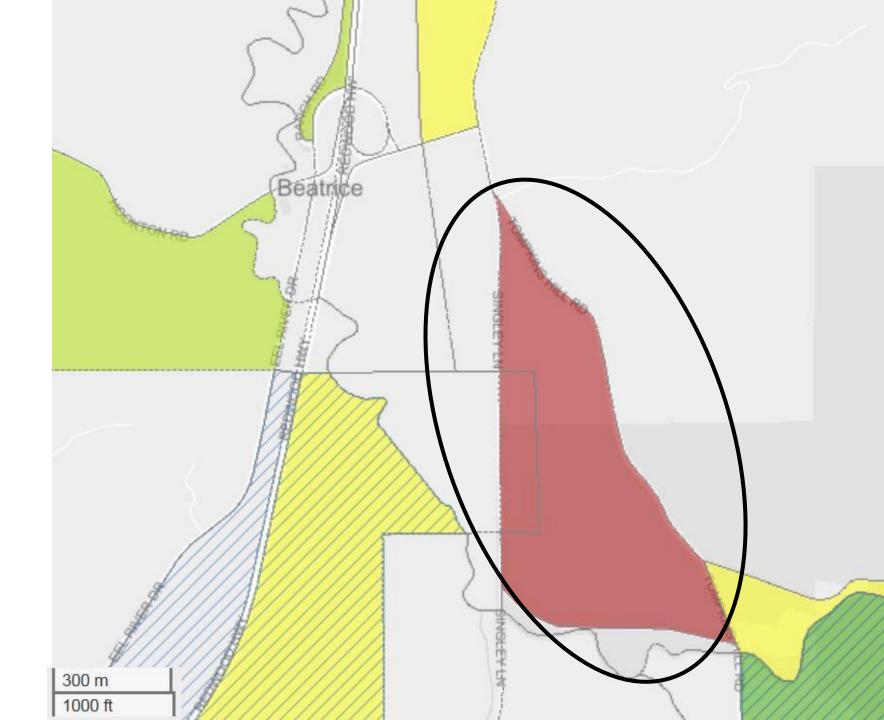
Unserved Households – 121

Population – 305

Median Household Income - \$47,424

CAF II Provider – AT&T

- 1 5
- 5 10
- 10 50
- 50 150
- 150 300
- 300 or Greater
- CAFII Auction 903 Results
- CASF Approved Last Mile Projects



Los Molinos Centerville Kett



Los Molinos Tehama County

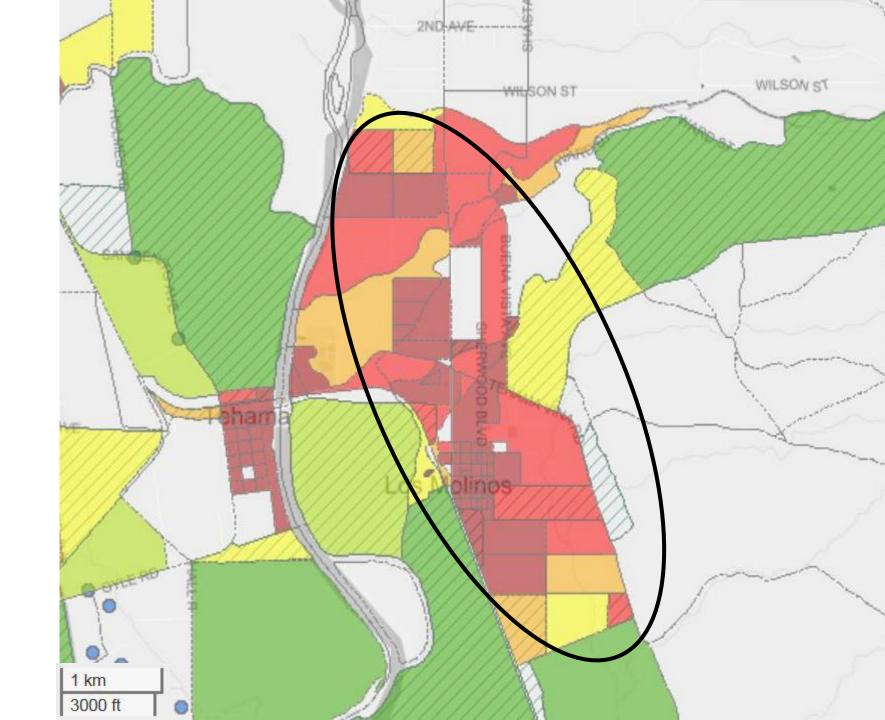
Unserved Households – 959

Population – *2,418*

Median Household Income - \$50,811

CAF II Provider – *Cal.Net*

- 1 5
- 5 10
- 10 50
- 50 150
- **150 300**
- 300 or Greater
- CAFII CAM43 Supported Locations
- CAFII Auction 903 Results
- CASF Approved Last Mile Projects



Centerville Shasta County

Unserved Households – 778

Population – *2,063*

Median Household Income - \$64,208

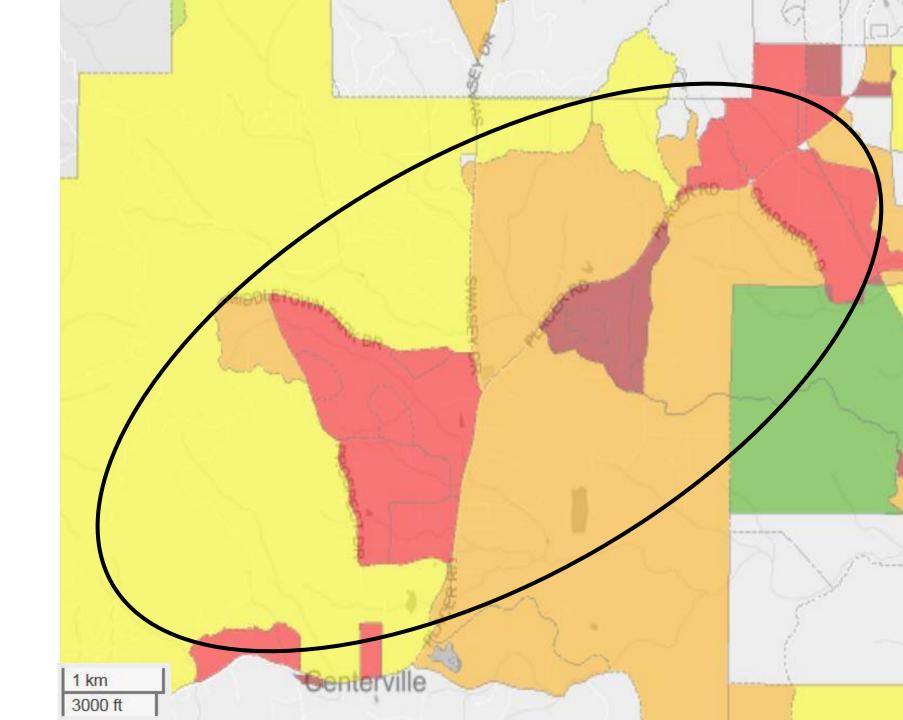
Density of Eligible Housing Units per Sq.Mi.

1 - 5 5 - 10

10 - 50

50 - 150

150 - 300



Kett Shasta County

Unserved Households – 410

Population – *942*

Median Household Income - \$55,601

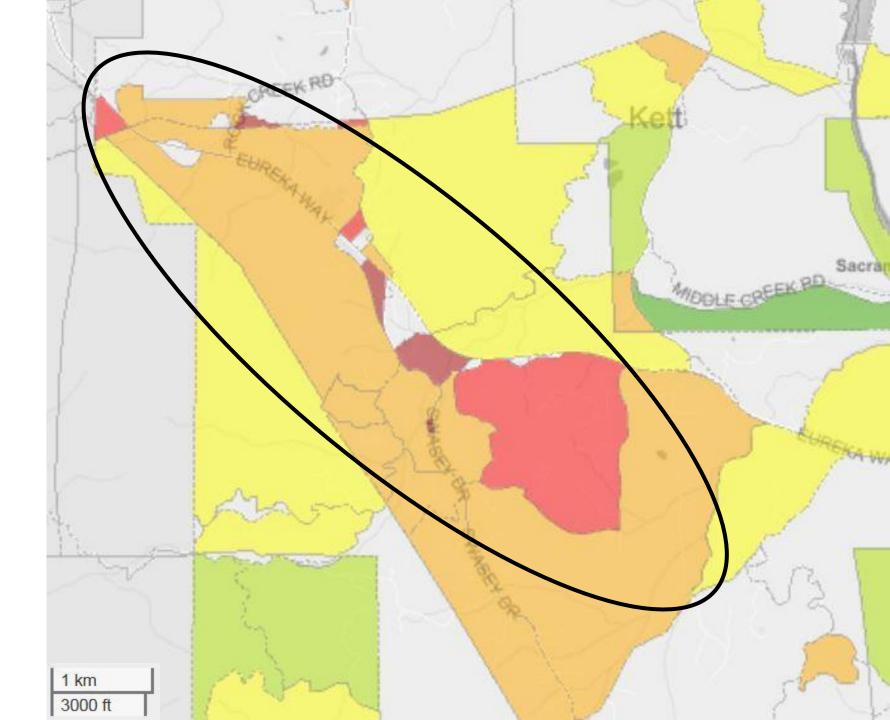
Density of Eligible Housing Units per Sq.Mi.

1 - 5

5 - 10 10 - 50

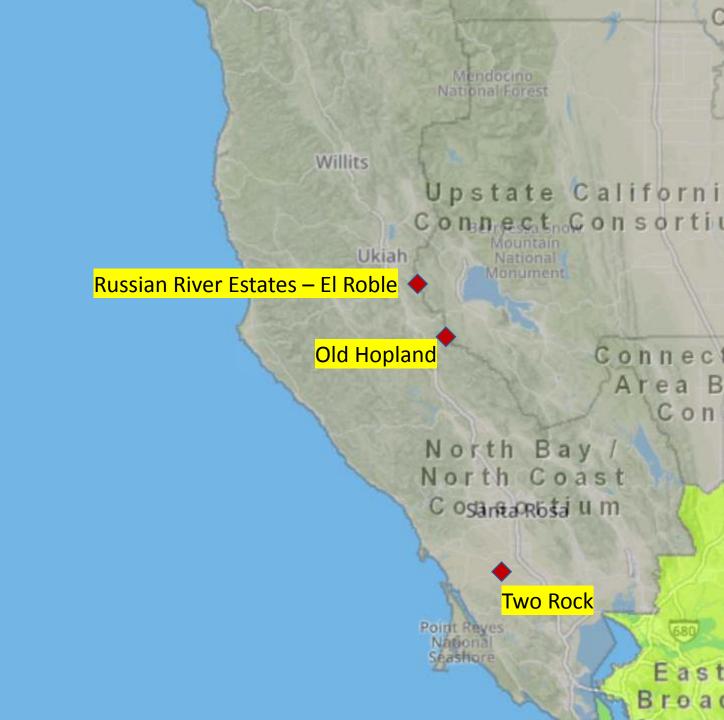
50 - 150

150 - 300



North Bay North Coast Broadband Consortium

Russian River Estates/El Roble
Old Hopland
Two Rock



North Bay North Coast Broadband Consortium

Russian River Estates – El Roble Mendocino County

Unserved Households – 86

Population – 220

Median Household Income - \$44,167

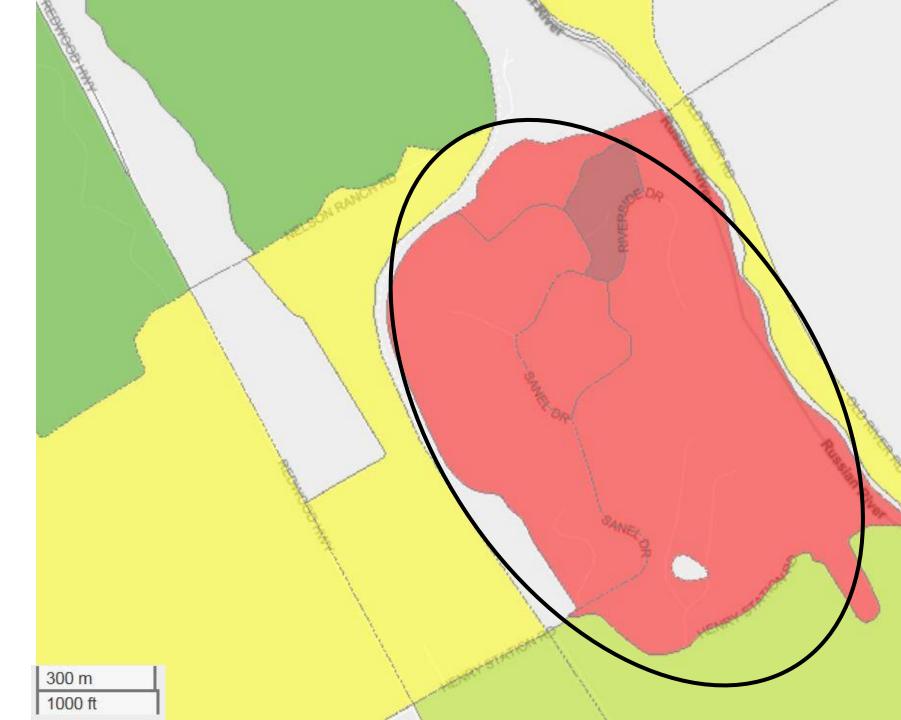
Density of Eligible Housing Units per Sq.Mi.

5 - 10

10 - 50

50 - 150

150 - 300



North Bay North Coast Broadband Consortium

Old Hopland Mendocino County

Unserved Households – 97

Population – 306

Median Household Income - \$51,750

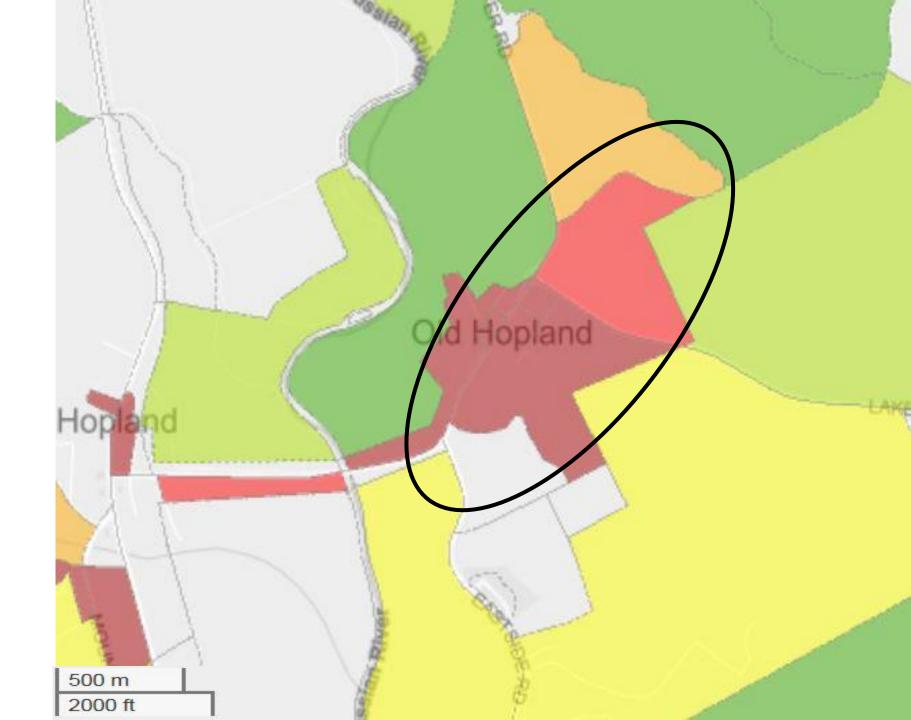
Density of Eligible Housing Units per Sq.Mi.

1 - 5

10 - 50

50 - 150

150 - 300



North Bay North Coast Broadband Consortium

Two Rock Sonoma County

Unserved Households – 109

Population – 417

Median Household Income - \$81,719

CAF II Provider – AT&T

- 1 5
- 5 10
- 10 50
- 50 150
- 150 300
- 300 or Greater
- CAFII CAM43 Supported Locations
- CAFII Auction 903 Results
- CASF Approved Last Mile Projects



Elk Creek Nice Middletown



Elk Creek Glenn County

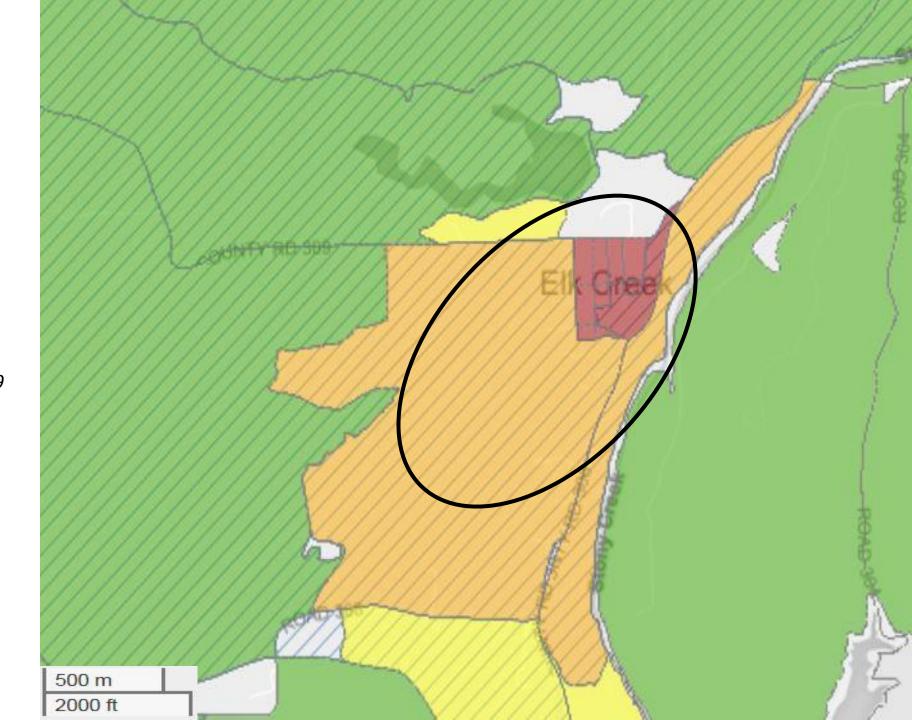
Unserved Households – 60

Population – 136

Median Household Income – \$50,179

CAF II Provider – AT&T

- 1 5
- 5 10
- 10 50
- 50 150
- 150 300
- 300 or Greater
- CAFII Auction 903 Results
- CASF Approved Last Mile Projects



Nice Lake County

Unserved Households – 212

Population – *525*

Median Household Income – \$45,083

Density of Eligible Housing Units per Sq.Mi.

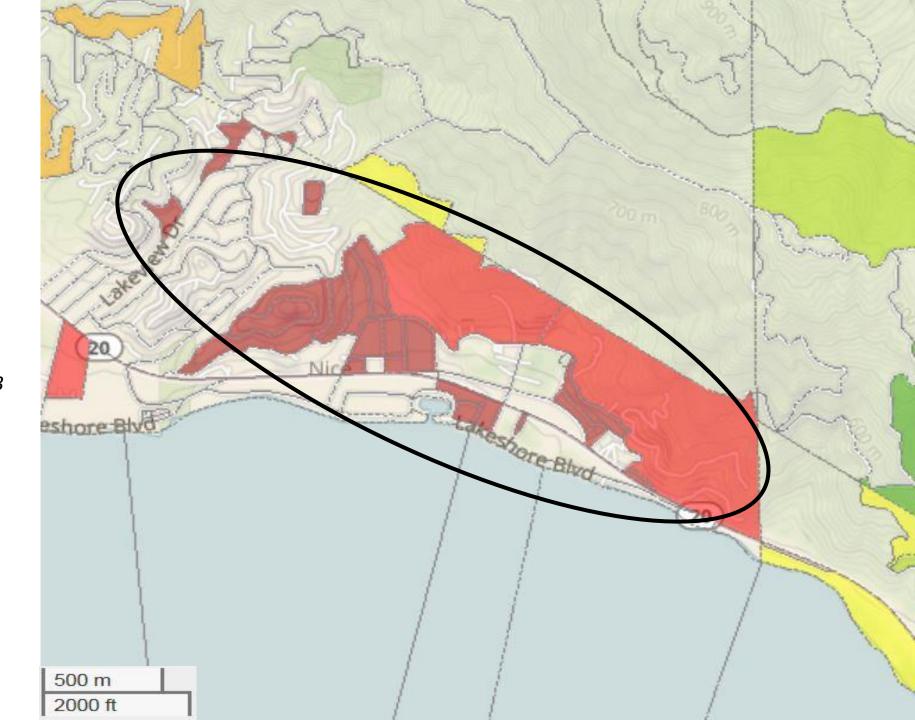
1 - 5

5 - 10

10 - 50

50 - 150

150 - 300



Middletown Lake County

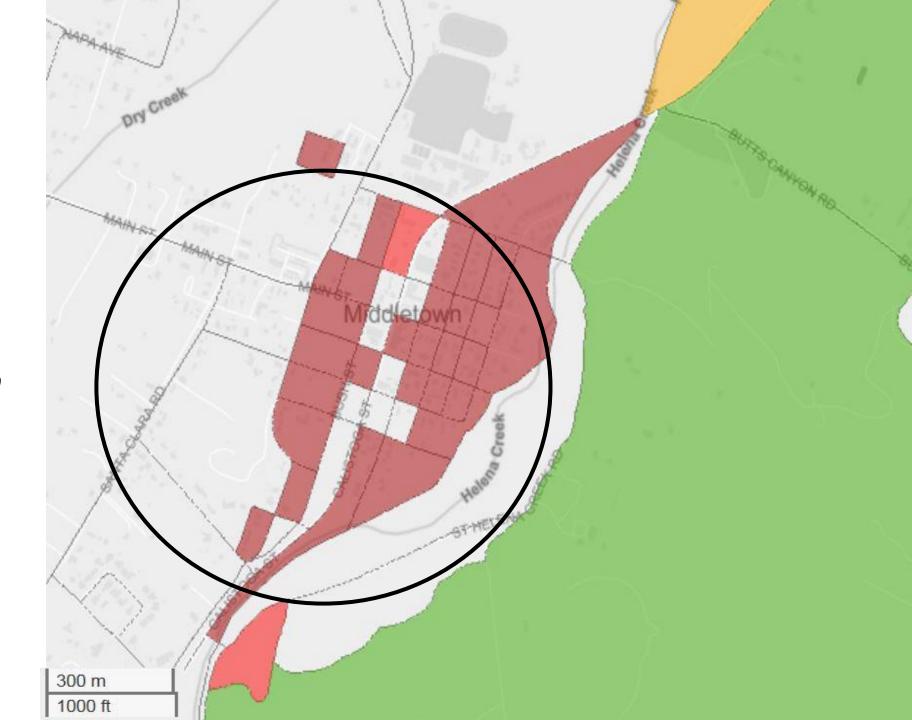
Unserved Households – 148

Population – 413

Median Household Income – \$40,320

Density of Eligible Housing Units per Sq.Mi.

1 - 5 5 - 10 10 - 50 50 - 150 150 - 300 300 or Greater



Connected Capitol Area Broadband Consortium

Knights Landing Rancho Murieta Ramona (Sacramento)



Connected Capitol Area Broadband Consortium

Knights Landing
Yolo and Sutter Counties

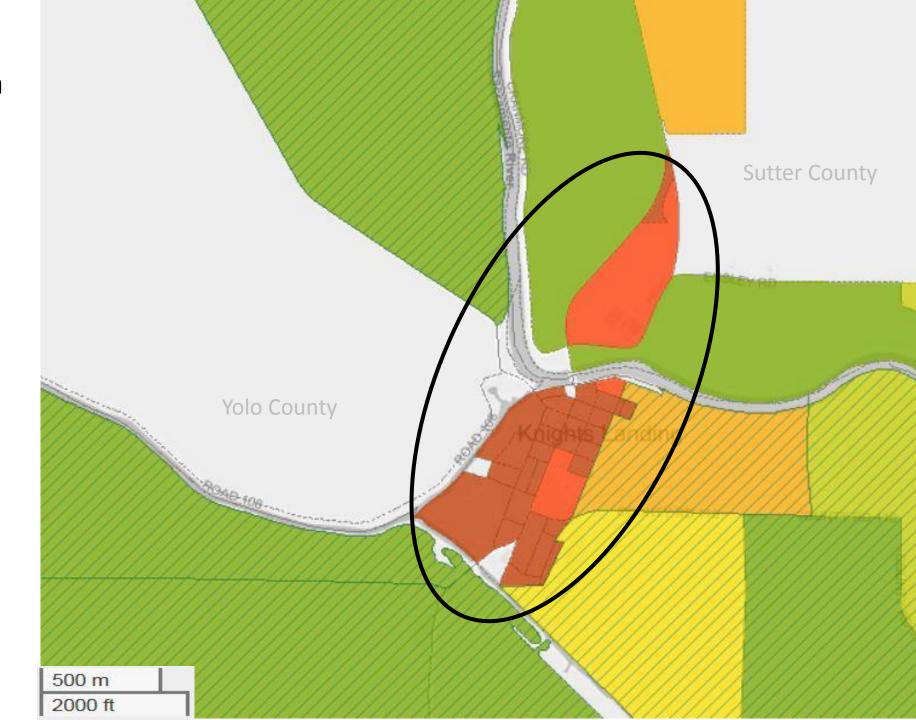
Unserved Households – 310

Population – *1,269*

Median Household Income – \$47,089

CAF II Provider – *Cal.Net*

- 1 5
- 5 10
- 10 50
- 50 150
- 150 300
- 300 or Greater
- ☑ CAFII CAM43 Supported Locations
- CAFII Auction 903 Results
- CASF Approved Last Mile Projects



Connected Capitol Area **Broadband Consortium**

Rancho Murieta Sacramento County

Unserved Households – 1,774

Population – 4,410

Median Household Income – \$99,420

CAF II Provider – AT&T

Density of Eligible Housing Units per Sq.Mi.

5 - 10

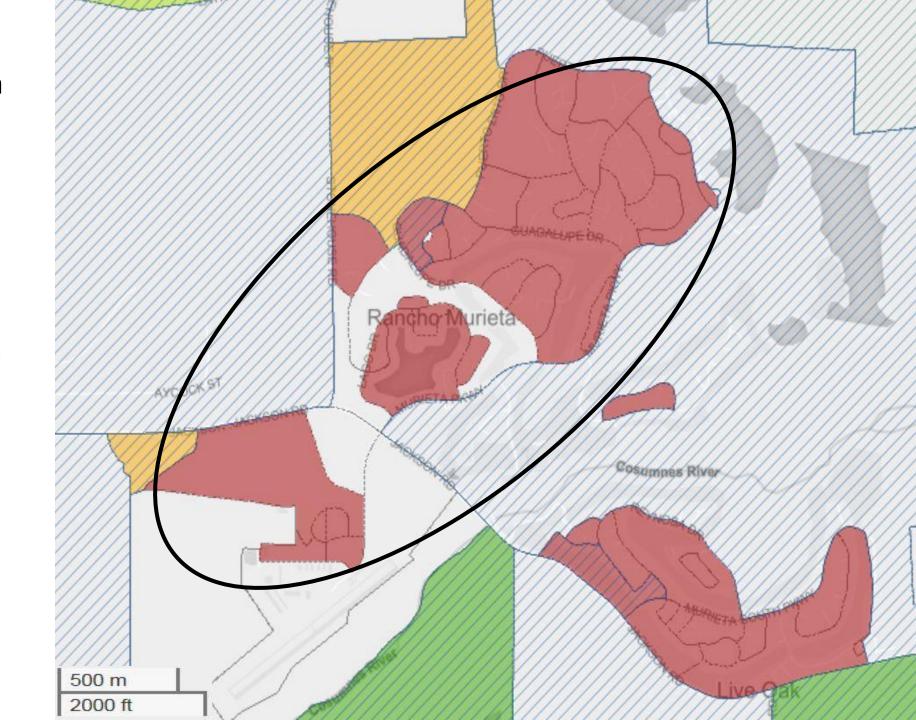
10 - 50

50 - 150 150 - 300

300 or Greater

CAFII Auction 903 Results

CASF Approved Last Mile Projects



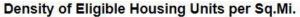
Connected Capitol Area Broadband Consortium

Ramona Sacramento County

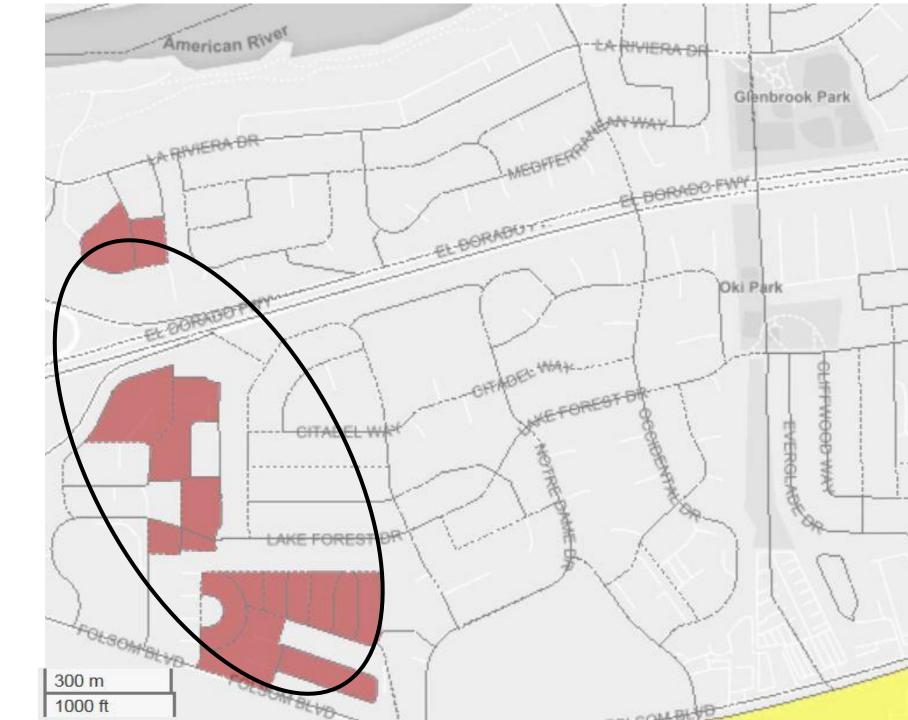
Unserved Households – 324

Population – *636*

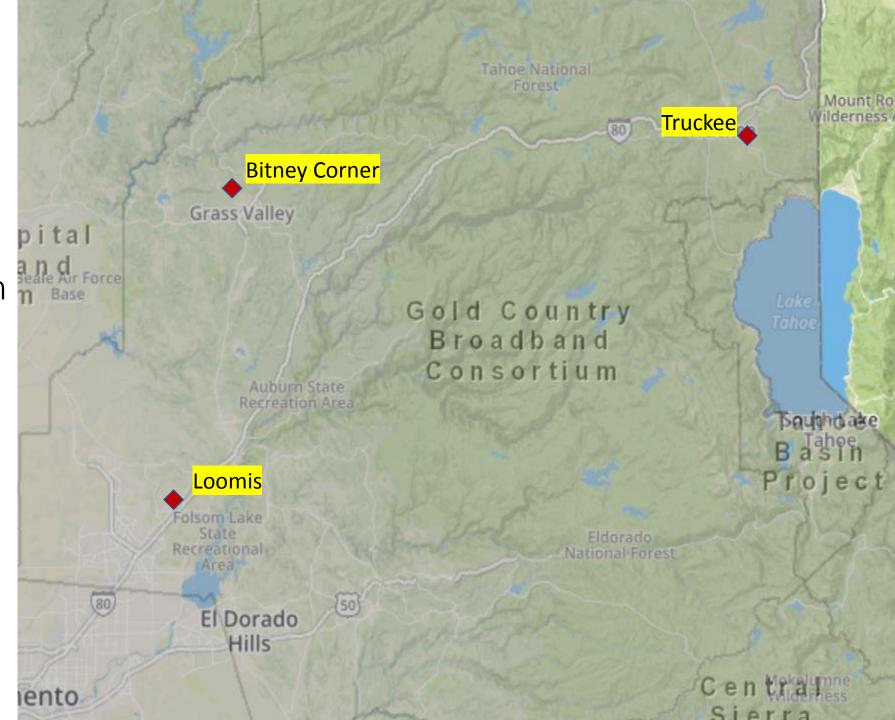
Median Household Income – \$42,048



1 - 5 5 - 10 10 - 50 50 - 150 150 - 300 300 or Greater



Truckee Bitney Corner Loomis



Truckee Nevada County

Unserved Households – 198

Population – *475*

Median Household Income – \$70,222

Density of Eligible Housing Units per Sq.Mi.

5 - 10

10 - 50

50 - 150

150 - 300



Bitney Corner Nevada County

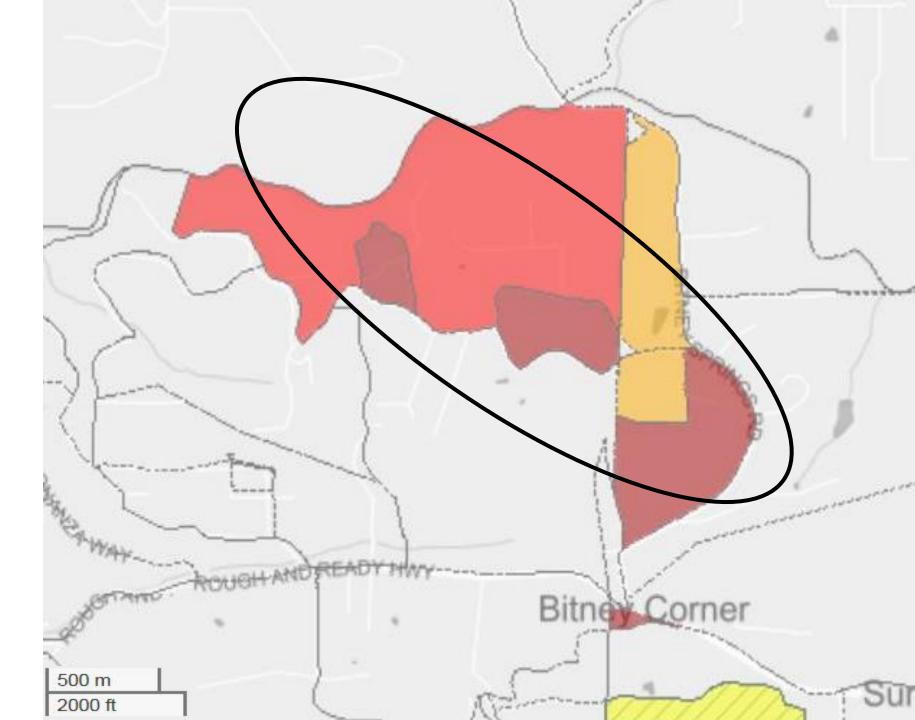
Unserved Households – 73

Population – *173*

Median Household Income – \$67,921

CAF II Provider – *Cal.Net*

- 1 5
- 5 10
- 10 50
- 50 150
- 150 300
- 300 or Greater
- CAFII Auction 903 Results
- CASF Approved Last Mile Projects



Loomis
Placer County

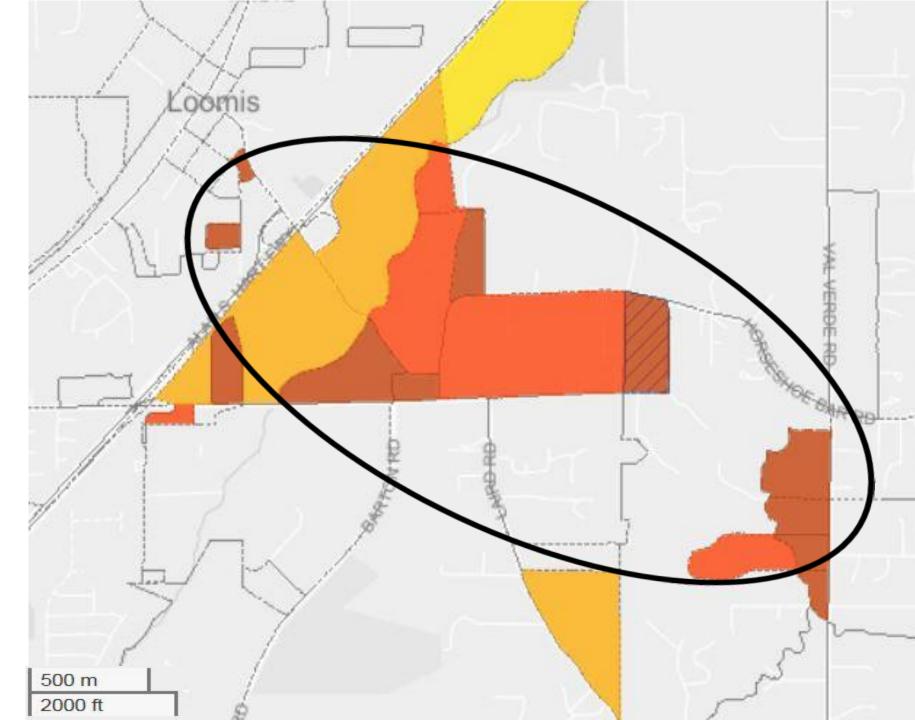
Unserved Households – 142

Population – 384

Median Household Income – \$73,750

CAF II Provider – AT&T

- 1 5
- 5 10
- 10 50
- 50 150
- 150 300
- 300 or Greater
- CAFII CAM43 Supported Locations
- CAFII Auction 903 Results
- CASF Approved Last Mile Projects



Mammoth Lakes Independence Lone Pine



Mammoth Lakes Mono County

Unserved Households – 88

Population – 239

Median Household Income – \$68,205

Density of Eligible Housing Units per Sq.Mi.

1 - 5

5 - 10

10 - 50

50 - 150

150 - 300



Independence Inyo County

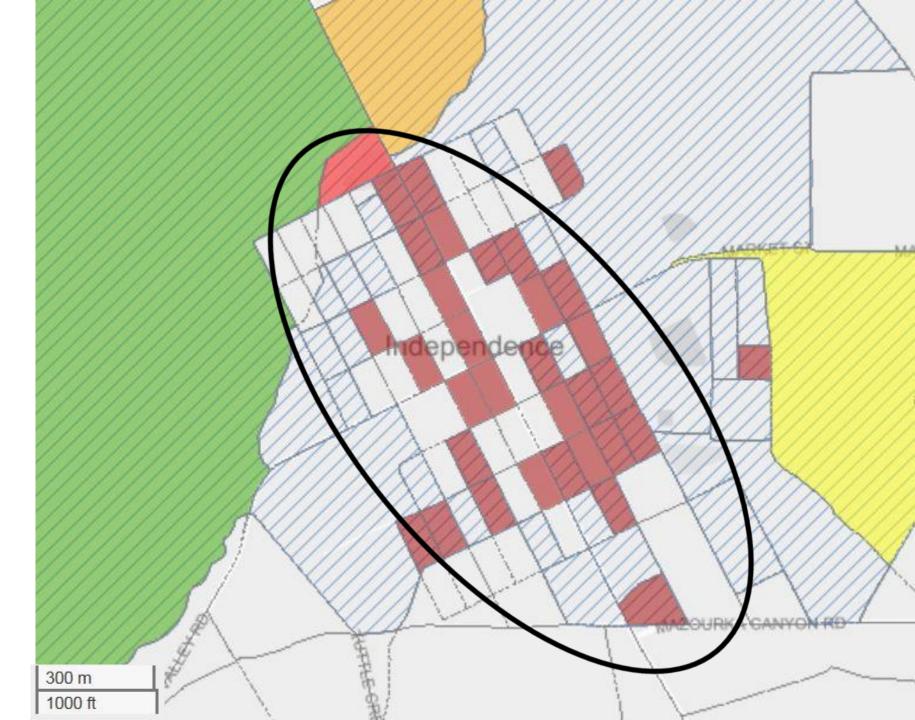
Unserved Households – 85

Population – 187

Median Household Income – \$35,938

CAFII Provider - Frontier

- 1 5
- 5 10
- 10 50
- 50 150
- 150 300
- 300 or Greater
- CAFII Auction 903 Results
- CASF Approved Last Mile Projects



Lone Pine Inyo County

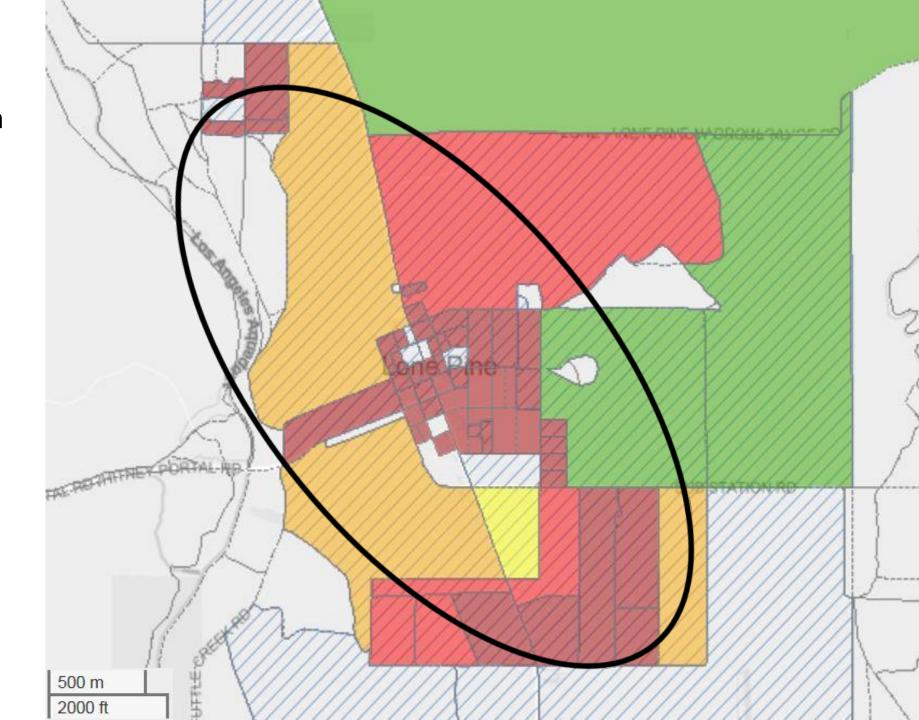
Unserved Households – 608

Population – *1,458*

Median Household Income – \$35,938

CAFII Provider - Frontier

- 1 5
- 5 10
- 10 50
- 50 150
- 150 300
- 300 or Greater
- CAFII CAM43 Supported Locations
- CAFII Auction 903 Results
- CASF Approved Last Mile Projects



River Pines Sonora Ranchettes Second Garrotte



River Pines Amador County

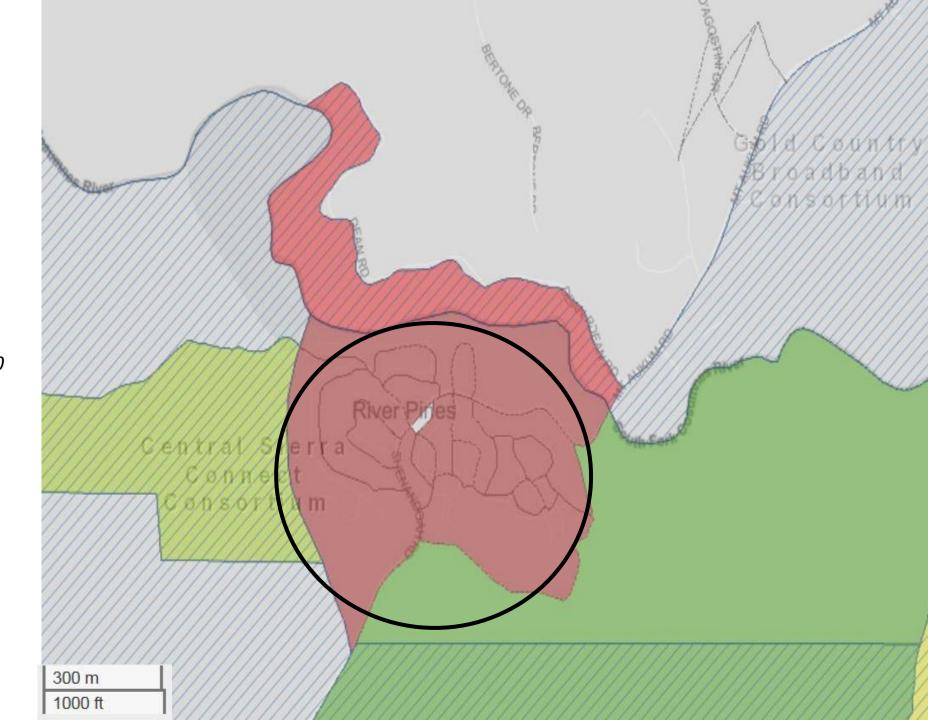
Unserved Households – 156

Population – *374*

Median Household Income – \$49,750

CAF II Provider – AT&T

- 5 10
- 10 50
- 10 50
- 50 150
- 150 300
- 300 or Greater
- CAFII CAM43 Supported Locations
- CAFII Auction 903 Results
- CASF Approved Last Mile Projects



El Portal Mariposa County

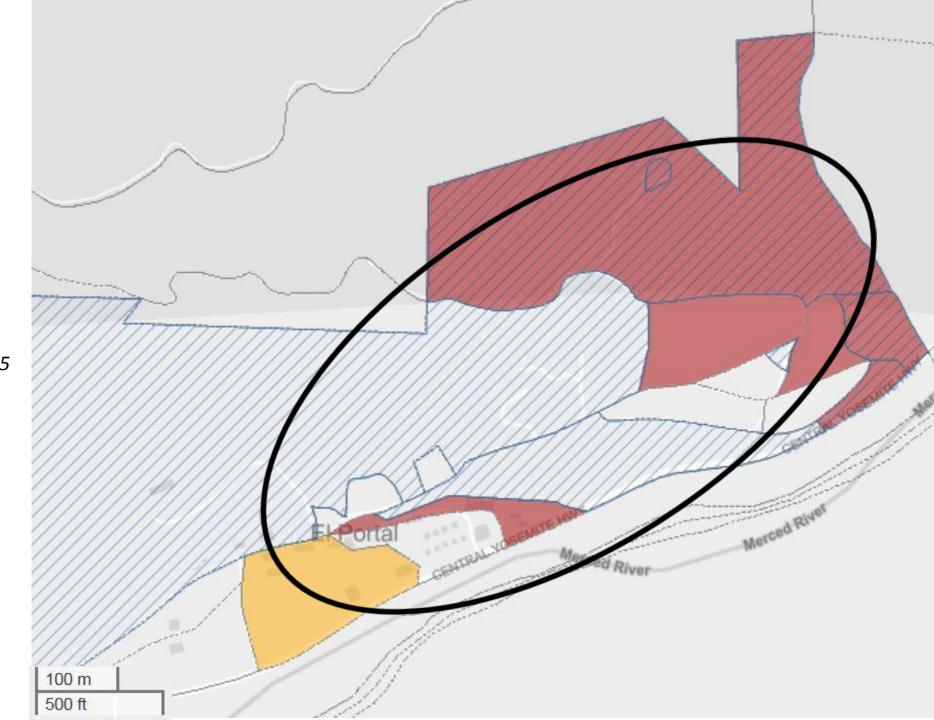
Unserved Households – 54

Population – 111

Median Household Income – \$83,125

CAF II Provider – AT&T

- 5 10
- 10 50
- 50 150
- 150 300
- 300 or Greater
- CAFII CAM43 Supported Locations
- CAFII Auction 903 Results
- CASF Approved Last Mile Projects



Second Garrotte Mariposa County

Unserved Households – 53

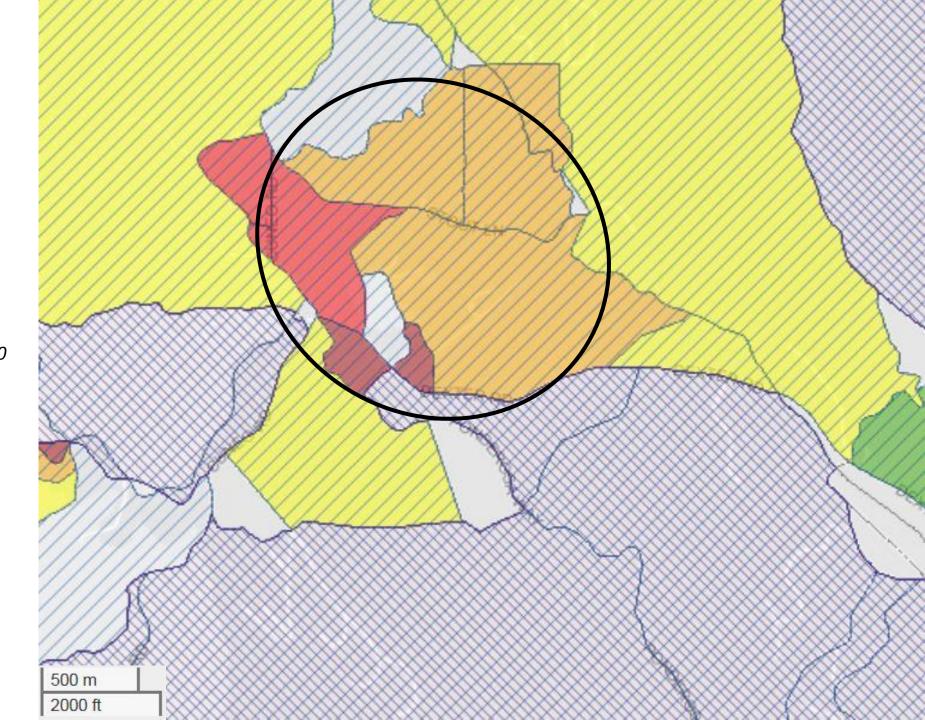
Population – *120*

Median Household Income – \$41,250.00

CAF II Provider – AT&T

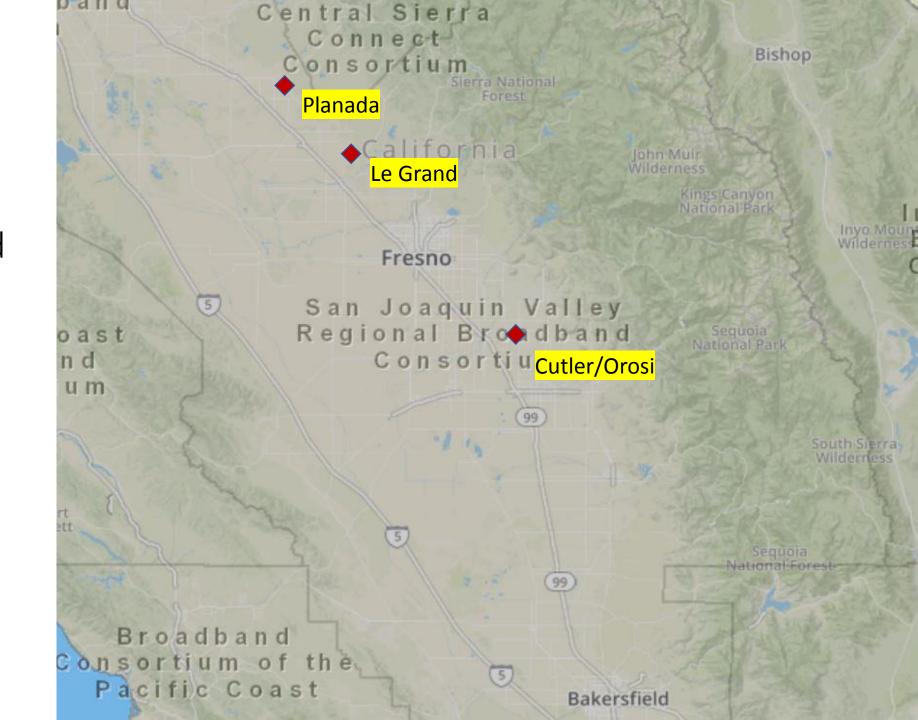
CASF Provider – Cal.Net

- 1 5
- 5 10
- 10 50
- 50 150
- 150 300
- 300 or Greater
- CAFII CAM43 Supported Locations
- CAFII Auction 903 Results
- CASF Approved Last Mile Projects



San Joaquin Valley Regional Broadband Consortium

> Planada Le Grand Cutler/Orosi



San Joaquin Valley Regional Broadband Consortium

Planada Merced County

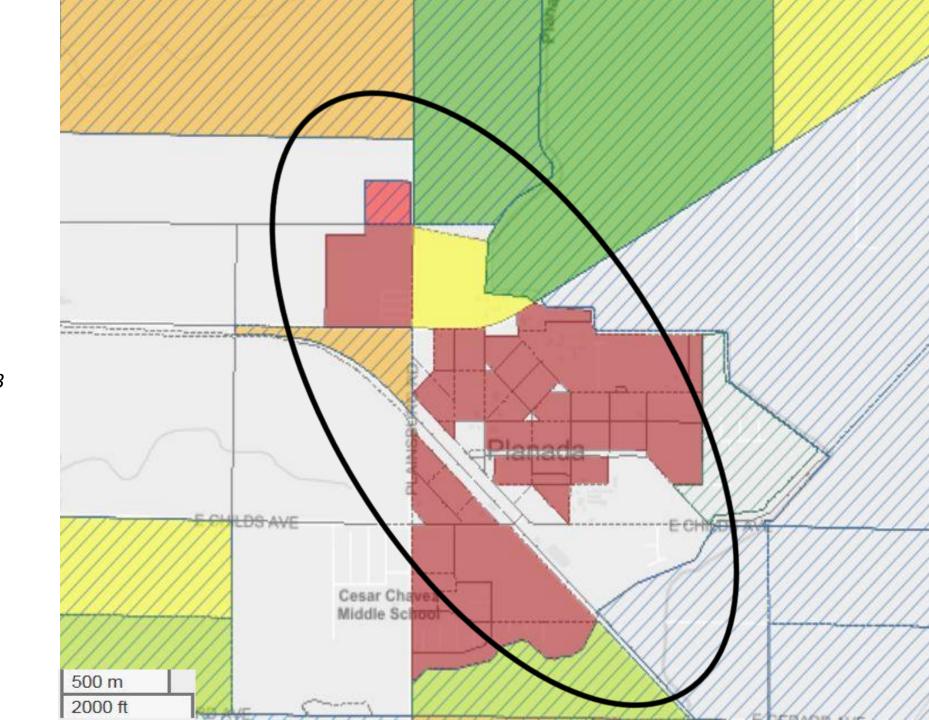
Unserved Households – 803

Population – 3,404

Median Household Income – \$40,333

CAF II Provider – *AT&T, Cal.Net*

- 1 5
- 5 10
- 10 50
- 50 150
- 150 300
- 300 or Greater
- CAFII CAM43 Supported Locations
- CAFII Auction 903 Results
- CASF Approved Last Mile Projects



San Joaquin Valley Regional Broadband Consortium

Le Grand Merced County

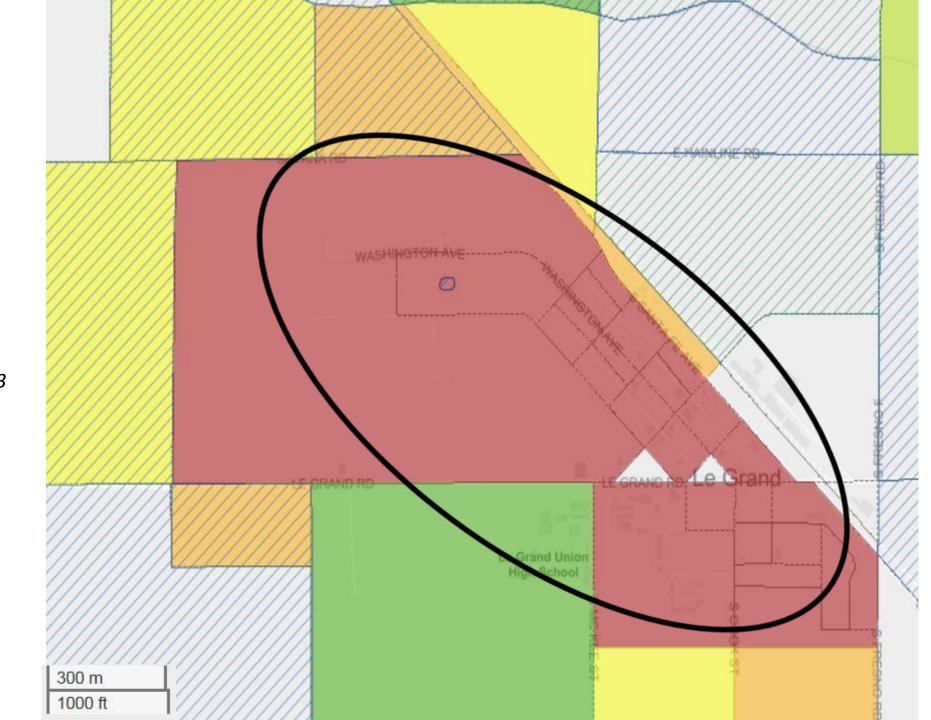
Unserved Households – 425

Population – *1,636*

Median Household Income – \$40,333

CAF II Provider – AT&T, Cal.Net

- 1 5
- 5 10
- 10 50
- 50 150
- 150 300
- 300 or Greater
- CAFII CAM43 Supported Locations
- CAFII Auction 903 Results
- CASF Approved Last Mile Projects



San Joaquin Valley Regional Broadband Consortium

Cutler - Orosi Tulare County

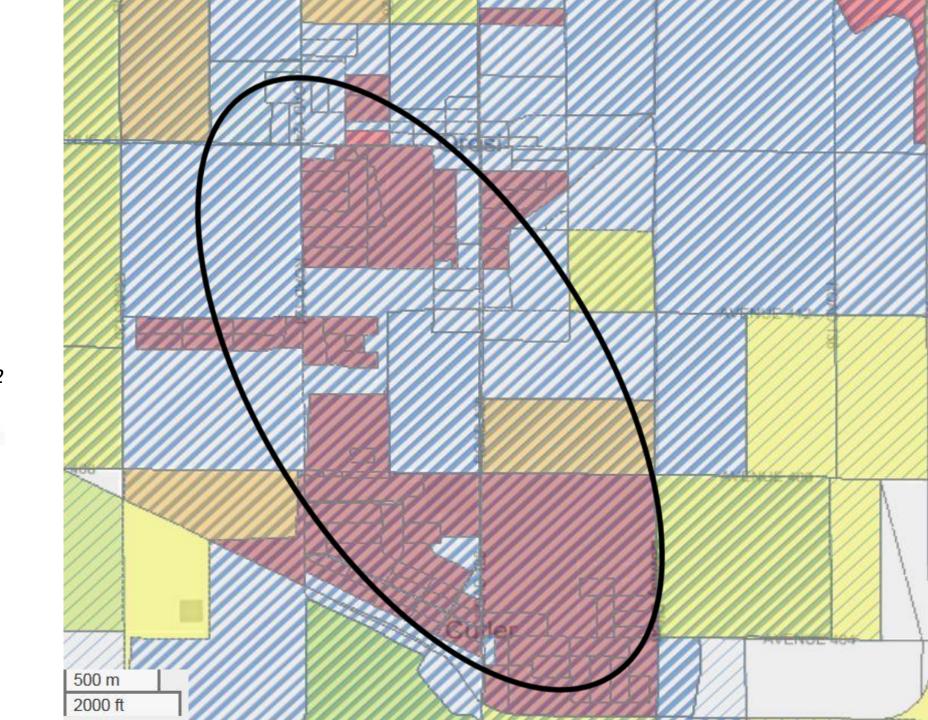
Unserved Households – 1,698

Population – 7,938

Median Household Income – \$33,892

CAF II Provider – AT&T

- **1** 5
- 5 10
- 10 50
- 50 150
- 150 300
- 300 or Greater
- Merger Commitments
 Charter Communications, Inc.
- ☑ CAFII CAM43 Supported Locations
- CAFII Auction 903 Results
- CASF Approved Last Mile Projects



Soledad Greenfield King City



Soledad Monterey County

Unserved Households – 2,195

Population – *9,292*

Median Household Income – \$55,037

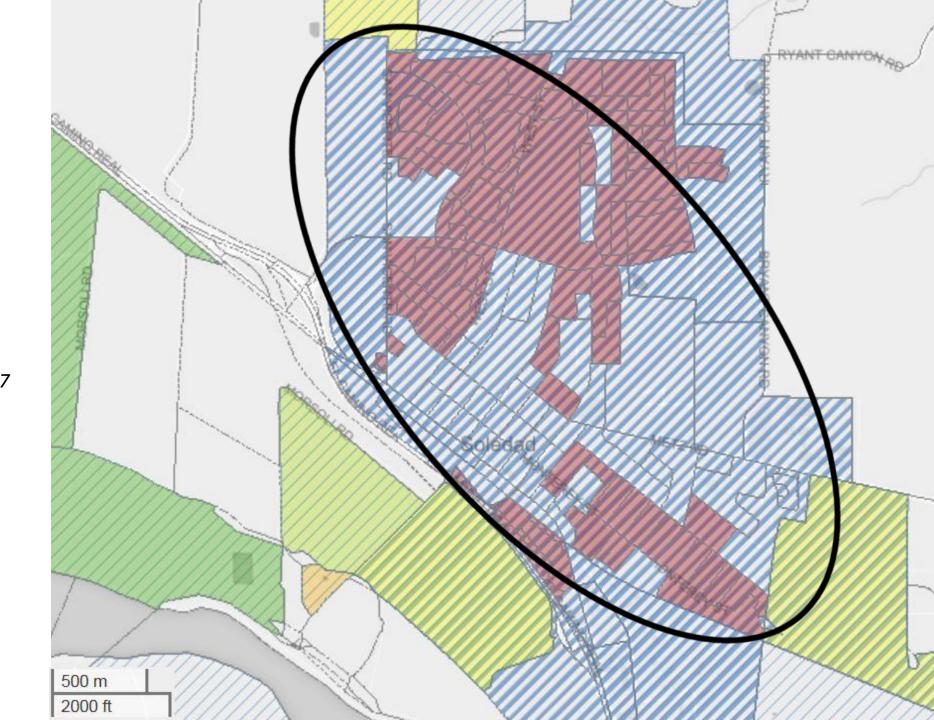
CAF II Provider – AT&T

Density of Eligible Housing Units per Sq.Mi.

- 1 5
- 5 10
- 10 50
- 50 150
- 150 300
- 300 or Greater
- Merger Commitments

Charter Communications, Inc.

- CAFII CAM43 Supported Locations
- CAFII Auction 903 Results
- CASF Approved Last Mile Projects



Greenfield Monterey County

Unserved Households – 1,276

Population – *6,132*

Median Household Income – \$49,892

CAF II Provider – AT&T

Density of Eligible Housing Units per Sq.Mi.

- 1 5
- 5 10
- 10 50
- 50 150
- 150 300
- 300 or Greater
- Merger Commitments

Charter Communications, Inc.

- CAFII CAM43 Supported Locations
- CAFII Auction 903 Results
- CASF Approved Last Mile Projects



King City Monterey County

Unserved Households – 1,302

Population – *5,581*

Median Household Income – \$43,695

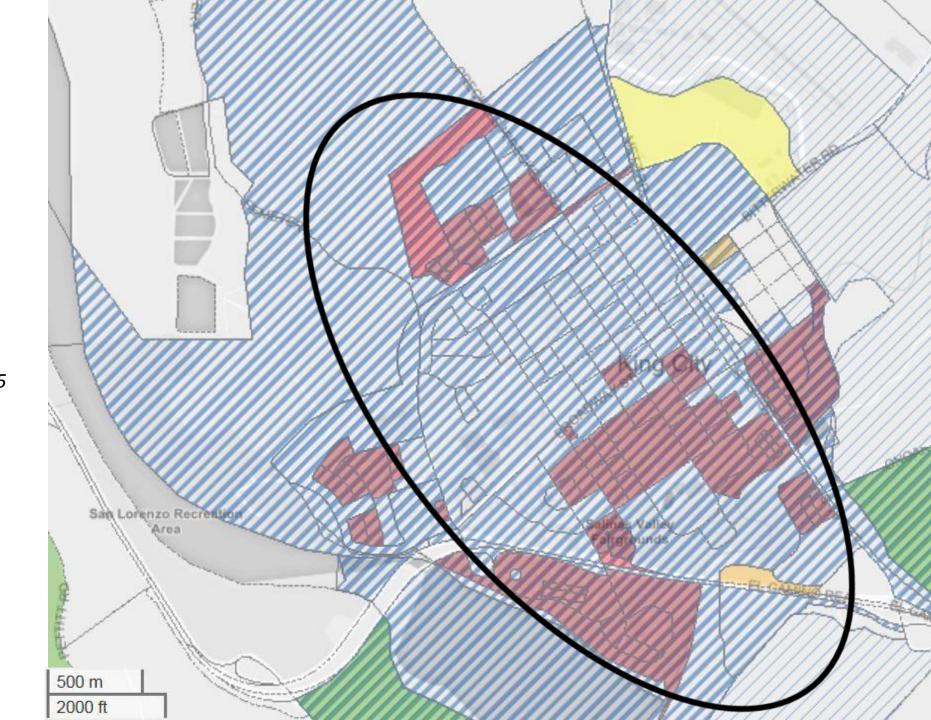
CAF II Provider – AT&T

Density of Eligible Housing Units per Sq.Mi.

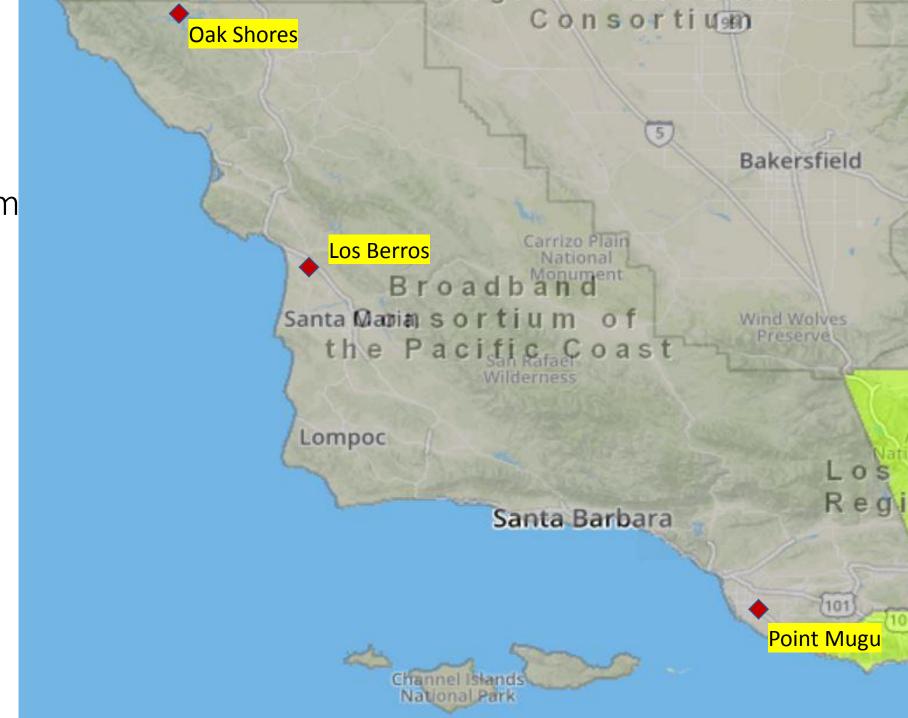
- 1 5
- 5 10
- 10 50
- 50 150
- 150 300
- 300 or Greater
- Merger Commitments

Charter Communications, Inc.

- CAFII CAM43 Supported Locations
- CAFII Auction 903 Results
- CASF Approved Last Mile Projects



Oak Shores Los Berros Point Mugu



Oak Shores
San Luis Obispo County

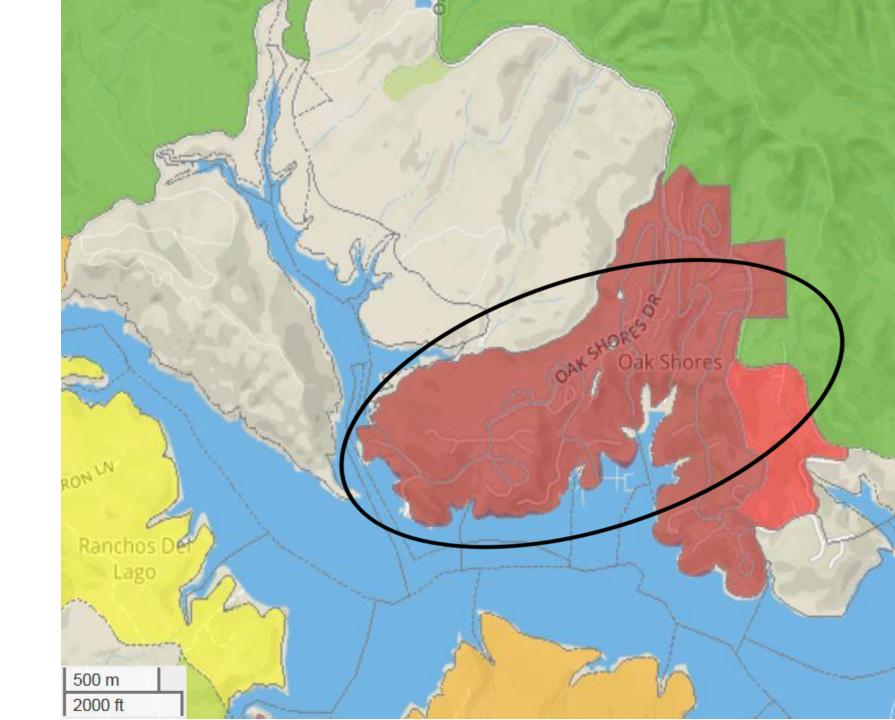
Unserved Households – 161

Population – *940*

Median Household Income – \$90,774

CAF II Provider – AT&T

- 1 5
- 10 50
- 50 150
- 150 300
- 300 or Greater
- CAFII CAM43 Supported Locations
- CAFII Auction 903 Results
- CASF Approved Last Mile Projects



Los Berros San Luis Obispo County

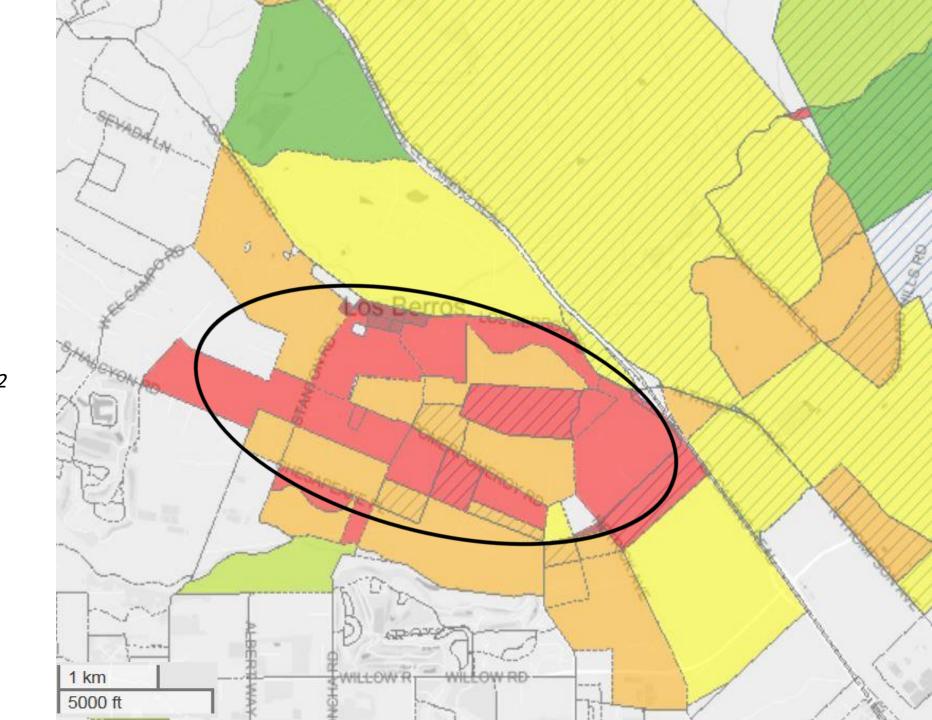
Unserved Households – 670

Population – *1,917*

Median Household Income – \$73,652

CAF II Provider – AT&T

- 1 5
- 5 10
- 10 50
- 50 150
- 150 300
- 300 or Greater
- CAFII Auction 903 Results
- CASF Approved Last Mile Projects



Point Mugu Ventura County

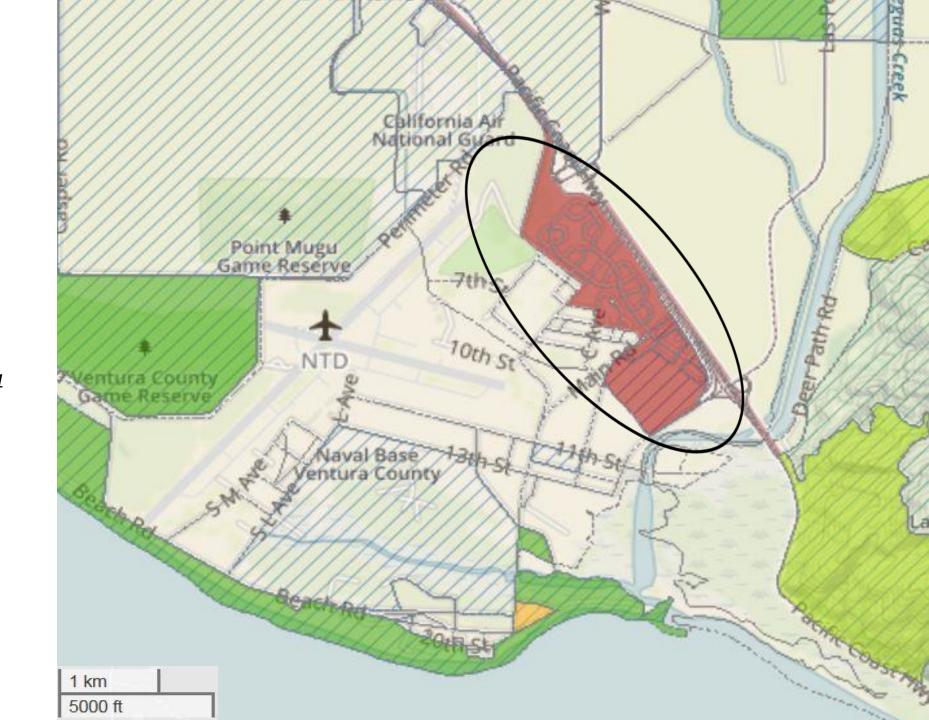
Unserved Households – 427

Population – 1,583

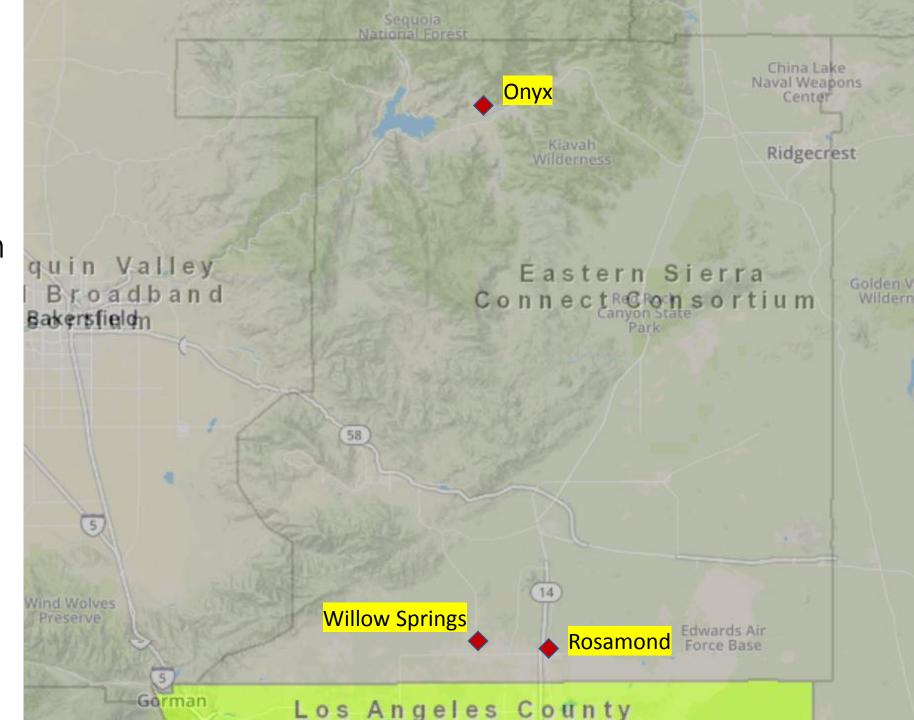
Median Household Income – \$46,681

CAF II Provider – Frontier

- 1 5
- 5 10
- 10 50
- 50 150
- 150 300
- 300 or Greater
- CAFII CAM43 Supported Locations
- CAFII Auction 903 Results
- CASF Approved Last Mile Projects



Onyx Willow Springs Rosamond



Onyx Kern County

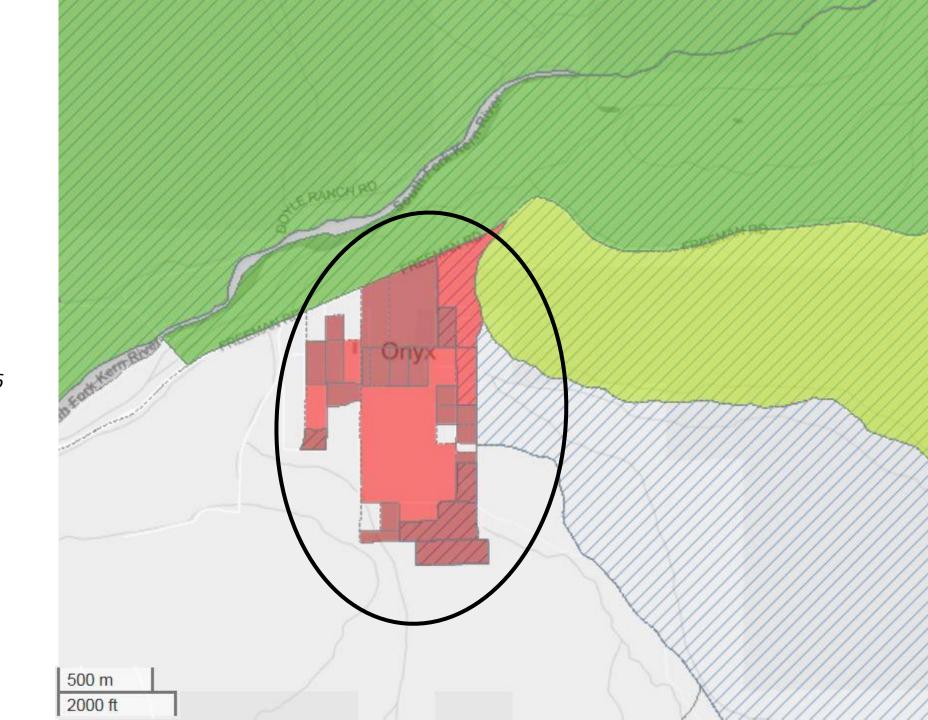
Unserved Households – 159

Population – *365*

Median Household Income – \$27,976

CAF II Provider – Frontier

- 1 5
- 5 10
- 10 50
- 50 150
- 150 300
- 300 or Greater
- ☑ CAFII CAM43 Supported Locations
- CAFII Auction 903 Results
- CASF Approved Last Mile Projects



Willow Springs Kern County

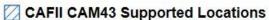
Unserved Households – 269

Population – 865

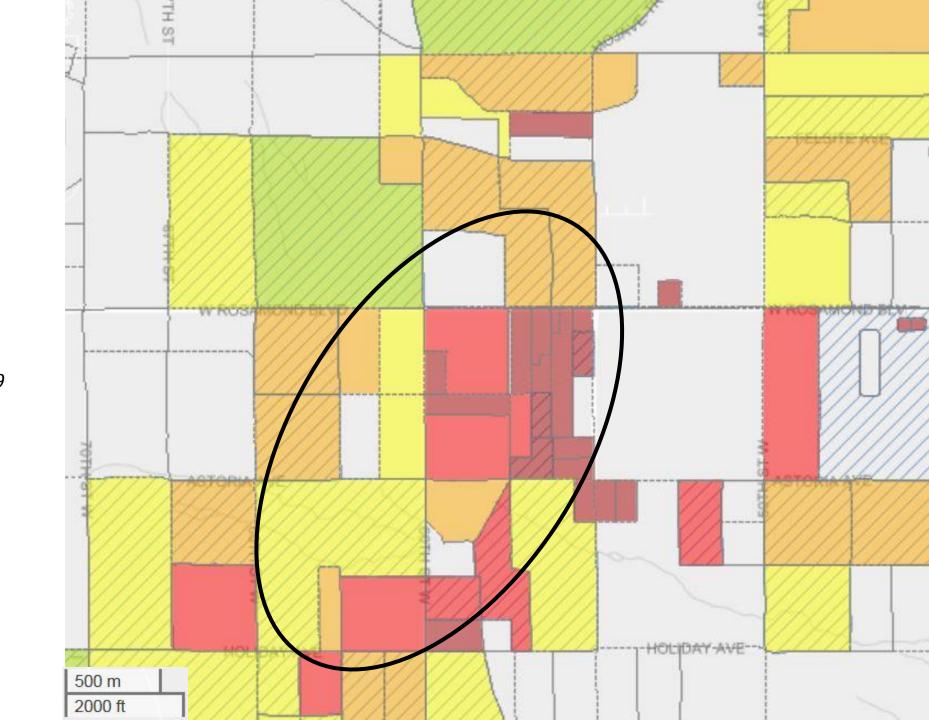
Median Household Income – \$89,299

CAF II Provider – AT&T

- 1 5
- 5 10
- 10 50
- 50 150
- 150 300
- 300 or Greater



- CAFII Auction 903 Results
- CASF Approved Last Mile Projects



Rosamond Kern County

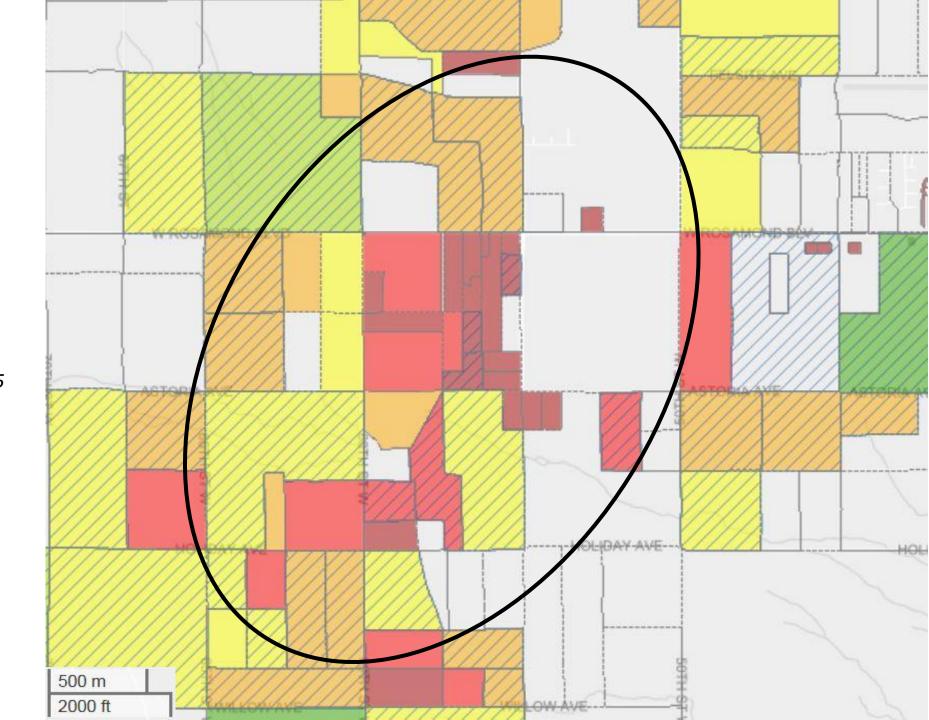
Unserved Households – 325

Population – *1,043*

Median Household Income – \$84,775

CAF II Provider – AT&T

- 1 5
- 5 10
- 10 50
- 50 150
- 150 300
- 300 or Greater
- CAFII CAM43 Supported Locations
- CAFII Auction 903 Results
- CASF Approved Last Mile Projects



Lucerne Valley Apple Valley Flamingo Heights



Lucerne Valley
San Bernardino County

Unserved Households – 315

Population – 841

Median Household Income – \$29,531

CAF II Provider – Frontier

- 1 5
- 5 10
- 10 50
- 50 150
- 150 300
- 300 or Greater
- ☑ CAFII CAM43 Supported Locations
- CAFII Auction 903 Results
- CASF Approved Last Mile Projects



Apple Valley
San Bernardino County

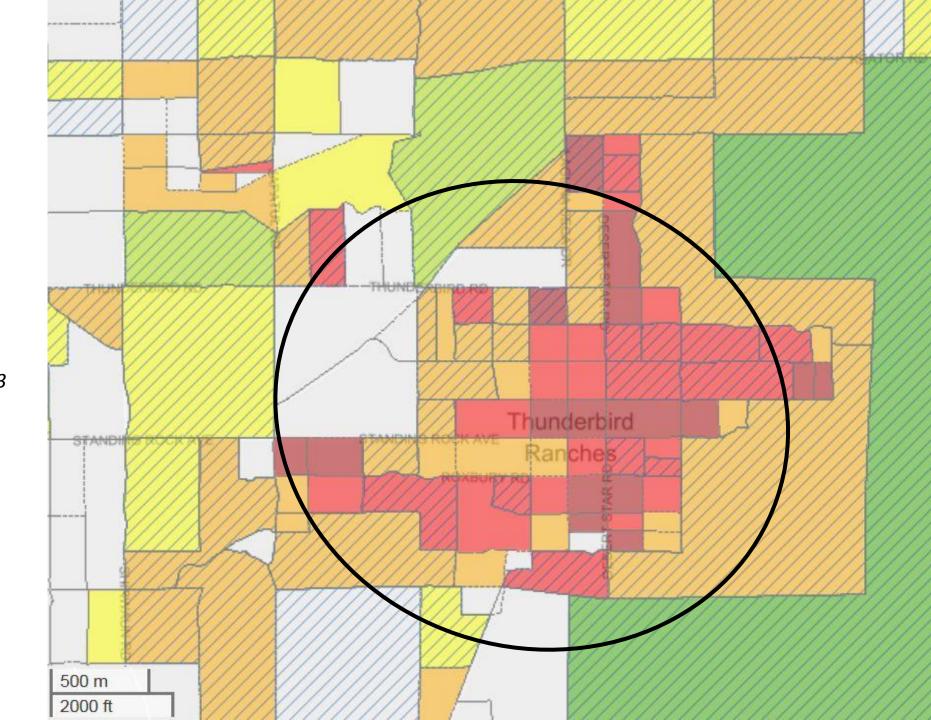
Unserved Households – 313

Population – *941*

Median Household Income – \$69,623

CAF II Provider – Frontier

- 1 5
- 5 10
- 10 50
- 50 150
- 150 300
- 300 or Greater
- ☑ CAFII CAM43 Supported Locations
- CAFII Auction 903 Results
- CASF Approved Last Mile Projects



Flamingo Heights
San Bernardino County

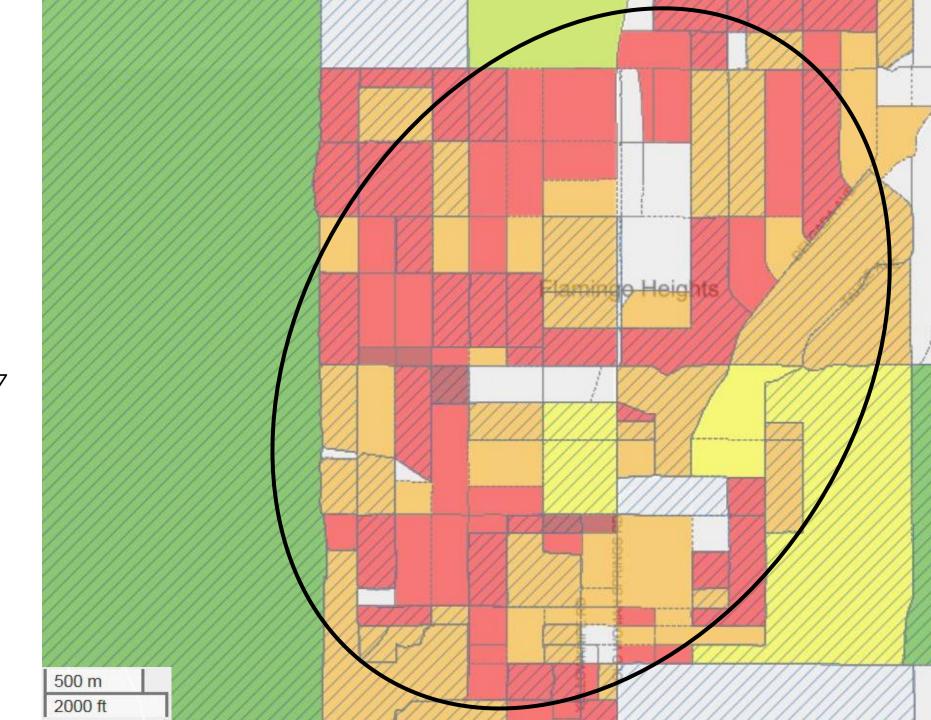
Unserved Households – 460

Population – *1,132*

Median Household Income – \$25,777

CAF II Provider – Frontier

- 1 5
- 5 10
- 10 50
- 50 150
- 150 300
- 300 or Greater
- CAFII CAM43 Supported Locations
- CAFII Auction 903 Results
- CASF Approved Last Mile Projects



Calipatria
San Luis Rey Heights
Julian/Whispering Pines



San Luis Rey Heights San Diego County

Unserved Households – 762

Population – *1,898*

Median Household Income – \$82,952

CAF II Provider – AT&T

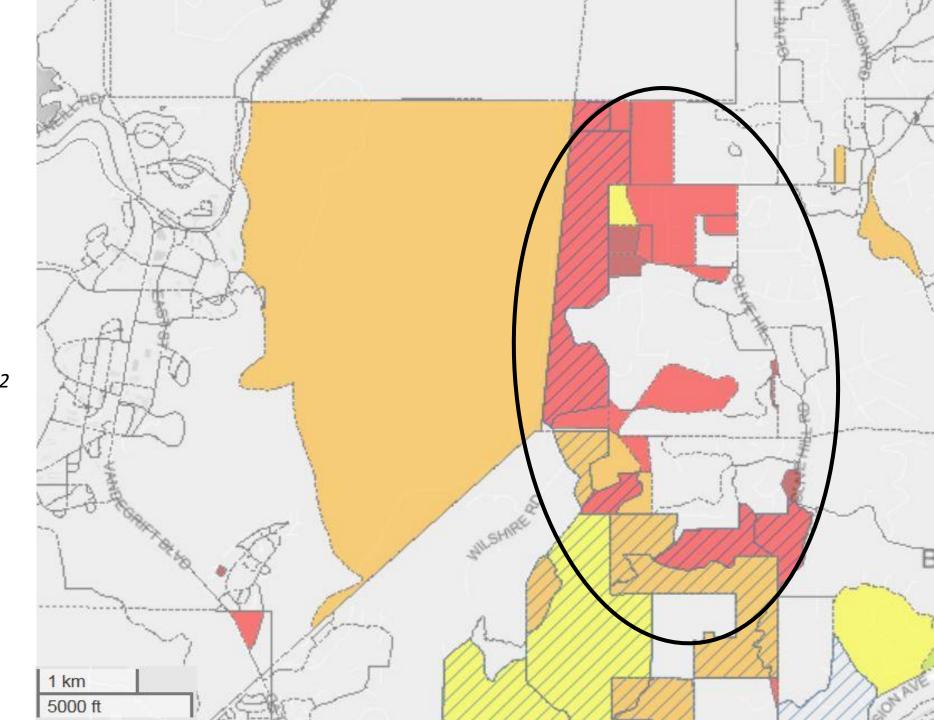
Density of Eligible Housing Units per Sq.Mi.

- 1 5
- 5 10
- 10 50
- 50 150
- 150 300
- 300 or Greater

☑ CAFII CAM43 Supported Locations

CAFII Auction 903 Results

CASF Approved Last Mile Projects



Calipatria Imperial County

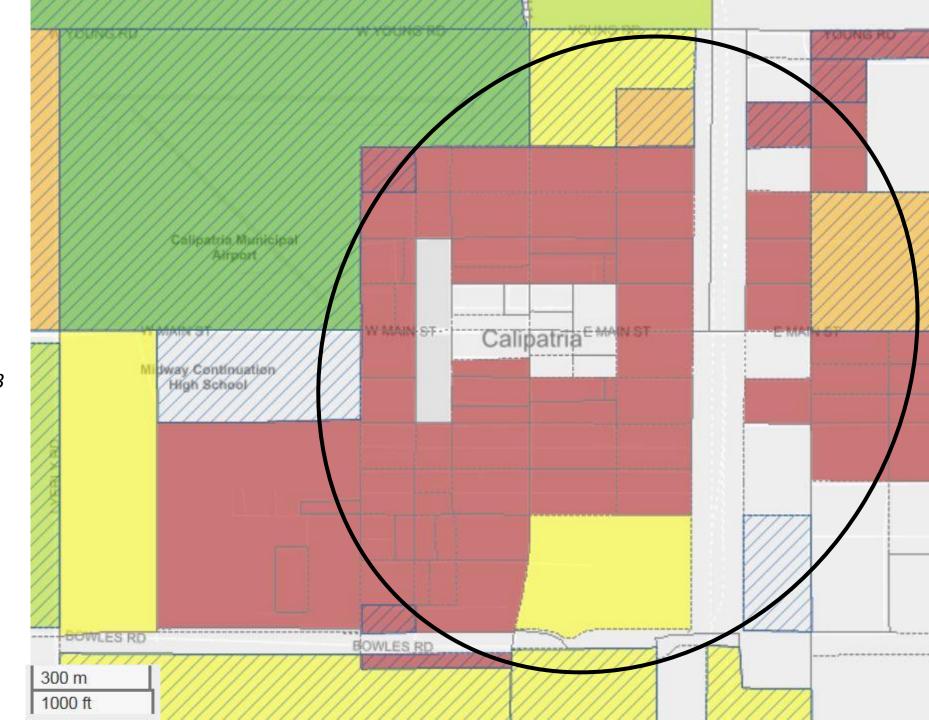
Unserved Households – 962

Population – 3,388

Median Household Income – \$38,713

CAF II Provider – AT&T

- 1 5
- 5 10
- 10 50
- 50 150
- 150 300
- 300 or Greater
- CAFII CAM43 Supported Locations
- CAFII Auction 903 Results
- CASF Approved Last Mile Projects



Julian-Whispering Pines San Diego County

Unserved Households – 429

Population – 983

Median Household Income – \$61,667

CAF II Provider – AT&T

- 1 5
- 5 10
- 10 50
- 50 150
- 150 300
- 300 or Greater
- CAFII CAM43 Supported Locations
- CAFII Auction 903 Results
- CASF Approved Last Mile Projects

