REDACTED VERSION

R e p o r t

of

Pacific Gas and Electric Company
Pursuant to General Order No. 77-M
For the Year Ended December 31, 2019



REPORT OF PACIFIC GAS AND ELECTRIC COMPANY PURSUANT TO GENERAL ORDER NO. 77-M FOR THE YEAR ENDED DECEMBER 31, 2019

INDEX

SECTION	TITLE	PAGE NOS.
1	EMPLOYEES COMPENSATED AT THE RATE OF \$125,000 - \$249,999 PER ANNUM	1-158
2	PAYMENTS TO ATTORNEYS WHO ARE EMPLOYEES	159-160
3	PAYMENTS TO OUTSIDE ATTORNEYS AND LEGAL FIRMS	161-165
4	DUES	166-172
5	SUBSCRIPTIONS	173-174
6	CHARITABLE DONATIONS	175-181
7	POLITICAL CONTRIBUTIONS	182
ATTACHMENT A	OFFICERS OF PACIFIC GAS AND ELECTRIC COMPANY, PROXY- LISTED OFFICERS OF PG&E CORPORATION, AND NON-OFFICERS OF PACIFIC GAS AND ELECTRIC COMPANY WITH BASE SALARIES OF \$250,000 OR MORE	183-205
ATTACHMENT B	PROPORTION OF COMPENSATION PAID DIRECTLY OR INDIRECTLY BY UTILITY CUSTOMERS	206-207
ATTACHMENT C	MAH & ASSOCIATES, LLP INDEPENDENT AUDITOR'S LETTER	208-209
ATTACHMENT D	INTERNET LINKS FOR EXECUTIVE COMPENSATION	210-212

ME	INITIALS	OCCUPATION	BASE COMPENSATION PAYMENTS (1)	INCENTIVE PAYMENTS (2)	LONG TERM INCENTIVE PROGRAM PAYMENTS (3)	OTHER PAYMENTS (4)	EXPENSE REIMBURSEMENTS (5)	NOTES
		ELECTRIC OPERATIONS JOURNEYMAN/TECHNICIAN/SR/EXP/PRN	134,395.37	-	-	13,638.91		
		IT ASSISTANT/ANALYST/SPECIALIST/SR/EXP/PRN	174,099.88	22,209.09	-	-	-	
		ELECTRIC OPERATIONS ANALYST/SPECIALIST, SR/EXP/PRN	168,756.00	14,602.68	-	17,350.55	4,348.71	
		ELECTRIC OPERATIONS ENGINEER/SR/EXP/PRN	110,531.30	9,420.57	-	504.24	-	
		ELECTRIC OPERATIONS OPERATOR/DISPATCHER/OPERATOR/SR/EXP/PRN	129,594.84	-	-	50,420.66	-	
		ELECTRIC OPERATIONS ANALYST/SPECIALIST, SR/EXP/PRN	135,984.36	11,894.23	-	1,362.77	1,957.44	
		ELECTRIC OPERATIONS ANALYST/SPECIALIST, SR/EXP/PRN	168,756.00	14,602.68		18,816.52	7,372.39	
		IT ASSISTANT/ANALYST/SPECIALIST/SR/EXP/PRN	187,559.80	24,298.68	1,123.74	2,000.00	1,767.02	
		ELECTRIC OPERATIONS ANALYST/SPECIALIST, SR/EXP/PRN	97,488.72	15,262.64	-	34,798.44	170.66	
		ELECTRIC OPERATIONS SR. MGR/MANAGER/SUPERVISOR	129,067.95	-	-	118,582.64	1,728.65	
		GAS OPERATIONS SR. MGR/MANAGER/SUPERVISOR	68,302.50	15,138.92	-	23,838.27	-	
		GAS OPERATIONS PROGRAM/PROJECT MGR/SR/EXP/PRN	150,804.00	13,049.27	-	3,063.48	1,787.56	
		ELECTRIC OPERATIONS PROGRAM/PROJECT MGR/SR/EXP/PRN	156,240.88	13,545.50	-	9,458.28	5,454.36	'
		ELECTRIC OPERATIONS OPERATOR/DISPATCHER/OPERATOR/SR/EXP/PRN	111,669.57	10.404.02	-	146,803.89	- 500.40	
		GAS OPERATIONS/FINANCE AND RISK ENGINEER/SR/EXP/PRN	129,272.56	10,484.03	-	3,239.78	508.48	
		ELECTRIC OPERATIONS LINEMAN/TROUBLEMAN	129,463.33	25 220 55	2,525.31	84,404.83	5 00 5 02	
		GAS OPERATIONS SR. MGR/MANAGER/SUPERVISOR	197,336.17	25,220.77	2,525.31	1,500.00	5,096.93	
		STRATEGY & POLICY SR. MGR/MANAGER/SUPERVISOR	145,549.96	18,861.22	-	4,300.00	689.51	
		ELECTRIC OPERATIONS LINEMAN/TROUBLEMAN	118,524.38	-	-	237,721.01	122.50	
		GENERATION INSTRUCTOR/TRAINER/TECHNICIAN/SR/EXP/PRN	126,220.62	•	-	73,843.81	132.60	
		ELECTRIC OPERATIONS OPERATOR/DISPATCHER/OPERATOR/SR/EXP/PRN	58,194.24 122,086,57	-	-	501,340.35	903.82	
		ELECTRIC OPERATIONS CREW FOREMAN/LEADER	123,986.57	•	-	149,242.93	1,412.04	
		ELECTRIC OPERATIONS ENGINEER/SR/EXP/PRN	124,627.70	-	-	38,828.39	-	
		ELECTRIC OPERATIONS ESTIMATOR/SR/EXP/PRN	109,308.26	-	-	40,626.46	15.00	
		GAS OPERATIONS CREW FOREMAN/LEADER GAS OPERATIONS SR. MGR/MANAGER/SUPERVISOR	108,054.10 46,132.73	7,905.81	-	145,364.82 12,522.83	312.04 616.13	
		GAS OPERATIONS SR. MGR/MANAGER/SUPERVISOR GAS OPERATIONS SR. MGR/MANAGER/SUPERVISOR	150,065.36 57,657.21	15,549.72 7,598.04	537.30	28,454.89 139.97	1,003.57 979.48	
		HUMAN RESOURCES ANALYST/SPECIALIST, SR/EXP/PRN	140,937.46	18,263.49	337.30	25.00	6,660.35	
		GAS OPERATIONS SR. MGR/MANAGER/SUPERVISOR	78,069.03	7,448.94		25.00	0,000.33	
		GENERATION SR. MGR/MANAGER/SUPERVISOR	156,764.74	16,027.62		54,655.73	2,009.08	
		GAS OPERATIONS SR. MGR/MANAGER/SUPERVISOR	114.717.26	13,128.66	-	10.391.81	2,009.08	
		ELECTRIC OPERATIONS JOURNEYMAN/TECHNICIAN/SR/EXP/PRN	124,908.91	13,128.00	-	139,154.06	_	
		ELECTRIC OPERATIONS/HUMAN RESOURCES INSTRUCTOR/SR/EXP/PRN	153,498.80	14.938.58	-	25,274.93	2,316.74	
		IT ASSISTANT/ANALYST/SPECIALIST/SR/EXP/PRN	153,498.80	19,997.62	749.16	7,500.00	4,002.53	
		ELECTRIC OPERATIONS CREW FOREMAN/LEADER	136,202.74	19,997.02	749.10	108,487.20	4,002.53	
		STRATEGY & POLICY DIR/SUPPLY CHAIN/MATERIALS DIR/SR. DIR/CHIEF	150,710.64	64,137.68	19,670.74	10,805.51	5,452.56	
		SHARED SERVICES SR. MGR/MANAGER/SUPERVISOR	146,977.64	17,549.94	19,070.74	2,170.00	2,449.26	
		GAS/ELECTRIC OPERATIONS SPECIALIST/SR/EXP/PRN	131,072.88	17,547.74		29,562.21	2,447.20	
		ELECTRIC OPERATIONS ANALYST/SPECIALIST, SR/EXP/PRN	153,125.31	15,832.33		12,200.00	3,956.30	
		GAS OPERATIONS ENGINEER/ASSOC/SR/EXP/PRN	119,702.72	13,032.33		72,158.96	14,956.33	
		GAS OPERATIONS LENGINGER/ASSOC/SN/EAF/FRIN	121,040.55		-	23,454.96	14,750.55	
		ELECTRIC OPERATIONS ANALYST/SPECIALIST, SR/EXP/PRN	125,752.50	10,872.57	-	11,451.69	2,779.91	
		IT ASSISTANT/ANALYST/SPECIALIST/SR/EXP/PRN	188,275.54	24,397.83	1,450.71	1,000.00	1,450.89	
		ELECTRIC OPERATIONS LINEMAN/TROUBLEMAN	62,074.90	27,371.03	1,430.71	61,980.96	1,430.09	
		T ASSISTANT/ANALYST/SPECIALIST/SR/EXP/PRN	138,323.36	11,949.83	-	-		
		ELECTRIC OPERATIONS LINEMAN/TROUBLEMAN	114,695.96		-	157,147.90		
		ELECTRIC OPERATIONS SR. MGR/MANAGER/SUPERVISOR	60,040.78	8,542.81	5,098.23	14,115.08	667.12	
		GAS OPERATIONS SR. MGR/MANAGER/SUPERVISOR	149,468.30	15,491.91	-		1,399.44	
		ELECTRIC OPERATIONS ANALYST/SPECIALIST, SR/EXP/PRN	11,503.34		_			
		T ASSISTANT/ANALYST/SPECIALIST/SR/EXP/PRN	141,629.32	12,174.72	_	6,000.00	73.80	
		ELECTRIC OPERATIONS ANALYST/SPECIALIST, SR/EXP/PRN	142,114.04	18,420.86	_	3.000.00	2,966.70	
		ELECTRIC OPERATIONS LINEMAN/TROUBLEMAN	131,040.69		_	55,976.49	1,203.04	
		ELECTRIC OPERATIONS ANALYST/SPECIALIST, SR/EXP/PRN	177,216.00	15,334.72	_	31,702.92	1,143.09	
		ELECTRIC OPERATIONS ESTIMATOR/SR/EXP/PRN	122,032.49		_	42,190.73	15.00	
		ELECTRIC OPERATIONS CREW FOREMAN/LEADER	126,698.57		-	291,143.56	-	
		ELECTRIC OPERATIONS LINEMAN/TROUBLEMAN	125,441.18		-	114,737.36		
		ELECTRIC OPERATIONS ANALYST/SPECIALIST, SR/EXP/PRN	167,005.36	21,670.78	-	-	634.04	
		GAS OPERATIONS SR. MGR/MANAGER/SUPERVISOR	175,000.16	18,137.25	-	13,034.44	6,634.38	
		ELECTRIC OPERATIONS SR. MGR/MANAGER/SUPERVISOR	205,368.96	26,634.32	8,847.54	2,000.00	496.60	
		T ASSISTANT/ANALYST/SPECIALIST/SR/EXP/PRN	136,199.64	12,730.81	-	2,500.00	292.80	
		SUPPLY CHAIN/MATERIALS ANALYST/SPECIALIST, SR/EXP/PRN	136,011.32	11,737.84	-	250.00	4,512.66	
		T ASSISTANT/ANALYST/SPECIALIST/SR/EXP/PRN	153,987.86	19,954.64	749.16	-	148.74	
		GAS OPERATIONS ANALYST/SPECIALIST, SR/EXP/PRN	194,116.46	25,075.29	-	50.00	12,987.00	
-								

ME	INITIALS OCCUPATION	BASE COMPENSATION PAYMENTS (1)	INCENTIVE PAYMENTS (2)	LONG TERM INCENTIVE PROGRAM PAYMENTS (3)	OTHER PAYMENTS (4)	EXPENSE REIMBURSEMENTS (5)	NO'
	ELECTRIC OPERATIONS ENGINEER/SR/EXP/PRN	150,804.00	13,049.27		200.00	-	
	ELECTRIC OPERATIONS COORDINATOR/SR/EXP/PRN	130,528.96	-	-	43,642.09	-	
	ELECTRIC OPERATIONS ESTIMATOR/SR/EXP/PRN	117,590.75		-	41,632.99	715.14	
	STRATEGY & POLICY SR. MGR/MANAGER/SUPERVISOR	162,924.18	22,687.15	-	1,500.00	126.99	
	ELECTRIC OPERATIONS ANALYST/SPECIALIST, SR/EXP/PRN	168,792.00	15,152.44	•	22,202.92	5,058.75	
	ELECTRIC OPERATIONS ANALYST/SPECIALIST, SR/EXP/PRN	173,796.00	15,038.80	-	3,322.15		
	ELECTRIC OPERATIONS SR. MGR/MANAGER/SUPERVISOR	156,186.34	16,183.13	-	11,161.53	4,603.02	
	GAS OPERATIONS ANALYST/SPECIALIST, SR/EXP/PRN	129,608.00	11,185.27	•	1,279.34	434.92	
	CUSTOMER CARE AND CRE SR. PROGRAM/PROJECT MGR/MGR/SUPERVISOR	150,833.30	29,906.35	8,732.43	21,966.62	-	
	HUMAN RESOURCES ANALYST/SPECIALIST, SR/EXP/PRN	152,212.30	19,704.00	-	4,200.00	300.00	
	GAS OPERATIONS SR. MGR/MANAGER/SUPERVISOR	134,724.36	13,963.01	-	14,777.11	4,047.83	
	CUSTOMER CARE AND CRE ANALYST/SPECIALIST, SR/EXP/PRN	21,469.12		-	12,899.11	1,018.20)
	ELECTRIC OPERATIONS ANALYST/SPECIALIST, SR/EXP/PRN	136,638.46	11,801.16	-	3,850.00	-	
	STRATEGY & POLICY ASST./TRADER/POLICY ANALYST/SPECIALIST, SR/EXP/PRN	145,794.72	18,887.95	-	3,358.00	-	
	GAS OPERATIONS SR. MGR/MANAGER/SUPERVISOR	106,779.71	-	-	62,650.46	2,646.54	
	ELECTRIC OPERATIONS ENGINEER/SR/EXP/PRN	130,488.00	11,261.19	-	-	1,778.79	
	ELECTRIC OPERATIONS LINEMAN/TROUBLEMAN	125,041.45	-	-	62,940.13	732.31	
	T ASSISTANT/ANALYST/SPECIALIST/SR/EXP/PRN	140,431.04	12,128.73	-	524.80	540.00	
	ELECTRIC OPERATIONS ANALYST/SPECIALIST, SR/EXP/PRN	127,286.15	10,983.84		1,487.20	5,794.08	
	STRATEGY & POLICY SR. MGR/MANAGER/SUPERVISOR	193,882.66	25,091.85	6,548.94	8.88	1,635.07	
	SAFETY, HEALTH, ECAP & DOT SR. MGR/MANAGER/SUPERVISOR	154,315.65	19,890.44	-	-	745.14	
	GAS OPERATIONS ANALYST/SPECIALIST, SR/EXP/PRN	143,708.20	12,412.42	-	-	2,818.82	
	T ASSISTANT/ANALYST/SPECIALIST/SR/EXP/PRN	147,452.14	12,735.11	-	8,265.60	-	
	ELECTRIC OPERATIONS SR. MGR/MANAGER/SUPERVISOR	165,869.98	16,699.96	-	6,519.97	8,715.26	5
	POWER GENERATION PROGRAM/PROJECT MGR/SR/EXP/PRN	125,567.93	10,798.08	-	650.00	1,643.05	
	ELECTRIC OPERATIONS ESTIMATOR/SR/EXP/PRN	59,768.88		-	25,943.94	-	
	CUSTOMER CARE AND CRE ANALYST/SPECIALIST, SR/EXP/PRN	102,143.23	11,117.34	-	4,298.01	35.38	
	ELECTRIC OPERATIONS LINEMAN/TROUBLEMAN	123,008.66	-	-	146,808.37	-	
	CUSTOMER CARE AND CRE ANALYST/SPECIALIST, SR/EXP/PRN	136,321.00	11,776.84	-	4,538.83	24,129.05	
	GAS OPERATIONS ENGINEER/ASSOC/SR/EXP/PRN	129,419.14	-	-	68,755.39	1,171.84	
	ELECTRIC OPERATIONS ANALYST/SPECIALIST, SR/EXP/PRN	78,861.12		-	24,753.35	1,349.21	
	ELECTRIC OPERATIONS LINEMAN/TROUBLEMAN	126,786.39		-	126,718.62	-	
	ELECTRIC OPERATIONS ANALYST/SPECIALIST, SR/EXP/PRN	148,489.32	18,622.41	-	3,500.00	2,034.64	
	ELECTRIC OPERATIONS SR. MGR/MANAGER/SUPERVISOR	152,022.46	15,759.97	-	19,975.99	607.91	
	ELECTRIC OPERATIONS LINEMAN/TROUBLEMAN	122,286.73	-	-	104,360.88	1,249.97	
	ELECTRIC OPERATIONS SR. MGR/MANAGER/SUPERVISOR	158,880.96	17,597.66	-	115,052.28	_	
	HUMAN RESOURCES ANALYST/SPECIALIST, SR/EXP/PRN	129,168.80	11,158.97	-	5,820.00	7,691.40)
	ELECTRIC OPERATIONS ANALYST/SPECIALIST, SR/EXP/PRN	125,784.00	10,884.25	_	1,669.87	1,479.32	
	GAS OPERATIONS LEAD TECHNICIAN	127,316.40		_	110,044.00	189.63	
	ELECTRIC OPERATIONS LINEMAN/TROUBLEMAN	127,222.14	_	-	88,084.82	_	
	GAS OPERATIONS ANALYST/SPECIALIST, SR/EXP/PRN	131,113.30	11,726.07	-	6,985.93	1,681.03	
	ELECTRIC OPERATIONS CREW FOREMAN/LEADER	126,595.11	,.20.07	-	60,037.41	-	
	GENERATION ANALYST/SPECIALIST, SR/EXP/PRN	160,776.00	13,912,15	_	39,105.33		
	STRATEGY & POLICY ASST/TRADER/POLICY ANALYST/SPECIALIST, SR/EXP/PRN	165,913.04	21,461.24	-	16,500.00	38,402.47	
	GAS/ELECTRIC OPERATIONS SPECIALIST/SR/EXP/PRN	119,812.71	21,101.27	_	80,418.86	2,722.80	
	ELECTRIC OPERATIONS OPERATOR/DISPATCHER/OPERATOR/SR/EXP/PRN	91,004.16	-		122,719.28	75.11	
	ELECTRIC OF ERATIONS OF ERATORODIST ATCHES OF ERATOROSIC EXTAINS ELECTRIC OPERATIONS ESTIMATOR/SR/EXP/PRN	115,055.83			28,504.83	75.11	
	GENERAL COUNSEL SENIOR COUNSEL	212,942.00	77,887.49	21,208.54	20,504.05	2,897.13	
	CUSTOMER CARE AND CRE ANALYST/SPECIALIST, SR/EXP/PRN	147,566.80	12,746.69	21,200.34		1,611.03	
	ELECTRIC OPERATIONS LINEMAN/TROUBLEMAN	64,167.11	12,740.07	_	71,980.75	1,011.0.	
	ELECTRIC OPERATIONS ESTIMATOR/SR/EXP/PRN	131,317.50	-		65,840.08	163.56	
	ELECTRIC OPERATIONS ANALYST/SPECIALIST, SR/EXP/PRN	176,312.00	15,248.62	_	17,815.59	2,483.79	
	GAS/ELECTRIC OPERATIONS AWALTST/SPECIALIST, SN/EAF/FRN	81,592.65	13,248.02	-	22,530.87	75.53	
	CUSTOMER CARE AND CRE ANALYST/SPECIALIST, SR/EXP/PRN	143,454.54	12,386.61	-	3,067.39	2,558.82	
			12,580.01	-			
	CUSTOMER CARE AND CRE ANALYST/SPECIALIST, SR/EXP/PRN	145,070.20	12,510.10	-	20,012.19	4,376.38	
	ELECTRIC OPERATIONS OPERATOR/DISPATCHER/OPERATOR/SR/EXP/PRN	124,583.04	-	-	65,183.09		
	ELECTRIC OPERATIONS ENGINEER/ASSOC/SR/EXP/PRN	102,595.71		-	63,580.30	36.22	
	ELECTRIC OPERATIONS LINEMAN/TROUBLEMAN	112,029.44		-	110,541.67	195.57	
	ELECTRIC OPERATIONS ANALYST/SPECIALIST, SR/EXP/PRN	151,072.00	13,037.61	-	12,444.57	7,648.06	
	ELECTRIC OPERATIONS PROGRAM/PROJECT MGR/SR/EXP/PRN	123,891.25	11,630.04	-	1,474.14	6,411.13	
	STRATEGY & POLICY ASST/TRADER/POLICY ANALYST/SPECIALIST, SR/EXP/PRN TFASSISTANT/ANALYST/SPECIALIST/SR/EXP/PRN	130,739.02 170,092.30	12,992.30 22,632.41	2,035.62	4,922.64 10,423.92	6,932.61	

NAME	INITIALS	OCCUPATION	BASE COMPENSATION PAYMENTS (1)	INCENTIVE PAYMENTS (2)	LONG TERM INCENTIVE PROGRAM PAYMENTS (3)	OTHER PAYMENTS (4)	EXPENSE REIMBURSEMENTS (5)	NOTES
		ELECTRIC OPERATIONS ENGINEER/SR/EXP/PRN	117,165.22	-	-	44,947.58	263.74	
		STRATEGY & POLICY ASST./TRADER/POLICY ANALYST/SPECIALIST, SR/EXP/PRN	124,342.80	12,741.63	-	16,942.26	214.56	,
		POWER GENERATION ANALYST/SPECIALIST, SR/EXP/PRN	159,580.32	20,604.05	-	1,750.00	418.18	;
		CUSTOMER CARE AND CRE SR. PROGRAM/PROJECT MGR/MGR/SUPERVISOR	134,765.80	13,956.42	-	5,100.00	17,524.23	;
		GENERATION ANALYST/SPECIALIST, SR/EXP/PRN	160,776.00	13,912.15	-	16,925.51	-	
		FINANCE AND RISK SR. MGR/MANAGER/SUPERVISOR	136,103.45	17,964.33	-	9,650.00	1,464.13	;
		GENERATION OPERATOR/DISPATCHER	124,996.76	-	-	102,596.29	-	
		ELECTRIC OPERATIONS JOURNEYMAN/TECHNICIAN/SR/EXP/PRN	124,200.26	-	-	22,031.58	37.97	
		ELECTRIC OPERATIONS SR. MGR/MANAGER/SUPERVISOR	152,087.96	15,967.19	-	82,342.47	8,670.33	1
		GENERATION COORDINATOR/ASSISTANT/ANALYST/AUDITOR/SR/EXP/PRN	13,305.90	9,361.08	-	76,821.74	-	
		ELECTRIC OPERATIONS LINEMAN/TROUBLEMAN	107,108.85	-	-	148,448.40	-	
		HUMAN RESOURCES SR. MGR/MANAGER/SUPERVISOR	146,222.04	15,588.22	-	4,258.48	-	
		ELECTRIC OPERATIONS LINEMAN/TROUBLEMAN	123,786.53	-	-	125,580.32	423.95	
		GAS OPERATIONS ANALYST/SPECIALIST, SR/EXP/PRN	171,225.64	14,800.18	-	-	29,887.11	
		T ENGINEER/SR/EXP/PRN	127,048.20	10,964.34	-	489.63	1,935.85	i
		T ASSISTANT/ANALYST/SPECIALIST/SR/EXP/PRN	130,184.86	11,251.23	-	12,132.12	-	
		GENERATION WRITER/SR/EXP/PRN	138,144.00	11,953.77	-	15,575.76	-	
		ELECTRIC OPERATIONS LEAD TECHNICIAN/OPERATOR	131,166.84		-	19,944.30		
		FINANCE AND RISK SR. MGR/MANAGER/SUPERVISOR	179,430.64	23,257.86	-	-	1,321.44	1
		GENERATION ENGINEER/SR/EXP/PRN	61,771.25	5,554.70	-	2,728.31		
		CUSTOMER CARE AND CRE ANALYST/SPECIALIST, SR/EXP/PRN	105,001.21	9,429.16	-	2,724.34		
		ELECTRIC OPERATIONS ESTIMATOR/SR/EXP/PRN	46,787.28	-	-	393.72	-	
		HUMAN RESOURCES SR. MGR/MANAGER/SUPERVISOR	33,886.36	13,608.00	-	18,303.17	62.26	i
		ELECTRIC OPERATIONS LINEMAN/TROUBLEMAN	107,796.85	-	-	42,292.47	1,090.40)
		CUSTOMER CARE AND CRE ANALYST/SPECIALIST, SR/EXP/PRN	138,472.80	11,772.15	-	-	8,291.63	;
		ELECTRIC OPERATIONS LINEMAN/TROUBLEMAN	109,442.25	-	-	80,830.55	-	
		GAS OPERATIONS ANALYST/SPECIALIST, SR/EXP/PRN	160,355.20	13,849.52	-		-	
		GENERATION ANALYST/SPECIALIST, SR/EXP/PRN	128,553.20	11,104.61	-	36,804.98	23,345.15	i
		ELECTRIC OPERATIONS DIRECTOR/SR. DIRECTOR/CHIEF	214,816.46	78,142.66	15,694.72	23,078.20	6,876.70)
		ELECTRIC OPERATIONS ENGINEER/ASSOC/SR/EXP/PRN	112,745.43	-	-	96,272.22	1,382.06	i
		CUSTOMER CARE AND CRE SR. PROGRAM/PROJECT MGR/MGR/SUPERVISOR	178,247.02	23,074.21	6,907.14	3,786.76	362.04	1
		GAS OPERATIONS ANALYST/SPECIALIST, SR/EXP/PRN	166,468.14	14,351.86	-	12,132.12	-	
		ELECTRIC OPERATIONS SR. MGR/MANAGER/SUPERVISOR	36,681.08	7,556.43	-	12,960.05	12,379.94	1
		GENERATION SR. MGR/MANAGER/SUPERVISOR	154,625.96	16,030.29	_	65,160.03	_	
		ELECTRIC OPERATIONS ENGINEER/ASSOC/SR/EXP/PRN	117,601.62	-		139.80	4.35	i
		ELECTRIC OPERATIONS LEAD TECHNICIAN/OPERATOR	153,882.80	-		38,470.14	-	
		ELECTRIC OPERATIONS LINEMAN/TROUBLEMAN	113,682.44	-		117,997.76	-	
		ELECTRIC OPERATIONS ESTIMATOR/SR/EXP/PRN	99,205.78	-		4,120.41	-	
		GENERATION COORDINATOR/ASSISTANT/ANALYST/AUDITOR/SR/EXP/PRN	116,190.62	9,759.77	-	250.00	-	
		ELECTRIC OPERATIONS ANALYST/SPECIALIST, SR/EXP/PRN	137,113.86	11,843.78	-	-	1,786.52	!
		ELECTRIC OPERATIONS ENGINEER/SR/EXP/PRN	150,804.00	13,049.27	-	55,562.97		
		ELECTRIC OPERATIONS SR. MGR/MANAGER/SUPERVISOR	153,391.02	15,680.27	-	59,597.26	2,921.90)
		STRATEGY & POLICY ASST/TRADER/POLICY ANALYST/SPECIALIST, SR/EXP/PRN	144,954.88	18,706.35	-	8,246.81	3,594.85	i
		T ADMINISTRATOR/SPECIALIST/SR/EXP/PRN	135,809.62	14,118.66	-	37,538.61		
		ELECTRIC OPERATIONS ANALYST/SPECIALIST, SR/EXP/PRN	133,898.52	_	_	33,054.72	194.88	
		CUSTOMER CARE AND CRE ANALYST/SPECIALIST, SR/EXP/PRN	131,142.96	11,320.61	-		8,307.75	i
		GENERATION ENGINEER/SR/EXP/PRN	142,284.01	12,307.51	_	36,774.74	3,592.00)
		GAS OPERATIONS ANALYST/SPECIALIST, SR/EXP/PRN	129,735.44	10,917.84	-		4,612.20	
		ELECTRIC OPERATIONS CREW FOREMAN/LEADER	128,709.63	-	-	131,146.14	-	
		ELECTRIC OPERATIONS ENGINEER/ASSOC/SR/EXP/PRN	104,014.35		_	29,030.82	329.44	Į.
		T ASSISTANT/ANALYST/SPECIALIST/SR/EXP/PRN	141,102.02	11,621.38	-	,	2,689.68	
		ELECTRIC OPERATIONS SR. MGR/MANAGER/SUPERVISOR	107,369.16	16,571.28	-	79,994.49	4,491.95	i
		ELECTRIC OPERATIONS LINEMAN/TROUBLEMAN	71,745.44	-	-	42,896.91	-	
		ELECTRIC OPERATIONS CREW FOREMAN/LEADER	127,790.84		_	153,463.43	115.71	
		ELECTRIC OPERATIONS INSPECTOR/OPERATOR	121,097.16		_	69,428.62	81.05	
		ELECTRIC OPERATIONS ENGINEER/ASSOC/SR/EXP/PRN	139,798.04		_	77,946.08	157.18	
		ELECTRIC OPERATIONS LINEMAN/TROUBLEMAN	121,673.46			46,090.94	137.10	
		ELECTRIC OPERATIONS LINEMAN/TROUBLEMAN	9,697.76		-	34,782.80		
		ELECTRIC OPERATIONS LINEMAN/TROUBLEMAN	120,222.36			103,649.75		
		SHARED SERVICES ANALYST/SPECIALIST, SR/EXP/PRN	138,378.00	11,943.75	-	422.22	5,905.45	i
		ELECTRIC OPERATIONS ANALYST/SPECIALIST, SR/EXP/PRN	56,518.32	9,567.98	-	34,630.83	5,705.45	
		ELECTRIC OPERATIONS ANALYST/SPECIALIST, SR/EXP/PRN ELECTRIC OPERATIONS ANALYST/SPECIALIST, SR/EXP/PRN	85,217.24	6,077.93	-	J-1,0J0.0J	576.32	
		POWER GENERATION ENGINEER/ASSOC/SR/EXP/PRN	125,921.08	10,851.84	-	13,271.84	7,411.94	
		The state of the s	123,721.00	10,051.04	-	13,271.34	7,411.94	

NAME	INITIALS	OCCUPATION	BASE COMPENSATION PAYMENTS (1)	INCENTIVE PAYMENTS (2)	LONG TERM INCENTIVE PROGRAM PAYMENTS (3)	OTHER PAYMENTS (4)	EXPENSE REIMBURSEMENTS (5) NOTES
		SUPPLY CHAIN/MATERIALS ANALYST/SPECIALIST, SR/EXP/PRN	58,741.17	2,595.03	-	-	647.70
		ELECTRIC OPERATIONS ANALYST/SPECIALIST, SR/EXP/PRN	143,272.14	12,377.36	-	276.84	93.58
		STRATEGY & POLICY ASST./TRADER/POLICY ANALYST/SPECIALIST, SR/EXP/PRN	135,094.14	11,666.25	-	8.88	390.30
		GAS OPERATIONS SR. MGR/MANAGER/SUPERVISOR	149,040.34	15,456.99	-	77,118.55	467.44
		CUSTOMER CARE AND CRE SR. PROGRAM/PROJECT MGR/MGR/SUPERVISOR	140,068.36	14,513.07	-	285.68	233.68
		ELECTRIC OPERATIONS OPERATOR/DISPATCHER/OPERATOR/SR/EXP/PRN	82,812.72		-	312,879.38	744.01
		IT ASSISTANT/ANALYST/SPECIALIST/SR/EXP/PRN	143,580.00	12,424.17	-	-	-
		ELECTRIC OPERATIONS LINEMAN/TROUBLEMAN	116,820.81		-	106,200.65	135.72
		CUSTOMER CARE AND CRE SR. PROGRAM/PROJECT MGR/MGR/SUPERVISOR	140,314.16	18,519.83	-	8,766.67	6,122.37
		GAS OPERATIONS LEADER/FOREMAN	71,221.49		-	38,750.47	
		ELECTRIC OPERATIONS ESTIMATOR/SR/EXP/PRN	69,595.80	-	-	31,447.91	61.63
		ELECTRIC OPERATIONS ANALYST/SPECIALIST, SR/EXP/PRN	177,216.00	15,334.72	-	19,917.52	566.25
		GAS OPERATIONS ANALYST/SPECIALIST, SR/EXP/PRN	152,471.80	13,006.83	-	1,600.00	2,643.11
		FINANCE AND RISK ASSISTANT/ANALYST/SPECIALIST, SR/EXP/PRN	140,851.99	13,904.76	-	2,500.00	
		ELECTRIC OPERATIONS INSPECTOR/OPERATOR	127,255.43		-	71,685.88	185.67
		GAS OPERATIONS LEADER/FOREMAN	123,630.00	-	-	59,889.93	-
		ELECTRIC OPERATIONS SR. MGR/MANAGER/SUPERVISOR	8,363.63		-		-
		ELECTRIC OPERATIONS COORDINATOR/SR/EXP/PRN	40,348.16	-	-	4,584.40	-
		IT ASSISTANT/ANALYST/SPECIALIST/SR/EXP/PRN	150,763.20	13,014.30	-		2,017.45
		IT ASSISTANT/ANALYST/SPECIALIST/SR/EXP/PRN	133,563.46	11,538.63	-	1,500.00	315.00
		GENERATION ANALYST/SPECIALIST, SR/EXP/PRN	173,796.00	15,038.80	-	41,526.16	
		ELECTRIC OPERATIONS ANALYST/SPECIALIST, SR/EXP/PRN	125,876.65	10,693.76	-	7,075.00	960.07
		ELECTRIC OPERATIONS LINEMAN/TROUBLEMAN	129,114.13	-	-	79,969.29	
		ELECTRIC OPERATIONS CREW FOREMAN/LEADER	126,864.44	-	-	133,638.24	365.60
		IT SR. MGR/MANAGER/SUPERVISOR	112,540.48	14,585.24	-		-
		ELECTRIC OPERATIONS ENGINEER/ASSOC/SR/EXP/PRN	129,326.59	-	-	58,472.00	
		ELECTRIC OPERATIONS LINEMAN/TROUBLEMAN	129,425.30		-	21,891.87	5,320.63
		ELECTRIC OPERATIONS LINEMAN/TROUBLEMAN	81,084.21	-	-	146,807.79	323.53
		ELECTRIC OPERATIONS ESTIMATOR/SR/EXP/PRN	123,671.18	•	-	21,181.30	-
		ELECTRIC OPERATIONS LINEMAN/TROUBLEMAN	135,307.56		-	70,319.50	-
		ELECTRIC OPERATIONS SR. MGR/MANAGER/SUPERVISOR	159,799.16	16,545.85	-	62,416.22	-
		ELECTRIC OPERATIONS LINEMAN/TROUBLEMAN	103,474.48		-	140,977.39	-
		GENERATION OPERATOR/PLANNER/SR	125,177.44	-	-	142,821.81	
		GENERATION PROCEDUE WRITER/PLANNER/SR/EXP/PRN	132,598.72		-	60,671.34	1,549.35
		GENERATION ANALYST/SPECIALIST, SR/EXP/PRN	146,088.90	12,853.97	-	28,851.78	
		CUSTOMER CARE AND CRE ANALYST/SPECIALIST, SR/EXP/PRN	152,854.30	15,265.07	-	2,257.06	24,332.10
		ELECTRIC OPERATIONS CREW FOREMAN/LEADER	131,017.67	-	-	83,645.92	-
		GENERATION SR. MGR/MANAGER/SUPERVISOR	180,495.30	18,541.27	-	103,820.21	
		ELECTRIC OPERATIONS ANALYST/SPECIALIST, SR/EXP/PRN	186,640.67	16,004.70	-	5,716.68	1,762.28
		CUSTOMER CARE AND CRE SR. PROGRAM/PROJECT MGR/MGR/SUPERVISOR	163,186.99	16,884.61	-	44,860.42	13,948.42
		ELECTRIC OPERATIONS SR. MGR/MANAGER/SUPERVISOR	74,190.84	16,693.62	-	61,393.55	-
		ELECTRIC OPERATIONS LEAD TECHNICIAN/OPERATOR	129,521.99		-	91,803.62	-
		ELECTRIC OPERATIONS ESTIMATOR/SR/EXP/PRN	116,974.63		-	19,030.81	-
		GAS OPERATIONS ANALYST/SPECIALIST, SR/EXP/PRN	169,666.00	14,671.32	-	29,542.38	6,362.67
		IT ADMINISTRATOR/SPECIALIST/SR/EXP/PRN	104,818.10	11,639.19	-	4,048.27	-
		GENERAL COUNSEL SR. MGR/MANAGER/SUPERVISOR	119,154.64	19,303.05	5,673.39	4,812.08	270.00
		GAS OPERATIONS SR. MGR/MANAGER/SUPERVISOR	129,999.96	13,498.88	-	11,625.00	2,554.77
		ELECTRIC OPERATIONS SR. MGR/MANAGER/SUPERVISOR	192,386.86	24,917.50	-	12,848.93	5,629.31
		GAS OPERATIONS ENGINEER/ASSOC/SR/EXP/PRN	130,228.29		-	11,329.20	-
		ELECTRIC OPERATIONS SR. MGR/MANAGER/SUPERVISOR	144,485.23	1,618.97	-	64,531.45	-
		ELECTRIC OPERATIONS LINEMAN/TROUBLEMAN	121,347.10		-	161,954.83	-
		ELECTRIC OPERATIONS LINEMAN/TROUBLEMAN	126,248.43	-	-	116,295.90	153.81
		GAS OPERATIONS ENGINEER/ASSOC/SR/EXP/PRN	127,222.91		-	2,656.03	63.22
		GENERATION TECHNICIAN/SR/EXP/PRN	119,988.24	-	-	88,940.92	-
		POWER GENERATION SR. MGR/MANAGER/SUPERVISOR	126,865.46	13,153.37	-	5,024.40	5,133.00
		ETHICS & COMPLIANCE SR. MGR/MANAGER/SUPERVISOR	169,374.04	21,925.59	7,656.30	5,050.00	2,500.30
		ELECTRIC OPERATIONS LINEMAN/TROUBLEMAN	98,114.34	•	-	204,365.71	-
		GENERATION ANALYST/SPECIALIST, SR/EXP/PRN	146,619.86	12,666.57	-	22,779.87	798.04
		GAS OPERATIONS LEADER/CREW/FOREMAN	131,854.77	-	-	107,436.59	-
		SHARED SERVICES ANALYST/SPECIALIST, SR/EXP/PRN	140,664.97	12,676.78	-	16,926.77	2,390.64
		ELECTRIC OPERATIONS SR. MGR/MANAGER/SUPERVISOR	47,016.37	971.56	-	-	45.00
		SUPPLY CHAIN/MATERIALS SR. MGR/MANAGER/SUPERVISOR	131,089.86	13,589.20	-	18,117.41	8,306.36
		ELECTRIC OPERATIONS LINEMAN/TROUBLEMAN	126,356.51		-	59,528.74	-
١							

ACTION OF DEPARTMENT SAMEWAY AND ACTION 1500	ME	INITIALS	OCCUPATION	BASE COMPENSATION PAYMENTS (1)	INCENTIVE PAYMENTS (2)	LONG TERM INCENTIVE PROGRAM PAYMENTS (3)	OTHER PAYMENTS (4)	EXPENSE REIMBURSEMENTS (5)	NOTES
BATTORY COMPANDED REMOVED STREET AND STREET STREE			ELECTRIC OPERATIONS LINEMAN/TROUBLEMAN	127,965.69	-	-	99,299.11	150.87	7
MATTERY & POLYS ASSTRANGEMENT COLOR TEST STATEMENT OF THE STATEMENT OF T			ELECTRIC OPERATIONS ANALYST/SPECIALIST, SR/EXP/PRN	42,198.00	6,876.98	-	11,382.27	145.24	ı
SENERATION SIL MERCHANGERS (SERVEPHEN SERVER) ***TOTAL CORR AND CORR AND CORR AND CORRESPONDED AND SILVER SERVER			ELECTRIC OPERATIONS OPERATOR/DISPATCHER/OPERATOR/SR/EXP/PRN	131,324.06		-	68,673.65	-	
STROMER CASE AND EST NATIONAL SERVERNEN 24.50						2,145.59		-	
ALTERIC COPEA/IRDN LED TREIDELCH SCREENTER 1249-145 1249-156			GENERATION SR. MGR/MANAGER/SUPERVISOR	118,784.56	12,070.70	-	44,372.47	-	
ALCTHICLOPHATHONS SOURCHSTANKERSPRINGS 19,916					-	-			
EMERITANC OPPRATIONS SEE MINISTRACTURES SERVICES 125.00 125.			ELECTRIC OPERATIONS LEAD TECHNICIAN/OPERATOR	124,044.85	-	-	64,203.06	584.09)
SANSATINO COPEATINOS DELINES ASSOCIACIO SERVINES 12,551.44 12,551.45 12,41.55 12,41.55 12,51.55			ELECTRIC OPERATIONS JOURNEYMAN/TECHNICIAN/SR/EXP/PRN	125,913.66	-	-	76,354.93	255.20)
LECTION COREATIONS RECOMERAS SECONS RECOVERANCE SERVERY 115.5588 1.2.129			ELECTRIC OPERATIONS SR. MGR/MANAGER/SUPERVISOR		25,094.06	2,883.51	14,500.00	720.60)
LICTION OF INDIANA SESSORIES SPREAUTIONS REPORTED 11/95/07 12/21/9 11/95/07 17/21/9			GENERATION OPERATOR/DISPATCHER	124,553.48	-	-	50,122.35	-	
SASISATION TICLINELANS RECEIVEN 124-7540 1,24-75			ELECTRIC OPERATIONS ENGINEER/ASSOC/SR/EXP/PRN	121,570.88		-	23,414.86	476.79)
SUMPLY CHANNATERILAS ANALYSTSTECLIAITS, SERESPENN 15,0000			ELECTRIC OPERATIONS/HUMAN RESOURCES INSTRUCTOR/SR/EXP/PRN	117,958.09	12,212.39	-	20,253.02	547.56	5
WASHE CREAK ALTON SECULALEY, SELECTION 1,96,900 1,06,00 1,			GENERATION TECHNICIAN/SR/EXP/PRN	124,478.10		-	37,923.36	107.21	l
SENSATORO GREATORES NATURES (1500-150) 1,0650 1,065			SUPPLY CHAIN/MATERIALS ANALYST/SPECIALIST, SR/EXP/PRN	134,296.80	11,474.67	-	350.00	26,006.69)
ELECTRIC OFFEATIONS ANALYSTSPECIALITS, SREZPYRN 13,646.82 1,646.85 1,646.87 1,250.87 1,250.87 1,066.57 1,			POWER GENERATION ANALYST/SPECIALIST, SR/EXP/PRN	150,690.00	13,004.61	-	4,708.18	6,881.72	2
SASSTANTANALYSTSPECIALITSNEEDPINN 13,544 2			GENERATION OPERATOR/DISPATCHER	149,150.00		-	2,194.05	-	
TASSITANTIAN PARTICIPATIONS PROTERMENT 13,154.66 1,266.55 9,787.76 1,096.25			ELECTRIC OPERATIONS ANALYST/SPECIALIST, SR/EXP/PRN	154,092.98	13,160.65	-	18,643.83	3,173.40)
## TASSET/ANTACALTSTSEELE/PEPRN					10,658.74	-	2,250.00	-	
ENSEMBRY TECHNICATION SELECTION 12.52 1.110.29			GAS OPERATIONS ENGINEER/ASSOC/SR/EXP/PRN	131,154.94	-	-	14,526.78	1,069.52	2
ENSEATION TECINICLANSSERSPRINE 12,322,17 -			IT ASSISTANT/ANALYST/SPECIALIST/SR/EXP/PRN	142,754.46	12,586.55	-	9,783.76	1,302.02	2
HARDER 1800			IT SR. MGR/MANAGER/SUPERVISOR	135,545.42	19,110.20	-		495.00)
HALED LOPEATIONS COORDINATIONS REPROPRING 14,1314			GENERATION TECHNICIAN/SR/EXP/PRN	123,292.17		-	66,626.54	977.02	2
SHARED SERVICES ANALYSTSPECIALIST, SEREXPPEN 13,167.00 1,457			IT ASSISTANT/ANALYST/SPECIALIST/SR/EXP/PRN	140,607.23	18,930.31	-	1,129.80	2,303.46	5
BENEATION PROCEDIE WRITERIA ANNERS SREEMPRN 143,768			ELECTRIC OPERATIONS COORDINATOR/SR/EXP/PRN	141,321.44		-	57,742.07	-	
REMERTION PROCEDUR WRITERPEANNESS REMEPREN 13,200.42			SHARED SERVICES ANALYST/SPECIALIST, SR/EXP/PRN	132,647.50	11,457.97	-	-	87.00)
14,20,18 14,20,18 1,			GENERATION PROCEDUE WRITER/PLANNER/SR/EXP/PRN	145,176.88		-	39,937.91	-	
SAMED SERVICES ANALYSTSPECIALITS, SEEXPPRN 14,876.00 12,767.2			GENERATION PROCEDUE WRITER/PLANNER/SR/EXP/PRN	135,200.42		_	45,025.79	_	
TENOMER CARE AND CRE ANALYSIS SEEZPPRN 12,000.00 11,061.67			POWER GENERATION OPERATOR/DISPATCHER	124,204.38		-	79,157.52	376.69)
TEKINIPERS REPNYPRY			SHARED SERVICES ANALYST/SPECIALIST, SR/EXP/PRN	141,876.00	12,276.72	-	2,110.84	2,739.43	3
SAMED SERVICES ANALYSTSPECIALIST, SREEPPEN 139,428.00 12,579.93			CUSTOMER CARE AND CRE ANALYST/SPECIALIST, SR/EXP/PRN	17,000.00		-	2,507.82	-	
T.S. MORMANAGERSUPENTSOR 1809/T616 24,631.37 2,963.88 5,000.00 534.08			IT ENGINEER/SR/EXP/PRN	128,060.00	11,051.67	-	2,434.60	1,305.98	3
BLECTRIC OPERATIONS SETAMPRON 10,008 1,069 BLECTRIC OPERATIONS OPERATOR DISPATCHER/OPERATOR SERE/PRN 12,003 1,069 BLECTRIC OPERATIONS ANALYSTSPECIALIST, SERE/PRN 12,003 1,044 BLECTRIC OPERATIONS ANALYSTSPECIALIST, SERE/PRN 10,00936 14,42823 1,040 1,000 BLECTRIC OPERATIONS INSURIANS SERE/PRN 10,00937 1,000 1,044 BLECTRIC OPERATIONS INSURANT/ROUGHEMAN 10,09737 1,000 1,045 BLECTRIC OPERATIONS LINEARANT/ROUGHEMAN 10,09737 1,000 1,041 BLECTRIC OPERATIONS LINEARANT/ROUGHEMAN 1,108 1,100 1,100 1,100 1,100 BLECTRIC OPERATIONS LINEARANT/ROUGHEMAN 1,100 1,100 1,100 1,100 1,100 BLECTRIC OPERATIONS LINEARANT/ROUGHEMAN 1,100 1,100 1,100 1,100 1,100 1,100 BLECTRIC OPERATIONS LINEARANT/ROUGHEMAN 1,100 1,			SHARED SERVICES ANALYST/SPECIALIST, SR/EXP/PRN	139,428.00	12,570.93	-	12,384.03	1,974.71	l
ELECTRIC OPERATIONS OPERATOR SINEAPPRN 10,702.54 16,444.88 1,000 1,0			IT SR. MGR/MANAGER/SUPERVISOR	189,976.16	24,631.37	2,963.88	5,000.00	534.08	3
ELECTRIC OPERATIONS ANALYSTSPECIALIST, SREXPPRN 150,03.54 16,444.88 . 100,00 .			GAS OPERATIONS ESTIMATOR/SR/EXP/PRN	120,084.92	-	-	2,408.70	_	
ELECTRIC OPERATIONS ANALYSTSPECIALIST, SP.EXPPRN			ELECTRIC OPERATIONS OPERATOR/DISPATCHER/OPERATOR/SR/EXP/PRN	105,709.21	-	-	194,328.63	1,169.69)
ELECTRIC OPERATIONS ANALYSTSPECIALIST, SP.EXPPRN			ELECTRIC OPERATIONS ANALYST/SPECIALIST, SR/EXP/PRN	127,032.54	16,444.88	_	100.00	_	
TASISTANT/ANALYSTS/PECIALIST/RECE/PERN 15,988.66 13,130.39 - 77.103 417.92			ELECTRIC OPERATIONS ANALYST/SPECIALIST, SR/EXP/PRN	150,093.86		-	13,604.76	1,003.44	ļ.
GENERATION ANALYSTSPECIALIST, SREXPPRN			ELECTRIC OPERATIONS LINEMAN/TROUBLEMAN	109,972.37		_	204,783.05	74.13	3
ELECTRIC OPERATIONS LEAD TECHNICIANOPERATOR 153,252,77					13,130.39	-			
ELECTRIC OPERATIONS LEAD TECHNICIAN OPERATOR 153,252,77 			GENERATION ANALYST/SPECIALIST, SR/EXP/PRN	171,404.79	-	-	53,026.21	655.11	ı
ELECTRIC OPERATIONS LINEMANTROUBLEMAN 62,830,94 -						-		-	
GAS OPERATIONS CREW FOREMANLEADER 105,642.65 LECTRIC OPERATIONS ANALYSTISPECIALIST, SREXPPRN 189,906.64 37,839,94 9,300,96 502.15 9,312.25 LELECTRIC OPERATIONS ENGINEERES/REXPPRN 11,171.95 1,144.63 - 5,000,00 - 5,000,00 923.10 SUPFLY CHAINMATERIALS DIR.SR. DIR.CHIEF 208,432.64 77,260.48 9,413.01 2,000,00 933.10 SUPFLY CHAINMATERIALS ANALYSTISPECIALIST, SREXPPRN 127,393.26 10,994.12 - 10,507.35 760.63 POWER GENERATION SR. MIGRMANAGER/SUPERVISOR 129,781.97 5,976.43 12,587.25 1,504.15 GENERATION SR. MIGRMANAGER/SUPERVISOR 129,781.97 173,796.01 15,038.80 1 0,504.18 1 0,504.18 1 0,504.26 1 0,504.18 1 0					-	-			
ELECTRIC OPERATIONS ANALYST/SPECIALIST, SR/EXPPRN						-		3,906.12	2
ELECTRIC OPERATIONS ENGINEER/SR/EXP/PRN 41,171.95 1,144.63 9,413.01 2,000.00 923.10 SUPPLY CHAINMATERIALS DIR/SR D					37,839.94	9,300.96			
STRATEGY & POLICY DIR./SUPPLY CHAIN/MATERIALS DIR./SR. DIR./CHIEF 208,432.64 77,260.48 9,413.01 2,000.00 923.10 SUPPLY CHAIN/MATERIALS ANALYST/SPECIALIST, SREXPPRN 127,393.26 10,994.12 - - 29,125.54 ELCTRIC OPERATIONS ANALYST/SPECIALIST, SREXPPRN 168,792.00 15,336.08 - 10,507.35 760.63 POWER GENERATION SR. MGR/MANAGER.SUPERVISOR 129,781.97 5,976.43 - 12,244.55 1,504.15 GENERATION ANALYST/SPECIALIST, SREXPPRN 173,796.01 15,038.80 - 33,460.54 2,689.30 ELECTRIC OPERATIONS PROGRAM/PROJECT MGR/SR/EXPPRN 122,867.25 10,561.80 - 10,000 4,262.01 GAS/ELECTRIC OPERATIONS SPECIALIST/SR/EXPPRN 28,285.05 - - 20,716.61 - GAS OPERATIONS PROJECT AND RESPONDED AND ALYST/SPECIALIST, SR/EXPPRN 114,219.90 11,184.02 - 1,000.00 - STRATEGY & POLICY ASST/TRADER/POLICY ANALYST/SPECIALIST, SR/EXPPRN 119,448.25 9,890.85 - - 4,325.00 - STRATEGY & POLICY ASST/TRADER/POLICY ANALYST/SPECIALIST, SR/EXPPRN 119,448.25 <td></td> <td></td> <td></td> <td></td> <td></td> <td></td> <td></td> <td></td> <td></td>									
SUPPLY CHAIN/MATERIALS ANALYST/SPECIALIST, SR/EXP/PRN 127,393.26 10,994.12 - - 29,125.54 ELECTRIC OPERATIONS ANALYST/SPECIALIST, SR/EXP/PRN 168,792.00 15,336.08 - 10,507.35 760.63 POWER GENERATION SR, MIGRAMAGERS/LEVERYOR 129,781.97 5,976.43 - 12,324.55 15,041.5 GENERATION ANALYST/SPECIALIST, SR/EXP/PRN 173,796.01 15,038.80 - 33,460.54 2,689.30 ELECTRIC OPERATIONS SPECIALIST/SEXEX/PRN 122,867.25 10,561.48 - 100.00 4,262.01 GAS/ELECTRIC OPERATIONS SPICIALIST/SEXEX/PRN 114,219.90 11,184.02 - 10,000.00 - GAS OPERATIONS/FINANCE AND RISK ENGINEER/SEXEX/PRN 114,219.90 11,184.02 - 1,000.00 - STRATEGY & POLICY ASST/TRADER/POLICY ANALYST/SPECIALIST, SEXEX/PRN 119,482.25 9,890.85 - 4,325.00 - HUMAN RESOURCES SR. MIGRAMAGER/SUPPRN 143,055.16 18,513.86 - 364.00 227.94 T ASSISTANT/ANALYST/SPECIALIST/SR/EX/PRN 188,250.00 11,931.06 - 17.62 3,113.11 <td></td> <td></td> <td></td> <td></td> <td></td> <td>9.413.01</td> <td></td> <td>923.10</td> <td>)</td>						9.413.01		923.10)
ELECTRIC OPERATIONS ANALYST/SPECIALIST, SR/EXP/PRN 168,792.00 15,336.08 15,336.08 1 10,507.35 106.63 POWER GENERATION S.R. MGR/MANAGER/SUPERVISOR 129/181.97 5.976.43 - 12,324.55 1,504.15 ENERATION ANALYST/SPECIALIST, SR/EXP/PRN 173,796.01 15,038.80 - 33,460.54 2,689.30 ELECTRIC OPERATIONS PROGRAM/PROJECT MGR/SR/EXP/PRN 122,867.25 10,561.48 - 100.00 4,262.01 GAS/ELECTRIC OPERATIONS SPECIALIST/SR/EXP/PRN 114,1990 11,184.02 - 20,716.61 - 30,000.00 -						-			
POWER GENERATION SR. MGR.MANAGER.SUPERVISOR 129,781.97 5,976.43 - 12,324.55 1,504.15 GENERATION ANALYSTASPECIALIST, SREXPPRN 173,796.01 15,038.80 - 33,460.54 2,689.30 ELECTRIC OPERATIONS PROGRAM/PROJECT MGR.SNEXPPRN 122,867.25 10,561.48 - 100.00 4,262.01 GAS ELECTRIC OPERATIONS SPECIALIST/SREXPPRN 28,285.05 - 20,716.61 - 20,716.			· · · · · · · · · · · · · · · · · · ·			-	10,507.35		
GENERATION ANALYSTSPECIALIST, SRÆXPPRN 173,796.01 15,038.80 - 33,460.54 2,689.30 ELECTRIC OPERATIONS PROGRAM/PROJECT MGR/SRÆXPPRN 122,867.25 10,561.48 - 1000.00 4,262.01 GAS/ELECTRIC OPERATIONS SPECIALIST/SRÆXPPRN 122,867.25 10,561.48 - 20,716.61 - GAS/ELECTRIC OPERATIONS SPECIALIST/SRÆXPPRN 14,219.00 11,184.02 - 10,000.00 - GAS/ELECTRIC OPERATIONS FROM SISK ENGINEER/SRÆXP/PRN 114,219.00 11,184.02 - 10,000.00 - GAS/ELECTRIC OPERATIONS PROJECT ANALYSTISPECIALIST, SRÆXP/PRN 119,448.25 9,890.85 - 4,252.00 - GAS/ELECTRIC OPERATIONS ANALYSTISPECIALIST/SRÆXP/PRN 143,055.16 18,513.86 - 10,000.00 227,94 GAS/ELECTRIC OPERATIONS PROGRAM/PROJECT MGR/SRÆXP/PRN 145,374.37 4,326.76 - 312.40 186.96 GAS/ELECTRIC OPERATIONS DIRECTOR/SRÆXP/PRN 138,250.00 11,931.06 - 127,62 3,113.11 GAS OPERATIONS DIRECTOR/SRÆXP/PRN 142,429.60 - 127,62 3,113.11 GAS OPERATIONS DIRECTOR/SRÆXP/PRN 142,429.60 - 118,533.89 45.72 SHARED SERVICES ANALYSTISPECIALIST, SRÆXP/PRN 127,214.00 10,978.62 - 7,829.29 3,208.70 SAFETY, HEALTH, ECAP & DOTS SR. MGR/MANAGER/SUPERVISOR 157,873.54 20,43.82 - 10,000.00 29,072.25 SHARED SERVICES ANALYSTISPECIALIST, SRÆXP/PRN 141,170.85 12,436.88 - 12,658.13 9,171.63						-			
ELECTRIC OPERATIONS PROGRAM/PROJECT MGR/SR/EXP/PRN 122,867.25 10,561.48 - 100,00 4,262.01 GAS/ELECTRIC OPERATIONS SPECIALISTS/REXP/PRN 28,285.05 - - 20,716.61 - GAS OPERATIONS/FINANCE AND RISK ENGINEER/SR/EXP/PRN 114,219.90 11,184.02 - 1,000.00 - STRATEGY & POLICY ASST/TRADER/POLICY ANALYST/SPECIALIST, SR/EXP/PRN 119,448.25 9,890.85 - 4,325.00 - HUMAN RESOURCES SR. MGR/MANAGER/SUPERVISOR 143,055.16 18,513.86 - 364.00 227.94 T ASSISTANT/ANALYST/SPECIALIST/SR/EXP/PRN 143,055.16 18,513.86 - 312.40 186.96 ELECTRIC OPERATIONS PROGRAM/PROJECT MGR/SR/EXP/PRN 138,250.00 11,931.06 - 127.62 3,113.11 GAS OPERATIONS DIRECTOR/SR. DIRECTOR/CHIEF 191,063.66 27,149.23 1,498.32 20.00 10,361.92 ELECTRIC OPERATIONS COORDINATOR/SR/EXP/PRN 142,429.60 - - 118,533.89 45.72 SHARED SERVICES ANALYST/SPECIALIST, SR/EXP/PRN 112,214.00 10,978.62 - 7,829.29 3,208.70<						_			
GAS-ELECTRIC OPERATIONS SPECIALIST/SR/EXPPRN 28,285.05 - 2,0716.61 - 20,716.61 - 3 GAS OPERATIONS/FINANCE AND RISK ENGINEER/SR/EXPPRN 114,219.90 11,184.02 - 1,000.00 - 5 STRATEGY & POLICY ASST/TRADER/POLICY ANALYST/SPECIALIST, SR/EXPPRN 119,48.25 9,890.85 - 4,325.00 - 5 HUMAN RESOURCES SR. MGR/MANAGER/SUPERVISOR 143,055.16 18,513.86 - 364.00 227.94 TASSISTANT/ANALYST/SPECIALIST/SR/EXPPRN 143,655.16 18,513.86 - 312.40 186.96 ELECTRIC OPERATIONS PROGRAM/PROJECT MGR/SR/EXPPRN 191,063.66 27,149.23 14,98.32 20.00 10,361.92 ELECTRIC OPERATIONS DIRECTOR/SR, DIRECTOR/CHIEF 191,063.66 27,149.23 14,98.32 20.00 10,361.92 ELECTRIC OPERATIONS COORDINATOR/SR/EXPPRN 142,429.60 - 18,533.89 45.72 SHARED SERVICES ANALYST/SPECIALIST, SR/EXPPRN 157,873.54 20,43.23 - 1,000.00 29,072.25 SHARED SERVICES ANALYST/SPECIALIST, SR/EXPPRN 141,170.85 12,436.88 - 12,658.13 9,171.63						_			
GAS OPERATIONS/FINANCE AND RISK ENGINEER/SR/EXP/PRN 114,219.90 11,184.02 - 1,000.00 - 5 STRATEGY & POLICY ASST/TRADER/POLICY ANALYSTS/PECIALIST, SR/EXP/PRN 119,448.25 9,890.85 - 4,252.00 - 7 HUMAN RESOURCES SR. MGR/MANAGER/SUPER/VISOR 143,055.16 18,513.86 - 3,64.00 227,94 IT ASSISTANT/ANALYSTS/PECIALIST/SR/EXP/PRN 45,374.37 4,326.76 - 312.40 186.96 ELECTRIC OPERATIONS PROGRAM/PROJECT MGR/SR/EXP/PRN 138,250.00 11,931.06 - 127,62 3,113.11 GAS OPERATIONS DIRECTOR/SR DIRECT								.,	
STRATEGY & POLICY ANST/TRADER/POLICY ANALYSTISPECIALIST, SR/EXPPRN 119,448.25 9,890.85 - 4,325.00 - HUMAN RESOURCES SR. MGR/MANAGERSUPERVISOR 143,055.16 18,513.86 - 364.00 227.94 IT ASSISTANT/ANALYST/SPECIALIST/SR/EXP/PRN 45,374.37 4,326.76 - 312.40 186.96 ELECTRIC OPERATIONS PROGRAM/PROJECT MGR/SR/EXP/PRN 138,250.00 11,931.06 - 127.62 31,113.11 GAS OPERATIONS DIRECTOR/SR, DIRECTOR/CHIEF 191,063.66 27,149.23 1,498.32 20.00 10,361.92 SLECTRIC OPERATIONS COORDINATOR/SR/EXP/PRN 142,429.0 - - 118,533.89 45.72 SHARED SERVICES ANALYST/SPECIALIST, SR/EXP/PRN 127,214.00 10,978.62 - 7,29.29 3,208.70 SAFETY, HEALTH, ECAP & DOT SR. MGR/MANAGER/SUPERVISOR 157,873.54 20,434.23 - 10,000.00 29,072.25 SHARED SERVICES ANALYST/SPECIALIST, SR/EXP/PRN 141,170.85 12,436.88 - 12,658.13 9,171.63					11 184 02				
HUMAN RESOURCES SR. MGR/MANAGERSUPERVISOR 143,055.16 18,513.86 - 364.00 227.94 IT ASSISTANT/ANALYST/SPECIALIST/SR/EXP/PRN 45,374.37 4,326.76 - 312.40 186.96 ELECTRIC OPERATIONS PROGRAM/PROJECT MGR/SR/EXP/PRN 138,250.00 11,931.06 - 127.62 3,113.11 GAS OPERATIONS DIRECTOR/SR, DIRECTOR/CHIEF 191,063.66 27,149.23 1,498.32 20.00 10,361.92 ELECTRIC OPERATIONS COORDINATOR/SR/EXP/PRN 142,429.60 - - 118,533.89 45.72 SHARED SERVICES ANALYST/SPECIALIST, SR/EXP/PRN 127,214.00 10,978.62 - 7,829.29 3,208.70 SAFETY, HEALTH, ECAP & DOTS R. MGR/MANAGER/SUPERVISOR 157,873.54 20,434.23 - 10,000.00 29,072.25 SHARED SERVICES ANALYST/SPECIALIST, SR/EXP/PRN 141,170.85 12,436.88 - 12,658.13 9,171.63						_			
T ASSISTANT/ANALYST/SPECIALIST/SR/EXP/PRN 45,374.37 4,326.76 - 312.40 186.96 ELECTRIC OPERATIONS PROGRAM/PROJECT MGR/SR/EXP/PRN 188,250.00 11,931.06 - 127.62 3,113.11 GAS OPERATIONS DIRECTOR/SR, DIREC				.,	.,	-		227.94	ı
ELECTRIC OPERATIONS PROGRAM/PROJECT MGR/SR/EXP/PRN 138,250.00 11,931.06 - 127.62 3,113.11 GAS OPERATIONS DIRECTOR/SR. DIRE						-			
GAS OPERATIONS DIRECTOR/SR. DIR						-			
ELECTRIC OPERATIONS COORDINATOR/SR/EXP/PRN 142,429.60 - 118,533.89 45.72 SHARED SERVICES ANALYSTISPECIALIST, SR/EXP/PRN 127,214.00 10,978.62 - 7,829.29 3,208.70 SAFETY, HEALTH, ECAP & DOT SR, MGR/MAN/AGER/SUPERVISOR 157,873.54 20,434.23 - 10,000.00 29,072.25 SHARED SERVICES ANALYSTISPECIALIST, SR/EXP/PRN 141,170.85 12,436.88 - 12,658.13 9,171.63						1 409 22			
SHARED SERVICES ANALYST/SPECIALIST, SR/EXP/PRN 127,214.00 10,978.62 - 7,829.29 3,208.70 SAFETY, HEALTH, ECAP & DOT SR. MGR/MANAGER/SUPERVISOR 157,873.54 20,434.23 - 10,000.00 29,072.25 SHARED SERVICES ANALYST/SPECIALIST, SR/EXP/PRN 141,170.85 12,436.88 - 12,658.13 9,171.63						1,498.32			
SAFETY, HEALTH, ECAP & DOT SR. MGRMANAGER/SUPERVISOR 157,873.54 20,434.23 - 10,000.00 29,072.25 SHARED SERVICES ANALYST/SPECIALIST, SR/EXP/PRN 141,170.85 12,436.88 - 12,658.13 9,171.63						-			
SHARED SERVICES ANALYST/SPECIALIST, SR/EXP/PRN 141,170.85 12,436.88 - 12,658.13 9,171.63						-			
						-			
CLECTRIC OPERATIONS ENGINEER/SIX/EAV/PRIN 150,432.00 13,536.26 - 15,5/3.14 676.34						-			
	4		ELECTRIC OPERATIONS ENGINEER/SK/EAP/PKN	156,432.00	13,536.26	-	15,5/5.14	676.34	•

AST NAME INITIALS OCCUPATION	BASE COMPENSATION PAYMENTS (1)	INCENTIVE PAYMENTS (2)	LONG TERM INCENTIVE PROGRAM PAYMENTS (3)	OTHER PAYMENTS (4)	EXPENSE REIMBURSEMENTS (5)	NOTES
STRATEGY & POLICY ASST./TRADER/POLICY ANALYST/SPECIALIST, SR/EXP/PRN	82,560.04	10,990.47	-	8,085.34	99.18	
SHARED SERVICES LAND AGENT/CONSULTANT/SENIOR/EXPERT/PRINCIPAL	134,465.60	6,313.48	-	600.00	2,452.82	
GAS OPERATIONS ANALYST/SPECIALIST, SR/EXP/PRN	185,960.03	23,663.71	-	-	556.72	
ELECTRIC OPERATIONS CREW FOREMAN/LEADER	139,382.30		-	118,664.73	-	
STRATEGY & POLICY ASST./TRADER/POLICY ANALYST/SPECIALIST, SR/EXP/PRN	156,951.72	20,170.93	-	2,533.88	-	
CUSTOMER CARE AND CRE SR. MGR./MGR/SUPV/DIR/SR. DIR/CHIEF	171,092.74	21,515.98	5,441.58	3,020.00	881.80	
GAS OPERATIONS ANALYST/SPECIALIST, SR/EXP/PRN	120,845.55	10,023.06	-	4,273.32	1,912.88	
ELECTRIC OPERATIONS SR. MGR/MANAGER/SUPERVISOR	143,060.96	14,936.26	-	4,559.63	151.58	
ELECTRIC OPERATIONS CREW FOREMAN/LEADER	139,000.24	-	-	71,510.14	-	
ELECTRIC OPERATIONS LINEMAN/TROUBLEMAN	123,232.03		-	136,014.84	-	
ELECTRIC OPERATIONS LINEMAN/TROUBLEMAN	126,298.78	-	-	145,695.43	-	
ELECTRIC OPERATIONS LEAD/FOREMAN	124,681.06	-	-	39,171.25	-	
ELECTRIC OPERATIONS ESTIMATOR/SR/EXP/PRN	120,364.86		-	29,999.66	217.58	
CUSTOMER CARE AND CRE ANALYST/SPECIALIST, SR/EXP/PRN	154,034.00	13,838.59	-	17,537.41	1,350.45	
HUMAN RESOURCES SR. MGR/MANAGER/SUPERVISOR	174,958.34	22,666.15	1,074.60	-	121.10	
GENERATION SR. MGR/MANAGER/SUPERVISOR	134,557.77	15,127.24	-	74,917.67	-	
GENERATION TECHNICIAN/SR/EXP/PRN	119,292.31	-	-	87,750.97	-	
ELECTRIC OPERATIONS SR. MGR/MANAGER/SUPERVISOR	158,095.51	16,146.11	-	1,276.16	3,635.16	
ELECTRIC OPERATIONS LINEMAN/TROUBLEMAN	122,165.18	-	-	95,797.65	-	
GAS OPERATIONS SR. MGR/MANAGER/SUPERVISOR	140,515.18	14,436.77	-	19,188.40	6,952.18	
ELECTRIC OPERATIONS OPERATOR/DISPATCHER/OPERATOR/SR/EXP/PRN	129,861.71	-	-	88,683.02	189.66	
GENERATION SR. MGR/MANAGER/SUPERVISOR	186,445.80	24,186.74	1,856.52	4,044.45	13,448.85	
ELECTRIC OPERATIONS LINEMAN/TROUBLEMAN	120,626.69		-	151,651.72	141.17	
ELECTRIC OPERATIONS ANALYST/SPECIALIST, SR/EXP/PRN	177,216.00	15,355.01	-	11,343.72	1,054.25	
ELECTRIC OPERATIONS ANALYST/SPECIALIST, SR/EXP/PRN	123,610.35	10,567.79	-	400.00	9,473.69	
GENERATION LEAD/FOREMAN	134,575.88		_	142,363.73	-	
ELECTRIC OPERATIONS SR. MGR/MANAGER/SUPERVISOR	145,046.80	16,505.46	_	39,452.72	24,042.91	
ELECTRIC OPERATIONS LEAD TECHNICIAN/OPERATOR	153,593.40		_	64,880.89	_	
POWER GENERATION ANALYST/SPECIALIST, SR/EXP/PRN	169,986.00	14,702.37	-	12,519.99	13,827.67	
STRATEGY & POLICY ASST./TRADER/POLICY ANALYST/SPECIALIST, SR/EXP/PRN	170,554.04	22,101.38	-	809.64	874.58	
CUSTOMER CARE AND CRE ANALYST/SPECIALIST, SR/EXP/PRN	132,102.16	11,397.58	-	950.00	2,343.70	
GENERATION ANALYST/SPECIALIST, SR/EXP/PRN	159,130.00	13,732.98	_	28,560.70	4,421.66	
IT ASSISTANT/ANALYST/SPECIALIST/SR/EXP/PRN	138,492.34	11,940.20	-	5,000.00	_	
GAS/ELECTRIC OPERATIONS SPECIALIST/SR/EXP/PRN	125,604.68		-	6,064.94	1,457.41	
ELECTRIC OPERATIONS JOURNEYMAN/TECHNICIAN/SR/EXP/PRN	125,361.21		-	5,789.76	-,	
GENERATION ANALYST/SPECIALIST, SR/EXP/PRN	151,872.00	13,141.67	_	41,705.55	_	
GAS OPERATIONS ANALYST/SPECIALIST, SR/EXP/PRN	127,267.86	10,996.21	-	2,028.18	3,417.70	
ELECTRIC OPERATIONS CREW FOREMAN/LEADER	137,774.50	_	_	130,196.44	-	
CUSTOMER CARE AND CRE SR. MGR./MGR/SUPV/DIR/SR. DIR/CHIEF	169,572.20	26,883.36	10,196.46	3,675.00	1,320.13	
POWER GENERATION ANALYST/SPECIALIST, SR/EXP/PRN	160,790.04	22,052.68	-	6,833.58	6,830.44	
T ASSISTANT/ANALYST/SPECIALIST/SR/EXP/PRN	73,842.18	4,833.63	-	5,744.30	-	
ELECTRIC OPERATIONS ANALYST/SPECIALIST, SR/EXP/PRN	68,383.14	7,868.56	-	9,918.21	46.76	
ELECTRIC OPERATIONS ENGINEER/SR/EXP/PRN	150,804.00	13,049.27	_	28,212.50	-	
ELECTRIC OPERATIONS INSPECTOR/OPERATOR	117,755.48	15,017.27	_	42,212.94		
ELECTRIC OPERATIONS LINEMAN/TROUBLEMAN	112,698.64			151,759.46	42.00	
ELECTRIC OPERATIONS DEVENTAGE INVOLVED THE STATE OF THE S	77,726.40		-	284,630.90	-2.00	
ELECTRIC OPERATIONS ANALYST/SPECIALIST, SR/EXP/PRN	164,423.00	21,306.89	_	201,030.90	11,223.52	
ELECTRIC OPERATIONS ANALYST/SPECIALIST, SR/EXP/PRN	186,492.00	24,206.07	-	16,500.84	4,208.38	
ELECTRIC OPERATIONS LINEMAN/TROUBLEMAN	77,890.90	21,200.07	_	276,679.25	73.57	
GAS OPERATIONS SR. MGR/MANAGER/SUPER VISOR	95,106.72	15,113.67	-	165,990.68	858.99	
ELECTRIC OPERATIONS ANALYST/SPECIALIST, SR/EXP/PRN	138,937.50	11,999.73	-	3,056.56	2,308.56	
GAS OPERATIONS ENGINEER/ASSOC/SR/EXP/PRN	134,927.77	11,777.73		7,182.83	2,300.30	
GAS OPERATIONS/FINANCE AND RISK ENGINEER/SR/EXP/PRN	120,095.24	10,221.68	-	946.16	3,992.13	
ELECTRIC OPERATIONS ENGINEER/SR/EXP/PRN	150,804.00	13,049.27	-	4,361.83	59.16	
STRATEGY & POLICY ASST/TRADER/POLICY ANALYST/SPECIALIST, SR/EXP/PRN	143,500.04	12,397.04	-	2,070.00	2,297.38	
POWER GENERATION ANALYST/SPECIALIST, SR/EXP/PRN	146,091.43	13,618.65	-	16,135.57	9,758.83	
ELECTRIC OPERATION ANALYST/SPECIALIST, SR/EXP/PRN			-			
ELECTRIC OPERATIONS ANALYST/SPECIALIST, SR/EXP/PRN ELECTRIC OPERATIONS ANALYST/SPECIALIST, SR/EXP/PRN	156,426.16	14,053.51	-	15,124.67	9,791.98	
	168,792.00	14,605.78	-	5,477.63	8,324.12	
GAS OPERATIONS ANALYST/SPECIALIST, SR/EXP/PRN	160,776.00	13,912.15	-	400.00	4,320.63	
POWER GENERATION ANALYST/SPECIALIST, SR/EXP/PRN	155,786.20	13,640.44	-	9,690.68	11,896.65	
GAS OPERATIONS ANALYST/SPECIALIST, SR/EXP/PRN	148,104.18	17,019.64	-	1,492.21	621.81	
ELECTRIC OPERATIONS ANALYST/SPECIALIST, SR/EXP/PRN	47,734.90 159,642.00	4,770.60 13,781.31	-	11,004.46 400.00	1,155.66 13,369.05	
POWER GENERATION ANALYST/SPECIALIST, SR/EXP/PRN						

AME	INITIALS	OCCUPATION	BASE COMPENSATION PAYMENTS (1)	INCENTIVE PAYMENTS (2)	LONG TERM INCENTIVE PROGRAM PAYMENTS (3)	OTHER PAYMENTS (4)	EXPENSE REIMBURSEMENTS (5)	NOTES
		GAS OPERATIONS SR. MGR/MANAGER/SUPERVISOR	165,496.88	17,152.31	-	2,892.20	11,177.37	,
		ELECTRIC OPERATIONS ESTIMATOR/SR/EXP/PRN	117,380.40	-	-	71,609.17	-	
		CUSTOMER CARE AND CRE ANALYST/SPECIALIST, SR/EXP/PRN	155,000.04	13,412.34	-	12,500.00	1,446.96	i
		GENERATION OPERATOR/PLANNER/SR	124,828.75		-	38,909.70	-	
		T ASSISTANT/ANALYST/SPECIALIST/SR/EXP/PRN	150,927.16	13,045.65	-	-	-	
		ELECTRIC OPERATIONS LINEMAN/TROUBLEMAN	34,030.80		-	50,963.04	-	
		GAS OPERATIONS ANALYST/SPECIALIST, SR/EXP/PRN	151,036.45	13,002.49	-	-	-	
		IT ASSISTANT/ANALYST/SPECIALIST/SR/EXP/PRN	157,742.10	20,446.57	-	2,119.32	-	
		ELECTRIC OPERATIONS SR. MGR/MANAGER/SUPERVISOR	135,724.14	15,618.74	-	8,635.54	711.84	
		GAS OPERATIONS SR. MGR/MANAGER/SUPERVISOR	126,483.10	14,195.84	-	2,000.00	8,501.61	
		T ASSISTANT/ANALYST/SPECIALIST/SR/EXP/PRN	140,412.04	12,125.49	-	-	-	
		GENERATION CONTROL TECHNICIAN	13,485.48		-	14,718.47	-	
		ELECTRIC OPERATIONS ANALYST/SPECIALIST, SR/EXP/PRN	127,836.65	10,837.07	-	1,200.00	-	
		STRATEGY & POLICY ASST./TRADER/POLICY ANALYST/SPECIALIST, SR/EXP/PRN	27,064.35		-	9,762.01	269.72	!
		ELECTRIC OPERATIONS ANALYST/SPECIALIST, SR/EXP/PRN	163,320.32	14,081.45	-	15,532.49	1,213.61	
		HUMAN RESOURCES SR. MGR/MANAGER/SUPERVISOR	181,978.30	23,581.81	4,334.22	12,132.12	504.62	!
		T ASSISTANT/ANALYST/SPECIALIST/SR/EXP/PRN	8,704.35		· ·	9,151.73	90.00	
		ELECTRIC OPERATIONS ESTIMATOR/SR/EXP/PRN	114,630.74	_	_	24,626.37	_	
		GAS OPERATIONS LEADER/FOREMAN	121,849.09		-	53,939.27	_	
		T ASSISTANT/ANALYST/SPECIALIST/SR/EXP/PRN	178,931.84	23,180.91	1,481.94	,//	_	
		GAS OPERATIONS ENGINEER/ASSOC/SR/EXP/PRN	136,522.56	25,150.71	-	72,960.29	1,758.99)
		GAS OPERATIONS SR. MGR/MANAGER/SUPERVISOR	160,372.00	16,608.21		91,530.03	223.00	
		ELECTRIC OPERATIONS ANALYST/SPECIALIST, SR/EXP/PRN	140,193.56	10,000.21		1,461.40	223.00	·
		T ASSISTANT/ANALYST/SPECIALIST/SR/EXP/PRN	160,776.00	13,912.15		1,401.40		
		ELECTRIC OPERATIONS ENGINEER/SR/EXP/PRN	150,804.00	13,049.27	-	752.50	-	
		ELECTRIC OPERATIONS ENGINEER/SN/EAT/FRIV	151,588.70	19,182.03	-	39,999.00	387.44	
		ELECTRIC OPERATIONS SR. MGR/MANAGER/SUPERVISOR ELECTRIC OPERATIONS SR. MGR/MANAGER/SUPERVISOR			-			
			126,248.12	12,186.91	-	15,877.21	1,440.51	
		IT SR. MGR/MANAGER/SUPERVISOR	134,928.82	15,301.47	-	22.002.50	5,032.30	,
		GENERATION OPERATOR/PLANNER/SR	125,185.05	- 11 126 17	-	33,093.69	7,005,54	
		GAS OPERATIONS ANALYST/SPECIALIST, SR/EXP/PRN	128,695.20	11,136.17	-	2,700.00	7,905.54	
		ELECTRIC OPERATIONS SR. MGR/MANAGER/SUPERVISOR	139,962.82	14,507.85	-	200.00	4,525.71	
		ELECTRIC OPERATIONS ENGINEER/SR/EXP/PRN	131,548.00	11,352.67	-	6,249.97	5,894.26	
		T ASSISTANT/ANALYST/SPECIALIST/SR/EXP/PRN	141,895.86	18,397.50	-	-	885.32	!
		GENERATION CONTROL TECHNICIAN	28,455.60	-	-	33,900.34	-	
		GENERATION SR. MGR/MANAGER/SUPERVISOR	180,914.50	18,755.17	-	37,471.60	-	
		ELECTRIC OPERATIONS ANALYST/SPECIALIST, SR/EXP/PRN	145,988.14	12,615.35	-	14,132.12	2,578.10	
		GAS OPERATIONS ANALYST/SPECIALIST, SR/EXP/PRN	121,064.51	16,062.08	-	57,282.34	61,931.63	
		SHARED SERVICES ANALYST/SPECIALIST, SR/EXP/PRN	127,222.96	10,992.31	-	2,537.21	3,787.81	
		ELECTRIC OPERATIONS SR. MGR/MANAGER/SUPERVISOR	128,167.07	14,959.49	-	35,103.78	4,261.99)
		GENERATION OPERATOR/PLANNER/SR	108,525.84	-	-	72,735.16	7,977.21	
		GAS OPERATIONS ANALYST/SPECIALIST, SR/EXP/PRN	131,184.25	11,008.19	-		3,321.66	,
		SUPPLY CHAIN/MATERIALS ANALYST/SPECIALIST, SR/EXP/PRN	140,898.48	12,108.78	-	14,265.23	95,925.30)
		GENERAL COUNSEL ANALYST/SPECIALIST, SR/EXP/PRN	153,477.58	13,174.31	-	2,250.00	-	
		GENERATION SR. MGR/MANAGER/SUPERVISOR	162,426.04	16,837.60		6,850.80		
		GENERATION TECHNICIAN/OPERATOR	27,837.00	-		27,775.35	-	
		HUMAN RESOURCES ANALYST/SPECIALIST, SR/EXP/PRN	126,919.64	10,961.77	-	1,000.00	2,248.00)
		ELECTRIC OPERATIONS ANALYST/SPECIALIST, SR/EXP/PRN	116,675.51	-	_	514.58	127.03	;
		ELECTRIC OPERATIONS LINEMAN/TROUBLEMAN	118,415.54	-	-	39,797.29	_	
		ELECTRIC OPERATIONS SR. MGR/MANAGER/SUPERVISOR	145,877.64	15,230.35	_	90,579.78	559.79	,
		T ASSISTANT/ANALYST/SPECIALIST/SR/EXP/PRN	136,667.16	11,805.20	-		-	
		ELECTRIC OPERATIONS SR. MGR/MANAGER/SUPERVISOR	147,282.16	15,376.99	-	104,229.30	3,330.50)
		ELECTRIC OPERATIONS SR. MGR/MANAGER/SUPERVISOR	143,885.02	-	_	110,806.04	_	
		SHARED SERVICES SR. MGR/MANAGER/SUPERVISOR	162,251.14	20,884.49		110,000.01	14,339.28	t
		ELECTRIC OPERATIONS LINEMAN/TROUBLEMAN	121,008.94	20,001.19		143,607.04	763.64	
		ELECTRIC OPERATIONS SR. MGR/MANAGER/SUPERVISOR	141,170.86	14,631.13	_	131,389.90	3,775.71	
		SHARED SERVICES SPECIALIS/SR/EXP/PRN	138,744.00	12,605.98	-	7,408.30	11,226.11	
		SHARED SERVICES SPECIALIS/SR/EXP/PRN ELECTRIC OPERATIONS SR. MGR/MANAGER/SUPERVISOR			-			
			162,455.74	18,419.36	-	107,208.39	8,381.78	
		GENERATION SR. MGR/MANAGER/SUPERVISOR	166,966.50	17,230.03	-	7,462.58	149.00	
		IT SR. MGR/MANAGER/SUPERVISOR	184,822.46	25,617.49	1,450.71	36,000.00	172.38	
		POWER GENERATION LEAD TECHNICIAN	132,549.62	-	-	55,445.36	782.27	
		ELECTRIC OPERATIONS SR. MGR/MANAGER/SUPERVISOR	148,174.14	18,042.87		50,437.36	8,519.92	
		ELECTRIC OPERATIONS ANALYST/SPECIALIST, SR/EXP/PRN	138,683.86	11,904.84	-	-	320.74	
		CUSTOMER CARE AND CRE SR. PROGRAM/PROJECT MGR/MGR/SUPERVISOR	168,254.04	21,838.85	5,098.23	2,775.00	4,182.70)

AME	INITIALS	OCCUPATION	BASE COMPENSATION PAYMENTS (1)	INCENTIVE PAYMENTS (2)	LONG TERM INCENTIVE PROGRAM PAYMENTS (3)	OTHER PAYMENTS (4)	EXPENSE REIMBURSEMENTS (5)	NOTES
		T ASSISTANT/ANALYST/SPECIALIST/SR/EXP/PRN	201,388.46	26,086.80	2,949.03	100.00	5,297.2	.3
		ELECTRIC OPERATIONS SR. MGR/MANAGER/SUPERVISOR	119,966.02	12,144.00	-	8,860.54	10,107.4	4
		CUSTOMER CARE AND CRE SR. PROGRAM/PROJECT MGR/MGR/SUPERVISOR	150,144.68	18,712.27	4,951.84	300.00	610.7	2
		ELECTRIC OPERATIONS ENGINEER/ASSOC/SR/EXP/PRN	121,634.07	-	-	11,328.35	-	
		IT SR. MGR/MANAGER/SUPERVISOR	149,709.27	15,414.76	-	-	-	
		T SR. MGR/MANAGER/SUPERVISOR	141,450.46	14,656.28	-	-	2,070.8	
		GAS OPERATIONS SR. MGR/MANAGER/SUPERVISOR	137,974.46	14,276.06	-	4,108.96	8,610.8	9
		ELECTRIC OPERATIONS CREW FOREMAN/LEADER	137,876.66		-	81,650.12	-	
		ELECTRIC OPERATIONS LEAD TECHNICIAN/OPERATOR	138,761.74		-	47,113.93	-	
		ELECTRIC OPERATIONS LINEMAN/TROUBLEMAN	127,474.90		-	74,591.53	-	
		GAS OPERATIONS SR. MGR/MANAGER/SUPERVISOR	122,494.70	14,032.11	-	16,168.01	4,143.7	
		CUSTOMER CARE AND CRE ANALYST/SPECIALIST, SR/EXP/PRN	145,325.17	12,718.29	-	25,964.51	2,015.5	2
		GENERATION ANALYST/SPECIALIST, SR/EXP/PRN	160,776.00	14,375.88	-	48,981.03	-	
		POWER GENERATION TECHNICIAN/OPERATOR/ENGINEER	124,827.39	-	-	17,494.74	376.4	
		GAS OPERATIONS SR. MGR/MANAGER/SUPERVISOR	140,663.10	15,610.45	-	1,000.00	165.5	
		GENERATION DIRECTOR/SR. DIRECTOR/CHIEF	233,821.20	80,727.27	27,207.77	10,050.00	839.7	8
		ELECTRIC OPERATIONS SR. MGR/MANAGER/SUPERVISOR	162,613.84	17,516.90	-	97,678.17	-	
		CUSTOMER CARE AND CRE SR. MGR./MGR/SUPV/DIR/SR. DIR/CHIEF	34,907.97	32,322.52	40,035.66	319,202.18	-	
		STRATEGY & POLICY SR. MGR/MANAGER/SUPERVISOR	132,768.54	13,756.71	-	2,500.00	-	
		T CREW FOREMAN/LEADER/CREW/FOREMAN	92,885.20	-	-	14,661.44	-	
		CUSTOMER CARE AND CRE ANALYST/SPECIALIST, SR/EXP/PRN	20,825.40	-	-	-	-	
		ELECTRIC OPERATIONS DIRECTOR/SR. DIRECTOR/CHIEF	217,154.68	82,422.02	20,047.80	10,272.56	18,348.4	7
		GENERATION ANALYST/SPECIALIST, SR/EXP/PRN	144,830.00	15,038.80	-	20,513.07	-	
		ELECTRIC OPERATIONS ANALYST/SPECIALIST, SR/EXP/PRN	133,218.53		-	12,981.70	347.7	8
		GAS OPERATIONS ANALYST/SPECIALIST, SR/EXP/PRN	134,847.93	15,458.61	-	4,241.16	1,248.0	.9
		ELECTRIC OPERATIONS ANALYST/SPECIALIST, SR/EXP/PRN	115,939.36		-	78,734.85	3,108.5	.3
		T ASSISTANT/ANALYST/SPECIALIST/SR/EXP/PRN	141,000.00	12,200.91	-	1,000.00	1,086.0	П
		GAS OPERATIONS ANALYST/SPECIALIST, SR/EXP/PRN	139,650.00	12,084.08	-	3,894.12	48.1	4
		GENERATION OPERATOR/DISPATCHER	65,910.72	-	-	33,713.81	-	
		POWER GENERATION TECHNICIAN/OPERATOR/ENGINEER	128,073.70	-	-	35,736.12	252.5-	4
		T ASSISTANT/ANALYST/SPECIALIST/SR/EXP/PRN	128,311.16	11,084.87	-	-	-	
		GAS OPERATIONS COORDINATOR/SR/EXP/PRN	117,446.39	11,342.17	-	17,862.05	716.8	.4
		ELECTRIC OPERATIONS ANALYST/SPECIALIST, SR/EXP/PRN	142,828.16		-	23,457.06	930.3	.2
		CUSTOMER CARE AND CRE SR. PROGRAM/PROJECT MGR/MGR/SUPERVISOR	126,566.70	16,401.25	-	2,125.00	889.8	i2
		ELECTRIC OPERATIONS LEAD/FOREMAN	140,468.07	· -	-	67,332.71	_	
		ELECTRIC OPERATIONS OPERATOR/DISPATCHER/OPERATOR/SR/EXP/PRN	109,818.80	-	-	217,553.74	_	
		GAS OPERATIONS/FINANCE AND RISK ENGINEER/SR/EXP/PRN	126,052.82	-	-	17,928.22	115.4	.2
		ELECTRIC OPERATIONS ANALYST/SPECIALIST, SR/EXP/PRN	160,370.00	13,865.31	_	4,073.23	4,574.50	0
		STRATEGY & POLICY ASST./TRADER/POLICY ANALYST/SPECIALIST, SR/EXP/PRN	144,297.20	12,465.91	_	10,314.60	1,502.1	
		ELECTRIC OPERATIONS LINEMAN/TROUBLEMAN	114,702.64	· -	_	29,397.88		
		GENERATION OPERATOR/PLANNER/SR	120,673,32		_	55,760,38	_	
		ELECTRIC OPERATIONS COORDINATOR/SR/EXP/PRN	133,223.51	_	_	56,718.12	_	
		ELECTRIC OPERATIONS LINEMAN/TROUBLEMAN	65,722.62		_	116,379,77	902.7	6
		GENERATION ANALYST/SPECIALIST, SR/EXP/PRN	148,768.40		-	13,295.85	702.7	-
		GENERATION SR. MGR/MANAGER/SUPERVISOR	176,012.30	18,242.14	_	22,999.50	9,572.2	:2
		ELECTRIC OPERATIONS SR. MGR/MANAGER/SUPERVISOR	154,303.16	16,425.21	-	90,733.79	15,206.8	
		GAS OPERATIONS LEADER/FOREMAN	124,171.81	10,123.21	_	63,912.53	13,200.0	
		GAS OPERATIONS/FINANCE AND RISK ENGINEER/SR/EXP/PRN	147,536.04	12,924.38	_	1,741.25	2,524.8	:3
		SAFETY, HEALTH, ECAP & DOT SR. MGR/MANAGER/SUPERVISOR	169,352.19	21,853.02	2,883.51	1,7 11.20	369.1	
		GAS OPERATIONS ANALYST/SPECIALIST, SR/EXP/PRN	61,514.87	9,392.90	2,000.01	10,264.61	2,456.7	
		ELECTRIC OPERATIONS COORDINATOR/SR/EXP/PRN	126,691.86	-		35,058.70	168.8	
		POWER GENERATION TECHNICIAN/OPERATOR/ENGINEER	99,988.66			46,149.23	147.9	
		GAS OPERATIONS SR. MGR/MANAGER/SUPERVISOR	128,204.72	8,863.57		5,073.26	509.8	
		GENERATION ANALYST/SPECIALIST, SR/EXP/PRN	173,796.00	15,090.18		17,338.91	5,958.8	
		STRATEGY & POLICY ASST/TRADER/POLICY ANALYST/SPECIALIST, SR/EXP/PRN	164,625.80	21,327.55	3,241.71	1,754.00	15,456.0	
		GENERATION ANALYST/SPECIALIST, SR/EXP/PRN	148,951.38	12,831.72	3,241./1	2,739.14	722.1	
		GAS OPERATIONS ANALYST/SPECIALIST, SR/EXP/PRN	127,362.00	11,001.24	-	6,340.40	1,528.1	
		GAS OPERA HONS ANALYST/SPECIALIST, SR/EXP/PRN CUSTOMER CARE AND CRE ANALYST/SPECIALIST, SR/EXP/PRN	127,362.00	10,910.59	-	5,773.16	1,528.1.	
		CUSTOMER CARE AND CRE ANALYST/SPECIALIST, SR/EXP/PRN ELECTRIC OPERATIONS SR. MGR/MANAGER/SUPERVISOR		17,505.52	-	120,195.23		
			168,904.70	17,505.52	-		6,513.7	
		ELECTRIC OPERATIONS LINEMAN/TROUBLEMAN	110,948.10		-	111,891.11	144.5	
		IT ASSISTANT/ANALYST/SPECIALIST/SR/EXP/PRN IT ASSISTANT/ANALYST/SPECIALIST/SR/EXP/PRN	67,900.66 181,381.20	8,013.61 23,910.88	-	17,370.80 10,706.08	335.19 4,027.13	

TAMBERSONALSTERRELALEERSENSPENS 1.000.000.000.000.000.000.000.000.000.0	LAST NAME	INITIALS	OCCUPATION	BASE COMPENSATION PAYMENTS (1)	INCENTIVE PAYMENTS (2)	LONG TERM INCENTIVE PROGRAM PAYMENTS (3)	OTHER PAYMENTS (4)	EXPENSE REIMBURSEMENTS (5)	NOTES
### SPREY CRISIAN SERVICE MEAN PROPERTY SERV			IT ASSISTANT/ANALYST/SPECIALIST/SR/EXP/PRN	147,635.46	13,016.92	-	2,187.19	981.50	
HERTE CORRENTON INSPECTACIONAL SINCE HISTORY CORRENTON INSPECTACIONAL SINCE HISTORY CORRENTON INSPECTACION AND ADMINISTRATION OF THE PARTY CORRENTON ADMINISTRATION AND ADM			ELECTRIC OPERATIONS LINEMAN/TROUBLEMAN	13,629.36		-	14,254.61	-	
MILETE CORRESTROSE INSINATE PROBLEMENT 110			SUPPLY CHAIN/MATERIALS ANALYST/SPECIALIST, SR/EXP/PRN	147,724.16	12,763.66	-	15,172.78	9,821.28	
AN OPERATORS PROMESS RECONSTRUCTIONS 10,000 10,100			ELECTRIC OPERATIONS INSPECTOR/OPERATOR	119,328.33		-	133,817.04	-	
### SPERIATION PROCESSES RECEIVES AND OFFICATION SERVICES AS THE PROCESSES AS THE PROCESSE			ELECTRIC OPERATIONS LINEMAN/TROUBLEMAN	120,596.62		-	123,398.79	-	
AN OFFEATOMS DESCRIPTIONS OF METATOR SERVER 1987 AN OFFEATOMS DESCRIPTIONS OF METATOR SERVER 1987 AN OFFE CORPERTOR OF METATOR SERVER 1987 BERNATOM ANALYST SETCHATT SERVER 1987 BERNATOM ANALYST SETCHAT SERVER			GAS OPERATIONS/FINANCE AND RISK ENGINEER/SR/EXP/PRN	117,385.57	9,868.62	-	9,488.00	935.15	
OWER CREMENTION LEAD LEADING CREWFORDMAN SERVICE TO THE CREEKE CREWFORDMAN (1970) 12, 12, 12, 12, 12, 12, 12, 12, 12, 12,			GENERATION ENGINEER/SR/EXP/PRN	139,561.00	12,071.93	-	1,324.52	1,524.23	
RENEATION S.M. MORNAMACHERISTEN (1997) 05 14,4212 1,200 10,000 1,000			GAS OPERATIONS DIRECTOR/SR. DIRECTOR/CHIEF	235,306.51	81,262.60	26,473.86	3,000.00	8,075.25	
ENERATION AGAINST SICKLATES SIGNATION BUTTON COMBINATIONS SICKLATES SIGNATION BUTTON SICKLATES SIGNATION SICKLATES SIGNATION BUTTON SICKLATES SIGNATION SIGN			POWER GENERATION LEAD/LEADER/CREW/FOREMAN	104,774.58		-	69,065.49	-	
### PARTITION OF REPORT AND STREET ST			GENERATION SR. MGR/MANAGER/SUPERVISOR	177,101.43	18,421.27	-	101,076.07	2,900.96	
## ASSITANIANALTYSPECALISTS SELVEPTON BASEMANDA PROBLEMAN SELVEPTON BELLECTIC CORRELTIONS INMANOFEDRE PROBLEMAN 1125400 117271.00 117271			GENERATION ANALYST/SPECIALIST, SR/EXP/PRN	142,937.50	12,339.84	-	32,722.34	7,808.44	
AS OFFEATORS PROGRAM/PROBLEMS 11,250.0 10,573.0 1,350.0 1,125.0			ELECTRIC OPERATIONS COORDINATOR/SR/EXP/PRN	130,077.87	-	-	68,633.20	-	
ELECTIC OPERATIONS LEIGHANT PROBLEMAN 11,727.3 1,05,056.6 1,15,146.5 1,15			IT ASSISTANT/ANALYST/SPECIALIST/SR/EXP/PRN	85,484.59	10,535.52	-	1,730.80	-	
STATEMENT OF PARTINS LINEARATE PROPERTY NO. 1,154/16 1,154/1			GAS OPERATIONS PROGRAM/PROJECT MGR/SR/EXP/PRN	118,268.00	10,867.63	-	-	9,450.60	
CUSTOMBE CABLE AND CREAT ANALYSISPICALIST, SREEDPEN 123,026 1,6,036 1,6,036 1,6,036 1,1938			ELECTRIC OPERATIONS LINEMAN/TROUBLEMAN	117,873.49	-	-	64,369.85	-	
TSI MERGIANAGERSCHEWINGEMANTEGER FEBER TOPERATIONS CHEW PRIEBMANTEGER FEBER TOPERATIONS CH			ELECTRIC OPERATIONS LINEMAN/TROUBLEMAN	121,478.28	-	-	101,639.46	-	
SECTION COPERATIONS ALLEYS SPECIALISTS. SERESPIPEN 150.114			CUSTOMER CARE AND CRE ANALYST/SPECIALIST, SR/EXP/PRN	123,392.65	10,731.67	-	5,720.40	11,524.05	
ELECTRIC OPERATIONS ANALYSTSPECIALIST, SREXPPRN			IT SR. MGR/MANAGER/SUPERVISOR	157,884.01	16,350.56	_	-	1,119.80	
ELECTRIC OPERATIONS ANALYSISPICALIST, SREEDPINN 17.28.15			ELECTRIC OPERATIONS CREW FOREMAN/LEADER	126,473.26		-	121,662.11		
DAS OPERATIONS AND ATSTRETCHALTS REENPERN 150,784 13,168					6,205.88	-		726.23	
HASTSTANTANALYSTSPECIALISTSEEDPENN			GAS OPERATIONS LEADER/FOREMAN	117,281.51	-	_	85,809.65	_	
SECTION OF SEATONS OF SEATON SERVEL REFORM 1,2,1,4,3 - - - - - - - - -			GAS OPERATIONS ANALYST/SPECIALIST, SR/EXP/PRN		13,176.83	-	1,250.00	1,103.58	
BLCTRE OPERATIONS OPERATORISMETER OPERATORISMETER POPERATORISMETER POPER						-			
RECTRIC OPPEATIONS OPPEATOR SERVAPICER OPPEATOR SERVAPPEN 12,587,52 2,507,52 276,66 RECTRIC OPPEATOR SERVALLES SERVEPPEN 12,587,52 2,507,63 2,507,63 2,507,63 2,507,63 2,507,63 2,507,63 2,507,63 2,507,63					-	_	94,803,56		
25.98 25.9						_			
ELECTRIC OPERATIONS LINEMAN/TROUBLEMAN 13,04-88						_			
TASISTAPATAMATSTERCALISTISEEEPPRN								270.00	
ELECTRIC OPERATIONS LINEMAN/TROUBLEMAN 12,075.88					13 316 70			24 549 10	
SECTING OPERATIONS LINEMAN/TROUBLEMAN 13,814					-	_		21,313.10	
ELETICL OFFRATIONS ANALYSISPECLALIST, SREENPENN						_		533 51	
HUMAN RESOURCES ANALYSTSPECIALIST, SREEPPRN 15.31200 15.04927 15.05504 8.824 ELECTRIC OPERATIONS RORGAMAPSORIET WARS RESEPPRN 168,7200 15.040578 168,7200 15.040578 168,7200 15.040578 168,7200 15.040578 168,7200 15.040578 15.04					_	_			
BLECTRIC OPERATIONS ANALYSTSPECIALIST, SERZIPPEN 18,9 3.71.00 14,005.78					10 240 20	-			
ELCTRIC OPERATIONS ANALYSTSPECTALIST, SREXPPEN 18,03.06 1,405.78 3,815.5 6,26.10 - 1, 1, 1, 1, 1, 1, 1, 1, 1, 1, 1, 1, 1,						-			
HIMAN RESOURCES ANALYSTSPECIALIST, SREXPPRN 18,0.5764 24,532.89 8,387.55 9,6.6 10						-			
STRATEGY & POLLCY ASSIT LARADERPOLUCY ANALYSTSPECIALIST, SR EXPPRN 151,863.48 151,805.48 151,805.48 151,805.48 151,805.48 151,805.48 151,805.48 151,805.48 151,805.48 151,805.48 151,805.48 151,805.48 151,805.48 151,805.48 151,805.48 151,805.69 152,000 152,000 152,000 153,702.57 152,000 153,702.57 152,000 153,702.57 152,000 153,702.57 152,000 153,702.57 152,000 153,805.57 152,000 153,805.57 152,000 153,805.57 152,000 153,805.57 152,000 153,805.57 152,000 153,805.57 152,000 153,805.57 153,805.77 153,						- 0.207.55		7,700.30	
ELECTRIC OPERATIONS CREW POREMANLEADER						8,387.33		-	
TORRECTORS, ROBECTOR-CHIEF GEREATION SR MORMANAGERSUPERVISOR 174,182.04 18,086.64 - 1333.56.9 115.00 GEREATION SR MORMANAGERSUPERVISOR 131,243.81 11,338.22 - 177,00.00 37.25 GEREATION SR MALYSTSPECIALIST, SREXPPRN 131,243.81 11,338.22 - 840.00 1.854.58 GEREATION SR MALYSTSPECIALIST, SREXPPRN 165,21.40 10,884.25 - 840.00 1.854.58 GEREATION SR MALYSTSPECIALIST, SREXPPRN 165,21.40 10,884.25 - 840.00 1.854.58 GEREATION SR MORMANAGERSUPERVISOR 165,21.40 10,884.25 - 840.00 1.854.58 GEREATION SR MORMANAGERSUPERVISOR 165,22.50 12,778.92 - 840.00 1.854.58 GEREATION SR MORMANAGERSUPERVISOR 167,322.9 11,662.78 GEREATION SR MORMANAGERSUPERVISOR 167,322.9 11,662.78 GEREATION SR MORMANAGERSUPERVISOR 181,457.40 12,895.55 GEREATION SR MORMANAGERSUPERVISOR 182,457.40 12,895.55 GEREATION SR MORMANAGERSUPERVISOR 183,415.48 GEREATION SR MORMANAGERSUPERVISOR 184,515.40 GEREATION SR MORMANAGERSUPERVISOR 184,515.40 GEREATION SR MORMANAGERSUPERVISOR 184,515.40 GEREATION GEREATION SR MORMANAGERSUPERVISOR 184,51						-			
SENERATION S.R. MCR.MANAGER.SUPER.VISOR						-			
ELECTRIC OPERATIONS ANALYSTSPECIALIST, SREXPPRN 131,243.81 11,338.22 . 17,700.00 .357.25 ELECTRIC OPERATIONS ANALYSTSPECIALIST, SREXPPRN 100,521.40 13,860.71 . 66,886.02 .71,34.64 ELECTRIC OPERATIONS SR. MGR.MANAGERSUPERVISOR 175,782.50 22,778.92						25,565.91			
ELECTRIC OPERATIONS ANALYSTISPECIALIST, SREXPPRN 16,052,140 10,884.25 . 84.00 1,884.85						-			
DENERATION ANALYSTISPECIALIST, SR.EXPPRN 160,521.40 13,680.71 - 66,386.02 7,134.64 ELECTRIC OPERATIONS SR. MIGRMANAGER SUIPERVISOR 175,782.50 22,778.92 4,538.16 CUSTOMER CARE, AND CREE ANALYSTSPECIALIST, SR.EXPPRN 167,822.59 21,662.78 3,300.00 66,800 ELECTRIC OPERATIONS SR. MIGRMANAGER SUIPERVISOR 128,858.82 3,370.681 2,869.26 ELECTRIC OPERATIONS SIONERMANAGER SUIPERVISOR 128,553.44 13,295.85 2,471.92 ELECTRIC OPERATIONS SIONERYMAN/TECHNICIAN/SR.EXPPRN 124,697.80 2,4471.92 ELECTRIC OPERATIONS SIONERYMAN/TECHNICIAN/SR.EXPPRN 124,697.80 2,4471.92 ELECTRIC OPERATIONS CRUE POREMAN/TECHNICIAN/SR.EXPPRN 17,418.45			· · · · · · · · · · · · · · · · · · ·			-			
ELECTRIC OPERATIONS SR. MGR/MANAGER SUPERVISOR						-			
CUSTOMER CARE AND CRE ANALYSTSPECIALIST, SREXPPRN						-	66,386.02		
ELECTRIC OPERATIONS ENGINEER/ASSOC/SREXPPRN 126,858.82						-	-		
ELECTRIC OPERATIONS SR. MGR/MANAGER/SUPERVISOR 128,253.44 13,295.85 - 48,318.97 4,008.79 ELECTRIC OPERATIONS JOURNEYMAN/TECHNICIAN/SREXP/PRN 124,697.80						-			
ELECTRIC OPERATIONS LOURNEYMAN/TECHNICIAN/SR/EXP/PRN						-			
ELECTRIC OPERATIONS LINEMAN/TROUBLEMAN 117,418.45 -					13,295.85	-		4,008.79	
ELECTRIC OPERATIONS CREW FOREMAN/LEADER 84,848.29						-		-	
ELECTRIC OPERATIONS OPERATOR/DISPATCHER/OPERATOR/SR/EXPPRN 133,415.48 - 87,958.35 - 12,000						-		-	
ELECTRIC OPERATIONS LINEMAN/TROUBLEMAN 118,274.23 -						-		-	
GAS OPERATIONS LEADER/FOREMAN GAS OPERATIONS SR. MGR/MANAGER/SUPERVISOR 148,552.30 15,402.25 - 5,895.51 2,621.06 TA ASSISTANT/ANALLYST/SPECIALIST/SR/EXP/PRN 173,738.64 174,77.69 174,77.69 174,77.69 175,77.6			ELECTRIC OPERATIONS OPERATOR/DISPATCHER/OPERATOR/SR/EXP/PRN	133,415.48	-	-	87,958.35	-	
GAS OPERATIONS SR. MGR/MANAGER/SUPERVISOR 148,552.30 15,402.25 - 5,895.51 2,621.06 TI ASSISTANTI/ANALYSTSPECIALIST/SR/EXP/PRN 173,796.00 15,038.80 - 3,885.08 4,851.47 GENERAL COUNSEL. COUNSEL. ELECTRIC OPERATIONS ENGINEER/SR/EXP/PRN 126,5534 12,911.23 - 5,701.08 748.34 ELECTRIC OPERATIONS ANALYST/SPECIALIST, SR/EXP/PRN 166,124.57 14,297.69 - 22,918.67 1,177.65 SAFETY, HEALTH, ECAP & DOT ASSISTANT/ANALYST/SPECIALIST, SR/EXP/PRN 102,778.53 12,032.97 - 203.09.79 2,378.06 ELECTRIC OPERATION ANALYST/SPECIALIST, SR/EXP/PRN 108,142.38 7,272.90 - 3,308.42 4,117.66 POWER GENERATION ANALYST/SPECIALIST, SR/EXP/PRN 160,776.00 13,912.15 - 6,278.48 942.12 ELECTRIC OPERATIONS ANALYST/SPECIALIST, SR/EXP/PRN 147,872.00 12,786.78 - 62,401.44 876.87 FINANCE AND RISK ASSISTANT/ANALYST/SPECIALIST, SR/EXP/PRN 160,791.70 20,804.00 358.20 7,350.00 6,211.67			ELECTRIC OPERATIONS LINEMAN/TROUBLEMAN	118,274.23	-	-	54,534.56	-	
TASSISTANT/ANALYST/SPECIALIST/SR/EXP/PRN 173,796.00 15,038.80 - 3,885.08 4,851.47 GENERAL COUNSEL COUN			GAS OPERATIONS LEADER/FOREMAN	123,773.34		-	69,362.94	762.99	
GENERAL COUNSEL COUNSEL GENERAL COUNSEL COUNSEL GENERAL COUNSEL COUNSEL GENERAL COUNSEL GENERA			GAS OPERATIONS SR. MGR/MANAGER/SUPERVISOR	148,552.30	15,402.25	-	5,895.51	2,621.06	
ELECTRIC OPERATIONS ENGINEER/SR/EXP/PRN 126,595.34 12,911.23 - 5,701.08 748.34 ELECTRIC OPERATIONS ANALYST/SPECIALIST, SR/EXP/PRN 166,124.57 14,297.69 - 22,918.67 1,177.65 SAFETY, HEALTH, ECAP & DOT ASSISTANT/ANALYST/SPECIALIST, SR/EXP/PRN 108,142.38 7,272.90 - 3,308.42 4,117.66 POWER GENERATION ANALYST/SPECIALIST, SR/EXP/PRN 160,776.00 13,912.15 - 6,278.48 942.12 ELECTRIC OPERATIONS ANALYST/SPECIALIST, SR/EXP/PRN 147,872.00 12,786.78 - 62,401.44 876.87 FINANCE AND RISK ASSISTANT/ANALYST/SPECIALIST, SR/EXP/PRN 160,791.70 20,804.00 358.20 7,350.00 6,211.67			IT ASSISTANT/ANALYST/SPECIALIST/SR/EXP/PRN	173,796.00	15,038.80	-	3,885.08	4,851.47	
ELECTRIC OPERATIONS ENGINEER/SR/EXP/PRN 126,595.34 12,911.23 - 5,701.08 748.34 ELECTRIC OPERATIONS ANALYST/SPECIALIST, SR/EXP/PRN 166,124.57 14,297.69 - 22,918.67 1,177.65 SAFETY, HEALTH, ECAP, & DOT ASSISTANT/ANALYST/SPECIALIST, SR/EXP/PRN 102,778.53 12,032.97 - 20,309.79 2,378.06 ELECTRIC OPERATIONS ASSISTANT/ANALYST/SR/EXP/PRN 108,142.38 7,272.90 - 3,308.42 4,117.66 POWER GENERATION ANALYST/SPECIALIST, SR/EXP/PRN 160,776.00 13,912.15 - 6,278.48 942.12 ELECTRIC OPERATIONS ANALYST/SPECIALIST, SR/EXP/PRN 147,872.00 12,786.78 - 62,401.44 876.87 FINANCE AND RISK ASSISTANT/ANALYST/SPECIALIST, SR/EXP/PRN 160,791.70 20,804.00 358.20 7,350.00 6,211.67			GENERAL COUNSEL COUNSEL	73,738.64	4,584.19	-	465.00	1,965.23	
ELECTRIC OPERATIONS ANALYST/SPECIALIST, SR/EXP/PRN 166,124.57 14,297.69 - 22,918.67 1,177.65 SAFETY, HEALTH, ECAP & DOT ASSISTANT/ANALYST/SPECIALIST, SR/EXP/PRN 102,778.53 12,032.97 - 20,309.79 2,378.06 ELECTRIC OPERATIONS ASSISTANT/ANALYST/SR/EXP/PRN 108,142.38 7,272.90 - 3,308.42 4,117.66 POWER GENERATION ANALYST/SPECIALIST, SR/EXP/PRN 160,776.00 13,912.15 - 6,278.48 942.12 ELECTRIC OPERATIONS ANALYST/SPECIALIST, SR/EXP/PRN 147,872.00 12,786.78 - 62,401.44 876.87 FINANCE AND RISK ASSISTANT/ANALYST/SPECIALIST, SR/EXP/PRN 160,791.70 20,804.00 358.20 7,350.00 6,211.67						-			
SAFETY, HEALTH, ECAP & DOT ASSISTANT/ANALYST/SPECIALIST, SR/EXP/PRN 102,778.53 12,032.97 - 20,309.79 2,378.06 ELECTRIC OPERATIONS ASSISTANT/ANALYST/SPECIALIST, SR/EXP/PRN 160,776.00 13,912.15 - 6,278.48 1942.12 ELECTRIC OPERATIONS ANALYST/SPECIALIST, SR/EXP/PRN 147,872.00 12,786.78 - 62,401.44 876.87 FINANCE AND RISK ASSISTANT/ANALYST/SPECIALIST, SR/EXP/PRN 160,791.70 20,804.00 358.20 7,350.00 6,211.67						-			
ELECTRIC OPERATIONS ASSISTANT/ANALYST/SR/EXP/PRN 108,142.38 7,272.90 - 3,308.42 4,117.66 POWER GENERATION ANALYST/SPECIALIST, SR/EXP/PRN 160,776.00 13,912.15 - 6,278.48 942.12 ELECTRIC OPERATIONS ANALYST/SPECIALIST, SR/EXP/PRN 147,872.00 12,786.78 - 62,401.44 876.87 FINANCE AND RISK ASSISTANT/ANALYST/SPECIALIST, SR/EXP/PRN 160,791.00 20,804.00 358.20 7,350.00 6,211.67						-			
POWER GENERATION ANALYST/SPECIALIST, SR/EXP/PRN 160,776.00 13,912.15 - 6,278.48 942.12 ELECTRIC OPERATIONS ANALYST/SPECIALIST, SR/EXP/PRN 147,872.00 12,786.78 - 62,401.44 876.87 FINANCE AND RISK ASSISTANT/ANALYST/SPECIALIST, SR/EXP/PRN 160,791.70 20,804.00 358.20 7,350.00 6,211.67						_			
ELECTRIC OPERATIONS ANALYST/SPECIALIST, SR/EXP/PRN 147,872.00 12,786.78 - 62,401.44 876.87 FINANCE AND RISK ASSISTANT/ANALYST/SPECIALIST, SR/EXP/PRN 160,791.70 20,804.00 358.20 7,350.00 6,211.67									
FINANCE AND RISK ASSISTANT/ANALYST/SPECIALIST, SR/EXP/PRN 160,791.70 20,804.00 358.20 7,350.00 6,211.67									
						358.20			
			GAS OPERATIONS LEAD/TECHNICIAN	124,569.60	20,004.00	330.20	85,304.08	0,211.07	

IE IN	NITIALS OCCUPATION	BASE COMPENSATION PAYMENTS (1)	INCENTIVE PAYMENTS (2)	LONG TERM INCENTIVE PROGRAM PAYMENTS (3)	OTHER PAYMENTS (4)	EXPENSE REIMBURSEMENTS (5)	NOTES
	T AND SUPPLY CHAIN CHIEF/SR. MGR/MANAGER/SUPERVISOR	55,193.66	15,872.42	6,369.84	77,804.75	502.80	0
	ELECTRIC OPERATIONS LINEMAN/TROUBLEMAN	118,142.71	-	-	62,016.55	-	
	ELECTRIC OPERATIONS ANALYST/SPECIALIST, SR/EXP/PRN	177,216.00	15,334.72	-	6,336.48	349.9	1
	ELECTRIC OPERATIONS ANALYST/SPECIALIST, SR/EXP/PRN	154,821.54	13,371.60	-		50.00	
	GAS OPERATIONS DIRECTOR/SR. DIRECTOR/CHIEF	183,471.24	23,731.59	537.30	-	1,423.28	8
	GENERATION OPERATOR/PLANNER/SR	123,965.14	-	-	105,650.92	-	
	SHARED SERVICES SPECIALIS/SR/EXP/PRN	138,744.00	12,005.69	-	7,145.17	7,118.93	
	ELECTRIC OPERATIONS SR. MGR/MANAGER/SUPERVISOR	148,706.64	15,414.17	-	87,878.03	6,982.92	2
	TT ASSISTANT/ANALYST/SPECIALIST/SR/EXP/PRN	126,436.32	11,853.56	-	25.00	-	
	T SR. MGR/MANAGER/SUPERVISOR	138,201.93	14,374.60	-	1,000.00	2,533.5	
	GAS OPERATIONS ESTIMATOR/SR/EXP/PRN ELECTRIC OPERATIONS OPERATOR/DISPATCHER/OPERATOR/SR/EXP/PRN	121,256.85 101,520.56	•	-	41,649.54	500.00	D
	GAS OPERATIONS OPERATOR/SR/EXP/PRN	128,103.32	•	-	109,054.13 43,549.27	633.0	2
	STRATEGY & POLICY SR. MGR/MANAGER/SUPERVISOR	128,103.32	15,632.32	-	43,549.27 11,283.88	889.18	
	FINANCE AND RISK ASSISTANT/ANALYST/SPECIALIST, SR/EXP/PRN	170,298.34	22,068.25	-	1,100.00	1,241.8	
	ELECTRIC OPERATIONS LINEMAN/TROUBLEMAN	114,929.92	22,008.23		122,281.02	11,044.7	
	POWER GENERATION TECHNICIAN/OPERATOR/ENGINEER	120,808.43			62,590.28	272.83	
	GENERAL COUNSEL SR. MGR/MANAGER/SUPERVISOR	165,244.56	21,307.71		75.00	272.0.	~
	ELECTRIC OPERATIONS LINEMAN/TROUBLEMAN	94,169.38	21,507.71	-	206,778.71	117.4	7
	ELECTRIC OPERATIONS CREW FOREMAN/LEADER	52,173.90		-	3,493.15		
	POWER GENERATION ANALYST/SPECIALIST, SR/EXP/PRN	160,772.00	13,911.69	-	11,501.32	4,604.93	3
	CUSTOMER CARE AND CRE SR. PROGRAM/PROJECT MGR/MGR/SUPERVISOR	150,946.17	19,718.74	358.20		3,584.24	
	GAS OPERATIONS SR. MGR/MANAGER/SUPERVISOR	139,299.46	14,437.19	-	80,630.83	-	
	GAS OPERATIONS LEADER/CREW/FOREMAN	126,451.87		-	49,050.23	383.15	5
	ELECTRIC OPERATIONS ANALYST/SPECIALIST, SR/EXP/PRN	129,722.88	2,459.77	-	9,592.39	1,570.76	6
	ELECTRIC OPERATIONS LINEMAN/TROUBLEMAN	123,897.94		-	65,895.34	744.30	6
	ELECTRIC OPERATIONS/HUMAN RESOURCES INSTRUCTOR/SR/EXP/PRN	126,295.44	13,426.74	-	15,247.58	84.75	5
	ELECTRIC OPERATIONS CREW FOREMAN/LEADER	123,596.14		-	93,199.81	-	
	HUMAN RESOURCES SR. MGR/MANAGER/SUPERVISOR	163,964.88	21,282.12	3,617.82	7,410.00	9,347.50	6
	ELECTRIC OPERATIONS SR. MGR/MANAGER/SUPERVISOR	170,301.00	22,929.78	-	6,623.39	11,621.3	1
	ELECTRIC OPERATIONS ENGINEER/SR/EXP/PRN	150,804.00	13,049.27	-	3,625.00		
	SHARED SERVICES ANALYST/SPECIALIST, SR/EXP/PRN	163,923.04	21,297.56	-	1,268.61	289.82	2
	GENERATION TECHNICIAN/OPERATOR	13,609.20		-	19,474.32	-	
	ELECTRIC OPERATIONS ANALYST/SPECIALIST, SR/EXP/PRN	182,250.00	23,791.76	-	2,150.00	120.38	
	ELECTRIC OPERATIONS SR. MGR/MANAGER/SUPERVISOR	170,587.82	21,772.07	-	10,617.32	3,289.65	5
	GENERATION SR. MGR/MANAGER/SUPERVISOR	177,753.46	18,563.00	-	131,629.30		
	T ASSISTANT/ANALYST/SPECIALIST/SR/EXP/PRN	129,514.40	11,182.95	-		38.20	D
	GENERATION ANALYST/SPECIALIST, SR/EXP/PRN	72,983.09	-	-	3,042.82	•	
	ELECTRIC OPERATIONS ESTIMATOR/SR/EXP/PRN	85,402.10	-	-	99,616.63	2.204.01	
	GENERATION ANALYST/SPECIALIST, SR/EXP/PRN GENERATION SR. MGR/MANAGER/SUPERVISOR	173,796.00 187,414.80	15,145.69	-	99,779.13 50.080.30	3,286.82	
			19,429.05	-	,	115.00	
	GAS OPERATIONS ENGINEER/ASSOC/SR/EXP/PRN GAS OPERATIONS SR. MGR/MANAGER/SUPERVISOR	129,100.74 135.666.18	13.830.55	-	84,110.42 27,187.32	6,341.55 1,702.58	
	ELECTRIC OPERATIONS LINEMAN/TROUBLEMAN	138,203.57	13,830.55	-	27,187.32 88,918.60	1,702.50	D
	GENERATION ANALYST/SPECIALIST, SR/EXP/PRN	173,796.00	15,038.80	-	32,397.91	3,939.1	1
	ELECTRIC OPERATIONS INSPECTOR/OPERATOR	122,856.88	15,056.60	-	85,005.46	3,371.58	
	ELECTRIC OPERATIONS CREW FOREMAN/LEADER	131,305.12		-	108,728.49	0.99	
	ELECTRIC OPERATIONS DIRECTOR/SR. DIRECTOR/CHIEF	243,931.04	99,040.21	21,443.83	21,406.12	39,621.89	
	GAS OPERATIONS SR. MGR/MANAGER/SUPERVISOR	180,145.43	23,312.93	-		_	
	ELECTRIC OPERATIONS ENGINEER/ASSOC/SR/EXP/PRN	127,698.50	-	-	113,724.66	1,528.88	8
	ELECTRIC OPERATIONS LINEMAN/TROUBLEMAN	121,396.03		-	136,893.10	-	
	T CREW FOREMAN/LEADER/CREW/FOREMAN	125,315.16		-	52,465.17	-	
	GENERATION SR. MGR/MANAGER/SUPERVISOR	184,375.65	19,113.97	-	39,432.78	237.80	0
	GAS OPERATIONS OPERATOR/DISPATCHER	117,755.00		-	13,191.56	-	
	ELECTRIC OPERATIONS COORDINATOR/SR/EXP/PRN	129,932.36		-	51,300.71	-	
	GAS OPERATIONS CREW FOREMAN/LEADER	113,608.39		-	34,710.52	-	
	FINANCE AND RISK DIRECTOR/SR. DIRECTOR/CHIEF	207,024.93	71,293.81	16,017.21	845.74	2,350.5	1
	ELECTRIC OPERATIONS PROGRAM/PROJECT MGR/SR/EXP/PRN	109,956.06	•	-	-	-	
	GAS OPERATIONS SR. MGR/MANAGER/SUPERVISOR	151,190.67	20,286.17	-	13,134.04	3,557.53	
	GENERATION PROGRAM/PROJECT MGR/SR/EXP/PRN	142,440.00	12,325.51	-	13,912.56	3,169.30	
	ELECTRIC OPERATIONS LEAD TECHNICIAN/OPERATOR	123,309.24	-	-	342,277.70	1,916.2	
	ELECTRIC OPERATIONS SR. MGR/MANAGER/SUPERVISOR GENERATION ANALYST/SPECIALIST, SR/EXP/PRN	199,659.20 173,796.00	27,619.95	9,450.36	16,015.98	5,354.6	4
			15.038.80		23,904.43		

AME	INITIALS	OCCUPATION	BASE COMPENSATION PAYMENTS (1)	INCENTIVE PAYMENTS (2)	LONG TERM INCENTIVE PROGRAM PAYMENTS (3)	OTHER PAYMENTS (4)	EXPENSE REIMBURSEMENTS (5)	NO'
	EI.	ECTRIC OPERATIONS DIRECTOR/SR. DIRECTOR/CHIEF	185,996.66	37,171.50	1,823.76	3,600.00	5,220.90)
	CU	ISTOMER CARE OPERATIONS/ADMINISTRATOR	30,652.17		-	-	9,373.55	5
	EL.	ECTRIC OPERATIONS PROGRAM/PROJECT MGR/SR/EXP/PRN	126,772.00	10,942.86	-	22,937.74	3,470.45	5
	EL.	ECTRIC OPERATIONS LINEMAN/TROUBLEMAN	122,886.45		-	25,931.96	-	
	GE	NERATION TECHNICIAN/OPERATOR	14,227.80		-	16,894.24	-	
	EL	ECTRIC OPERATIONS LINEMAN/TROUBLEMAN	132,239.50	-	-	80,382.02	413.22	2
	EL	ECTRIC OPERATIONS CREW FOREMAN/LEADER	130,657.10	-	-	94,609.59	-	
	EL	ECTRIC OPERATIONS SR. MGR/MANAGER/SUPERVISOR	152,042.16	15,757.84	-	57,275.32	8,667.41	l
	GE	NERATION SR. MGR/MANAGER/SUPERVISOR	5,256.73	-	-	8,844.54	-	
	EL	ECTRIC OPERATIONS SR. MGR/MANAGER/SUPERVISOR	135,862.34	13,314.27	-	4,016.68	18,018.22	2
	EL	ECTRIC OPERATIONS SR. MGR/MANAGER/SUPERVISOR	152,515.96	15,923.42	-	45,849.14	284.34	ı
	G/	S OPERATIONS ENGINEER/ASSOC/SR/EXP/PRN	129,738.09	-	-	24,872.53	294.87	7
	CU	ISTOMER CARE AND CRE SR. MGR./MGR/SUPV/DIR/SR. DIR/CHIEF	202,037.46	76,369.44	11,575.53	1,885.00	5,052.91	l
	ľΤ	ASSISTANT/ANALYST/SPECIALIST/SR/EXP/PRN	131,900.64	11,398.01		3,990.88	_	
	CU	ISTOMER CARE AND CRE ANALYST/SPECIALIST, SR/EXP/PRN	44,047.62	1,133.15	_		1,234.00)
		SR. MGR/MANAGER/SUPERVISOR	172,697.34	22,344.42	2,883.51	7,500.00	1,349.66	
		ISTOMER CARE AND CRE SR. PROGRAM/PROJECT MGR/MGR/SUPERVISOR	169,899.96	21,976.93	5,050.62	16,050.00	2,146.81	
		AS OPERATIONS SR. MGR/MANAGER/SUPERVISOR	123,504.75	11,778.74	-	1,100.00	450.00	
		ECTRIC OPERATIONS ANALYST/SPECIALIST, SR/EXP/PRN	134,540.48	-		61,049.80	7,044.85	
		ECTRIC OPERATIONS CREW FOREMAN/LEADER	122,703.97			149,547.87	2,643.06	
		ASSISTANT/ANALYST/SPECIALIST/SR/EXP/PRN	173,619.30	15,003.06	-	3,000.00	6,464.68	
		ECTRIC OPERATIONS JOURNEYMAN/TECHNICIAN/SR/EXP/PRN	124,486.72	15,005.00	-	51,760.75	0,404.00	•
		ECTRIC OPERATIONS JOURNET MANY IECTRICIAN/SIZEAT/FRIN	66,984.00	12,103.58		17,068.65	_	
		PROGRAM/PROJECT MGR/SR/EXP/PRN		4,465.88	-	8,937.61	1,051.52	,
		ECTRIC OPERATIONS LINEMAN/TROUBLEMAN	57,126.91 115,513.20	4,403.86	-	259,993.06	31.15	
		ECTRIC OPERATIONS LINEMAN/TROUBLEMAN		-	-		31.13	,
			118,996.18	•	-	101,974.14	-	
		ECTRIC OPERATIONS INSPECTOR/OPERATOR	115,299.89	-	-	49,984.65	-	
		ECTRIC OPERATIONS LEAD TECHNICIAN/OPERATOR	131,618.04	-	-	1,804.62	-	
		ECTRIC OPERATIONS SR. MGR/MANAGER/SUPERVISOR	150,612.96	19,538.31	-	11,000.00	22,366.84	٠
		AS OPERATIONS/FINANCE AND RISK ENGINEER/SR/EXP/PRN	112,533.72	11,180.97	-	13,418.71	-	
		WER GENERATION TECHNICIAN/OPERATOR/ENGINEER	126,585.96	-	-	54,210.62	-	
		ECTRIC OPERATIONS ANALYST/SPECIALIST, SR/EXP/PRN	127,121.90	10,824.93	-	21,665.03	6,303.99	
		ECTRIC OPERATIONS SR. MGR/MANAGER/SUPERVISOR	156,038.68	15,947.08	-	94,266.44	378.14	
		NERATION INSTRUCTOR/TRAINER/TECHNICIAN/SR/EXP/PRN	124,241.10		-	56,484.17		
		AS OPERATIONS SR. MGR/MANAGER/SUPERVISOR	148,841.04	15,430.14	-	73,542.40	2,250.79	
		PPLY CHAIN/MATERIALS ANALYST/SPECIALIST, SR/EXP/PRN	187,126.20	24,248.90	-	-	5,003.62	
		ECTRIC OPERATIONS ENGINEER/ASSOC/SR/EXP/PRN	115,641.66	-	-	41,634.60	109.04	
		ECTRIC OPERATIONS SR. MGR/MANAGER/SUPERVISOR	138,680.04	15,216.20	-	78,850.86	23,790.03	
		ECTRIC OPERATIONS ENGINEER/ASSOC/SR/EXP/PRN	141,802.49	-	-	69,222.16	1,132.46	5
		ECTRIC OPERATIONS ESTIMATOR/SR/EXP/PRN	119,092.69	-	-	6,745.97	1,656.94	ļ
	EL.	ECTRIC OPERATIONS LINEMAN/TROUBLEMAN	46,855.32	-	-	77,341.35	-	
		AS OPERATIONS SR. MGR/MANAGER/SUPERVISOR	130,364.00	16,884.45	-	60,077.82	22,045.22	2
	SH	ARED SERVICES LAND AGENT/CONSULTANT/SENIOR/EXPERT/PRINCIPAL	71,599.58	-	-	3,532.35	-	
	CU	ISTOMER CARE ADMINISTRATOR/SPECIALIST/SR/EXP/PRN	132,245.35	11,650.15	-	5,636.78	509.00)
	CU	ISTOMER CARE AND CRE ANALYST/SPECIALIST, SR/EXP/PRN	164,253.67	21,252.08	6,157.98	4,538.72	2,651.01	l
	EL.	ECTRIC OPERATIONS SR. MGR/MANAGER/SUPERVISOR	176,268.82	22,818.13	4,334.22	10,701.60	14,642.22	2
		ECTRIC OPERATIONS/HUMAN RESOURCES INSTRUCTOR/SR/EXP/PRN	133,539.45	14,155.55	-	42,061.92	-	
	EL	ECTRIC OPERATIONS ANALYST/SPECIALIST, SR/EXP/PRN	187,812.00	16,251.62	-	1,625.22	3,758.76	5
	EL.	ECTRIC OPERATIONS LINEMAN/TROUBLEMAN	123,940.71		-	102,153.04	45.00)
	ST	RATEGY & POLICY ASST./TRADER/POLICY ANALYST/SPECIALIST, SR/EXP/PRN	154,096.90	19,592.90	-	7,000.00	779.65	5
	н	JMAN RESOURCES ANALYST/SPECIALIST, SR/EXP/PRN	168,866.84	21,876.97	-	3,500.00	1,532.86	5
	ST	RATEGY & POLICY DIRECTOR/SR. DIRECTOR/CHIEF	218,620.54	78,660.41	20,886.73	2,631.00	12,091.25	5
	EL.	ECTRIC OPERATIONS SR. MGR/MANAGER/SUPERVISOR	138,667.70	14,033.80	· -	37,065.32	553.52	2
	HU	JMAN RESOURCES ANALYST/SPECIALIST, SR/EXP/PRN	189,848.86	24,922.26	1,872.90	7,352.18	1,523.91	1
		RATEGY & POLICY SR. MGR/MANAGER/SUPERVISOR	109,279.76	11,327.39	-	142.76	,,	
		WER GENERATION SR. MGR/MANAGER/SUPERVISOR	137,669.57	15,345.20	_	13,407.43	339.88	3
		PPLY CHAIN/MATERIALS ANALYST/SPECIALIST, SR/EXP/PRN	178,693.66	23,181.10		2,870.00	1,368.49	
		ECTRIC OPERATIONS LINEMAN/TROUBLEMAN	122,540.76	23,181.10	-	117,667.42	70.18	
		ECTRIC OPERATIONS CREW FOREMAN/LEADER	130,441.58		-	87,459.99	120.64	
		S OPERATIONS ANALYST/SPECIALIST, SR/EXP/PRN	125,054.86	10,801.27	-	13,764.68	28,697.04	
		INERATION TECHNICIAN/OPERATOR	15,465.00	10,001.27	-	22,011.98	28,097.04	•
		ENERATION TECHNICIAN/OPERATOR	13,465.00	-	-		-	
		ECTRIC OPERATIONS LINEMAN/TROUBLEMAN	112,435.82			178,307.19	105.00	`

ME	INITIALS	OCCUPATION	BASE COMPENSATION PAYMENTS (1)	INCENTIVE PAYMENTS (2)	LONG TERM INCENTIVE PROGRAM PAYMENTS (3)	OTHER PAYMENTS (4)	EXPENSE REIMBURSEMENTS (5)	NOTES
		FINANCE AND RISK ASSISTANT/ANALYST/SPECIALIST, SR/EXP/PRN	123,208.86	12,253.94	2,158.08	11,725.00	1,412.71	
		ELECTRIC OPERATIONS ANALYST/SPECIALIST, SR/EXP/PRN	131,281.05	17,672.48	-	93,524.32	7,257.56	
		ELECTRIC OPERATIONS LINEMAN/TROUBLEMAN	114,910.71		-	217,424.84	6,139.51	
		ELECTRIC OPERATIONS OPERATOR/DISPATCHER/OPERATOR/SR/EXP/PRN	106,739.02	-	-	102,405.90	344.88	
		GAS OPERATIONS LEADER/FOREMAN	126,466.65	•	-	75,266.63	-	
		ELECTRIC OPERATIONS OPERATOR/DISPATCHER/OPERATOR/SR/EXP/PRN	91,157.76	10,369.21	-	110,628.61	648.44	
		ELECTRIC OPERATIONS SR. MGR/MANAGER/SUPERVISOR	151,764.78	15,729.10	-	17,398.41	3,078.53	
		GAS OPERATIONS ESTIMATOR/SR/EXP/PRN	59,196.86	-	-	21,280.16	-	
		CUSTOMER CARE AND CRE SR. PROGRAM/PROJECT MGR/MGR/SUPERVISOR	138,027.70	14,309.15	-	845.74	149.64	
		CUSTOMER CARE AND CRE ANALYST/SPECIALIST, SR/EXP/PRN	73,151.94	9,114.42	-	1,879.53	138.40	
		GAS OPERATIONS ANALYST/SPECIALIST, SR/EXP/PRN	133,205.45	11,298.35	-	8,200.00	1,148.16	
		STRATEGY & POLICY ASST./TRADER/POLICY ANALYST/SPECIALIST, SR/EXP/PRN SUPPLY CHAIN/MATERIALS SR. MGR/MANAGER/SUPERVISOR	27,659.38 102,933.71	- 8,871.59	-	8,000.00	138.12	
		POWER GENERATION SR. MGR/MANAGER/SUPERVISOR	102,933.71	13,303.16	-	400.00 52,834.67	3,690.39	
		FINANCE AND RISK SR. MGR/MANAGER/SUPER VISOR	183,693.04	23,804.01		5,000.00	1,552.27	
		GAS OPERATIONS SR. MGR/MANAGER/SUPERVISOR	141,637.20	14,683.34		1,000.00	4,020.57	
		GAS OPERATIONS SR. MGR/MANAGER/SUPERVISOR GAS OPERATIONS CREW FOREMAN/LEADER	141,637.20 111,290.62	14,083.34	-	137,730.61	4,020.57 3,927.86	
		GAS OPERATIONS CREW FOREMAN/LEADER FINANCE AND RISK ASSISTANT/ANALYST/SPECIALIST, SR/EXP/PRN	111,290.62	20,604.29	-	14,782.12	3,927.86 2,110.81	
		FINANCE AND RISK ASSISTANT/ANALYST/SPECIALIST, SR/EXP/PRN ELECTRIC OPERATIONS ANALYST/SPECIALIST, SR/EXP/PRN	46,953.00	9,403.82	-	25,002.80	2,110.81	
		GAS OPERATIONS LEADER/CREW/FOREMAN	138,371.52	7,403.02	-	31,355.94		
		ELECTRIC OPERATIONS ESTIMATOR/SR/EXP/PRN	126,312.04		-	18,719.25		
		SHARED SERVICES ANALYST/SPECIALIST, SR/EXP/PRN	121,992.00	10,556.12	-	6,062.12	3,095.17	
		ELECTRIC OPERATIONS SR. MGR/MANAGER/SUPERVISOR	140,415.80	14,560.59	-	99,914.74	141.52	
		ELECTRIC OPERATIONS LINEMAN/TROUBLEMAN	121,181.97	14,500.57		102,245.92	141.52	
		ELECTRIC OPERATIONS LINEMAN/TROUBLEMAN ELECTRIC OPERATIONS LINEMAN/TROUBLEMAN	47,391.04		-	55,706.06	173.75	
		ELECTRIC OPERATIONS ENGINEER/ASSOC/SR/EXP/PRN	131,095.04			2,176.42	175.75	
		GAS OPERATIONS SR. MGR/MANAGER/SUPERVISOR	149,738.22	15,408.65		1,500.00	1,387.99	
		ELECTRIC OPERATIONS CREW FOREMAN/LEADER	126,338.69	13,408.03		125,243.02	1,367.59	
		STRATEGY & POLICY SR. MGR/MANAGER/SUPERVISOR	141,603.04	18,354.63		6,000.00		
		ELECTRIC OPERATIONS CREW FOREMAN/LEADER	130,463.18	-	_	198,466.76	489.91	
		GENERATION OPERATOR/PLANNER/SR	126,027.86		_	16,935.73	-	
		GAS OPERATIONS SR. MGR/MANAGER/SUPERVISOR	111,522.11	15,434.63	_	47,264.25	329.21	
		ELECTRIC OPERATIONS SR. MGR/MANAGER/SUPERVISOR	960.00	-	_	3,607.40	-	
		ELECTRIC OPERATIONS ENGINEER/ASSOC/SR/EXP/PRN	131,872.66	_	_	50,244.54	_	
		ELECTRIC OPERATIONS ANALYST/SPECIALIST, SR/EXP/PRN	139,214.80	12,020.52	_		7,400.52	
		ELECTRIC OPERATIONS ANALYST/SPECIALIST, SR/EXP/PRN	141,253,60	17.096.21	_	46,016.78	6,758.37	
		GAS OPERATIONS ANALYST/SPECIALIST, SR/EXP/PRN	189,818.76	24,637.87	-	100.00	68,613.73	
		GAS OPERATIONS SR. MGR/MANAGER/SUPERVISOR	142,451.50	19,850.30	-	9,576.92	13,781.65	
		GAS/ELECTRIC OPERATIONS SPECIALIST/SR/EXP/PRN	125,015.58	-	-	13,538.80	4,326.61	
		ELECTRIC OPERATIONS SR. MGR/MANAGER/SUPERVISOR	170,305.99	17,900.68	-	1,500.00	2,054.87	
		GAS OPERATIONS CREW FOREMAN/LEADER	113,561.39		-	105,236.63	3,648.33	
		IT ASSISTANT/ANALYST/SPECIALIST/SR/EXP/PRN	137,394.20	11,872.71	-	-		
		GENERATION ANALYST/SPECIALIST, SR/EXP/PRN	143,318.70	13,542.33	-	15,587.50	3,013.20	
		GAS OPERATIONS SR. MGR/MANAGER/SUPERVISOR	165,199.52	21,168.04	-	-	84.77	
		POWER GENERATION ENGINEER/ASSOC/SR/EXP/PRN	124,622.88	10,808.38	-	5,697.10	7,176.51	
		SAFETY, HEALTH, ECAP & DOT SR. MGR/MANAGER/SUPERVISOR	134,280.84	13,917.05	-	73,941.49	1,933.56	
		SHARED SERVICES ANALYST/SPECIALIST, SR/EXP/PRN	159,392.50	20,655.01	358.20	-	4,223.79	
		ELECTRIC OPERATIONS ENGINEER/ASSOC/SR/EXP/PRN	127,506.52	-	-	36,480.85		
		GAS OPERATIONS ANALYST/SPECIALIST, SR/EXP/PRN	124,988.10	10,763.49	-	•	225.98	
		IT ASSISTANT/ANALYST/SPECIALIST/SR/EXP/PRN	162,130.04	21,004.20	-	3,963.48	152.00	
		IT SR. MGR/MANAGER/SUPERVISOR	154,571.04	16,309.47	-	4,217.74	-	
		CUSTOMER CARE AND CRE SR. PROGRAM/PROJECT MGR/MGR/SUPERVISOR	177,163.26	22,907.55	2,883.51	9,150.00	749.88	
		CUSTOMER CARE AND CRE SR. MGR./MGR/SUPV/DIR/SR. DIR/CHIEF	204,150.55	74,733.88	12,259.97	2,700.00	2,036.93	
		ELECTRIC OPERATIONS ANALYST/SPECIALIST, SR/EXP/PRN	197,196.00	17,063.63	-	663.60	1,886.68	
		ELECTRIC OPERATIONS SR. MGR/MANAGER/SUPERVISOR	182,775.66	24,320.03	-	5,645.58	15,347.15	
		GAS OPERATIONS ANALYST/SPECIALIST, SR/EXP/PRN	161,445.90	13,912.15	-	9,025.40	12,470.80	
		ELECTRIC OPERATIONS ANALYST/SPECIALIST, SR/EXP/PRN	146,410.91	14,345.21	-	2,500.00	-	
		ELECTRIC OPERATIONS ANALYST/SPECIALIST, SR/EXP/PRN	162,050.16	14,385.53	-	3,714.22	1,953.92	
		IT ASSISTANT/ANALYST/SPECIALIST/SR/EXP/PRN	135,227.36	11,682.36	-	-	225.00	
		IT ASSISTANT/ANALYST/SPECIALIST/SR/EXP/PRN	183,363.51	23,742.67	1,450.71	-	1,150.27	
		ELECTRIC OPERATIONS ENGINEER/SR/EXP/PRN	148,672.00	12,839.62	-	7,028.89	1,148.90	
		ELECTRIC OPERATIONS SR. MGR/MANAGER/SUPERVISOR	119,179.13	16,906.36	-	17,807.80	3,457.13	
		ELECTRIC OPERATIONS ESTIMATOR/SR/EXP/PRN	120,515.11		-	55,537.54	232.30	

AME	INITIALS	OCCUPATION	BASE COMPENSATION PAYMENTS (1)	INCENTIVE PAYMENTS (2)	LONG TERM INCENTIVE PROGRAM PAYMENTS (3)	OTHER PAYMENTS (4)	EXPENSE REIMBURSEMENTS (5)	NO
		GENERATION PROCEDUE WRITER/PLANNER/SR/EXP/PRN	147,274.16	-		38,045.59		
		ELECTRIC OPERATIONS COORDINATOR/SR/EXP/PRN	132,940.96		-	31,915.61	-	
		CUSTOMER CARE AND CRE ANALYST/SPECIALIST, SR/EXP/PRN	53,630.67	2,414.41	-	6,470.00	849.88	3
		GAS OPERATIONS SR. MGR/MANAGER/SUPERVISOR	143,370.98	14,719.86	-	6,250.00	10,285.88	3
		GENERATION WRITER/SR/EXP/PRN	142,440.00	12,325.51	-	22,598.40	-	
		POWER GENERATION ENGINEER/ASSOC/SR/EXP/PRN	128,452.00	11,085.46	-	3,687.87	-	
		ELECTRIC OPERATIONS SR. MGR/MANAGER/SUPERVISOR	147,477.42	16,044.77	-	24,873.70	132.34	Į.
		GAS OPERATIONS ANALYST/SPECIALIST, SR/EXP/PRN	138,439.52	11,848.42	-	200.00	1,743.13	3
		IT ASSISTANT/ANALYST/SPECIALIST/SR/EXP/PRN	152,420.80	13,171.21	-	8,944.68	-	
		ELECTRIC OPERATIONS LINEMAN/TROUBLEMAN	37,180.90	-	-	41,804.39	-	
		GENERATION ANALYST/SPECIALIST, SR/EXP/PRN	156,953.70	13,557.88	-	81,651.49	-	
		GAS OPERATIONS SR. MGR/MANAGER/SUPERVISOR	138,568.30	14,353.91	-	9,095.90	5,606.03	3
		ELECTRIC OPERATIONS SR. MGR/MANAGER/SUPERVISOR	171,315.64	22,205.98	-	18,900.00	9,264.59)
		ELECTRIC OPERATIONS ANALYST/SPECIALIST, SR/EXP/PRN	137,868.54	11,904.28	-	1,551.09	10,534.78	3
		GAS OPERATIONS ESTIMATOR/SR/EXP/PRN	113,300.83	-	-	18,172.39	585.22	2
		ELECTRIC OPERATIONS ANALYST/SPECIALIST, SR/EXP/PRN	187,812.00	16,251.62	-	32,627.66	4,557.36	5
		ELECTRIC OPERATIONS LINEMAN/TROUBLEMAN	129,158.36		-	268,120.89	_	
		ELECTRIC OPERATIONS ANALYST/SPECIALIST, SR/EXP/PRN	163,922.30	21,242.01	-	1,000.00	1,053.32	2
		GAS OPERATIONS SR. MGR/MANAGER/SUPERVISOR	145,293.36	15,074.48	-	(1,340.00)	4,749.14	
		GAS/ELECTRIC OPERATIONS SPECIALIST/SR/EXP/PRN	116,987.78	-	_	41,879.32	-	
		CUSTOMER CARE AND CRE SR. PROGRAM/PROJECT MGR/MGR/SUPERVISOR	123,518.75	12,741.77	_	25.00	495.00)
		ELECTRIC OPERATIONS LINEMAN/TROUBLEMAN	117,461.84	_	_	139,123.47	_	
		ELECTRIC OPERATIONS SR. MGR/MANAGER/SUPERVISOR	140,838.05	19,091.59	_	10,500.00	2,098.64	1
		ELECTRIC OPERATIONS/HUMAN RESOURCES INSTRUCTOR/SR/EXP/PRN	146,893.60	12,508.27	_	6,200.18	_,,,,,,,,,	
		ELECTRIC OPERATIONS CREW FOREMAN/LEADER	128,887.14	12,500.27	_	62,385.33	328.28	2
		ELECTRIC OPERATIONS LINEMAN/TROUBLEMAN	111,166.38			162,036.75	552.74	
		ELECTRIC OPERATIONS CREW FOREMAN/LEADER	112,375.01			67,209.96	332.74	
		ELECTRIC OPERATIONS CREW FOREMANCEADER ELECTRIC OPERATIONS SR. MGR/MANAGER/SUPERVISOR	110,888.25			86,348.18	453.70)
		GENERATION SR. MGR/MANAGER/SUPER VISOR	155,998.45	16,090.96	_	78,134.40	450.00	
		ELECTRIC OPERATIONS LINEMAN/TROUBLEMAN	101,520.61	10,090.90	-	118,437.39	450.00	,
		ELECTRIC OPERATIONS LINEMAN/TROUBLEMAN	124,714.91		-	122,600.47	-	
		ELECTRIC OPERATIONS ENVENTALY INCOMBLEMANY ELECTRIC OPERATIONS ANALYST/SPECIALIST, SR/EXP/PRN	137,016.88	13,577.86	-	9,525.00	231.70	`
		GAS OPERATIONS/FINANCE AND RISK ENGINEER/SR/EXP/PRN	138,142.00	11,921.70	-	3,595.22	3,627.05	
					-			
		CUSTOMER CARE ENGINEER/ASSOC/SR/EXP/PRN	98,919.98	6,196.03	-	7,891.71	2,611.62	
		ELECTRIC OPERATIONS LINEMAN/TROUBLEMAN	109,351.44		-	160,960.61	191.40	,
		GENERATION PROTECT TECHNICIAN	115,720.87	77.024.17	10.552.00	64,466.62	1.045.00	
		CUSTOMER CARE AND CRE SR. MGR./MGR/SUPV/DIR/SR. DIR/CHIEF	210,832.54	77,824.17	18,663.80	4,780.45	1,845.00	,
		ELECTRIC OPERATIONS ESTIMATOR/SR/EXP/PRN	120,860.53	-	-	26,031.34	-	
		ELECTRIC OPERATIONS SR. MGR/MANAGER/SUPERVISOR	169,059.96	21,943.47	-	2,400.00	18,213.23	
		SHARED SERVICES ANALYST/SPECIALIST, SR/EXP/PRN	121,658.94	10,383.73	-	2,632.86	15,505.55	5
		GENERATION TECHNICIAN/SR/EXP/PRN	133,239.14	•	-	97,593.02	-	
		ELECTRIC OPERATIONS JOURNEYMAN/TECHNICIAN/SR/EXP/PRN	136,413.36		-	35,576.51	211.70	
		SAFETY, HEALTH, ECAP & DOT ASSISTANT/ANALYST/SPECIALIST, SR/EXP/PRN	162,280.86	21,012.80	-	-	7,694.46	
		GENERATION SR. MGR/MANAGER/SUPERVISOR	154,341.81	15,794.59	-	45,250.13	1,129.78	3
		STRATEGY & POLICY ASST./TRADER/POLICY ANALYST/SPECIALIST, SR/EXP/PRN	162,577.04	14,045.12	-	3,220.00	-	
		ELECTRIC OPERATIONS LINEMAN/TROUBLEMAN	101,544.28		-	116,834.42	437.18	
		FINANCE AND RISK ASSISTANT/ANALYST/SPECIALIST, SR/EXP/PRN	123,187.86	10,536.43	-		1,220.33	3
		ELECTRIC OPERATIONS SR. MGR/MANAGER/SUPERVISOR	140,928.64	17,728.97	-	17,100.00	6,314.86	5
		ELECTRIC OPERATIONS LINEMAN/TROUBLEMAN	126,382.65	-	-	40,148.93	-	
		ELECTRIC OPERATIONS OPERATOR/DISPATCHER/OPERATOR/SR/EXP/PRN	110,938.63	-	-	166,338.63	154.97	7
		ELECTRIC OPERATIONS COORDINATOR/SR/EXP/PRN	128,519.36		-	56,612.14	-	
		GENERATION ANALYST/SPECIALIST, SR/EXP/PRN	173,796.00	15,038.80	-	13,917.48	2,994.71	
		POWER GENERATION ANALYST/SPECIALIST, SR/EXP/PRN	124,240.84	10,714.41	-	8,570.54	7,138.50)
		ELECTRIC OPERATIONS ANALYST/SPECIALIST, SR/EXP/PRN	118,005.92	12,176.82	-	15,721.78	5,299.21	
		GENERATION SR. MGR/MANAGER/SUPERVISOR	136,229.40	13,921.15	-	34,350.82	149.00)
		GENERATION ANALYST/SPECIALIST, SR/EXP/PRN	148,834.00	12,844.47	-	36,809.14		
		ELECTRIC OPERATIONS CREW FOREMAN/LEADER	132,464.61		-	113,843.14	143.43	3
		ELECTRIC OPERATIONS OPERATOR/DISPATCHER/OPERATOR/SR/EXP/PRN	91,184.96	11,245.77	-	142,610.61	226.20	
		STRATEGY & POLICY ASST/TRADER/POLICY ANALYST/SPECIALIST, SR/EXP/PRN	138,375.00	17,931.44	_	13,279.99	3,448.30	
		ELECTRIC OPERATIONS ESTIMATOR/SR/EXP/PRN	122,792.87	-	_	86,191.96	-	
		SAFETY, HEALTH, ECAP & DOT ASSISTANT/ANALYST/SPECIALIST, SR/EXP/PRN	105,769.41	12,071.93	-	38,179.17	5,486.63	3
						50,41,5.41	2,100.0.	
		GAS OPERATIONS CREW FOREMAN/LEADER	128,629.86	-		60,761.39	3,271.55	5

NAME	INITIALS	OCCUPATION	BASE COMPENSATION PAYMENTS (1)	INCENTIVE PAYMENTS (2)	LONG TERM INCENTIVE PROGRAM PAYMENTS (3)	OTHER PAYMENTS (4)	EXPENSE REIMBURSEMENTS (5)	NOTE
		GAS OPERATIONS/FINANCE AND RISK ENGINEER/SR/EXP/PRN	135,354.54	11,568.21		8,944.68	165.17	
		SHARED SERVICES LAND AGENT/CONSULTANT/SENIOR/EXPERT/PRINCIPAL	122,644.88	-	-	2,171.40	349.06	
		ELECTRIC OPERATIONS SR. MGR/MANAGER/SUPERVISOR	168,164.04	22,700.25	-	8,303.52	6,161.74	
		GAS OPERATIONS SR. MGR/MANAGER/SUPERVISOR	170,127.20	22,046.08	-	5,050.00	542.28	
		GENERATION ANALYST/SPECIALIST, SR/EXP/PRN	160,776.00	14,003.93	-	43,444.20	(6.49)	
		GAS OPERATIONS ANALYST/SPECIALIST, SR/EXP/PRN	150,836.34	13,034.31	-	-	1,656.74	
		FINANCE AND RISK ASSISTANT/ANALYST/SPECIALIST, SR/EXP/PRN	121,656.52	10,815.21	-	5,584.46	3,595.53	
		POWER GENERATION SR. MGR/MANAGER/SUPERVISOR	134,784.99	6,045.65	-	19,799.56	203.50	
		ELECTRIC OPERATIONS SR. MGR/MANAGER/SUPERVISOR	100,192.69	15,685.59	-	18,076.77	14,543.93	
		T ASSISTANT/ANALYST/SPECIALIST/SR/EXP/PRN	171,256.75	22,983.56	-	-	10,406.52	
		GAS OPERATIONS ANALYST/SPECIALIST, SR/EXP/PRN	164,459.13	13,964.02	-	-	125.40	
		ELECTRIC OPERATIONS ANALYST/SPECIALIST, SR/EXP/PRN	174,238.00	15,036.82	-	35,259.98	-	
		GAS OPERATIONS ANALYST/SPECIALIST, SR/EXP/PRN	144,546.64	12,484.17	-	1,000.00	147.18	
		CUSTOMER CARE AND CRE SR. MGR./MGR/SUPV/DIR/SR. DIR/CHIEF	213,708.84	78,224.81	17,058.77	19,719.72	-	
		ELECTRIC OPERATIONS SR. MGR/MANAGER/SUPERVISOR	136,157.80	-	-	156,535.50	-	
		SHARED SERVICES SR. MGR/MANAGER/SUPERVISOR	148,202.00	19,095.28	-	3,382.95	3,376.12	
		SUPPLY CHAIN/MATERIALS SR. MGR/MANAGER/SUPERVISOR	45,414.61	15,612.23	-	33,435.06	270.00	
		HUMAN RESOURCES ANALYST/SPECIALIST, SR/EXP/PRN	132,627.88	17,346.47	-	1,800.00	1,938.62	
		ELECTRIC OPERATIONS LEADER/CREW/FOREMAN	137,550.40		-	23,179.58		
		GENERATION TECHNICIAN/OPERATOR	11,660.61		-	14,183.14		
		FINANCE AND RISK ASSISTANT/ANALYST/SPECIALIST, SR/EXP/PRN	10,258.28	-	-	47,311.77	-	
		CUSTOMER CARE AND CRE ANALYST/SPECIALIST, SR/EXP/PRN	63,451.98	10,929.31	-	12,446.04	65.74	
		ELECTRIC OPERATIONS LINEMAN/TROUBLEMAN	129,841.93		-	93,021.29	2,672.64	
		CUSTOMER CARE AND CRE ANALYST/SPECIALIST, SR/EXP/PRN	117,963.15	9,718.53	-	5,607.92	833.97	
		GAS OPERATIONS SR. MGR/MANAGER/SUPERVISOR	154,685.46	16,036.04	-	400.00	10,217.52	
		GAS OPERATIONS LEADER/FOREMAN	124,546.75	-	-	21,882.08	-	
		SAFETY, HEALTH, ECAP & DOT ASSISTANT/ANALYST/SPECIALIST, SR/EXP/PRN	133,850.97	14,464.40	-	39,611.87	6,515.54	
		POWER GENERATION SR. MGR/MANAGER/SUPERVISOR	144,252.94	14,228.62	-	7,694.99	29,034.88	
		ELECTRIC OPERATIONS SR. MGR/MANAGER/SUPERVISOR	130,506.60	13,430.22	-	71,566.50	197.95	
		GAS OPERATIONS ANALYST/SPECIALIST, SR/EXP/PRN	151,767.34	13,118.26	-	2,656.68	3,963.50	
		GAS OPERATIONS/FINANCE AND RISK ENGINEER/SR/EXP/PRN	2,135.64	-	-	11,662.39	_	
		GAS OPERATIONS/FINANCE AND RISK ENGINEER/SR/EXP/PRN	147,793.00	12,777.67	-	342.48	2,933.06	
		POWER GENERATION ENGINEER/ASSOC/SR/EXP/PRN	134,941.80	11,677.21	_	7,172.34	8,818.05	
		ELECTRIC OPERATIONS ANALYST/SPECIALIST, SR/EXP/PRN	126,000.00	10,902.94	_	11,770.92	2,457.40	
		ELECTRIC OPERATIONS LINEMAN/TROUBLEMAN	113,338.35	-	_	140,999.98		
		ELECTRIC OPERATIONS OPERATOR/DISPATCHER/OPERATOR/SR/EXP/PRN	124,469.60		_	106,109.96	79.72	
		ELECTRIC OPERATIONS SR. MGR/MANAGER/SUPERVISOR	162,413.96	21,030.04	_	49,982.96	12,479.01	
		GENERATION SR. MGR/MANAGER/SUPERVISOR	154,555.42	16,089.29		65,123.97	12,177.01	
		GENERATION SR. MGR/MANAGER/SUPER VISOR	160,252.78	16,571.55		57,408.14	1,139.18	
		ELECTRIC OPERATIONS DIRECTOR/SR. DIRECTOR/CHIEF	212,750.70	77,858.72	19,237.84	16,082.93	10,255.77	
		ELECTRIC OPERATIONS BIRECTONSK. BIRECTON CHIEF ELECTRIC OPERATIONS ESTIMATOR/SR/EXP/PRN	114,049.00	11,636.12	19,237.04	21,707.86	10,233.77	
		SHARED SERVICES LAND AGENT/CONSULTANT/SENIOR/EXPERT/PRINCIPAL	124,313.78		-	1,308.80	3,248.23	
					-			
		ELECTRIC OPERATIONS SR. MGR/MANAGER/SUPERVISOR	142,464.54	18,970.28	-	2,825.74	24,977.29	
		ELECTRIC OPERATIONS ANALYST/SPECIALIST, SR/EXP/PRN	112,781.07	12,477.76	-	10,600.44	6,258.20	
		ELECTRIC OPERATIONS LINEMAN/TROUBLEMAN	127,423.36	10.000.52	-	96,191.72	-	
		GAS OPERATIONS SR. MGR/MANAGER/SUPERVISOR	105,129.00	10,099.53	-	3,778.44	1,100.90	
		GAS OPERATIONS/FINANCE AND RISK ENGINEER/SR/EXP/PRN	142,447.74	12,173.11	-	2,995.98	3,709.21	
		GAS OPERATIONS SR. MGR/MANAGER/SUPERVISOR	144,634.24	12,356.59	-	4,648.33	856.90	
		IT ASSISTANT/ANALYST/SPECIALIST/SR/EXP/PRN	127,512.50	12,846.78	-	476.89	540.00	
		CUSTOMER CARE AND CRE ANALYST/SPECIALIST, SR/EXP/PRN	141,313.20	12,211.36	-	7,501.86	1,212.37	
		GAS OPERATIONS ANALYST/SPECIALIST, SR/EXP/PRN	165,488.96	14,139.82	-	500.00	9,965.23	
		GAS OPERATIONS ANALYST/SPECIALIST, SR/EXP/PRN	139,067.76	17,627.35	-	1,000.00	253.67	
		ELECTRIC OPERATIONS LEAD TECHNICIAN/OPERATOR	91,952.61		-	30,754.31		
		GAS/ELECTRIC OPERATIONS SPECIALIST/SR/EXP/PRN	92,437.93	-	-	28,836.46	2,147.16	
		ELECTRIC OPERATIONS LINEMAN/TROUBLEMAN	122,976.17	-	-	150,620.99	-	
		FINANCE AND RISK ASSISTANT/ANALYST/SPECIALIST, SR/EXP/PRN	35,681.22	5,527.83	-	25,264.85	-	
		ELECTRIC OPERATIONS CREW FOREMAN/LEADER	111,047.08		-	157,381.67		
		POWER GENERATION SR. MGR/MANAGER/SUPERVISOR	180,104.54	24,403.32	7,656.30	15,204.48	9,881.39	
		SHARED SERVICES ANALYST/SPECIALIST, SR/EXP/PRN	147,884.06	16,594.17	-	5,675.18	3,128.20	
		ELECTRIC OPERATIONS JOURNEYMAN/TECHNICIAN/SR/EXP/PRN	132,476.03	-	-	85,042.27	18.00	
		STRATEGY & POLICY SR. MGR/MANAGER/SUPERVISOR	56,848.65	7,338.79	4,334.22	7,394.09	1,059.47	
		ELECTRIC OPERATIONS ANALYST/SPECIALIST, SR/EXP/PRN	170,034.50	21,698.23	1,450.71	6,500.00	2,075.96	

NAME	INITIALS	OCCUPATION	BASE COMPENSATION PAYMENTS (1)	INCENTIVE PAYMENTS (2)	LONG TERM INCENTIVE PROGRAM PAYMENTS (3)	OTHER PAYMENTS (4)	EXPENSE REIMBURSEMENTS (5)	NOTES
		ELECTRIC OPERATIONS LINEMAN/TROUBLEMAN	119,637.20		-	102,986.50	-	
		GAS OPERATIONS SR. MGR/MANAGER/SUPERVISOR	134,445.54	13,923.26	-	14,135.78	361.2	2
		GAS/ELECTRIC OPERATIONS SPECIALIST/SR/EXP/PRN	133,453.10	-	-	104,617.47	-	
		ELECTRIC OPERATIONS ENGINEER/ASSOC/SR/EXP/PRN	132,202.81		-	66,408.29		
		ELECTRIC OPERATIONS ENGINEER/ASSOC/SR/EXP/PRN	116,094.92		-	13,970.40	-	
		GAS OPERATIONS LEAD/INSPECTOR	119,859.49	•	-	93,510.53		
		ELECTRIC OPERATIONS ANALYST/SPECIALIST, SR/EXP/PRN	150,781.24		•	72,563.76	2,425.5	6
		FINANCE AND RISK SR. MGR/MANAGER/SUPERVISOR	62,618.69	13,404.52	7,298.10	12,449.35	-	
		GAS OPERATIONS ANALYST/SPECIALIST, SR/EXP/PRN	137,036.31	12,807.07	-	2,400.00	-	
		ELECTRIC OPERATIONS JOURNEYMAN/TECHNICIAN/SR/EXP/PRN	112,213.65		-	12,243.52	-	
		ELECTRIC OPERATIONS LINEMAN/TROUBLEMAN	118,301.73		-	136,582.63		_
		ELECTRIC OPERATIONS OPERATOR/DISPATCHER/OPERATOR/SR/EXP/PRN	86,360.70		-	336,020.79	792.8	-
		ELECTRIC OPERATIONS LEAD TECHNICIAN/OPERATOR	140,153.05	-	-	94,701.77	153.1:	
		POWER GENERATION ANALYST/SPECIALIST, SR/EXP/PRN	173,198.00	14,969.80	-	53,112.23	26,527.1	
		GENERATION CONTROL TECHNICIAN	38,971.80	-	-	43,424.06	661.7	
		GAS OPERATIONS/FINANCE AND RISK ENGINEER/SR/EXP/PRN	150,804.00	13,049.27	-	2,175.00	277.8	2
		GENERATION SR. MGR/MANAGER/SUPERVISOR	163,934.96	17,013.21	-	89,645.32	-	
		ELECTRIC OPERATIONS COORDINATOR/SR/EXP/PRN	118,972.30		-	59,755.91	-	
		ELECTRIC OPERATIONS SR. MGR/MANAGER/SUPERVISOR	143,165.46	14,837.86	-	80,048.37	3,376.4	3
		ELECTRIC OPERATIONS ANALYST/ARCHITECT/SR/EXP/PRN	87,784.93	12 (16 20	-	382.04	-	
		GAS OPERATIONS SR. MGR/MANAGER/SUPERVISOR	133,339.90	13,616.30	-	52,856.66	-	
		ELECTRIC OPERATIONS LINEMAN/TROUBLEMAN	118,387.68		-	157,104.27		_
		ELECTRIC OPERATIONS SR. MGR/MANAGER/SUPERVISOR	153,027.16	16,007.20	-	40,379.68	727.5	
		GAS OPERATIONS LEADER/CREW/FOREMAN	130,797.50		-	2,898.94	63.8	2
		ELECTRIC OPERATIONS LINEMAN/TROUBLEMAN	125,892.76		-	90,912.84	-	
		POWER GENERATION LEAD/LEADER/CREW/FOREMAN	132,901.80		-	9,395.56	-	
		ELECTRIC OPERATIONS ENGINEER/ASSOC/SR/EXP/PRN	24,578.63		-	8,064.61	60.3	
		ELECTRIC OPERATIONS LINEMAN/TROUBLEMAN	126,111.75		-	230,832.40	30.0	
		GAS OPERATIONS ANALYST/SPECIALIST, SR/EXP/PRN	131,467.34	11,345.70	-	494.53	85.4	5
		ELECTRIC OPERATIONS OPERATOR/DISPATCHER/OPERATOR/SR/EXP/PRN	134,951.58		-	71,258.76		_
		IT ASSISTANT/ANALYST/SPECIALIST/SR/EXP/PRN	139,819.54	12,075.90	-	-	3,271.50	
		SAFETY, HEALTH, ECAP & DOT SR. MGR/MANAGER/SUPERVISOR	184,917.04	23,950.04	-	84.00	6,692.4	8
		GENERATION PROTECT TECHNICIAN	122,827.20		-	65,122.60	-	
		GENERATION TECHNICIAN/OPERATOR	28,455.60	40.004.65	-	30,369.41	-	
		HUMAN RESOURCES ANALYST/SPECIALIST, SR/EXP/PRN	125,489.36	10,821.57	-	1,691.47		
		IT SR. MGR/MANAGER/SUPERVISOR	60,957.51	6,488.61	-	7,019.99	2,247.0	
		ELECTRIC OPERATIONS LINEMAN/TROUBLEMAN	124,598.25		-	70,765.80	597.90	
		IT SR. MGR/MANAGER/SUPERVISOR	61,500.00	3,738.15	-	10,697.34	3,570.2	
		ELECTRIC OPERATIONS JOURNEYMAN/TECHNICIAN/SR/EXP/PRN	127,078.14	-	-	124,509.75	647.2	
		ELECTRIC OPERATIONS LINEMAN/TROUBLEMAN	110,905.01	-	-	188,811.08	83.0	
		HUMAN RESOURCES ANALYST/SPECIALIST, SR/EXP/PRN	137,378.64	11,861.98	-	1,820.00	2,452.2	8
		STRATEGY & POLICY SR. MGR/MANAGER/SUPERVISOR	117,275.99	12,473.92	-	6,025.00	-	
		SHARED SERVICES LAND AGENT/CONSULTANT/SENIOR/EXPERT/PRINCIPAL	12,130.60	-	-	113.34	10513	0
		IT SR. MGR/MANAGER/SUPERVISOR	140,312.86	14,151.97	-	2547.16	4,054.2	
		CUSTOMER CARE AND CRE SR. PROGRAM/PROJECT MGR/MGR/SUPERVISOR	137,905.36	14,211.11	-	2,547.16	10,191.19	
		GENERATION ANALYST/SPECIALIST, SR/EXP/PRN	152,644.89	13,186.75	-	27,983.91	7,998.7	
		ELECTRIC OPERATIONS LINEMAN/TROUBLEMAN	123,449.99	17 071 04	-	97,851.88	173.90	U
		GENERATION SR. MGR/MANAGER/SUPER VISOR ELECTRIC OPERATIONS LINEMAN/TROUBLEMAN	172,422.71 127,138.96	17,971.94	-	98,328.65	1.000 €	0
				14.420.26	-	106,117.72	1,099.6	
		IT ASSISTANT/ANALYST/SPECIALIST/SR/EXP/PRN ELECTRIC OPERATIONS CREW FOREMAN/LEADER	167,273.34 127,782.22	14,430.26	-	82,503.67	732.30 75.90	
		SUPPLY CHAIN/MATERIALS SR. MGR/MANAGER/SUPERVISOR	165,022.00	17,094.17	-	12,323.12	4,195.5	
		SHARED SERVICES ANALYST/SPECIALIST, SR/EXP/PRN	131,310.00	17,094.17	-	836.34	1,189.5	
		ELECTRIC OPERATIONS CREW FOREMAN/LEADER	131,310.00	11,332.13	-	650.54	1,169.3	1
		ELECTRIC OPERATIONS CREW FOREMAN/LEADER ELECTRIC OPERATIONS OPERATOR/DISPATCHER/OPERATOR/SR/EXP/PRN	105,587.66		-	183,257.75	38.2	•
		ELECTRIC OPERATIONS OPERATOR/DISPATCHER/OPERATOR/SR/EXP/PRN ELECTRIC OPERATIONS LINEMAN/TROUBLEMAN	105,587.66		-	172,044.34	38.2	o
		ELECTRIC OPERATIONS LINEMAN/TROUBLEMAN GENERATION SR. MGR/MANAGER/SUPER VISOR		30,234.95	1 201.04		540.0	0
		GENERATION SR. MGR/MANAGER/SUPERVISOR GENERATION SR. MGR/MANAGER/SUPERVISOR	233,497.16 195,153.08	30,234.95 25,046.25	1,661.04 1,481.94	8,780.16	708.1	
		ELECTRIC OPERATIONS CREW FOREMAN/LEADER	195,153.08	25,046.25	1,481.94	88,960.91	708.1 92.7	
		ELECTRIC OPERATIONS CREW FOREMAN/LEADER CUSTOMER CARE AND CRE ANALYST/SPECIALIST, SR/EXP/PRN	130,319.81	12,752.07	-	6,520.86	92.7.	4
		ELECTRIC OPERATIONS ESTIMATOR/SR/EXP/PRN	104,006.25	12,/32.0/	-	6,520.86 101,816.94	615.50	0
		ELECTRIC OPERATIONS LINEMAN/TROUBLEMAN	121,461.48	_		94,318.96	013.3	

AME	INITIALS	OCCUPATION	BASE COMPENSATION PAYMENTS (1)	INCENTIVE PAYMENTS (2)	LONG TERM INCENTIVE PROGRAM PAYMENTS (3)	OTHER PAYMENTS (4)	EXPENSE REIMBURSEMENTS (5)	NO'
		CUSTOMER CARE AND CRE SR. PROGRAM/PROJECT MGR/MGR/SUPERVISOR	154,962.14	19,680.94	-	4,446.72	2,175.07	7
		CUSTOMER CARE AND CRE SR. PROGRAM/PROJECT MGR/MGR/SUPERVISOR	196,998.46	25,586.46	7,372.80	30,000.00	8,359.43	3
		ELECTRIC OPERATIONS LINEMAN/TROUBLEMAN	129,048.36		-	97,875.56	-	
		ELECTRIC OPERATIONS ENGINEER/ASSOC/SR/EXP/PRN	117,776.46	-	-	1,293.27	-	
		ELECTRIC OPERATIONS ANALYST/SPECIALIST, SR/EXP/PRN	145,354.37	2,788.23	-	49,569.75	2,225.68	3
		ELECTRIC OPERATIONS LINEMAN/TROUBLEMAN	114,993.73		-	255,597.85	-	
		GENERATION INSTRUCTOR/TRAINER/TECHNICIAN/SR/EXP/PRN	127,353.60	-	-	64,083.19	-	
		ELECTRIC OPERATIONS CREW FOREMAN/LEADER	126,719.51		-	134,824.38	270.64	1
		STRATEGY & POLICY SR. MGR/MANAGER/SUPERVISOR	168,964.75	21,933.39	2,167.11	1,783.88	169.00)
		ELECTRIC OPERATIONS CREW FOREMAN/LEADER	127,341.49	-	-	142,686.33	-	
		ELECTRIC OPERATIONS LINEMAN/TROUBLEMAN	123,215.85	-	-	185,363.32	1,021.32	2
		ELECTRIC OPERATIONS ANALYST/SPECIALIST, SR/EXP/PRN	128,244.04	11,091.00	-	8,000.00	1,113.68	3
		IT ASSISTANT/ANALYST/SPECIALIST/SR/EXP/PRN	145,121.20	12,537.11	-	1,500.00	100.00)
		ELECTRIC OPERATIONS ENGINEER/ASSOC/SR/EXP/PRN	131,078.34		-	45,441.78	1,094.48	3
		ELECTRIC OPERATIONS LEAD TECHNICIAN/OPERATOR	138,016.15		-	45,600.58	-	
		GENERATION SR. MGR/MANAGER/SUPERVISOR	180,560.50	18,715.50	-	101,371.72	6,937.98	3
		GENERATION ANALYST/SPECIALIST, SR/EXP/PRN	132,391.20	11,437.35	-	43,643.56	1,909.57	7
		CUSTOMER CARE AND CRE SR. PROGRAM/PROJECT MGR/MGR/SUPERVISOR	92,274.99	12,180.01	-	9,350.61	138.47	7
		ELECTRIC OPERATIONS ESTIMATOR/SR/EXP/PRN	118,441.61	-	-	161,415.37	1,550.34	
		ELECTRIC OPERATIONS ANALYST/SPECIALIST, SR/EXP/PRN	168,792.00	14,605.78	-	17,638.60	4,918.89	
		GAS OPERATIONS ANALYST/SPECIALIST, SR/EXP/PRN	161,731.98	18,108.50	_		671.99	
		GAS/ELECTRIC OPERATIONS SPECIALIST/SR/EXP/PRN	10,294.56	_	_	3,100.53	_	
		GAS/ELECTRIC OPERATIONS SPECIALIST/SR/EXP/PRN	127,498.70	_	_	13,787.53	1,024.99)
		STRATEGY & POLICY ASST./TRADER/POLICY ANALYST/SPECIALIST, SR/EXP/PRN	134,511.70	17,428.52	_	1,508.88	-	
		GAS OPERATIONS ESTIMATOR/SR/EXP/PRN	118,631.39	17,12002	_	24,947.36	3,248.59	•
		GAS OPERATIONS ESTIMATOR/SR/EXP/PRN	116,082.58			7,988.14	590.98	
		ELECTRIC OPERATIONS ANALYST/SPECIALIST, SR/EXP/PRN	177,216.00	15,363.12		28,969.59	1,093.01	
		POWER GENERATION SR. MGR/MANAGER/SUPER VISOR	154,629.80	16,250.51		7,068.16	2,181.14	
		ELECTRIC OPERATIONS ANALYST/SPECIALIST, SR/EXP/PRN	130,569.75	17,158.47	-	64,445.91	9,941.36	
		ELECTRIC OPERATIONS ANALYST/SECIALIST, SIVEAF/FRIN	187,872.86	24,329.70	-	3,300.00	18,721.34	
		ELECTRIC OPERATIONS SR. MODIMANAGENSUPER VISOR ELECTRIC OPERATIONS LINEMAN/TROUBLEMAN	113,882.84	24,329.70	-	242,675.15	1,267.48	
					-		1,267.46	•
		ELECTRIC OPERATIONS LINEMAN/TROUBLEMAN ELECTRIC OPERATIONS DIRECTOR/SR. DIRECTOR/CHIEF	114,115.73		10.742.20	94,307.91	1 727 2	
			217,107.04	78,463.12	19,742.38	10,959.98	1,727.20)
		GAS OPERATIONS ANALYST/SPECIALIST, SR/EXP/PRN	165,342.60	21,507.92	-	1,000.00		
		IT SR. MGR/MANAGER/SUPERVISOR	161,077.89	21,278.37	2,737.17	200.00	10,777.06	5
		GENERATION SR. MGR/MANAGER/SUPERVISOR	193,594.20	20,048.72	-	71,949.81	-	
		ELECTRIC OPERATIONS LINEMAN/TROUBLEMAN	119,192.29			112,020.53		
		CUSTOMER CARE AND CRE SR. MGR./MGR/SUPV/DIR/SR. DIR/CHIEF	207,525.14	77,127.57	18,468.08	13,500.00	16,617.44	
		ELECTRIC OPERATIONS LINEMAN/TROUBLEMAN	117,117.26	-	-	128,348.21	174.00	
		ELECTRIC OPERATIONS SR. MGR/MANAGER/SUPERVISOR	147,449.00	15,499.76	-	70,029.54	1,892.39	
		FINANCE AND RISK ASSISTANT/ANALYST/SPECIALIST, SR/EXP/PRN	119,762.00	12,923.04	-	2,000.00	687.10	
		IT ASSISTANT/ANALYST/SPECIALIST/SR/EXP/PRN	138,331.16	11,952.09	-	4,360.44	431.68	3
		ELECTRIC OPERATIONS ANALYST/SPECIALIST, SR/EXP/PRN	82,875.00	7,722.92	-	15,000.00	3,443.30	
		ELECTRIC OPERATIONS ANALYST/SPECIALIST, SR/EXP/PRN	152,551.92	19,768.56	-	2,500.00	3,825.97	7
		GAS OPERATIONS ANALYST/SPECIALIST, SR/EXP/PRN	153,535.38	13,177.01	-	1,500.00	3,036.43	
		ELECTRIC OPERATIONS ANALYST/SPECIALIST, SR/EXP/PRN	152,967.39	19,791.28	-	8,800.00	2,600.44	1
		GAS OPERATIONS/FINANCE AND RISK ENGINEER/SR/EXP/PRN	150,034.00	12,960.43	-	1,052.50	306.24	1
		IT ASSISTANT/ANALYST/SPECIALIST/SR/EXP/PRN	188,504.51	24,459.82	-	-	-	
		ELECTRIC OPERATIONS LEAD TECHNICIAN/OPERATOR	138,215.60	-	-	68,540.00		
		ELECTRIC OPERATIONS SR. MGR/MANAGER/SUPERVISOR	111,561.68	9,943.21	-	35,022.67	17,070.92	2
		GENERATION ANALYST/SPECIALIST, SR/EXP/PRN	151,639.49	15,613.69	-	57,906.57	-	
		ELECTRIC OPERATIONS ENGINEER/ASSOC/SR/EXP/PRN	132,332.31	-	-	269.61	-	
		GAS OPERATIONS ANALYST/SPECIALIST, SR/EXP/PRN	148,165.34	12,777.02	-	1,500.00	641.27	7
		GAS OPERATIONS PROGRAM/PROJECT MGR/SR/EXP/PRN	158,328.00	13,700.32	-	4,153.76	_	
		ELECTRIC OPERATIONS ANALYST/SPECIALIST, SR/EXP/PRN	159,995.67	21,344.56	-	17,641.07	23,785.93	3
		ELECTRIC OPERATIONS PROGRAM/PROJECT MGR/SR/EXP/PRN	145,771.98	13,360.98	-	8,136.65	991.93	
		ELECTRIC OPERATIONS SR. MGR/MANAGER/SUPERVISOR	158,640.88	20,552.19	-	8,568.00	13,650.51	
		ELECTRIC OPERATIONS SR. MGR/MANAGER/SUPERVISOR	167,644.50	22,134.09	-	8,798.35	12,247.53	
		ELECTRIC OPERATIONS ESTIMATOR/SR/EXP/PRN	119,177.81	,	_	13,014.80	-	
		ELECTRIC OPERATIONS ENGINEER/ASSOC/SR/EXP/PRN	134,232.82		-	40,224.93		
		FINANCE AND RISK ASSISTANT/ANALYST/SPECIALIST, SR/EXP/PRN	157,562.46	20,345.66	4,334.22	5,300.00	731.79	,
		ELECTRIC OPERATIONS COORDINATOR/SR/EXP/PRN			4,334.22	49,343.75	/31./5	•
			131,277.28					

ST NAME	INITIALS	OCCUPATION	BASE COMPENSATION PAYMENTS (1)	INCENTIVE PAYMENTS (2)	LONG TERM INCENTIVE PROGRAM PAYMENTS (3)	OTHER PAYMENTS (4)	EXPENSE REIMBURSEMENTS (5)	NOTES
		ELECTRIC OPERATIONS DIRECTOR/SR. DIRECTOR/CHIEF	186,184.15	24,911.50	2,214.72	40,879.94	22,575.17	
		ELECTRIC OPERATIONS CREW FOREMAN/LEADER	139,946.50		-	89,707.86	-	
		LECTRIC OPERATIONS ENGINEER/ASSOC/SR/EXP/PRN	124,469.79		-	97,047.79	1,126.42	
		GENERATION INSTRUCTOR/TRAINER/TECHNICIAN/SR/EXP/PRN	128,504.68		-	144,152.07	44.00)
		LECTRIC OPERATIONS LINEMAN/TROUBLEMAN	53,234.47		-	234,848.34	-	
		TRATEGY & POLICY DIRECTOR/SR. DIRECTOR/CHIEF	163,298.12	25,704.90	7,952.04	5,733.82	8,231.91	
		LECTRIC OPERATIONS ANALYST/SPECIALIST, SR/EXP/PRN	133,438.00	11,339.98	-	5,482.93	825.58	
		GAS OPERATIONS ANALYST/SPECIALIST, SR/EXP/PRN	97,291.96	11,521.02	-	9,096.14	3,915.83	
		GAS OPERATIONS ANALYST/SPECIALIST, SR/EXP/PRN	177,330.36	15,325.80	-	920.48	66.94	1
		GENERATION SR. MGR/MANAGER/SUPERVISOR	161,142.40	16,406.33		53,266.16		
		OWER GENERATION ANALYST/SPECIALIST, SR/EXP/PRN	164,127.80	21,273.15	3,322.08	-	3,132.63	i
		ELECTRIC OPERATIONS ENGINEER/ASSOC/SR/EXP/PRN	129,719.91	-	-	43,882.84		
		CUSTOMER CARE AND CRE SR. PROGRAM/PROJECT MGR/MGR/SUPERVISOR	46,868.33	5,480.09	-	2,808.99	1,772.38	
		T SR. MGR/MANAGER/SUPERVISOR ELECTRIC OPERATIONS SR. MGR/MANAGER/SUPERVISOR	145,316.84 170,053.84	15,201.24 22,186.57	-	6,599.40	125.00 32,093.04	
		UPPLY CHAIN/MATERIALS SR. MGR/MANAGER/SUPER VISOR	174,988.34	22,676.00	-	3,175.00	13,841.20	
		ELECTRIC OPERATIONS ANALYST/SPECIALIST, SR/EXP/PRN	124,304.46	10,727.53	-	2,800.00	13,641.20	,
		UPPLY CHAIN/MATERIALS SR. MGR/MANAGER/SUPERVISOR	154,796.22	19,905.86	2,525.31	(943.05)	91.03	
		T CREW FOREMAN/LEADER/CREW/FOREMAN	134,796.22	19,903.80	2,323.31	38,108.44	91.05	,
		GAS OPERATIONS SR. MGR/MANAGER/SUPERVISOR	127,624.36	13,232.76	-	54,236.43		
		SENERATION LEAD/FOREMAN	133,089.96	13,232.70	-	162,637.78		
		GENERATION INSTRUCTOR/SR/EXP/PRN	179,884.46	15,532.16	_	37,096.01	1,011.45	i
		OWER GENERATION TECHNICIAN/OPERATOR/ENGINEER	117,581.12		-	37,050.27	-	
		ELECTRIC OPERATIONS COORDINATOR/SR/EXP/PRN	130,144.86		-	99,466.80	_	
		OWER GENERATION ANALYST/SPECIALIST, SR/EXP/PRN	171,013.60	17,752.71	-	-	6,807.86	i
		GAS/ELECTRIC OPERATIONS SPECIALIST/SR/EXP/PRN	130,247.15		-	95.51	_	
	s	TRATEGY & POLICY SR. MGR/MANAGER/SUPERVISOR	144,504.88	17,719.86	2,883.51	608.88	116.81	
	E	ELECTRIC OPERATIONS ENGINEER/ASSOC/SR/EXP/PRN	128,970.66		-	10,326.28	110.78	
	c	GAS OPERATIONS ENGINEER/ASSOC/SR/EXP/PRN	109,819.07		-	60,530.89	-	
	a r	T ASSISTANT/ANALYST/SPECIALIST/SR/EXP/PRN	139,739.04	12,026.78	-	476.40	471.27	,
		ELECTRIC OPERATIONS INSPECTOR/OPERATOR	129,663.17		-	78,968.71	-	
		LECTRIC OPERATIONS ANALYST/SPECIALIST, SR/EXP/PRN	24,378.90		-	2,500.00	832.56	i
		LECTRIC OPERATIONS ANALYST/SPECIALIST, SR/EXP/PRN	144,956.86	12,516.33	-	57,039.54	6,990.37	
		CUSTOMER CARE AND CRE SR. MGR./MGR/SUPV/DIR/SR. DIR/CHIEF	223,107.36	79,304.69	23,509.15	5,996.40	3,331.65	i
		UPPLY CHAIN/MATERIALS ANALYST/SPECIALIST, SR/EXP/PRN	125,061.79	11,476.83	-	17,344.31	-	
		TRATEGY & POLICY SR. MGR/MANAGER/SUPERVISOR	155,899.56	20,178.67	1,450.71	2,833.88	3,475.27	
		ELECTRIC OPERATIONS OPERATOR/DISPATCHER/OPERATOR/SR/EXP/PRN	110,242.45		-	160,856.10	264.32	
		ELECTRIC OPERATIONS SR. MGR/MANAGER/SUPERVISOR	101,173.42	13,317.78	-	53,802.90	867.28	
		GENERAL COUNSEL SENIOR COUNSEL	226,723.00	79,796.26	23,392.00	750.00	378.41	
		CUSTOMER CARE AND CRE SR. PROGRAM/PROJECT MGR/MGR/SUPERVISOR	93,155.41	16,641.70	-	8,392.16	16.74	
		CUSTOMER CARE AND CRE ANALYST/SPECIALIST, SR/EXP/PRN ELECTRIC OPERATIONS SR. MGR/MANAGER/SUPERVISOR	117,606.97	10,099.58	-	1,143.38	15.00 3,254.25	
		EECTRIC OPERATIONS SR. MGR/MANAGER/SUPERVISOR ENERATION SR. MGR/MANAGER/SUPERVISOR	138,390.04 146,062.50	14,198.18 15,142.10	-	8,681.15	3,254.25	,
		BENERATION SK. MGR/MANAGER/SUPER VISOR BENERATION LEAD/FOREMAN	146,062.50	15,142.10	-	65,071.19 124,530.04	-	
		ELECTRIC OPERATIONS SR. MGR/MANAGER/SUPERVISOR	147,629.00	15,413.20		49,048.80	6,093.25	
		CUSTOMER CARE AND CRE ANALYST/SPECIALIST, SR/EXP/PRN	151,213.35	13,041.17		3,132.00	0,093.23	'
		TRATEGY & POLICY SR. MGR/MANAGER/SUPERVISOR	148,984.20	19,306.24	_	5,583.88	_	
		HARED SERVICES ANALYST/SPECIALIST, SR/EXP/PRN	143,820.00	12,444.94	_	1,847.64	8,700.34	1
		GAS OPERATIONS ANALYST/SPECIALIST, SR/EXP/PRN	135,567.91	11,909.52	-	4,198.55	189.50	
		LECTRIC OPERATIONS ENGINEER/ASSOC/SR/EXP/PRN	126,307.12		-	48,413.13	-	
		ELECTRIC OPERATIONS COORDINATOR/SR/EXP/PRN	25,844.56		-	30,179.16	_	
		GAS OPERATIONS SR. MGR/MANAGER/SUPERVISOR	206,717.66	26,787.68	10,196.46	10,382.93	5,362.37	,
	ľ	T ASSISTANT/ANALYST/SPECIALIST/SR/EXP/PRN	135,420.96	11,718.16	-		2,743.52	!
	E	LECTRIC OPERATIONS ESTIMATOR/SR/EXP/PRN	53,368.24		-	662.60	-	
	s	HARED SERVICES ANALYST/SPECIALIST, SR/EXP/PRN	146,172.00	13,280.87	-	12,962.32	11,434.66	i
		ELECTRIC OPERATIONS ANALYST/SPECIALIST, SR/EXP/PRN	103,290.91	8,750.08	-	-	7,650.75	i
		LECTRIC OPERATIONS CREW FOREMAN/LEADER	135,215.58		-	84,414.54		
		GENERATION LEAD/FOREMAN	129,879.87		-	97,636.70		
		ELECTRIC OPERATIONS ESTIMATOR/SR/EXP/PRN	126,878.46	•	-	42,755.66		
		GENERATION ANALYST/SPECIALIST, SR/EXP/PRN	23,534.88	-	-	29,746.08	-	
		LECTRIC OPERATIONS INSPECTOR/OPERATOR	128,140.88	-	-	138,811.50	47.83	
		CUSTOMER CARE AND CRE SR. MGR./MGR/SUPV/DIR/SR. DIR/CHIEF	186,188.70	63,763.27	14,814.03	6,152.48	6,321.10	
	S	TRATEGY & POLICY DIR/SUPPLY CHAIN/MATERIALS DIR/SR. DIR/CHIEF	224,127.00	79,421.15	18,900.61	5,000.00	167.97	,

ΙE	INITIALS	OCCUPATION	BASE COMPENSATION PAYMENTS (1)	INCENTIVE PAYMENTS (2)	LONG TERM INCENTIVE PROGRAM PAYMENTS (3)	OTHER PAYMENTS (4)	EXPENSE REIMBURSEMENTS (5)	NOTES
		ELECTRIC OPERATIONS ANALYST/SPECIALIST, SR/EXP/PRN	133,562.08	12,227.07	-	11,310.49	8,932.10)
		ELECTRIC OPERATIONS SR. MGR/MANAGER/SUPERVISOR	146,873.34	15,224.15	-	23,023.03	2,053.48	3
		IT ASSISTANT/ANALYST/SPECIALIST/SR/EXP/PRN	131,942.80	11,783.77	-	3,888.77	-	
		CUSTOMER CARE AND CRE ANALYST/SPECIALIST, SR/EXP/PRN	140,888.04	12,165.00	-	1,604.28	1,034.43	
		POWER GENERATION SR. MGR/MANAGER/SUPERVISOR	172,942.14	18,402.54	-	4,202.75	3,974.15	
		GENERAL COUNSEL SR. MGR/MANAGER/SUPERVISOR	118,926.84	12,130.95	-	500.00	6,333.66	5
		ELECTRIC OPERATIONS LINEMAN/TROUBLEMAN ELECTRIC OPERATIONS LINEMAN/TROUBLEMAN	112,497.39 128,840.86		-	166,348.05 147,702.56	-	
		GAS OPERATIONS EINEMAN/TROUBLEMAN GAS OPERATIONS ENGINEER/ASSOC/SR/EXP/PRN	128,550.68		-	72,762.05	-	
		ELECTRIC OPERATIONS SR. MGR/MANAGER/SUPERVISOR	144,722.36	15,007.17	-	112,118.43	_	
		ELECTRIC OPERATIONS ANALYST/SPECIALIST, SR/EXP/PRN	156,736.18	13,526.15		6,195.92	4,041.84	1
		SHARED SERVICES SR. MGR/MANAGER/SUPERVISOR	171,794.76	22,091.21	5,050.62	14,212.82	12,267.78	
		SHARED SERVICES SR. MGR/MANAGER/SUPERVISOR	140,814.46	15,828.99	-	845.74	6,498.48	
		ELECTRIC OPERATIONS SR. MGR/MANAGER/SUPERVISOR	170,871.70	17,704.75	_	5,340.00	2,539.97	
		STRATEGY & POLICY ASST./TRADER/POLICY ANALYST/SPECIALIST, SR/EXP/PRN	58,629.68	4,571.76	_	12,757.04	114.08	
		IT SR. MGR/MANAGER/SUPERVISOR	141,563.87	20,447.96	6,012.32		1,305.56	5
		ELECTRIC OPERATIONS ESTIMATOR/SR/EXP/PRN	125,151.35		-	14,321.66	101.57	
		CUSTOMER CARE AND CRE SR. PROGRAM/PROJECT MGR/MGR/SUPERVISOR	154,229.08	19,970.22	7,314.48	16,585.88	10,093.14	ļ
		GENERATION SR. MGR/MANAGER/SUPERVISOR	175,456.76	22,239.67	· -	-	2,226.81	
		ELECTRIC OPERATIONS ESTIMATOR/SR/EXP/PRN	117,575.63		-	18,772.36	-	
		GAS OPERATIONS SR. MGR/MANAGER/SUPERVISOR	189,633.98	24,338.47	4,155.12	5,500.00	2,015.41	
		POWER GENERATION ANALYST/SPECIALIST, SR/EXP/PRN	168,850.00	21,882.89	-	-	24,627.64	
		ELECTRIC OPERATIONS DIRECTOR/SR. DIRECTOR/CHIEF	210,890.36	77,607.80	14,567.92	8,605.87	4,068.16	5
		STRATEGY & POLICY ASST./TRADER/POLICY ANALYST/SPECIALIST, SR/EXP/PRN	80,706.79	11,144.90	-	14,803.41	-	
		ELECTRIC OPERATIONS ENGINEER/ASSOC/SR/EXP/PRN	80,779.21		-	51,083.87	252.30)
		IT SR. MGR/MANAGER/SUPERVISOR	163,295.46	21,432.44	-	6,533.96	-	
		GAS OPERATIONS/FINANCE AND RISK ENGINEER/SR/EXP/PRN	108,857.91	9,976.63	-	3,611.83	5,225.59	
		ELECTRIC OPERATIONS ENGINEER/ASSOC/SR/EXP/PRN	123,041.62	-	-	37,774.57	7,189.44	
		STRATEGY & POLICY SR. MGR/MANAGER/SUPERVISOR	158,630.84	20,544.44	-	3,000.00	1,790.52	
		GENERATION ENGINEER/SR/EXP/PRN	133,741.51	11,446.19	-	1,128.97	4,351.60	
		GENERATION ANALYST/SPECIALIST, SR/EXP/PRN	157,132.69	13,491.80	-	20,957.81	795.83	
		ELECTRIC OPERATIONS ANALYST/SPECIALIST, SR/EXP/PRN	147,495.48		-	100,684.52	6.00	
		GAS OPERATIONS SR. MGR/MANAGER/SUPERVISOR	58,835.66	6,232.03	-	3,168.62	352.90	
		ELECTRIC OPERATIONS ANALYST/SPECIALIST, SR/EXP/PRN	177,216.00	15,375.98	358.20	16,962.44	6,635.94	
		CUSTOMER CARE AND CRE ANALYST/SPECIALIST, SR/EXP/PRN CUSTOMER CARE AND CRE SR. PROGRAM/PROJECT MGR/MGR/SUPERVISOR	170,685.25 144,192.41	22,035.18 20,565.87	5,098.23	2,423.64 7,450.00	719.51 14,627.77	
		IT SR. MGR/MANAGER/SUPERVISOR	152,997.96	16,469.44	3,098.23	4,207.44	913.77	
		ELECTRIC OPERATIONS ENGINEER/SR/EXP/PRN	21,134.76	10,409.44	-	4,207.44	913.77	
		CUSTOMER CARE AND CRE ANALYST/SPECIALIST, SR/EXP/PRN	120,176.01	12,250.94	-	3,880.00	665.64	ı
		STRATEGY & POLICY SR. MGR/MANAGER/SUPERVISOR	167,646.32	21.254.21	2,737.17	1,800.00	-	
		GAS OPERATIONS SR. MGR/MANAGER/SUPERVISOR	105,062.08	4,326.56	2,737.17	21,691.78	8,193.19)
		GAS OPERATIONS ANALYST/SPECIALIST, SR/EXP/PRN	135,879.36	11,739.95	-	21,071.70	26,605.11	
		GAS OPERATIONS SR. MGR/MANAGER/SUPERVISOR	140,161.84	14,452.96	_	48,971.37	830.73	
		GENERATION ANALYST/SPECIALIST, SR/EXP/PRN	28,455.60	- 1,	-	41,075.30	-	
		STRATEGY & POLICY ASST./TRADER/POLICY ANALYST/SPECIALIST, SR/EXP/PRN	171,718.16	22,258.15	-			
		SUPPLY CHAIN/MATERIALS ANALYST/SPECIALIST, SR/EXP/PRN	122,400.83	14,476.83	-	4,200.00	1,261.83	3
		ELECTRIC OPERATIONS OPERATOR/DISPATCHER/OPERATOR/SR/EXP/PRN	137,190.92		-	92,326.98	-	
		ELECTRIC/GAS OPERATIONS SPECIALIST/SR/EXP/PRN	118,132.03		-	40,965.11	-	
		SHARED SERVICES LAND AGENT/CONSULTANT/SENIOR/EXPERT/PRINCIPAL	121,341.58		-		34.00)
		STRATEGY & POLICY ASST./TRADER/POLICY ANALYST/SPECIALIST, SR/EXP/PRN	147,717.75	19,279.75	-	3,286.55	111.56	5
		GENERATION ANALYST/SPECIALIST, SR/EXP/PRN	147,352.62	12,784.78	-	35,644.85	2,501.87	
		STRATEGY & POLICY ASST./TRADER/POLICY ANALYST/SPECIALIST, SR/EXP/PRN	48,342.43	6,989.30	-	12,179.63	180.00	
		GAS OPERATIONS ANALYST/SPECIALIST, SR/EXP/PRN	122,670.50	-	-	3,142.45	42.92	
		CUSTOMER CARE AND CRE SR. PROGRAM/PROJECT MGR/MGR/SUPERVISOR	164,578.52	21,253.30	-	4,116.05	1,615.99	
		ELECTRIC OPERATIONS SR. MGR/MANAGER/SUPERVISOR	167,170.66	18,770.41	-	12,425.00	20,669.06	
		HUMAN RESOURCES ANALYST/SPECIALIST, SR/EXP/PRN	129,802.40	11,222.71	-	-	205.32	2
		IT CREW FOREMAN/LEADER/CREW/FOREMAN	100,069.80	-	-	37,376.92	-	
		ELECTRIC OPERATIONS ANALYST/SPECIALIST, SR/EXP/PRN	128,247.32	11,687.59	-	14,137.90		
		GAS OPERATIONS SR. MGR/MANAGER/SUPERVISOR	166,940.84	17,116.64	-	666.32	3,006.74	
		GAS OPERATIONS SR. MGR/MANAGER/SUPERVISOR	135,175.70	19,333.61	-	6,811.72	25,094.94	•
		ELECTRIC OPERATIONS ENGINEER/ASSOC/SR/EXP/PRN HUMAN RESOURCES ANALYST/SPECIALIST, SR/EXP/PRN	127,725.85 26,970.49	•	-	1,285.51 1,385.89	•	
		HUMAN RESOURCES ANALYS I/SPECIALIS I, SK/EXP/PRN FINANCE AND RISK ASSISTANT/ANALYST/SPECIALIST, SR/EXP/PRN	146,629.66	19,001.13	•	50.00	495.00	,
		ENAMED AND RISK ASSISTANT/ANALTST/SPECIALIST, SR/EAP/PRIN	140,029.00	19,001.13	-	30.00	495.00	,

E IN	NITIALS	OCCUPATION	BASE COMPENSATION PAYMENTS (1)	INCENTIVE PAYMENTS (2)	LONG TERM INCENTIVE PROGRAM PAYMENTS (3)	OTHER PAYMENTS (4)	EXPENSE REIMBURSEMENTS (5)	NOTES
	CI	USTOMER CARE AND CRE SR. PROGRAM/PROJECT MGR/MGR/SUPERVISOR	141,968.27	15,359.86	-	300.00	1,457.0	14
	EI	LECTRIC OPERATIONS ANALYST/SPECIALIST, SR/EXP/PRN	132,497.20		-	53,904.09	1,936.0	14
		AS OPERATIONS ANALYST/SPECIALIST, SR/EXP/PRN	190,583.98	24,463.94	4,741.56	1,000.00	-	
		USTOMER CARE AND CRE ANALYST/SPECIALIST, SR/EXP/PRN	131,164.20	11,331.36	-	1,000.00	970.00	16
		LECTRIC OPERATIONS CREW FOREMAN/LEADER	104,713.67		-	75,011.16	-	
		HARED SERVICES ANALYST/SPECIALIST, SR/EXP/PRN	150,325.59	12,910.31	-	4,464.94	5,962.8	1
		LECTRIC/GAS OPERATIONS SPEC./SR/EXP/PRN	11,284.42		-	27,946.78	-	
		AS OPERATIONS SR. MGR/MANAGER/SUPERVISOR	142,325.34	14,752.72	-	116,810.51	46.00	10
		LECTRIC OPERATIONS CREW FOREMAN/LEADER	138,769.91		-	122,319.50	-	
		LECTRIC OPERATIONS CREW FOREMAN/LEADER	-		-	2,229.51	-	
		LECTRIC OPERATIONS LINEMAN/TROUBLEMAN	118,369.44		-	148,471.84	140.43	
		LECTRIC OPERATIONS ANALYST/SPECIALIST, SR/EXP/PRN	150,849.55	12,940.23	-	10,215.27	8,294.9	
		CREW FOREMAN/LEADER/CREW/FOREMAN	128,874.21		-	49,802.03	848.0	14
		AS OPERATIONS LEADER/FOREMAN	126,686.24	-	-	71,101.16	-	
		AS OPERATIONS ANALYST/SPECIALIST, SR/EXP/PRN	186,492.00	24,206.07	-	5,648.58	13,035.93	2
		LECTRIC OPERATIONS LINEMAN/TROUBLEMAN	123,659.17		-	141,192.95	-	
	G.	AS/ELECTRIC OPERATIONS SPECIALIST/SR/EXP/PRN	126,416.29		-	49,778.02	-	
		LECTRIC OPERATIONS LINEMAN/TROUBLEMAN	114,105.62		-	88,076.32		
		TRATEGY & POLICY ASST/TRADER/POLICY ANALYST/SPECIALIST, SR/EXP/PRN	198,146.70	25,630.72	-	658.88	540.00	10
	EI	LECTRIC OPERATIONS ANALYST/SPECIALIST, SR/EXP/PRN	23,526.66	-	-	11,469.02	-	
	Gl	ENERATION ANALYST/SPECIALIST, SR/EXP/PRN	-	-	4,053.33	-	-	
	PC	OWER GENERATION OPERATOR/DISPATCHER	130,846.26		-	104,699.62	777.17	7
	G.	AS OPERATIONS/FINANCE AND RISK ENGINEER/SR/EXP/PRN	135,335.24	11,554.08	-	812.08	5,123.4	7
	H	UMAN RESOURCES ANALYST/SPECIALIST, SR/EXP/PRN	169,471.50	21,959.93	-	6,864.92	458.48	8
	EI	LECTRIC OPERATIONS SR. MGR/MANAGER/SUPERVISOR	171,678.19	23,047.55	5,587.92	34,497.83	7,396.93	2
	CI	USTOMER CARE AND CRE ANALYST/SPECIALIST, SR/EXP/PRN	133,747.41	13,287.89	-	1,978.00	2,574.42	2
	IT	ASSISTANT/ANALYST/SPECIALIST/SR/EXP/PRN	130,760.58	11,189.96	-	-	-	
	EI	LECTRIC OPERATIONS ASSISTANT/ANALYST/SR/EXP/PRN	129,431.79	7,279.94	-	10,994.09	7,023.18	8
	G.	AS OPERATIONS ENGINEER/ASSOC/SR/EXP/PRN	136,928.00	-	-	82,642.07	1,868.7	7
	GI	ENERATION LEAD/FOREMAN	128,705.20		-	146,573.95	40.00	10
	G.	AS OPERATIONS LEADER/CREW/FOREMAN	133,957.30	-	-	82,146.36	-	
	PC	OWER GENERATION ANALYST/SPECIALIST, SR/EXP/PRN	160,776.00	14,103.11	-	3,882.91	3,403.49	.9
		LECTRIC OPERATIONS ANALYST/SPECIALIST, SR/EXP/PRN	124,360.88	10,932.45	_	8,612.61	8,423.38	
		LECTRIC OPERATIONS LINEMAN/TROUBLEMAN	47,138.96	-	_	55,985.61	_	
		ENERATION ANALYST/SPECIALIST, SR/EXP/PRN	140,298.20	12,118.84	_	2.16	_	
		ENERATION ANALYST/SPECIALIST, SR/EXP/PRN	33,710.64		_	39,909.12	_	
		AS OPERATIONS ANALYST/SPECIALIST, SR/EXP/PRN	124,910.04	10,788.19	_	310.00	9,207.49	.9
		OWER GENERATION SR. MGR/MANAGER/SUPERVISOR	133,522.85	12,921.92		710.28	347.90	
		ENERAL COUNSEL ANALYST/SPECIALIST, SR/EXP/PRN	125,745.00	11,265.33		3,332.24	1,019.1	
		LECTRIC OPERATIONS CREW FOREMAN/LEADER	110,693.83	11,203.33		130,787.59	67.4	
		LECTRIC OPERATIONS SR. MGR/MANAGER/SUPERVISOR	130,974.04	15,851.19	-	9,236.92	6,552.10	
		NANCE AND RISK SR. MGR/MANAGER/SUPER VISOR	185,556.84	24,045.54	7,656.30	5,160.71	852.6	
		LECTRIC OPERATIONS OPERATOR/DISPATCHER/OPERATOR/SR/EXP/PRN	99,272.28	24,043.34	7,030.30	23,273.55	92.85	
				•	-		92.83	i.
		CREW FOREMAN/LEADER/CREW/FOREMAN LECTRIC OPERATIONS CREW FOREMAN/LEADER	128,872.25 134,879.41		-	10,913.69 27,370.52	6.00	10
					-			
		LECTRIC OPERATIONS OPERATOR/DISPATCHER/OPERATOR/SR/EXP/PRN	135,727.33		-	97,652.48	66.70	U
		LECTRIC OPERATIONS ENGINEER/ASSOC/SR/EXP/PRN AS OPERATIONS ENGINEER/ASSOC/SR/EXP/RPN	86,841.28	•	-	27,557.50	14,000 7	15
		AS OPERATIONS ENGINEER/ASSOC/SR/EXP/PRN AS OPERATIONS ANALYSET/SPECIALIST, SP/EXP/PRN	125,431.00	11 071 07	-	129,621.30	16,808.73	
		AS OPERATIONS ANALYST/SPECIALIST, SR/EXP/PRN	129,375.68	11,371.37	-	2,448.60	4,723.86	
		ENERATION SR. MGR/MANAGER/SUPERVISOR	211,412.65	27,388.86	1,107.36	7,882.50	5,494.40	
		LECTRIC OPERATIONS ANALYST/SPECIALIST, SR/EXP/PRN	128,939.13	11,063.23	-	1,261.16	692.5	3
		AS OPERATIONS ANALYST/SPECIALIST, SR/EXP/PRN	126,744.36	10,943.75	-	2,000.00	-	
		LECTRIC OPERATIONS ENGINEER/SR/EXP/PRN	140,976.00	12,192.87		1,756.48		-
		SR. MGR/MANAGER/SUPERVISOR	174,953.30	22,647.84	3,241.71	5,857.02	392.3	
		HARED SERVICES LAND AGENT/CONSULTANT/SENIOR/EXPERT/PRINCIPAL	122,311.90	-	-	15,721.68	1,328.65	
		AS OPERATIONS ANALYST/SPECIALIST, SR/EXP/PRN	140,159.94	11,995.58	-	11,202.04	6,792.39	
		SR. MGR/MANAGER/SUPERVISOR	130,992.00	13,579.76	-	1,000.00	5,287.43	
		LECTRIC OPERATIONS LINEMAN/TROUBLEMAN	112,664.84	•	-	136,595.71	1,039.88	
		LECTRIC OPERATIONS SR. MGR/MANAGER/SUPERVISOR	138,343.40	14,273.28	-	4,857.95	4,261.28	
		LECTRIC OPERATIONS ENGINEER/SR/EXP/PRN	117,268.20	11,706.64	-	8,099.92	806.54	
		LECTRIC OPERATIONS OPERATOR/DISPATCHER/OPERATOR/SR/EXP/PRN	131,202.80	-	-	44,543.46	437.14	4
	G.	AS OPERATIONS ANALYST/SPECIALIST, SR/EXP/PRN	109,049.93	10,845.09	-	-	-	
		ENERATION ANALYST/SPECIALIST, SR/EXP/PRN	138,072.00	11,947.54		35,397,14		

NAME	INITIALS	OCCUPATION	BASE COMPENSATION PAYMENTS (1)	INCENTIVE PAYMENTS (2)	LONG TERM INCENTIVE PROGRAM PAYMENTS (3)	OTHER PAYMENTS (4)	EXPENSE REIMBURSEMENTS (5)	NOTI
	GAS OPE	RATIONS LEADER/FOREMAN	123,937.25		-	54,611.82	-	
	IT ASSIS	ANT/ANALYST/SPECIALIST/SR/EXP/PRN	151,223.36	13,064.26	-	25.00	-	
	IT ADMII	JISTRATOR/SPECIALIST/SR/EXP/PRN	132,234.47	11,229.09	-	553.85	-	
	GAS OPE	RATIONS SR. MGR/MANAGER/SUPERVISOR	127,699.90	11,611.26	-	3,700.00	415.53	
	ELECTRI	C OPERATIONS LINEMAN/TROUBLEMAN	93,184.25		-	253,054.65	55.00	
	GENERA	TION ANALYST/SPECIALIST, SR/EXP/PRN	140,354.73	13,052.70	-	240,467.62	120.64	
	GENERA	TION ANALYST/SPECIALIST, SR/EXP/PRN	127,883.00	10,994.55	-	12,799.68	12,871.94	
	ELECTRI	C OPERATIONS LINEMAN/TROUBLEMAN	101,777.98	_	-	126,039.91	-	
	CUSTOM	ER CARE AND CRE ANALYST/SPECIALIST, SR/EXP/PRN	127,400.00	11,009.08	-		-	
	IT ASSIS	ANT/ANALYST/SPECIALIST/SR/EXP/PRN	129,764.14	13,035.65	-	18,066.26	803.72	
	T ASSIS	ANT/ANALYST/SPECIALIST/SR/EXP/PRN	166,769.70	21,566.64	4,723.65	9,116.04	_	
		C OPERATIONS LINEMAN/TROUBLEMAN	122,533.95			85,288.23	_	
		HEALTH, ECAP & DOT ASSISTANT/ANALYST/SPECIALIST, SR/EXP/PRN	131,239.67	16,828.54	_	17,825.00	5,929.44	
		C OPERATIONS LINEMAN/TROUBLEMAN	109,134.04	-	_	113,504.34	-	
		TION PROCEDUE WRITER/PLANNER/SR/EXP/PRN	143,875.12		_	65,111.86	_	
		C OPERATIONS SR. MGR/MANAGER/SUPERVISOR	206,949.36	26,819.12	3,874.23	3,500.00	796.81	
		SERVICES PLANNER/SR/EXP/PRN	146,172.00	12,648.46	3,074.23	32,714.56	2,276.70	
				12,048.40	-		2,270.70	
		C OPERATIONS LINEMAN/TROUBLEMAN RATIONS ANALYST/SPECIALIST, SR/EXP/PRN	125,096.62	9,951.09	-	103,029.80 1,000.00	10,109.99	
			115,678.37		-		10,109.99	
		C OPERATIONS CREW FOREMAN/LEADER	101 150 01	- 24.767.15	-	3,426.98	-	
		C OPERATIONS SR. MGR/MANAGER/SUPERVISOR	191,150.84	24,767.15	-	3,570.46	915.91	
		TION ANALYST/SPECIALIST, SR/EXP/PRN	150,401.05	13,261.40	-	5,139.26	3,678.43	
		RATIONS ANALYST/SPECIALIST, SR/EXP/PRN	139,681.90	12,074.21	-	4,310.94	2,365.58	
		RATIONS ANALYST/SPECIALIST, SR/EXP/PRN	114,577.87	11,247.39	-	-	35,074.28	
	ELECTRI	C OPERATIONS LINEMAN/TROUBLEMAN	121,644.89	-	-	215,969.65	1,551.97	
	IT ASSIS	ANT/ANALYST/SPECIALIST/SR/EXP/PRN	178,306.50	23,107.21	749.16	7,169.60	335.58	
	ELECTRI	C OPERATIONS LINEMAN/TROUBLEMAN	122,356.50	-	-	245,275.07	258.04	
	GAS OPE	RATIONS LEADER/CREW/FOREMAN	136,905.54	-	-	22,713.65	-	
	GENERA	TION ANALYST/SPECIALIST, SR/EXP/PRN	144,255.41	12,329.54	-	37,071.17	4,078.54	
	GAS OPE	RATIONS DIRECTOR/SR. DIRECTOR/CHIEF	162,153.35	68,254.93	31,037.43	18,694.00	2,337.57	
	CUSTOM	ER CARE OPERATIONS/ADMINISTRATOR	141,826.14	12,249.22	· _	1,500.00	20,748.52	
		RESOURCES ANALYST/SPECIALIST, SR/EXP/PRN	155,966.14	20,211.00	_	100.00	4,564.76	
		C OPERATIONS LINEMAN/TROUBLEMAN	129,002.83		_	82,394.51	150.47	
		C OPERATIONS LINEMAN/TROUBLEMAN	117,530.00			161,546.64	-	
		C OPERATIONS LINEMAN/TROUBLEMAN	126,551.19			141,459.73		
		ER CARE AND CRE ANALYST/SPECIALIST, SR/EXP/PRN	138,685.02	12,077.39	-	10,366.09	4,411.67	
				12,077.39	-		4,411.67	
		C OPERATIONS LINEMAN/TROUBLEMAN	118,417.13	-	-	94,255.03	-	
		C OPERATIONS CREW FOREMAN/LEADER	130,147.25	-	-	79,435.67	608.16	
		RATIONS OPERATOR/DISPATCHER	122,325.89	-	-	133,851.90	-	
		CTRIC OPERATIONS SPECIALIST/SR/EXP/PRN	23,143.68	-	-	71,313.82	-	
		C OPERATIONS CREW FOREMAN/LEADER	87,813.62	-	-	23,021.21	-	
	GAS OPE	RATIONS ENGINEER/ASSOC/SR/EXP/PRN	124,310.20	-	-	50,097.13	-	
	POWER (SENERATION TECHNICIAN/OPERATOR/ENGINEER	107,474.70	-	-	31,285.54	-	
	GAS OPE	RATIONS ANALYST/SPECIALIST, SR/EXP/PRN	127,916.72	10,948.29	-	4,471.56	2,132.95	
	CUSTOM	ER CARE AND CRE ANALYST/SPECIALIST, SR/EXP/PRN	140,926.60	12,174.73	-		20.00	
	POWER (SENERATION SR. MGR/MANAGER/SUPERVISOR	132,366.39	-	-	71,913.51	1,090.10	
	ELECTRI	C OPERATIONS ANALYST/SPECIALIST, SR/EXP/PRN	183,831.90	15,792.41	-	5,506.14	5,249.33	
	IT SR. MO	GR/MANAGER/SUPERVISOR	92,395.24	17,746.31	1,481.94	479.40	-	
	GAS OPE	RATIONS SR. MGR/MANAGER/SUPERVISOR	177,665.71	23,102.26	2,247.48	4,500.00	1,575.11	
	SHARED	SERVICES LAND AGENT/CONSULTANT/SENIOR/EXPERT/PRINCIPAL	119,534.08	· -	· _	6,675.00	8,712.33	
		C OPERATIONS ANALYST/SPECIALIST, SR/EXP/PRN	190,508.64	24,727.42	_	1,310.04	759.36	
		ER CARE AND CRE SR. MGR./MGR/SUPV/DIR/SR. DIR/CHIEF	206,522.07	60,012.42	11,290.50	11,265.90	10,757.06	
		AND RISK ASSISTANT/ANALYST/SPECIALIST, SR/EXP/PRN	130,198.23	12,695.33	11,250.50	750.00	10,757.00	
		SERVICES LAND AGENT/CONSULTANT/SENIOR/EXPERT/PRINCIPAL	120,714.18	12,0,5.55		7,008.88	959.51	
		RATIONS SR. MGR/MANAGER/SUPERVISOR	134,845.16	13,689.94	-	13,834.61	939.31	
					-		7 177 00	
		GENERATION SR. MGR/MANAGER/SUPERVISOR	174,259.96	22,586.43	-	5,000.00	7,177.28	
		HEALTH, ECAP & DOT ASSISTANT/ANALYST/SPECIALIST, SR/EXP/PRN	165,752.81	16,598.31	-		-	
		RATIONS LEADER/FOREMAN	124,735.37	-	-	48,195.45	-	
		ER CARE OPERATIONS/ADMINISTRATOR	137,496.00	11,897.70	-	3,000.00	20,796.34	
		TION PROCEDUE WRITER/PLANNER/SR/EXP/PRN	131,988.08	-	-	53,132.58		
	ELECTRI	C OPERATIONS ANALYST/SPECIALIST, SR/EXP/PRN	136,494.40		-	85,263.35	62.03	
	ELECTRI	C OPERATIONS CREW FOREMAN/LEADER	116,547.96	-	-	48,128.93	117.36	

Γ ΝΑΜΕ	INITIALS	OCCUPATION	BASE COMPENSATION PAYMENTS (1)	INCENTIVE PAYMENTS (2)	LONG TERM INCENTIVE PROGRAM PAYMENTS (3)	OTHER PAYMENTS (4)	EXPENSE REIMBURSEMENTS (5)	NOTES
		ELECTRIC OPERATIONS COORDINATOR/SR/EXP/PRN	129,021.76	-	-	105,797.85	562.09	
		ELECTRIC OPERATIONS LINEMAN/TROUBLEMAN	128,413.87	-	-	90,607.85	-	
		ELECTRIC OPERATIONS JOURNEYMAN/TECHNICIAN/SR/EXP/PRN	129,842.73		-	45,885.62	-	
		ELECTRIC OPERATIONS LINEMAN/TROUBLEMAN	120,601.86		-	134,907.34	185.60)
		ELECTRIC OPERATIONS ESTIMATOR/SR/EXP/PRN	117,686.12		-	34,121.79	-	
		CUSTOMER CARE AND CRE ANALYST/SPECIALIST, SR/EXP/PRN	89,793.13	10,407.24	-	25,980.23	-	
		CUSTOMER CARE AND CRE ANALYST/SPECIALIST, SR/EXP/PRN	165,706.64	21,506.08	-	2,415.00	965.59)
		CUSTOMER CARE AND CRE ANALYST/SPECIALIST, SR/EXP/PRN	151,968.18	19,720.39	-	800.00	1,834.89)
		SHARED SERVICES ANALYST/SPECIALIST, SR/EXP/PRN	142,711.44	12,064.89	-	610.67	622.03	
		SHARED SERVICES SPECIALIS/SR/EXP/PRN	138,744.00	12,426.18	-	4,878.39	16,115.80)
		GAS OPERATIONS LEADER/FOREMAN	123,385.35	-	-	44,486.94	-	
		GENERATION CONTROL TECHNICIAN	27,713.28	-	-	29,682.60	-	
		GAS OPERATIONS ENGINEER/ASSOC/SR/EXP/PRN	132,662.97		-	99,359.87	466.08	
		CUSTOMER CARE AND CRE SR. PROGRAM/PROJECT MGR/MGR/SUPERVISOR	156,089.66	20,211.12	3,632.67	4,150.00	9,347.78	
		GENERATION SR. MGR/MANAGER/SUPERVISOR	163,124.42	16,906.43	-	53,835.55	-	
		SHARED SERVICES PLANNER/SR/EXP/PRN	152,073.10	13,118.50	-	2,075.80	640.32	
		GENERAL COUNSEL ATTORNEY	86,185.99	11,448.50	-	18,381.44	440.75	
		GENERATION OPERATOR/PLANNER/SR	110,447.47	-	-	24,940.33	-	
		ELECTRIC OPERATIONS OPERATOR/DISPATCHER/OPERATOR/SR/EXP/PRN	120,023.97	-	-	134,542.12	1,153.84	
		GENERATION ANALYST/SPECIALIST, SR/EXP/PRN	151,026.00	13,085.20	-	27,324.56	-	
		ELECTRIC OPERATIONS ANALYST/SPECIALIST, SR/EXP/PRN	136,405.64	17,723.73	-	7,320.07	450.00)
		T ASSISTANT/ANALYST/SPECIALIST/SR/EXP/PRN	134,456.20	11,618.83	-	400.00	1,686.36	i
		T ASSISTANT/ANALYST/SPECIALIST/SR/EXP/PRN	144,852.36	12,513.88	-	-	-	
		ELECTRIC OPERATIONS LINEMAN/TROUBLEMAN	22,732.09		-	55,111.77		
		ELECTRIC OPERATIONS SR. MGR/MANAGER/SUPERVISOR	132,596.50	13,738.88	-	30,281.30	579.44	
		T ASSISTANT/ANALYST/SPECIALIST/SR/EXP/PRN	118,048.15	10,198.25	-	3,707.63	-	
		ELECTRIC OPERATIONS SR. MGR/MANAGER/SUPERVISOR	161,013.16	16,920.21	-	30,993.38	581.96	i
		ELECTRIC OPERATIONS LEAD TECHNICIAN/OPERATOR	140,808.71		-	75,874.35	-	
		ELECTRIC OPERATIONS CREW FOREMAN/LEADER	140,653.68		-	102,705.13	-	
		ELECTRIC OPERATIONS SR. MGR/MANAGER/SUPERVISOR	150,917.00	15,649.53	-	94,347.42	856.47	
		ELECTRIC OPERATIONS ANALYST/SPECIALIST, SR/EXP/PRN	115,548.98	11,921.32	-	24,654.63	422.22	
		GAS OPERATIONS SR. MGR/MANAGER/SUPERVISOR	170,108.30	22,022.35	-	1,200.00	5,424.36	i
		ELECTRIC OPERATIONS ANALYST/SPECIALIST, SR/EXP/PRN	141,377.58		-	25,420.58	2,208.64	
		ELECTRIC OPERATIONS ANALYST/SPECIALIST, SR/EXP/PRN	154,437.58	13,340.19	-	45,724.04	36,695.45	
		GENERATION ANALYST/SPECIALIST, SR/EXP/PRN	172,611.57	14,558.88	-	38,187.54	1,726.36	i
		SHARED SERVICES SR. MGR/MANAGER/SUPERVISOR	163,323.96	21,071.91	2,704.41	5,074.42	7,501.07	
		ELECTRIC OPERATIONS COORDINATOR/SR/EXP/PRN	129,869.56		-	58,104.09	-	
		ELECTRIC OPERATIONS LINEMAN/TROUBLEMAN	118,059.96		-	106,553.43	109.04	
		FINANCE AND RISK ASSISTANT/ANALYST/SPECIALIST, SR/EXP/PRN	149,694.86	19,398.33	-	4,030.84	4,249.38	
		STRATEGY & POLICY ASST/TRADER/POLICY ANALYST/SPECIALIST, SR/EXP/PRN	106,089.26	9,867.84	-	308.88	-	
		ELECTRIC OPERATIONS PROGRAM/PROJECT MGR/SR/EXP/PRN	154,166.38	13,098.34	-	-	780.48	
		ELECTRIC OPERATIONS SR. MGR/MANAGER/SUPERVISOR	190,093.54	24,630.18	-	13,077.60	5,119.23	
		FINANCE AND RISK ASSISTANT/ANALYST/SPECIALIST, SR/EXP/PRN	141,898.22	14,148.96	-	8,600.00	2,918.87	
		ELECTRIC OPERATIONS ESTIMATOR/SR/EXP/PRN	119,658.53		-	52,358.27	4,080.13	
		ELECTRIC OPERATIONS DIRECTOR/SR. DIRECTOR/CHIEF	209,306.00	27,101.80	10,541.34	11,400.00	33,328.27	
		ELECTRIC OPERATIONS ANALYST/SPECIALIST, SR/EXP/PRN	118,431.51	11,668.01	-	22,888.07	10,944.05	
		ELECTRIC OPERATIONS SR. MGR/MANAGER/SUPERVISOR	143,050.12	12,324.46	-	3,500.00	3,752.77	
		STRATEGY & POLICY ASST/TRADER/POLICY ANALYST/SPECIALIST, SR/EXP/PRN	59,261.00	9,680.29	-	14,686.45		
		ELECTRIC OPERATIONS LINEMAN/TROUBLEMAN	120,497.84	-	-	83,752.97	466.32	
		CUSTOMER CARE AND CRE ANALYST/SPECIALIST, SR/EXP/PRN	122,152.30	10,407.09	-	33.88	-	
		ELECTRIC OPERATIONS SR. MGR/MANAGER/SUPERVISOR	159,253.14	20,636.94	716.40	1,407.72	3,525.54	
		ELECTRIC OPERATIONS LINEMAN/TROUBLEMAN	96,438.75	-	-	144,348.70	-	
		CUSTOMER CARE AND CRE ANALYST/SPECIALIST, SR/EXP/PRN	146,088.19	19,076.18	-	-	6,194.59)
		ELECTRIC OPERATIONS CREW FOREMAN/LEADER	122,461.57	-	-	136,965.50	-	
		GENERATION TECHNICIAN/SR/EXP/PRN	88,401.30		-	41,540.84		
		ELECTRIC OPERATIONS INSPECTOR/OPERATOR	122,919.96		-	37,221.01		
		ELECTRIC OPERATIONS ENGINEER/ASSOC/SR/EXP/PRN	108,203.67		_	24,351.34	951.96	i
		ELECTRIC OPERATIONS SR. MGR/MANAGER/SUPERVISOR	169,050.34	21,906.53	6,728.04	6,660.36	6,977.33	
		ELECTRIC OPERATIONS OPERATOR/DISPATCHER/OPERATOR/SR/EXP/PRN	128,954.95	21,700.23	5,725.04	71,661.04	5,711.33	
		GAS OPERATIONS ANALYST/SPECIALIST, SR/EXP/PRN	118,055.65	-	-	24,983.41	565.54	
		CUSTOMER CARE AND CRE SR. PROGRAM/PROJECT MGR/MGR/SUPERVISOR	129,606.67	15,906.11	- -	2,610.08	610.00	
		SAFETY, HEALTH, ECAP & DOT ASSISTANT/ANALYST/SPECIALIST, SR/EXP/PRN	123,944.54	12,360.36	-	2,270.00	- 010.00	•
		GENERATION ANALYST/SPECIALIST, SR/EXP/PRN	171,846.00	14,867.94		62,120.91	27,124.50	1
		SECTION AND ISTOCIATION, SINEAL/LAN	171,040.00	14,007.74		02,120.71	27,124.30	•

AME	INITIALS	OCCUPATION	BASE COMPENSATION PAYMENTS (1)	INCENTIVE PAYMENTS (2)	LONG TERM INCENTIVE PROGRAM PAYMENTS (3)	OTHER PAYMENTS (4)	EXPENSE REIMBURSEMENTS (5)	NOTES
		GENERATION CONTROL TECHNICIAN	13,423.62		-	13,709.84		
		GAS OPERATIONS ANALYST/SPECIALIST, SR/EXP/PRN	53,409.15	4,230.01	-	34,556.50	1,490.62	!
		GAS OPERATIONS SR. MGR/MANAGER/SUPERVISOR	148,824.96	15,428.48	-	14,698.65	1,966.70)
		IT SR. MGR/MANAGER/SUPERVISOR	134,560.74	13,953.44	-	800.00	-	
		ELECTRIC OPERATIONS ENGINEER/ASSOC/SR/EXP/PRN	136,814.23	-	-	87,459.59	-	
		ELECTRIC OPERATIONS ESTIMATOR/SR/EXP/PRN	119,989.08	-	-	36,451.17	41.46	
		CUSTOMER CARE AND CRE SR. MGR./MGR/SUPV/DIR/SR. DIR/CHIEF	218,728.20	78,659.66	18,347.70	4,500.00	3,007.98	
		GAS/ELECTRIC OPERATIONS SPECIALIST/SR/EXP/PRN	123,163.04	-	-	35,632.68	4,938.12	
		ELECTRIC OPERATIONS SR. MGR/MANAGER/SUPERVISOR	19,722.22	-	-	-	352.64	1
		ELECTRIC OPERATIONS/HUMAN RESOURCES INSTRUCTOR/SR/EXP/PRN	43,499.39	5,215.65	-	40,732.96	-	
		ELECTRIC OPERATIONS DIRECTOR/SR. DIRECTOR/CHIEF	206,410.69	79,718.06	20,458.78	1,800.00	2,613.00	
		STRATEGY & POLICY DIRECTOR/SR. DIRECTOR/CHIEF	183,452.49	36,765.55	10,917.45	28,440.44	11,499.36	i
		ELECTRIC OPERATIONS LINEMAN/TROUBLEMAN	120,543.48	-	-	104,255.28	-	
		ELECTRIC OPERATIONS ANALYST/SPECIALIST, SR/EXP/PRN	155,132.64	13,701.73	-	3,311.56	675.14	
		ELECTRIC OPERATIONS SR. MGR/MANAGER/SUPERVISOR	154,593.00	16,587.64	-	88,533.89	1,229.29	
		ELECTRIC OPERATIONS CREW FOREMAN/LEADER	134,735.46	-	-	5,922.83	93.96	
		ELECTRIC OPERATIONS ENGINEER/ASSOC/SR/EXP/PRN	130,526.14	-	-	59,928.51	363.66	
		ELECTRIC OPERATIONS ENGINEER/ASSOC/SR/EXP/PRN	136,343.11		-	61,121.20	1,947.13	;
		IT ASSISTANT/ANALYST/SPECIALIST/SR/EXP/PRN	152,346.66	13,156.12	-	-		
		ELECTRIC OPERATIONS SR. MGR/MANAGER/SUPERVISOR	143,470.30	18,575.97	-	7,000.00	5,981.13	
		ELECTRIC OPERATIONS ENGINEER/SR/EXP/PRN	150,804.00	13,049.27	-	652.50	783.36	
		IT SR. MGR/MANAGER/SUPERVISOR	150,516.33	16,805.79	-	4,000.00	117.16	i
		CUSTOMER CARE AND CRE ANALYST/SPECIALIST, SR/EXP/PRN	132,815.20	11,473.98	-	13,657.38	-	
		POWER GENERATION OPERATOR/DISPATCHER	121,411.58	-	-	32,119.07	-	
		FINANCE AND RISK ASSISTANT/ANALYST/SPECIALIST, SR/EXP/PRN	159,909.66	20,733.08	-	-	914.29)
		ELECTRIC OPERATIONS LINEMAN/TROUBLEMAN	125,262.98	-	-	126,645.80	-	
		ELECTRIC OPERATIONS SR. MGR/MANAGER/SUPERVISOR	125,343.88	12,820.21	-	7,960.58	8,006.76	i
		ELECTRIC OPERATIONS SR. MGR/MANAGER/SUPERVISOR	146,737.14	15,210.03	-	23,190.49	-	
		ELECTRIC OPERATIONS LEAD TECHNICIAN/OPERATOR	117,628.36	-	-	12,462.09	-	
		GAS OPERATIONS ANALYST/SPECIALIST, SR/EXP/PRN	181,627.16	23,499.79	3,076.95	6,500.00	-	
		SHARED SERVICES PLANNER/SURVEYOR/SENIOR/PRINCIPAL	158,240.00	13,665.25	-	1,930.63	4,251.13	;
		ELECTRIC OPERATIONS LINEMAN/TROUBLEMAN	127,995.63	-	-	60,519.72	-	
		GENERATION ANALYST/SPECIALIST, SR/EXP/PRN	141,346.00	12,203.44	-	30,703.56	116.00)
		GAS OPERATIONS/FINANCE AND RISK ENGINEER/SR/EXP/PRN	150,804.00	13,049.27	-	671.70	2,732.76	i
		ELECTRIC OPERATIONS LINEMAN/TROUBLEMAN	127,992.42	_	-	35,265.66	_	
		ELECTRIC OPERATIONS OPERATOR/DISPATCHER/OPERATOR/SR/EXP/PRN	119,541.58	-	-	96,133.06	6,452.26	,
		GAS OPERATIONS ANALYST/SPECIALIST, SR/EXP/PRN	130,239.96	11,269.83	-	63,041.27	6,135.55	i
		IT ENGINEER/SR/EXP/PRN	129,654.00	11,189.20	-	312.83	503.68	
		ELECTRIC OPERATIONS LEAD/FOREMAN	138,141.70	_	-	103,302.96	50.00)
		ELECTRIC OPERATIONS SR. MGR/MANAGER/SUPERVISOR	179,799.50	18,640.57	-	7,356.80	811.70	
		ELECTRIC OPERATIONS ESTIMATOR/SR/EXP/PRN	119,564.66	-	-	27,732.98	996.62	
		STRATEGY & POLICY ASST/TRADER/POLICY ANALYST/SPECIALIST, SR/EXP/PRN	119,080.58	9,852.65	-	10,358.88	45.00	
		FINANCE AND RISK SR. MGR/MANAGER/SUPER VISOR	142,031.70	18,374.43	_	2,850.00	349.13	
		ELECTRIC OPERATIONS LINEMAN/TROUBLEMAN	83,101.41	10,574.45	-	188,891.49	303.76	
		ELECTRIC OPERATIONS ENGINEER/ASSOC/SR/EXP/PRN	129,820.77		_	73,277.49	303.70	
		ELECTRIC OPERATIONS INSPECTOR/OPERATOR	127,203.72		-	141,767.60		
		ELECTRIC OPERATIONS ANALYST/SPECIALIST, SR/EXP/PRN	155,157.78	13,859.70	_	9,919.87	459.74	1
		GAS OPERATIONS SR. MGR/MANAGER/SUPERVISOR	143,777.84	18,607.40	4,334.22	7,158.48	6,635.38	
		GENERATION INSTRUCTOR/SR/EXP/PRN	146,381.64	12,591.28		16,747.32	6,075.50	
		OFFICE OF PRESIDENT & CEO DIRECTOR/SR. DIRECTOR/CHIEF	201,184.77	74,322.30	8,712.68	6,800.00	7,090.47	
		ELECTRIC OPERATIONS ESTIMATOR/SR/EXP/PRN	120,680.23	74,322.30	0,712.00	3,742.27	7,050.47	
		ELECTRIC OPERATIONS ESTIMATON/SN/EAF/FRN ELECTRIC OPERATIONS SR. MGR/MANAGER/SUPERVISOR	143,500.04	14,876.45	_	53,509.84	2,916.41	
		ELECTRIC OPERATIONS SR. MONMANAGENSOFER VISOR ELECTRIC OPERATIONS ESTIMATOR/SR/EXP/PRN	135,788.23	14,070.43	-	116,383.05	1,610.91	
		IT SR. MGR/MANAGER/SUPERVISOR	134,717.34	13,967.82	- -	110,303.03	4,064.31	
		GAS OPERATIONS ANALYST/SPECIALIST, SR/EXP/PRN	152,538.22	13,009.14	-	1,295.07	856.27	
		GAS OPERATIONS SR. MGR/MANAGER/SUPERVISOR	10,736.53	13,009.14	_	37,266.20	330.27	
		ELECTRIC OPERATIONS ANALYST/SPECIALIST, SR/EXP/PRN	122,184.35	13,442.80	-	29,482.06	13,695.94	ı
		GAS OPERATIONS ENGINEER/ASSOC/SR/EXP/PRN	122,184.35	13,442.80	-	29,482.06		
		STRATEGY & POLICY ASST/TRADER/POLICY ANALYST/SPECIALIST, SR/EXP/PRN	121,245.02		-		146.15	•
				10,102.00	-	1,017.76	221.22	,
		CUSTOMER CARE AND CRE ANALYST/SPECIALIST, SR/EXP/PRN	104,721.49	17,415.23	-	12,802.10	221.22	
		ELECTRIC OPERATIONS INSPECTOR/OPERATOR	125,993.01	12 620 22	-	116,705.91	2 (20 12	
		ELECTRIC OPERATIONS SR. MGR/MANAGER/SUPERVISOR	131,487.46	13,629.33	-	27,427.81	3,620.12	
		GAS/ELECTRIC OPERATIONS SPECIALIST/SR/EXP/PRN	104,952.34	-	-	55,474.81	4,914.76)

NAME	INITIALS	OCCUPATION	BASE COMPENSATION PAYMENTS (1)	INCENTIVE PAYMENTS (2)	LONG TERM INCENTIVE PROGRAM PAYMENTS (3)	OTHER PAYMENTS (4)	EXPENSE REIMBURSEMENTS (5)	NOTE
		AS OPERATIONS ANALYST/SPECIALIST, SR/EXP/PRN	135,662.52	14,364.93		5,839.60	4,798.41	
	S.	AFETY, HEALTH, ECAP & DOT ASSISTANT/ANALYST/SPECIALIST, SR/EXP/PRN	117,715.49	10,079.24	-	3,400.00	8,699.65	
		LECTRIC OPERATIONS SR. MGR/MANAGER/SUPERVISOR	141,423.64	14,645.91	-	5,002.72	12,055.59	
		AS OPERATIONS SR. MGR/MANAGER/SUPERVISOR	133,824.20	13,873.37	-	2,909.40	14,618.06	
		TRATEGY & POLICY ASST./TRADER/POLICY ANALYST/SPECIALIST, SR/EXP/PRN	144,773.04	12,418.97	-	2,578.88	8,526.10	
		ENERATION ANALYST/SPECIALIST, SR/EXP/PRN	151,140.00	13,078.35	-	3,757.88	-	
		AS/ELECTRIC OPERATIONS SPECIALIST/SR/EXP/PRN	109,940.14		-	14,268.06	1,691.56	
		AS OPERATIONS SR. MGR/MANAGER/SUPERVISOR	127,258.00	14,626.50	-	43,269.32	34,566.82	
		ASSISTANT/ANALYST/SPECIALIST/SR/EXP/PRN	127,729.00	11,034.58	-		73.20	
		AS OPERATIONS ANALYST/SPECIALIST, SR/EXP/PRN	145,644.50	12,582.30	-	24,127.66	8,414.81	
		LECTRIC OPERATIONS ANALYST/SPECIALIST, SR/EXP/PRN	1,020.63	-	-	5,740.45	-	
		LECTRIC OPERATIONS CREW FOREMAN/LEADER	134,881.55	-	-	50,883.19	-	
		PROGRAM/PROJECT MGR/SR/EXP/PRN	137,445.96	11,954.86	-	673.20	14,926.69	
		LECTRIC OPERATIONS OPERATOR/DISPATCHER/OPERATOR/SR/EXP/PRN	90,721.97		-	256,340.85		
		LECTRIC OPERATIONS ANALYST/SPECIALIST, SR/EXP/PRN	129,323.96	11,170.90	-	40,776.75	4,513.57	
		TRATEGY & POLICY DIRECTOR/SR. DIRECTOR/CHIEF	238,276.66	81,393.26	27,033.29	9,508.88	1,031.00	
		ENERATION PROCEDUE WRITER/PLANNER/SR/EXP/PRN	90,913.44	-	-	12,076.80	130.50	
		LECTRIC OPERATIONS ANALYST/SPECIALIST, SR/EXP/PRN	168,756.00	14,602.68	-	42,576.43	7,744.40	
		CREW FOREMAN/LEADER/CREW/FOREMAN	128,779.25	-	-	10,906.00		
		LECTRIC OPERATIONS ENGINEER/ASSOC/SR/EXP/PRN	126,549.51	•	-	18,808.67		
		ENERATION PROCEDUE WRITER/PLANNER/SR/EXP/PRN	132,028.97		-	63,783.15	696.00	
		AS OPERATIONS ANALYST/SPECIALIST, SR/EXP/PRN	143,058.00	12,547.71	-	11,138.11	1,911.29	
		ASSISTANT/ANALYST/SPECIALIST/SR/EXP/PRN	128,650.32	11,051.38	-		-	
		ENERAL COUNSEL ANALYST/SPECIALIST, SR/EXP/PRN	198,759.46	26,092.01	2,558.07	4,489.12	17.80	
		TRATEGY & POLICY ASST./TRADER/POLICY ANALYST/SPECIALIST, SR/EXP/PRN	151,687.96	19,656.60	-	13,075.54	291.66	
		AS OPERATIONS SR. MGR/MANAGER/SUPERVISOR	148,839.74	17,327.11	-	1,250.00	116.00	
	G.	AS OPERATIONS ANALYST/SPECIALIST, SR/EXP/PRN	187,556.70	24,302.25	-	7,482.24	5,773.70	
		AS OPERATIONS ESTIMATOR/SR/EXP/PRN	120,204.98		-	49,615.27	971.12	
	PO	OWER GENERATION ENGINEER/ASSOC/SR/EXP/PRN	130,186.00	12,281.21	-	18,809.74	4,652.45	
	G.	AS OPERATIONS/FINANCE AND RISK ENGINEER/SR/EXP/PRN	120,570.27	-	-	72,717.19	534.14	
		TRATEGY & POLICY SR. MGR/MANAGER/SUPERVISOR	157,495.18	20,073.53	2,558.07	2,010.05	-	
		ASSISTANT/ANALYST/SPECIALIST/SR/EXP/PRN	151,119.55	13,051.86	-	-	-	
	EI	LECTRIC OPERATIONS ANALYST/SPECIALIST, SR/EXP/PRN	143,974.47	12,454.00	-	9,883.74	3,745.44	
	IT	ASSISTANT/ANALYST/SPECIALIST/SR/EXP/PRN	143,406.64	12,392.27	-	-	-	
	IT	ASSISTANT/ANALYST/SPECIALIST/SR/EXP/PRN	152,743.34	13,190.38	-	4,557.44	-	
	T	ASSISTANT/ANALYST/SPECIALIST/SR/EXP/PRN	35,469.37	22,310.80	-	76,689.41	-	
	EI	LECTRIC OPERATIONS SR. MGR/MANAGER/SUPERVISOR	130,732.34	13,552.86	-	91.98	541.35	
	C	USTOMER CARE AND CRE SR. PROGRAM/PROJECT MGR/MGR/SUPERVISOR	135,022.32	20,297.67	-	1,500.00	1,323.53	
	EI	LECTRIC OPERATIONS ESTIMATOR/SR/EXP/PRN	104,242.88	-	-	57,609.69	-	
	EI	LECTRIC OPERATIONS PROGRAM/PROJECT MGR/SR/EXP/PRN	150,804.00	13,049.27	-	1,625.00	2,937.66	
	G.	AS OPERATIONS SR. MGR/MANAGER/SUPERVISOR	127,235.72	12,953.23	-	7,254.08	114.92	
	IT	ADMINISTRATOR/SPECIALIST/SR/EXP/PRN	128,797.90	12,085.56	-	4,319.23	-	
	гт	ASSISTANT/ANALYST/SPECIALIST/SR/EXP/PRN	153,709.84	13,275.58		3,000.00	-	
	FI	INANCE AND RISK ASSISTANT/ANALYST/SPECIALIST, SR/EXP/PRN	131,232.76	13,016.48	-	8,134.96	794.00	
	EI	LECTRIC OPERATIONS OPERATOR/DISPATCHER/OPERATOR/SR/EXP/PRN	111,990.85		-	101,679.14	113.30	
	G.	AS OPERATIONS ENGINEER/ASSOC/SR/EXP/PRN	132,319.43	-	-	2,556.73	-	
	C	USTOMER CARE AND CRE ANALYST/SPECIALIST, SR/EXP/PRN	126,097.50	10,860.62		160.00	2,457.54	
	IT	ASSISTANT/ANALYST/SPECIALIST/SR/EXP/PRN	134,858.20	11,641.33	-	1,391.80	873.02	
	FI	INANCE AND RISK ASSISTANT/ANALYST/SPECIALIST, SR/EXP/PRN	139,929.91	18,352.48		325.00	-	
	EI	LECTRIC OPERATIONS ANALYST/SPECIALIST, SR/EXP/PRN	173,551.76	15,235.21	-	10,935.20	1,502.46	
	PO	OWER GENERATION LEAD/LEADER/CREW/FOREMAN	116,342.06	-		46,873.87	1,219.35	
	IT	SR. MGR/MANAGER/SUPERVISOR	133,556.53	15,137.37	-		540.00	
	C	USTOMER CARE AND CRE ANALYST/SPECIALIST, SR/EXP/PRN	142,570.70	12,322.02	-		164.34	
	FI	INANCE AND RISK ASSISTANT/ANALYST/SPECIALIST, SR/EXP/PRN	168,092.86	22,043.04	2,704.41	13,119.62	220.78	
	EI	LECTRIC OPERATIONS ANALYST/SPECIALIST, SR/EXP/PRN	187,812.00	16,251.62	-	15,684.80	-	
	G.	AS OPERATIONS ANALYST/SPECIALIST, SR/EXP/PRN	144,663.34	12,498.87	-	1,000.00	835.00	
		AS/ELECTRIC OPERATIONS ADMINISTRATOR/SPECIALIST/SR/EXP/PRN	156,077.00	13,487.16	-	838.00		
		UPPLY CHAIN/MATERIALS ANALYST/SPECIALIST, SR/EXP/PRN	137,548.42	13,535.82	-	8,000.00		
		LECTRIC OPERATIONS ANALYST/SPECIALIST, SR/EXP/PRN	168,792.00	14,605.78	-	17,160.37	2,675.76	
		AS OPERATIONS ANALYST/SPECIALIST, SR/EXP/PRN	129,840.80	12,998.80	-	1,100.00	1,121.17	
		USTOMER CARE AND CRE SR. MGR./MGR/SUPV/DIR/SR. DIR/CHIEF	139,210.62	22,972.79	5,050.62	78,496.88	9,504.25	
		ENERAL COUNSEL CHIEF COUNSEL	225,294.80	79,594.74	24,754.00	3,000.00	1,915.75	

NAME	INITIALS	OCCUPATION	BASE COMPENSATION PAYMENTS (1)	INCENTIVE PAYMENTS (2)	LONG TERM INCENTIVE PROGRAM PAYMENTS (3)	OTHER PAYMENTS (4)	EXPENSE REIMBURSEMENTS (5)	NOTES
		GAS OPERATIONS ANALYST/SPECIALIST, SR/EXP/PRN	138,561.52	11,858.86	-	-	516.93	
		GAS OPERATIONS PROGRAM/PROJECT MGR/SR/EXP/PRN	107,990.30	11,089.23	-	247.76	1,088.38	
		STRATEGY & POLICY ASST./TRADER/POLICY ANALYST/SPECIALIST, SR/EXP/PRN	152,725.04	17,577.68	-	3,000.00	-	
		CUSTOMER CARE AND CRE SR. PROGRAM/PROJECT MGR/MGR/SUPERVISOR	121,722.55	18,563.97	-	775.00	182.18	
		T ASSISTANT/ANALYST/SPECIALIST/SR/EXP/PRN	162,574.66	14,039.37	-	7,932.16	110.00	
		HUMAN RESOURCES ANALYST/SPECIALIST, SR/EXP/PRN	132,323.14	11,385.80	-	25.00	1,049.46	
		ELECTRIC OPERATIONS ANALYST/SPECIALIST, SR/EXP/PRN	168,792.00	14,605.78	-	-	2,536.47	
		GAS OPERATIONS ANALYST/SPECIALIST, SR/EXP/PRN	141,985.34	12,266.20	-	2,000.00	1,667.59	
		CUSTOMER CARE AND CRE SR. PROGRAM/PROJECT MGR/MGR/SUPERVISOR	154,568.54	19,936.66	-	4,509.36	914.76	
		GENERAL COUNSEL ANALYST/SPECIALIST, SR/EXP/PRN	126,916.80	10,970.28	-	350.00	196.98	
		ELECTRIC OPERATIONS ENGINEER/SR/EXP/PRN	124,760.44	10,684.46	-	1,769.41	3,479.60	
		GENERATION ANALYST/SPECIALIST, SR/EXP/PRN CAS OPERATIONS SP. MCDAANACED/SUPERVISOR	171,408.00	14,832.15	-	4,655.75	5,672.66	
		GAS OPERATIONS SR. MGR/MANAGER/SUPERVISOR IT ASSISTANT/ANALYST/SPECIALIST/SR/EXP/PRN	138,524.94 128,540.51	14,328.75	-	10,078.35 96,371.98	4,167.09 339.00	
		ELECTRIC OPERATIONS LINEMAN/TROUBLEMAN	128,340.51	•	-	115,011.33	339.00	
		ELECTRIC OPERATIONS LINEMAN/TROUBLEMAN ELECTRIC OPERATIONS CREW FOREMAN/LEADER	128,308.30		-	79,905.87	-	
		ELECTRIC OPERATIONS CREW FOREMAN/LEADER ELECTRIC OPERATIONS LINEMAN/TROUBLEMAN	130,094.38	•	-	13,441.82	89.43	
		POWER GENERATION SR. MGR/MANAGER/SUPERVISOR	127,791.58	13,134.88	-	34,179.71	3,620.75	
		ELECTRIC OPERATIONS SR. MGR/MANAGER/SUPER VISOR	127,791.58	13,885.36	-	22,004.03	3,620.75	
		SHARED SERVICES ANALYST/SPECIALIST, SR/EXP/PRN	137,535.95	11,959.67	-	6,516.76	10,574.95	
		GENERAL COUNSEL ATTORNEY	136,482.68	11,632.91		1,000.00	435.63	
		CUSTOMER CARE AND CRE SR. PROGRAM/PROJECT MGR/MGR/SUPERVISOR	149,742.55	20,956.97	5,832.54	11,025.00	2,595.46	
		GENERATION INSTRUCTOR/SR/EXP/PRN	132,298.75	11,685.59	5,632.34	15,104.69	2,273.40	
		ELECTRIC OPERATIONS ENGINEER/ASSOC/SR/EXP/PRN	129,400.92	11,000.09	_	58,681.26	_	
		GAS OPERATIONS LEADER/CREW/FOREMAN	140,975.62		_	30,430.03	471.13	
		CUSTOMER CARE AND CRE SR. PROGRAM/PROJECT MGR/MGR/SUPERVISOR	153,712.00	20,225.21	_		2,063.16	
		STRATEGY & POLICY ASST./TRADER/POLICY ANALYST/SPECIALIST, SR/EXP/PRN	155,419.72	13,275.87	-	4,632.93	-	
		FINANCE AND RISK ASSISTANT/ANALYST/SPECIALIST, SR/EXP/PRN	126,880.26	10,887.15	-	525.00	31.10	
		GAS OPERATIONS ANALYST/SPECIALIST, SR/EXP/PRN	121,433.90		-	45,427.57	827.03	
		GAS OPERATIONS ANALYST/SPECIALIST, SR/EXP/PRN	161,830.36	13,783.18	-	7,620.72	7,163.08	
		T ASSISTANT/ANALYST/SPECIALIST/SR/EXP/PRN	138,538.77	12,602.58	-	6,064.64	-	
		SHARED SERVICES LAND AGENT/CONSULTANT/SENIOR/EXPERT/PRINCIPAL	123,405.18	-	-	19,049.40	2,970.74	
		GAS OPERATIONS ANALYST/SPECIALIST, SR/EXP/PRN	114,543.19	11,143.52	-	2,549.48	-	
		ELECTRIC OPERATIONS ANALYST/SPECIALIST, SR/EXP/PRN	161,380.94	14,511.54	-	5,423.45	4,737.70	
		ELECTRIC OPERATIONS CREW FOREMAN/LEADER	134,279.08		-	36,092.99	-	
		GAS OPERATIONS CREW FOREMAN/LEADER	130,982.60	-	-	50,119.60	-	
		SAFETY, HEALTH, ECAP & DOT ASSISTANT/ANALYST/SPECIALIST, SR/EXP/PRN	136,111.32	11,759.97	-	2,500.00	1,447.01	
		ELECTRIC OPERATIONS ENGINEER/SR/EXP/PRN	129,634.88	5,553.76	-	26,432.88	5,522.01	
		T SR. MGR/MANAGER/SUPERVISOR	162,000.00	21,027.09	-	6,700.00	5,929.44	
		ELECTRIC OPERATIONS ENGINEER/ASSOC/SR/EXP/PRN	124,298.36		-	61,201.82	-	
		ELECTRIC OPERATIONS ESTIMATOR/SR/EXP/PRN	106,998.99	-	-	52,436.32		
		ELECTRIC OPERATIONS ESTIMATOR/SR/EXP/PRN	118,065.91	-	-	18,957.30		
		ELECTRIC OPERATIONS LINEMAN/TROUBLEMAN	100,341.79	-	-	123,261.24		
		ELECTRIC OPERATIONS ENGINEER/ASSOC/SR/EXP/PRN	129,860.44	45.000.	-	149,629.88		
		ELECTRIC OPERATIONS ANALYST/SPECIALIST, SR/EXP/PRN CUSTOMER CARE AND CRE ANALYST/SPECIALIST. SR/EXP/PRN	179,066.84	17,893.75	-	8,511.92	2,825.73	
			147,436.70	12,737.13	-	1,000.00	719.56	
		GAS OPERATIONS ANALYST/SPECIALIST, SR/EXP/PRN GENERATION SP. MGR MANAGER/SURER VISOR	123,778.31	10,600.46	-	26.260.16	1,097.89	
		GENERATION SR. MGR/MANAGER/SUPERVISOR	181,196.00	18,779.39	-	26,360.16	2,126.82	
		ELECTRIC OPERATIONS CREW FOREMAN/LEADER IT SR. MGR/MANAGER/SUPERVISOR	134,473.92 145,315.62	15,052.86	-	6,981.60 5,000.00	158.22 773.42	
		IT SR. MGR/MANAGER/SUPERVISOR IT SR. MGR/MANAGER/SUPERVISOR	145,315.62 160,981.13	15,740.48	-	5,000.00	773.42 37.62	
		ELECTRIC OPERATIONS LINEMAN/TROUBLEMAN	121,178.75	13,740.48	-	27,880.13	37.02	
		HUMAN RESOURCES ANALYST/SPECIALIST, SR/EXP/PRN	124,055.16	10,641.41		2,500.00	-	
		GAS OPERATIONS ANALYST/SPECIALIST, SR/EXP/PRN	127,021.14	10,812.37	-	2,000.00	514.75	
		T ASSISTANT/ANALYST/SPECIALIST/SR/EXP/PRN	160,721.14	13,808.14	-	2,000.00	25.48	
		FINANCE AND RISK ASSISTANT/ANALYST/SPECIALIST, SR/EXP/PRN	126,006.54	10,884.34	-	625.00	23.40	
		CUSTOMER CARE OPERATIONS/ADMINISTRATOR	37,288.64	10,007.54	-	1,104.24		
		ELECTRIC OPERATIONS ENGINEER/SR/EXP/PRN	150,804.00	13,049.27	-	1,10 624	133.02	
		STRATEGY & POLICY ASST/TRADER/POLICY ANALYST/SPECIALIST, SR/EXP/PRN	157,286.96	13,543.52	-			
		ELECTRIC OPERATIONS SR. MGR/MANAGER/SUPERVISOR	190,827.00	24,731.75	2,947.50	2,750.00	2,882.42	
		GAS OPERATIONS ANALYST/SPECIALIST, SR/EXP/PRN	120,765.32	-	-	941.07	164.88	
		T ASSISTANT/ANALYST/SPECIALIST/SR/EXP/PRN	133,675.32	11,095.91	-	6,500.00	-	
		CUSTOMER CARE AND CRE ANALYST/SPECIALIST, SR/EXP/PRN	157,107.70	20,358.94	-	3,100.00	701.24	
		-						

NAME	INITIALS	OCCUPATION	BASE COMPENSATION PAYMENTS (1)	INCENTIVE PAYMENTS (2)	LONG TERM INCENTIVE PROGRAM PAYMENTS (3)	OTHER PAYMENTS (4)	EXPENSE REIMBURSEMENTS (5)	NOTI
	GA	S OPERATIONS ANALYST/SPECIALIST, SR/EXP/PRN	128,822.76	11,137.67	-	-	570.98	1
	ELI	ECTRIC OPERATIONS LINEMAN/TROUBLEMAN	126,165.43		-	177,149.40	4,233.42	!
	CU	STOMER CARE AND CRE SR. MGR./MGR/SUPV/DIR/SR. DIR/CHIEF	200,990.86	76,453.34	17,485.72	6,167.45	1,387.53	;
	ELI	ECTRIC OPERATIONS ESTIMATOR/SR/EXP/PRN	124,920.21	-	-	73,673.50	-	
		ECTRIC OPERATIONS LINEMAN/TROUBLEMAN	124,737.00		-	87,687.41	80.00)
	ELI	ECTRIC OPERATIONS ESTIMATOR/SR/EXP/PRN	116,179.39		-	72,167.23	-	
		STOMER CARE AND CRE ANALYST/SPECIALIST, SR/EXP/PRN	140,549.30	12,142.13	-		5,693.39	
		ECTRIC OPERATIONS ANALYST/SPECIALIST, SR/EXP/PRN	165,271.70	14,184.98	-	12,151.70	22,884.89)
		RATEGY & POLICY ASST/TRADER/POLICY ANALYST/SPECIALIST, SR/EXP/PRN	129,539.29	11,164.19	-	500.00	-	
		S OPERATIONS ANALYST/SPECIALIST, SR/EXP/PRN	46,071.35	5,599.49	-	9,966.78	-	
		ECTRIC OPERATIONS ANALYST/SPECIALIST, SR/EXP/PRN	177,216.00	15,334.72	-	17,346.72	466.52	
		ECTRIC OPERATIONS ANALYST/SPECIALIST, SR/EXP/PRN	73,081.92	18,404.80	-	17,370.61	209.49	
		ECTRIC OPERATIONS ANALYST/SPECIALIST, SR/EXP/PRN	170,576.00	14,750.01	-	3,576.70	4,303.98	;
		NERATION INSTRUCTOR/SR/EXP/PRN	143,913.46	12,429.55	-	6,724.14	-	
		WER GENERATION ANALYST/SPECIALIST, SR/EXP/PRN	130,688.60	11,231.29	-	21,666.53	17,901.06	,
		NERATION LEAD/FOREMAN	125,545.81	-	-	115,316.30	-	
		DIRECTOR/SR. DIRECTOR/CHIEF	81,665.18	12,754.10	-	2,000.00	-	
		ECTRIC OPERATIONS ESTIMATOR/SR/EXP/PRN	126,741.98		-	147,279.99	64.55	
		ARED SERVICES ANALYST/SPECIALIST, SR/EXP/PRN	160,836.00	13,917.35	-	2,433.30	2,380.68	3
		RATEGY & POLICY SR. MGR/MANAGER/SUPERVISOR	186,378.80	24,152.05	14,918.75	4,025.00	1,860.91	
	ELI	ECTRIC OPERATIONS ENGINEER/ASSOC/SR/EXP/PRN	131,221.12	-	-	99.29	-	
		ECTRIC OPERATIONS SR. MGR/MANAGER/SUPERVISOR	185,814.54	34,689.90	13,438.17	14,500.00	25,461.58	
	ELI	ECTRIC OPERATIONS ENGINEER/SR/EXP/PRN	121,669.54		-	25,940.13	144.85	
		ASSISTANT/ANALYST/SPECIALIST/SR/EXP/PRN	174,157.54	22,568.36	1,450.71	-	560.30)
	ELI	ECTRIC OPERATIONS ENGINEER/ASSOC/SR/EXP/PRN	125,469.66	-	-	61,079.19	-	
	CU	STOMER CARE AND CRE ANALYST/SPECIALIST, SR/EXP/PRN	118,323.15	10,458.67	-	2,691.47	2,725.28	;
	CU	STOMER CARE AND CRE SR. PROGRAM/PROJECT MGR/MGR/SUPERVISOR	133,120.00	11,522.96	-	710.17	1,851.31	
	FIN	JANCE AND RISK ASSISTANT/ANALYST/SPECIALIST, SR/EXP/PRN	146,435.72	19,759.55	-	2,550.00	-	
	CU	STOMER CARE AND CRE SR. PROGRAM/PROJECT MGR/MGR/SUPERVISOR	102,334.93	18,670.92	1,482.62	9,197.85	-	
	CU	STOMER CARE AND CRE SR. PROGRAM/PROJECT MGR/MGR/SUPERVISOR	139,546.30	14,466.58	-	905.00	81.20)
	GA	S OPERATIONS ANALYST/SPECIALIST, SR/EXP/PRN	134,714.00	11,625.88	-	4,181.54	4,569.48	:
	ELI	ECTRIC OPERATIONS JOURNEYMAN/TECHNICIAN/SR/EXP/PRN	131,385.20		-	76,017.48	587.64	ļ
	IT A	ASSISTANT/ANALYST/SPECIALIST/SR/EXP/PRN	122,851.00	10,118.51	-	5,275.00	92.62	2
	ELI	ECTRIC OPERATIONS LINEMAN/TROUBLEMAN	31,977.96	-	-	52,768.10	-	
	ELI	ECTRIC OPERATIONS SR. MGR/MANAGER/SUPERVISOR	136,838.76	14,538.99	-	55,723.27	-	
	ELI	ECTRIC OPERATIONS CREW FOREMAN/LEADER	24,545.04	-	-	33,065.51	-	
	IT A	ASSISTANT/ANALYST/SPECIALIST/SR/EXP/PRN	156,238.86	13,497.56	-	4,103.68	-	
	IT S	SR. MGR/MANAGER/SUPERVISOR	167,805.96	18,237.70	-	11,922.69	147.30)
	ELI	ECTRIC OPERATIONS ANALYST/SPECIALIST, SR/EXP/PRN	134,878.08	11,652.19	-	1,391.72	1,158.56	i
	ELI	ECTRIC OPERATIONS ESTIMATOR/SR/EXP/PRN	107,190.41		-	70,210.17	-	
	FIN	JANCE AND RISK SR. MGR/MANAGER/SUPERVISOR	159,554.64	20,676.02	-	5,025.00	260.00)
	GE	NERATION PROGRAM/PROJECT MGR/SR/EXP/PRN	70,584.45	-	-	67,918.78	4,321.00)
	HU	MAN RESOURCES ANALYST/SPECIALIST, SR/EXP/PRN	148,720.46	12,848.05	-	1,500.00	152.30)
	IT A	ASSISTANT/ANALYST/SPECIALIST/SR/EXP/PRN	124,881.96	10,777.38	-	1,152.80	272.04	ļ
	ELI	ECTRIC OPERATIONS OPERATOR/DISPATCHER/OPERATOR/SR/EXP/PRN	92,322.86	-	-	13,214.32	976.99)
	STI	RATEGY & POLICY ASST./TRADER/POLICY ANALYST/SPECIALIST, SR/EXP/PRN	141,957.50	12,263.78	-	1,659.36	692.48	;
	IT A	ASSISTANT/ANALYST/SPECIALIST/SR/EXP/PRN	131,533.06	17,049.35	-	5,000.00	5,318.01	
	ELI	ECTRIC OPERATIONS ENGINEER/ASSOC/SR/EXP/PRN	134,420.94	-	-	108,422.35	-	
	IT A	ASSISTANT/ANALYST/SPECIALIST/SR/EXP/PRN	124,582.82	10,531.12	-	6,224.00	-	
	ELI	ECTRIC OPERATIONS ESTIMATOR/SR/EXP/PRN		-	-	-	-	
	GA	S OPERATIONS ANALYST/SPECIALIST, SR/EXP/PRN	148,763.35	12,822.13	-	3,508.34	2,242.34	ļ
	IT S	SR. MGR/MANAGER/SUPERVISOR	159,523.30	17,841.86	-	4,500.00	6,199.70)
	CU	STOMER CARE AND CRE SR. PROGRAM/PROJECT MGR/MGR/SUPERVISOR	92,157.82	7,862.23	-	1,625.00	-	
	ELI	ECTRIC OPERATIONS LINEMAN/TROUBLEMAN	120,179.43		-	124,067.09	-	
	ELI	ECTRIC OPERATIONS CREW FOREMAN/LEADER	133,597.87		-	49,594.43	629.70)
	FIN	JANCE AND RISK ASSISTANT/ANALYST/SPECIALIST, SR/EXP/PRN	133,074.52	13,395.59	-	5,982.95	16.97	,
	ELI	ECTRIC OPERATIONS SR. MGR/MANAGER/SUPERVISOR	140,919.29	18,211.11	-	51,454.52	5,221.55	;
	ELI	ECTRIC OPERATIONS CREW FOREMAN/LEADER	129,893.59		-	160,753.38	-	
	ELI	ECTRIC OPERATIONS ANALYST/SPECIALIST, SR/EXP/PRN	168,282.00	14,546.61	-	6,086.50	1,647.12	!
		JANCE AND RISK ASSISTANT/ANALYST/SPECIALIST, SR/EXP/PRN	127,428.66	11,005.73	-	5,000.00	9,102.51	
		STOMER CARE AND CRE ANALYST/SPECIALIST, SR/EXP/PRN	136,678.00	11,795.38	-	650.00	3,460.70	
	FIN	JANCE AND RISK ASSISTANT/ANALYST/SPECIALIST, SR/EXP/PRN	164,795.47	21,115.01	-	25.00	603.41	

NAME	INITIALS	OCCUPATION	BASE COMPENSATION PAYMENTS (1)	INCENTIVE PAYMENTS (2)	LONG TERM INCENTIVE PROGRAM PAYMENTS (3)	OTHER PAYMENTS (4)	EXPENSE REIMBURSEMENTS (5)	NOTES
		ELECTRIC OPERATIONS CREW FOREMAN/LEADER	132,361.94	-	-	66,503.56		
		ELECTRIC OPERATIONS LINEMAN/TROUBLEMAN	126,938.69		-	87,318.13		
		GENERATION SR. MGR/MANAGER/SUPERVISOR	172,954.36	17,911.26	-	46,256.32	1,304.89	9
		GAS OPERATIONS ANALYST/SPECIALIST, SR/EXP/PRN	165,857.64	14,469.26	-	4,455.35	528.75	5
		T ASSISTANT/ANALYST/SPECIALIST/SR/EXP/PRN	121,750.72	12,331.90	-	2,500.00	-	
		POWER GENERATION ANALYST/SPECIALIST, SR/EXP/PRN	143,423.31	14,583.04	-	1,800.00	7,052.00	
		ELECTRIC OPERATIONS ENGINEER/ASSOC/SR/EXP/PRN	122,652.05	-	-	95,076.18	341.31	1
		GAS OPERATIONS ENGINEER/ASSOC/SR/EXP/PRN	131,684.46		-	144,882.28	1,811.27	7
		GAS OPERATIONS ANALYST/SPECIALIST, SR/EXP/PRN	132,422.94		-	91,866.17	1,984.06	6
		FINANCE AND RISK ASSISTANT/ANALYST/SPECIALIST, SR/EXP/PRN	53,961.48	4,358.97	-	700.87	1,274.47	7
		ELECTRIC OPERATIONS ANALYST/SPECIALIST, SR/EXP/PRN	138,222.74		-	49,864.23	116.00	0
		GAS OPERATIONS ANALYST/SPECIALIST, SR/EXP/PRN	143,178.00	12,356.33	-	600.00	-	
		SAFETY, HEALTH, ECAP & DOT SR. MGR/MANAGER/SUPERVISOR	175,481.00	23,036.14	-	2,812.01	326.00	0
		T PROGRAM/PROJECT MGR/SR/EXP/PRN	138,899.04	12,002.75	-	-	499.06	6
		T SR. MGR/MANAGER/SUPERVISOR	67,319.76	_	-		_	
		FINANCE AND RISK DIRECTOR/SR. DIRECTOR/CHIEF	211,267.66	77,667.71	19,237.84	3,581.64	4,206.81	1
		FINANCE AND RISK SR. MGR/MANAGER/SUPERVISOR	122,234.80	14,247.96	-	22,064.48	141.66	6
		GENERATION ANALYST/SPECIALIST, SR/EXP/PRN	128,332.50	11,058.69	_	13,406.26	6,320.36	
		CUSTOMER CARE AND CRE ANALYST/SPECIALIST, SR/EXP/PRN	146,557.36	14,755.94	-	-,	468.94	
		ELECTRIC OPERATIONS LINEMAN/TROUBLEMAN	109,053.60		_	62,415.38	280.72	
		ELECTRIC OPERATIONS JOURNEYMAN/TECHNICIAN/SR/EXP/PRN	125,361.22		_	16,387.43	200.72	
		ELECTRIC OPERATIONS SR. MGR/MANAGER/SUPERVISOR	132,091.45	21,042.73	5,050.62	12,110.74	3,633.83	3
		GAS OPERATIONS PROGRAM/PROJECT MGR/SR/EXP/PRN	136,428.00	11,773.79	5,050.02	2,057.19	4,055.56	
		SHARED SERVICES SPECIALIS/SR/EXP/PRN	138,498.00	11,977.31		46,361.64	22,360.29	
		ELECTRIC OPERATIONS ANALYST/SPECIALIST, SR/EXP/PRN	187,812.00	16,251.62		12,562.02	2,413.57	
		SHARED SERVICES PLANNER/SURVEYOR/SENIOR/PRINCIPAL	146,172.00	12,648.46	-	7,483.76	2,240.78	
		GAS OPERATIONS ANALYST/SPECIALIST, SR/EXP/PRN		10,254.93	-	7,465.70	382.66	
		FINANCE AND RISK ASSISTANT/ANALYST/SPECIALIST, SR/EXP/PRN	96,566.27 139,576.14	12,058.06	-	3,471.28	3,180.22	
					-			
		CUSTOMER CARE AND CRE SR. PROGRAM/PROJECT MGR/MGR/SUPERVISOR GAS OPERATIONS/FINANCE AND RISK ENGINEER/SR/EXP/PRN	150,363.54	18,865.97 10,832.75	-	3,620.00	2,009.60	
			115,447.05		-	1604507	122.14	+
		ELECTRIC OPERATIONS SR. MGR/MANAGER/SUPERVISOR	110,456.34	14,223.56	-	16,845.97	1 020 20	0
		POWER GENERATION ANALYST/SPECIALIST, SR/EXP/PRN	88,144.74	11,575.87	-	24,917.16	1,838.20	
		IT SR. MGR/MANAGER/SUPERVISOR	192,979.16	24,968.58	6,107.31	10,336.00	190.25	
		ELECTRIC OPERATIONS ESTIMATOR/SR/EXP/PRN	119,275.44			96,830.45	585.44	
		CUSTOMER CARE AND CRE ANALYST/SPECIALIST, SR/EXP/PRN	153,923.54	19,941.04	2,396.03	2,029.77	270.00	D
		IT ASSISTANT/ANALYST/SPECIALIST/SR/EXP/PRN	149,230.71	12,899.01	-	14,325.71	-	
		ELECTRIC OPERATIONS ANALYST/SPECIALIST, SR/EXP/PRN	157,044.00	13,654.59	-	23,265.26	2,347.15	
		FINANCE AND RISK SR. MGR/MANAGER/SUPERVISOR	88,707.04	15,262.13	-	6,023.46	144.92	2
		GAS OPERATIONS ANALYST/SPECIALIST, SR/EXP/PRN	115,955.09	11,971.16	-	24,843.48	-	
		ELECTRIC OPERATIONS DIRECTOR/SR. DIRECTOR/CHIEF	201,443.16	79,970.51	26,210.67	6,959.99	2,125.85	5
		ELECTRIC OPERATIONS ESTIMATOR/SR/EXP/PRN	109,852.88	-	-	22,921.81	-	
		ELECTRIC OPERATIONS PROGRAM/PROJECT MGR/SR/EXP/PRN	150,804.00	13,456.63	-	19,615.12	401.15	5
		STRATEGY & POLICY ASST./TRADER/POLICY ANALYST/SPECIALIST, SR/EXP/PRN	96,120.06	17,108.89	358.20	28,236.00	7,851.60	0
		GAS OPERATIONS ANALYST/SPECIALIST, SR/EXP/PRN	82,160.16	11,687.68	-	8,787.01	116.00	0
		ELECTRIC OPERATIONS SR. MGR/MANAGER/SUPERVISOR	164,894.16	17,096.63	-	17,265.00	355.64	4
		POWER GENERATION SR. MGR/MANAGER/SUPERVISOR	134,351.20	13,930.97	-	4,232.12	420.12	2
		GAS OPERATIONS SR. MGR/MANAGER/SUPERVISOR	146,603.80	15,198.22	-	4,236.84	402.52	2
		GENERATION ANALYST/SPECIALIST, SR/EXP/PRN	146,666.30	12,673.95	-	3,820.61	-	
		T ASSISTANT/ANALYST/SPECIALIST/SR/EXP/PRN	128,129.00	11,069.13	-	1,500.00	_	
		GENERATION INSTRUCTOR/TRAINER/TECHNICIAN/SR/EXP/PRN	124,055.56	-	-	58,887.91	2,413.03	3
		ELECTRIC OPERATIONS ENGINEER/ASSOC/SR/EXP/PRN	127,518.67	-	-	20,938.13	1,384.96	6
		SHARED SERVICES ANALYST/SPECIALIST, SR/EXP/PRN	62,839.21	9,381.39	_	11,250.39	1,564.80	
		ELECTRIC OPERATIONS SR. MGR/MANAGER/SUPERVISOR	147,328.00	15,308.38	_	87,774.19	2,771.38	
		GENERATION ANALYST/SPECIALIST, SR/EXP/PRN	161,445.90	13,912.15	_	48.273.92		
		T DIRECTOR/SR. DIRECTOR/CHIEF	63,037.81	30,838.77	11,507.81	20,268.91	211.12	2
		ELECTRIC OPERATIONS ANALYST/SPECIALIST, SR/EXP/PRN	168,792.00	14,849.21	-	25,568.34	2,471.57	
		ELECTRIC OPERATIONS ANALTS I/SPECIALIST, SR/EAP/PRIN ELECTRIC OPERATIONS CREW FOREMAN/LEADER	127,637.06	14,649.21	-	57,192.38	2,471.57	
		ELECTRIC OPERATIONS CREW FOREMAN/LEADER ELECTRIC OPERATIONS ENGINEER/ASSOC/SR/EXP/PRN	133,570.89		-	15,000.00	36.31	
					-		1 500 40	0
		IT ASSISTANT/ANALYST/SPECIALIST/SR/EXP/PRN	118,614.55	11,715.21	-	20,492.36	1,577.40	
		ELECTRIC OPERATIONS ANALYST/SPECIALIST, SR/EXP/PRN	168,792.00	14,686.92	-	14,784.05	8,613.22	2
		GENERATION INSTRUCTOR/SR/EXP/PRN	72,135.84	44.000.57	-	27,120.00	607.96	_
		GENERATION ANALYST/SPECIALIST, SR/EXP/PRN FINANCE AND RISK DIRECTOR/SR. DIRECTOR/CHIEF	173,318.00 217,580.84	14,983.65 79,524.22	25,497.16	5,328.50	3,054.80	

AME	INITIALS OCCUPATION	BASE COMPENSATION PAYMENTS (1)	INCENTIVE PAYMENTS (2)	LONG TERM INCENTIVE PROGRAM PAYMENTS (3)	OTHER PAYMENTS (4)	EXPENSE REIMBURSEMENTS (5)	NO
	HUMAN RESOURCES SR. MGR/MANAGER/SUPERVISOR	144,509.34	18,629.46	3,617.82	7,800.00	182.88	3
	SHARED SERVICES PLANNER/SR/EXP/PRN	146,172.00	12,648.46	-	1,493.80	7,569.07	7
	ELECTRIC OPERATIONS LINEMAN/TROUBLEMAN	122,803.64		-	118,753.69	-	
	ELECTRIC OPERATIONS LEAD TECHNICIAN/OPERATOR	79,822.28		-	4,965.90	-	
	ELECTRIC OPERATIONS LINEMAN/TROUBLEMAN	123,949.71		-	77,271.41	-	
	GAS OPERATIONS SR. MGR/MANAGER/SUPERVISOR	140,832.00	14,599.86	-	80,834.88	7,824.78	3
	ELECTRIC OPERATIONS LINEMAN/TROUBLEMAN	115,067.40	-	-	94,325.87	1,325.89)
	POWER GENERATION SR. MGR/MANAGER/SUPERVISOR	130,290.00	13,439.69	-	11,672.75	4,248.31	
	GENERATION ANALYST/SPECIALIST, SR/EXP/PRN	34,517.88	-	-	34,108.28	-	
	ELECTRIC OPERATIONS PROGRAM/PROJECT MGR/SR/EXP/PRN	150,804.00	13,701.73	-	7,819.40	2,140.77	7
	GENERATION OPERATOR/PLANNER/SR	126,062.70	-	-	140,646.46	-	
	CUSTOMER CARE AND CRE ANALYST/SPECIALIST, SR/EXP/PRN	164,611.00	21,331.25	5,050.62	8,250.00	4,768.15	5
	TT ASSISTANT/ANALYST/SPECIALIST/SR/EXP/PRN	145,654.20	12,930.01	-	3,389.00	850.85	5
	ELECTRIC OPERATIONS ANALYST/SPECIALIST, SR/EXP/PRN	120,403.20	15,725.92	-	48,386.39	1,602.06	5
	GENERATION ANALYST/SPECIALIST, SR/EXP/PRN	16,083.60	-	-	16,913.91	_	
	GAS OPERATIONS SR. MGR/MANAGER/SUPERVISOR	140,401.20	14,555.21	-	37,683.15	_	
	GAS OPERATIONS LEADER/FOREMAN	114,263.49		_	51,383.62	-	
	ELECTRIC OPERATIONS SR. MGR/MANAGER/SUPERVISOR	141,160.58	15,426.22	_	44,168.09	930.81	
	FINANCE AND RISK SR. MGR/MANAGER/SUPERVISOR	176,961.30	22,907.77	5,408.82	3,000.00	984.21	
	GAS/ELECTRIC OPERATIONS SPECIALIST/SR/EXP/PRN	122,190.89	22,701.11	-	35,496.92	,01.21	
	CUSTOMER CARE AND CRE ANALYST/SPECIALIST, SR/EXP/PRN	27,445.61		-	8,757.62		
	GAS OPERATIONS SR. MGR/MANAGER/SUPERVISOR	134,849.16	13,979.63		12,243.16	8.088.84	ı
	ELECTRIC OPERATIONS ENGINEER/ASSOC/SR/EXP/PRN	55,806.00	13,575.03	-	19,145.63	0,000.04	
	STRATEGY & POLICY SR. MGR/MANAGER/SUPERVISOR	96,841.78	17,702.19	1,450.71	2,916.75		
	SHARED SERVICES ANALYST/SPECIALIST, SR/EXP/PRN	158,558.97	20,612.93	1,430.71	1,000.00	12,188.21	
	ELECTRIC OPERATIONS LEAD TECHNICIAN/OPERATOR	137,550.71	20,012.73	_	104,272.57	11,551.92	
	T ASSISTANT/ANALYST/SPECIALIST/SR/EXP/PRN	96,281.54	9,549.24	-	76,092.58	11,551.92	-
	STRATEGY & POLICY ASST/TRADER/POLICY ANALYST/SPECIALIST, S		20,670.21	-	5,541.20	-	
	ELECTRIC OPERATIONS COORDINATOR/SR/EXP/PRN	139,309.80 130,485.08	20,670.21	-	119,171.09	-	
	ELECTRIC OPERATIONS COORDINATORS SEAP/PRIN ELECTRIC OPERATIONS LINEMAN/TROUBLEMAN	121,392.05	-	-	98,482.70	-	
			-	-		2017.20	
	ELECTRIC OPERATIONS OPERATOR/DISPATCHER/OPERATOR/SR/EXP/			-	42,637.38	2,017.26	
	GAS/ELECTRIC OPERATIONS SPECIALIST/SR/EXP/PRN	97,220.69	20.005.20	-	19,864.73	1,299.14	
	SHARED SERVICES SR. MGR/MANAGER/SUPERVISOR	161,120.80	20,865.29	-	-	3,820.44	
	STRATEGY & POLICY DIRECTOR/SR. DIRECTOR/CHIEF	232,523.68	98,217.07	15,954.26	6,860.00	2,657.89	,
	GENERATION SR. MGR/MANAGER/SUPERVISOR	184,458.10	19,120.50	-	55,758.76		
	ELECTRIC OPERATIONS ANALYST/SPECIALIST, SR/EXP/PRN	133,280.00	11,517.19	-	550.00	4,648.76	
	GAS OPERATIONS SR. MGR/MANAGER/SUPERVISOR	158,080.96	16,334.46	-	5,050.00	1,636.49	
	SHARED SERVICES SR. MGR/MANAGER/SUPERVISOR	149,624.48	14,622.26	-	144.10	1,645.75	5
	ELECTRIC OPERATIONS LINEMAN/TROUBLEMAN	122,000.29	-	-	97,910.92	-	
	IT ASSISTANT/ANALYST/SPECIALIST/SR/EXP/PRN	158,444.34	13,682.33	-	1,000.00	-	
	GAS OPERATIONS ANALYST/SPECIALIST, SR/EXP/PRN	165,116.80	14,354.33	-	12,246.82	4,921.13	
	SAFETY, HEALTH, ECAP & DOT SR. MGR/MANAGER/SUPERVISOR	155,873.13	20,384.02	-	2,000.00	1,470.33	3
	GENERATION TECHNICIAN/SR/EXP/PRN	124,959.72	-	-	57,881.71	-	
	STRATEGY & POLICY SR. MGR/MANAGER/SUPERVISOR	167,125.56	21,351.62	-	12,800.00	3,430.97	
	POWER GENERATION ANALYST/SPECIALIST, SR/EXP/PRN	40,194.00	-	-	3,478.05	1,203.85	
	CUSTOMER CARE AND CRE ANALYST/SPECIALIST, SR/EXP/PRN	121,593.08	10,348.15	-	6,419.00	3,734.13	3
	GENERATION LEAD/FOREMAN	130,048.72		-	125,152.25		
	GENERATION OPERATOR/PLANNER/SR	124,243.28		-	139,077.72		
	SAFETY, HEALTH, ECAP & DOT DIRECTOR/SR. DIRECTOR/CHIEF	136,959.23	78,981.71	24,897.40	50,514.51	4,426.59)
	ELECTRIC OPERATIONS SR. MGR/MANAGER/SUPERVISOR	183,089.86	23,725.85	-	-	-	
	ELECTRIC OPERATIONS INSPECTOR/OPERATOR	121,664.83		-	108,246.93		
	POWER GENERATION TECHNICIAN/SR/EXP/PRN	87,444.80	-	-	35,150.73	-	
	GAS/ELECTRIC OPERATIONS SPECIALIST/SR/EXP/PRN	115,796.73	-	-	15,632.87	2,798.12	2
	GAS OPERATIONS SR. MGR/MANAGER/SUPERVISOR	184,709.16	24,312.40	-	1,500.00	8,079.07	7
	HUMAN RESOURCES ANALYST/SPECIALIST, SR/EXP/PRN	127,978.54	11,061.16	-	8,167.09	1,906.67	
	ELECTRIC OPERATIONS SR. MGR/MANAGER/SUPERVISOR	159,223.30	16,506.47	-	108,919.28	2,397.23	
	GAS OPERATIONS DIRECTOR/SR. DIRECTOR/CHIEF	152,433.70	21,748.20	-	18,353.60	10,690.79	
	GAS OPERATIONS ANALYST/SPECIALIST, SR/EXP/PRN	155,499.64	20,860.69	2,572.92	16,679.15	59,229.52	
	GENERATIONS ANALYSTSTECTALIST, SNEAPTEN GENERATION SR. MGR/MANAGER/SUPERVISOR	206,622.00	26,818.90	2,372.72	30,209.28	2,924.69	
	T ASSISTANT/ANALYST/SPECIALIST/SR/EXP/PRN	96,095.14	15,391.11	-	1,289.70	1,340.17	
	ETHICS & COMPLIANCE ASSISTANT/ANALYST/SPECIALIST, SR/EXP/PR		10,167.58	-	9,250.90	1,340.17	
	· · · · · · · · · · · · · · · · · · ·	111,008.78 212,293.34	10,167.58 27,488.62	10,196.46	9,250.90 8,343.12	1,749.84	
	HUMAN RESOURCES SR. MGR/MANAGER/SUPERVISOR						

AST NAME	INITIALS	OCCUPATION	BASE COMPENSATION PAYMENTS (1)	INCENTIVE PAYMENTS (2)	LONG TERM INCENTIVE PROGRAM PAYMENTS (3)	OTHER PAYMENTS (4)	EXPENSE REIMBURSEMENTS (5)	NOTES
	ELECTRIC C	PERATIONS SR. MGR/MANAGER/SUPERVISOR	130,887.98	13,634.52	-	31,360.60	2,488.10	
	ELECTRIC C	PERATIONS SR. MGR/MANAGER/SUPERVISOR	1,866.99		-	10,028.20	-	
	ELECTRIC C	PERATIONS ANALYST/SPECIALIST, SR/EXP/PRN	130,243.04	11,281.42	-		1,311.52	
		PERATIONS LINEMAN/TROUBLEMAN	122,050.44	-	-	95,971.16	-	
		PERATIONS SR. MGR/MANAGER/SUPERVISOR	154,196.50	15,968.69	-	19,385.32	2,831.18	
		TRATOR/SPECIALIST/SR/EXP/PRN	123,890.66	12,047.28	-	8,101.89	1,544.39	
		ERATION SR. MGR/MANAGER/SUPERVISOR	135,670.46	16,793.38	-	17,373.15	12,641.66	
		CARE AND CRE SR. PROGRAM/PROJECT MGR/MGR/SUPERVISOR	112,123.24	11,470.00	-	1,439.00	5,138.64	
		PERATIONS LINEMAN/TROUBLEMAN	107,445.67	-	-	72,978.22	586.74	
		ERATION ANALYST/SPECIALIST, SR/EXP/PRN	138,571.30	11,973.80	-	1,000.00	141.82	
		N OPERATOR/PLANNER/SR	119,148.42		-	53,670.25	-	
		ERATION ANALYST/SPECIALIST, SR/EXP/PRN	152,396.00	13,157.49	-	6,910.00	10,377.80	
		TIONS ANALYST/SPECIALIST, SR/EXP/PRN	57,779.33	5,059.69	-	5,981.04	-	
		PERATIONS SR. MGR/MANAGER/SUPERVISOR	176,546.96	22,874.97	-	1,400.00	11,674.99	
		AIN/MATERIALS ANALYST/SPECIALIST, SR/EXP/PRN	130,394.47	12,759.54	-	12,860.05	-	
	ELECTRIC C	PERATIONS CREW FOREMAN/LEADER	140,176.89	-	-	79,775.43	-	
	ELECTRIC C	PERATIONS CREW FOREMAN/LEADER	40,807.66	-	-	89,048.29	-	
	ELECTRIC C	PERATIONS SR. MGR/MANAGER/SUPERVISOR	133,145.84	13,788.66	-	113,818.02	7,392.73	
	ELECTRIC C	PERATIONS LINEMAN/TROUBLEMAN	121,870.85	-	-	129,510.74	-	
	GENERAL C	OUNSEL SENIOR COUNSEL	176,175.17	64,628.88	14,443.91	1,000.00	538.13	
	IT ASSISTAL	T/ANALYST/SPECIALIST/SR/EXP/PRN	176,642.86	22,884.36	909.67	1,000.00	1,213.84	
	ELECTRIC C	PERATIONS LINEMAN/TROUBLEMAN	124,453.33		-	132,957.47	-	
	GAS OPERA	ΓΙΟΝS SR. MGR/MANAGER/SUPERVISOR	136,031.80	15,448.32	-	2,200.91	14,030.64	
	POWER GEN	ERATION TECHNICIAN/OPERATOR/ENGINEER	123,397.16	-	-	70,520.93	-	
	POWER GEN	ERATION SR. MGR/MANAGER/SUPERVISOR	144,085.88	14,940.37	-		707.42	
	ELECTRIC C	PERATIONS LINEMAN/TROUBLEMAN	115,447.80	-	-	124,920.73	-	
	ELECTRIC C	PERATIONS CREW FOREMAN/LEADER	122,594.43	-	_	91,131.35	-	
		N INSTRUCTOR/SR/EXP/PRN	185,759.84	16,047.89	_	33,589.90	-	
	GAS OPERA	TIONS LEADER/FOREMAN	14,617.90		_	9,319.12	-	
		PERATIONS SR. MGR/MANAGER/SUPERVISOR	26,687.34	16,626.88	_	88,551.57	-	
	IT ASSISTAN	T/ANALYST/SPECIALIST/SR/EXP/PRN	163,554.18	14,129.53	_		397.05	
		PERATIONS SR. MGR/MANAGER/SUPERVISOR	152,798.87	17,527.88	_	9,620.00	1,994.84	
	ELECTRIC C	PERATIONS LINEMAN/TROUBLEMAN	125,149.91		_	144,239.91	147.53	
		T/ANALYST/SPECIALIST/SR/EXP/PRN	142,506.02	11.887.42	-	4,200.00	1,006.43	
	ELECTRIC C	PERATIONS SR. MGR/MANAGER/SUPERVISOR	120,226.98	3,115.13	-	83,676.74	-	
		PERATIONS JOURNEYMAN/TECHNICIAN/SR/EXP/PRN	126,521.75	-	-	63,853.44	_	
		CARE AND CRE ANALYST/SPECIALIST, SR/EXP/PRN	76,131.70	6,568.52	-	3,750.00	540.00	
		ΠONS/FINANCE AND RISK ENGINEER/SR/EXP/PRN	135,363.20	11,565.79	_	883.56	3,285.83	
		PERATIONS SR. MGR/MANAGER/SUPERVISOR	141,217.22	14,389.29	_	76,504.28	63.80	
		N SR. MGR/MANAGER/SUPERVISOR	148,987.46	15,442.89		67,305.06	2,961.26	
		PERATIONS ENGINEER/ASSOC/SR/EXP/PRN	128,959.16	13,112.09		187,349.71	2,501.20	
		ALTH, ECAP & DOT ASSISTANT/ANALYST/SPECIALIST, SR/EXP/PRN	117,142.44	17,378.22		26,234.01	4,270.54	
		TIONS LEADER/CREW/FOREMAN	102,942.84	17,576.22	_	24,520.83	4,270.54	
		MANAGER/SUPERVISOR	161,150.70	20,883.40	-	24,320.63	1,579.04	
		PERATIONS ESTIMATOR/SR/EXP/PRN	116,150.26	20,003.40		22,757.69	64.48	
		PERATIONS ANALYST/SPECIALIST, SR/EXP/PRN	161,254.34	20,879.88	-	4,184.32	04.46	
		TIONS ESTIMATOR/SR/EXP/PRN	116,232.83	20,679.66	-	93,917.61	2,491.12	
		N INSTRUCTOR/TRAINER/TECHNICIAN/SR/EXP/PRN	124,974.02		-	94,242.45	153.17	
		N INSTRUCTOR/TRAINER/TECHNICIAN/SR/EXP/PRN	120,082.01	•	-	150,975.44	4,240.78	
		N INSTRUCTOR/TRAINER/TECHNICIAN/SR/EAP/PRIN RVICES LAND AGENT/CONSULTANT/SENIOR/EXPERT/PRINCIPAL	129,833.31	11,371.26	-	12,896.61	4,240.78 8,132.75	
		PERATIONS CREW FOREMAN/LEADER	134,022.41	11,3/1.26	-	31,655.56	8,132.73	
		N ANALYST/SPECIALIST, SR/EXP/PRN	160,130.00	13,837.62	-	979.70	1,100.79	
				15,857.62	-	125,930.19	1,100.79	
		PERATIONS LINEMAN/TROUBLEMAN	105,161.28	-	-		45.00	
		CARE AND CRE ANALYST/SPECIALIST, SR/EXP/PRN	9,946.92	•	-	7,120.47	45.00	
		TIONS ANALYST/SPECIALIST, SR/EXP/PRN	118,513.86	12.001.12	-	57,262.00	•	
		AIN/MATERIALS ANALYST/SPECIALIST, SR/EXP/PRN	146,671.34	12,691.43	-	-		
		PERATIONS ENGINEER/ASSOC/SR/EXP/PRN	128,265.02	40.000	-	39,044.35	599.73	
		T/ANALYST/SPECIALIST/SR/EXP/PRN	145,669.31	12,722.65	-	1,434.87	-	
		PERATIONS ANALYST/SPECIALIST, SR/EXP/PRN	139,745.34	12,072.67	-		-	
			173,216.00	14,971.88		5,863.62	377.70	
		RVICES ANALYST/SPECIALIST, SR/EXP/PRN						
	ELECTRIC C	PERATIONS SR. MGR/MANAGER/SUPERVISOR	129,325.20	11,922.16	-	3,106.60	6,169.43	
	ELECTRIC O GENERATIO				-			

ST NAME	INITIALS	OCCUPATION	BASE COMPENSATION PAYMENTS (1)	INCENTIVE PAYMENTS (2)	LONG TERM INCENTIVE PROGRAM PAYMENTS (3)	OTHER PAYMENTS (4)	EXPENSE REIMBURSEMENTS (5)	NOTES
		CUSTOMER CARE AND CRE ANALYST/SPECIALIST, SR/EXP/PRN	82,102.48	8,682.96	-	11,681.68	1,751.85	5
		IT DIRECTOR/SR. DIRECTOR/CHIEF	201,999.96	76,424.40	4,334.22	7,500.00	5,887.82	
		CUSTOMER CARE AND CRE SR. PROGRAM/PROJECT MGR/MGR/SUPERVISOR	137,727.86	14,281.87	-	4,297.20	1,480.59	
		GAS OPERATIONS ANALYST/SPECIALIST, SR/EXP/PRN	149,726.00	13,356.74	-	11,992.21	5,155.54	
		ELECTRIC OPERATIONS SR. MGR/MANAGER/SUPERVISOR	152,138.80	19,715.04	-	3,225.00	1,037.14	4
		ELECTRIC OPERATIONS LINEMAN/TROUBLEMAN	132,962.81		-	68,569.32	-	
		GENERAL COUNSEL SR. MGR/MANAGER/SUPERVISOR	146,645.36	20,037.39	-	5,000.00	-	
		GAS OPERATIONS ENGINEER/ASSOC/SR/EXP/PRN	115,992.67	•	-	54,498.09	-	
		ELECTRIC OPERATIONS LINEMAN/TROUBLEMAN	137,747.66	15 020 00	-	140,810.25	956.48	
		ELECTRIC OPERATIONS ANALYST/SPECIALIST, SR/EXP/PRN	173,796.00	15,038.80	-	6,659.58	2,002.51	
		STRATEGY & POLICY ASST./TRADER/POLICY ANALYST/SPECIALIST, SR/EXP/PRN	127,226.98	10,907.51	-	20,136.18	5,335.83	
		GAS OPERATIONS ANALYST/SPECIALIST, SR/EXP/PRN	125,153.81	10,742.69	-	6,422.72	17,513.84	
		ELECTRIC OPERATIONS ANALYST/SPECIALIST, SR/EXP/PRN	142,854.40	12,296.57	-	1,379.08	4,100.82	
		HUMAN RESOURCES ANALYST/SPECIALIST, SR/EXP/PRN	122,459.84	10,095.37	-	-	2,504.25	
		GENERAL COUNSEL COUNSEL	173,054.35	22,031.62	-	47,000.00	1,379.02	
		ELECTRIC OPERATIONS SR. MGR/MANAGER/SUPERVISOR	145,336.10	15,066.80	-	58,967.26	2,233.15	
		IT SR. MGR/MANAGER/SUPERVISOR	150,977.04	15,659.94	-	800.00	159.65	
		ELECTRIC OPERATIONS LINEMAN/TROUBLEMAN	113,185.54	-	-	110,096.96	2,171.75	
		GAS OPERATIONS ANALYST/SPECIALIST, SR/EXP/PRN	156,633.46	13,352.44	-	-	489.61	
		ELECTRIC OPERATIONS ASSISTANT/ANALYST/SR/EXP/PRN	131,312.02	12,815.41	-	22,255.09	2.89	
		ELECTRIC OPERATIONS ANALYST/SPECIALIST, SR/EXP/PRN	142,782.00	12,766.95	-	5,618.67	5,993.32	2
		IT CREW FOREMAN/LEADER/CREW/FOREMAN	132,525.04	-	-	31,237.22		
		GENERATION ENGINEER/SR/EXP/PRN	127,175.00	10,975.26	-	41,802.13	4,637.42	
		GAS OPERATIONS SR. MGR/MANAGER/SUPERVISOR	144,130.62	14,996.42	-	42,389.43	31.73	
		ELECTRIC OPERATIONS LINEMAN/TROUBLEMAN	117,045.65	-	-	116,511.21	226.20	0
		GENERATION SR. MGR/MANAGER/SUPERVISOR	61,178.48	15,181.90	-	68,749.98	-	
		GAS/ELECTRIC OPERATIONS SPECIALIST/SR/EXP/PRN	126,331.44	-	-	57,845.89	2,189.60	
		IT ASSISTANT/ANALYST/SPECIALIST/SR/EXP/PRN	153,755.54	13,263.84	-	-	249.98	
		CUSTOMER CARE AND CRE ANALYST/SPECIALIST, SR/EXP/PRN	125,502.80	10,983.52	-	1,749.42	711.86	
		STRATEGY & POLICY ASST./TRADER/POLICY ANALYST/SPECIALIST, SR/EXP/PRN	63,388.83	10,028.40	-	101,244.51	1,282.02	
		GAS OPERATIONS ANALYST/SPECIALIST, SR/EXP/PRN	92,931.02	10,008.02	-	-	3,141.83	3
		IT ASSISTANT/ANALYST/SPECIALIST/SR/EXP/PRN	135,556.70	11,707.74	-	2,300.00	-	
		GENERATION SR. MGR/MANAGER/SUPERVISOR	158,189.54	16,400.17	-	80,491.10	-	
		GAS OPERATIONS LEADER/CREW/FOREMAN	136,313.80		-	72,977.05	-	
		ELECTRIC OPERATIONS SR. MGR/MANAGER/SUPERVISOR	177,879.86	23,053.15	3,599.91	3,000.00	3,559.84	
		GAS OPERATIONS ENGINEER/ASSOC/SR/EXP/PRN	123,206.84	-	-	89,508.18	87.00	
		ELECTRIC OPERATIONS ANALYST/SPECIALIST, SR/EXP/PRN	66,544.66	11,713.01	-	59,704.47	1,231.76	
		ELECTRIC OPERATIONS SR. MGR/MANAGER/SUPERVISOR	151,001.61	18,957.57	-	37,473.34	19,553.00	
		ELECTRIC OPERATIONS/HUMAN RESOURCES INSTRUCTOR/SR/EXP/PRN	143,241.55	15,497.68	-	70,088.73	37,619.07	
		ELECTRIC OPERATIONS SR. MGR/MANAGER/SUPERVISOR	180,195.46	23,356.99	-	27,246.94	5,828.48	8
		ELECTRIC OPERATIONS SR. MGR/MANAGER/SUPERVISOR	-		-	-	-	
		SHARED SERVICES ANALYST/SPECIALIST, SR/EXP/PRN	127,683.00	11,002.63	-	6,459.32	5,044.87	7
		ELECTRIC OPERATIONS LINEMAN/TROUBLEMAN	119,793.92	-	-	97,698.32	-	
		ELECTRIC OPERATIONS LINEMAN/TROUBLEMAN	117,256.52	-	-	58,122.89	-	
		ELECTRIC OPERATIONS ENGINEER/ASSOC/SR/EXP/PRN	131,167.74	-	-	4,607.61	199.92	
		SUPPLY CHAIN/MATERIALS SR. MGR/MANAGER/SUPERVISOR	164,405.96	21,304.68	895.50	4,645.00	2,325.54	4
		ELECTRIC OPERATIONS LINEMAN/TROUBLEMAN	107,739.61	-	-	145,527.74	-	
		CUSTOMER CARE AND CRE ANALYST/SPECIALIST, SR/EXP/PRN	153,524.84	13,259.59	-	2,000.00	5,305.57	
		ELECTRIC OPERATIONS LINEMAN/TROUBLEMAN	112,149.10	-	-	79,414.90	748.69	
		GAS/ELECTRIC OPERATIONS SPECIALIST/SR/EXP/PRN	126,765.08	-	-	38,972.51	55.39	
		ELECTRIC OPERATIONS ANALYST/SPECIALIST, SR/EXP/PRN	122,836.37	11,185.29	-	4,811.83	1,928.28	8
		ELECTRIC OPERATIONS ENGINEER/ASSOC/SR/EXP/PRN	133,603.96	-	-	87,089.01		
		GAS OPERATIONS/FINANCE AND RISK ENGINEER/SR/EXP/PRN	124,850.02	11,624.49	-	6,737.49	-	
		T PROGRAM/PROJECT MGR/SR/EXP/PRN	124,611.46	10,758.20	-	-	1,368.58	
		ELECTRIC OPERATIONS SR. MGR/MANAGER/SUPERVISOR	146,940.96	15,664.87	-	50,338.26	2,391.56	
		GENERATION SR. MGR/MANAGER/SUPERVISOR	153,413.76	15,632.62	-	3,732.31	307.72	
		ELECTRIC OPERATIONS ANALYST/SPECIALIST, SR/EXP/PRN	124,031.47	10,546.11	-	36,708.70	549.99	9
		GENERATION SR. MGR/MANAGER/SUPERVISOR	197,867.54	25,634.06	358.20	39,181.12	-	
		HUMAN RESOURCES ANALYST/SPECIALIST, SR/EXP/PRN	131,968.30	11,388.93	-	7,520.00	11,765.63	3
		GENERATION DIRECTOR/SR. DIRECTOR/CHIEF	232,479.80	80,542.15	15,968.07	-	11,759.88	8
		ELECTRIC OPERATIONS COORDINATOR/SR/EXP/PRN	130,583.59	_	_	51,740.57	_	
		ELLE INC OF ERATIONS COORDINATORISK EAT/TRIV						
		GENERATION SR. MGR/MANAGER/SUPERVISOR	199,756.84	25,878.82		7,595.60	2,141.34	4

E	INITIALS	OCCUPATION	BASE COMPENSATION PAYMENTS (1)	INCENTIVE PAYMENTS (2)	LONG TERM INCENTIVE PROGRAM PAYMENTS (3)	OTHER PAYMENTS (4)	EXPENSE REIMBURSEMENTS (5)	NOTES
		FINANCE AND RISK SR. MGR/MANAGER/SUPERVISOR	155,373.34	20,026.30	-	650.00	-	
		SHARED SERVICES ANALYST/SPECIALIST, SR/EXP/PRN	155,004.00	13,412.70	-	68,283.57	1,032.8	8
		ELECTRIC OPERATIONS ESTIMATOR/SR/EXP/PRN	17,481.16		-	172.49	-	
		GAS OPERATIONS ESTIMATOR/SR/EXP/PRN	13,852.48	-	-	8,693.47	-	
		ELECTRIC OPERATIONS SR. MGR/MANAGER/SUPERVISOR	147,807.35	15,512.98	-	74,932.71	1,609.1	6
		GENERATION SR. MGR/MANAGER/SUPERVISOR	165,686.84	17,172.01	-	17,842.38	-	
		GENERATION SR. MGR/MANAGER/SUPERVISOR	127,753.00	11,534.89	-	2,500.00	3,710.8	
		STRATEGY & POLICY SR. MGR/MANAGER/SUPERVISOR	117,386.24	13,787.91	-	21,300.00	6,504.4	7
		ELECTRIC OPERATIONS ESTIMATOR/SR/EXP/PRN	59,618.64	-	-	29,775.33	-	
		ELECTRIC OPERATIONS ANALYST/SPECIALIST, SR/EXP/PRN	184,380.00	16,663.73	-	22,887.70	1,519.3	
		CUSTOMER CARE AND CRE ANALYST/SPECIALIST, SR/EXP/PRN	118,102.86	15,304.46	-	-	2,105.9	
		IT CREW FOREMAN/LEADER/CREW/FOREMAN	72,468.60	25.150.00	4 702 45	290.52	1,087.9	
		GAS OPERATIONS DIRECTOR/SR. DIRECTOR/CHIEF GENERATION ANALYST/SPECIALIST, SR/EXP/PRN	175,585.27	25,169.09 13,277.21	4,723.65	15,781.60 16,903.79	18,752.2	
			138,106.58		2 167 11		7,150.9	2
		STRATEGY & POLICY ASST./TRADER/POLICY ANALYST/SPECIALIST, SR/EXP/PRN ELECTRIC OPERATIONS CREW FOREMAN/LEADER	181,560.00 120,256.24	24,351.46	2,167.11	9,237.32 197,427.48	262.0	0
					-	197,427.48		
		ELECTRIC OPERATIONS SR. MGR/MANAGER/SUPERVISOR	139,429.80	14,458.34	-	20 220 10	1,050.3	8
		GENERATION SR. MGR/MANAGER/SUPER VISOR	178,485.28	18,498.45	-	20,330.10	1.004.0	0
		ELECTRIC OPERATIONS OPERATOR/DISPATCHER/OPERATOR/SR/EXP/PRN	110,748.02	10.050.14	-	112,974.38	1,824.3	
		CUSTOMER CARE AND CRE ANALYST/SPECIALIST, SR/EXP/PRN	155,922.92	19,859.16	2,914.56	13,496.51	2,074.2	
		GENERATION OPERATOR/PLANNER/SR	125,067.04		-	134,612.36	239.2	1
		GENERATION CONTROL TECHNICIAN	12,990.60		-	13,060.30	751.6	0
		ELECTRIC OPERATIONS OPERATOR/DISPATCHER/OPERATOR/SR/EXP/PRN ELECTRIC OPERATIONS SR. MGR/MANAGER/SUPERVISOR	92,191.80 131,515.25	14.617.00	-	12,964.27 76,086.37	751.6 992.5	
		GAS OPERATIONS LEADER/FOREMAN	131,515.25	14,617.09	-	79,502.60	992.3.	3
		POWER GENERATION LEAD/LEADER/CREW/FOREMAN		•	-		-	
			122,482.04	26 122 02		40,183.41		
		CUSTOMER CARE AND CRE SR. PROGRAM/PROJECT MGR/MGR/SUPERVISOR ELECTRIC OPERATIONS LINEMAN/TROUBLEMAN	201,842.86 115,526.95	26,122.02	6,143.13	138,237.21	6,312.6	
		GENERATION SR. MGR/MANAGER/SUPER VISOR	176,441.46	18,272.39	-	46,699.36	2,184.4- 1,190.0	
		GAS OPERATIONS SR. MGR/MANAGER/SUPER VISOR	170,564.00	22,102.68	-	6,340.00	2,303.4	
		POWER GENERATION ANALYST/SPECIALIST, SR/EXP/PRN	139,804.16	17,102.17	-	1,557.70	4,470.1	
		SHARED SERVICES ANALYST/SPECIALIST, SR/EXP/PRN	122,862.90	11,359.69	-	2,637.21	964.5	
		GENERATION SR. MGR/MANAGER/SUPERVISOR	211,879.84	27,478.71	358.20	25,880.00	3,452.2	
		GAS OPERATIONS ANALYST/SPECIALIST, SR/EXP/PRN	14,361.92	27,476.71	338.20	4,429.16	3,432.2	2
		GAS OPERATIONS SR. MGR/MANAGER/SUPERVISOR	134,335.04	13,886.13	-	29,275.91	1,961.2	2
		ELECTRIC OPERATIONS SR. MGR/MANAGER/SUPER VISOR	137,801.54	4,914.98	-	85,045.29	3,732.1	
		ELECTRIC OPERATIONS CREW FOREMAN/LEADER	140,752.35	4,714.70	-	169,839.58	3,732.10	U
		IT CREW FOREMAN/LEADER/CREW/FOREMAN	130,911.04	•	-	43,410.64	616.3	6
		GAS OPERATIONS LEADER/FOREMAN	135,936.12		-	71,299.78	010.3	U
		ELECTRIC OPERATIONS LINEMAN/TROUBLEMAN	138,480.33		_	213,268.88	74.1	6
		GENERATION SR. MGR/MANAGER/SUPERVISOR	181,422.43	18,818.46		23,915.91	7-1.1	0
		SHARED SERVICES SR. MGR/MANAGER/SUPERVISOR	145,582.80	15,092.38		140.67	1,064.1	4
		ELECTRIC OPERATIONS SR. MGR/MANAGER/SUPERVISOR	146,378.92	15,174.91	-	53,298.48	9,915.2	
		FINANCE AND RISK ASSISTANT/ANALYST/SPECIALIST, SR/EXP/PRN	55,660.50	2,796.61	-	300.00	9,913.2	_
		GENERATION LEAD/FOREMAN	131,416.44	2,770.01		171,315.16		
		HUMAN RESOURCES ANALYST/SPECIALIST, SR/EXP/PRN	162,352.54	21,000.67	-	3,600.00	147.7	6
		STRATEGY & POLICY ASST./TRADER/POLICY ANALYST/SPECIALIST, SR/EXP/PRN	141,923.66	12,264.12	_	1,250.00		-
		GAS/ELECTRIC OPERATIONS SPECIALIST/SR/EXP/PRN	48,293.20	12,201.12	_	8,691.14	786.9	4
		CUSTOMER CARE AND CRE ANALYST/SPECIALIST, SR/EXP/PRN	163,235.66	21,158.66	1,481.94	2,767.32	50.9	
		GAS OPERATIONS SR. MGR/MANAGER/SUPERVISOR	170,767.51	24,866.06		-	5,126.8	
		ELECTRIC OPERATIONS LINEMAN/TROUBLEMAN	92,993.09	- 1,000.00	-	121,195.44	-,	
		ELECTRIC OPERATIONS CREW FOREMAN/LEADER	150,552.77		-	45,314.98	_	
		ELECTRIC OPERATIONS ANALYST/SPECIALIST, SR/EXP/PRN	187,812.00	16,251.62	-	400.00	306.2	7
		ELECTRIC OPERATIONS LINEMAN/TROUBLEMAN	122,792.34	-	-	65,016.95	-	
		GAS OPERATIONS LEAD/INSPECTOR	102,610.50		-	48,830.24		
		ELECTRIC OPERATIONS LINEMAN/TROUBLEMAN	117,682.86		-	142,969.51		
		GAS/ELECTRIC OPERATIONS SPECIALIST/SR/EXP/PRN	126,519.52		-	106,491.08		
		ELECTRIC OPERATIONS SR. MGR/MANAGER/SUPERVISOR	148,542.72	15,403.33	-	64,594.56	398.5	0
		ELECTRIC OPERATIONS SR. MGR/MANAGER/SUPERVISOR	155,638.50	16,320.08	-	83,673.96	294.1	
		SHARED SERVICES DIRECTOR/SR. DIRECTOR/CHIEF	186,203.14	63,752.48	8,142.44	5,274.42	6,702.8	
		SAFETY, HEALTH, ECAP & DOT ASSISTANT/ANALYST/SPECIALIST, SR/EXP/PRN	133,208.14	11,507.92	-	-,	-,70210	
		, , , , , , , , , , , , , , , , , , , ,	,200.11	,//-				
		SHARED SERVICES SR. MGR/MANAGER/SUPERVISOR	178,942.14	23,188.37	4,525.11	12,040.32	1,137.5	3

AME INI	ITIALS OCCUPATION	BASE COMPENSATION PAYMENTS (1)	INCENTIVE PAYMENTS (2)	LONG TERM INCENTIVE PROGRAM PAYMENTS (3)	OTHER PAYMENTS (4)	EXPENSE REIMBURSEMENTS (5)	NOTES
	ELECTRIC OPERATIONS ANALYST/SPECIALIST, SR/EXP/PRN	130,914.64	11,312.80	-	11,917.78	1,510.65	5
	GAS OPERATIONS ANALYST/SPECIALIST, SR/EXP/PRN	88,773.76	9,474.76	-	11,680.25	-	
	GAS OPERATIONS ANALYST/SPECIALIST, SR/EXP/PRN	161,924.42	13,833.37	-	7,847.91	9,528.88	
	SHARED SERVICES SR. MGR/MANAGER/SUPERVISOR	92,776.98	22,184.87	5,098.23	9,930.77	554.52	2
	ELECTRIC OPERATIONS CREW FOREMAN/LEADER	132,965.20		-	104,527.70	-	
	GAS OPERATIONS ANALYST/SPECIALIST, SR/EXP/PRN	138,882.04	11,991.78	-	403.20	228.24	
	GENERATION PROCEDUE WRITER/PLANNER/SR/EXP/PRN	132,481.48	-	-	90,448.01	1,546.00)
	ELECTRIC OPERATIONS LINEMAN/TROUBLEMAN	119,973.60		-	90,441.59	-	
	ELECTRIC OPERATIONS ANALYST/SPECIALIST, SR/EXP/PRN	168,756.00	14,602.68	-	1,331.30	592.64	
	ELECTRIC OPERATIONS SR. MGR/MANAGER/SUPERVISOR	133,391.24	13,398.16	-	3,699.47	975.56	
	ELECTRIC OPERATIONS LINEMAN/TROUBLEMAN	122,960.63	-	-	108,456.63	181.74	
	HUMAN RESOURCES ANALYST/SPECIALIST, SR/EXP/PRN	68,646.64	7,145.18	-	7,266.50	224.51	
	GENERATION PROCEDUE WRITER/PLANNER/SR/EXP/PRN	149,642.64		-	49,154.42	-	
	ELECTRIC OPERATIONS LINEMAN/TROUBLEMAN	124,146.72		-	138,459.09	-	
	GAS OPERATIONS SR. MGR/MANAGER/SUPERVISOR	55,926.76	6,610.30	-	270.24	1,018.47	7
	GAS OPERATIONS SR. MGR/MANAGER/SUPERVISOR	124,500.00	12,772.01	-	3,010.42	3,797.17	7
	HUMAN RESOURCES SR. MGR/MANAGER/SUPERVISOR	148,724.00	18,599.99	-	3,000.00	769.78	3
	ELECTRIC OPERATIONS LINEMAN/TROUBLEMAN	116,440.97	-	-	122,967.14	-	
	POWER GENERATION SR. MGR/MANAGER/SUPERVISOR	169,674.89	19,241.89	-	6,750.00	8,018.65	5
	T ASSISTANT/ANALYST/SPECIALIST/SR/EXP/PRN	157,170.16	13,574.44	-			
	SHARED SERVICES ANALYST/SPECIALIST, SR/EXP/PRN	169,801.70	22,003.89	-	2,368.92	5,169.59)
	IT ADMINISTRATOR/SPECIALIST/SR/EXP/PRN	138,023.84	13,094.63	-	16,533.10	-	
	ELECTRIC OPERATIONS JOURNEYMAN/TECHNICIAN/SR/EXP/PRN	134,395.36	-	-	52,239.85	-	
	GAS OPERATIONS SR. MGR/MANAGER/SUPERVISOR	135,277.68	14,771.81	-	1,000.00	235.36	5
	GAS OPERATIONS ANALYST/SPECIALIST, SR/EXP/PRN	126,636.14	10,937.27	-	1,352.14	-	
	CUSTOMER CARE AND CRE SR. MGR./MGR/SUPV/DIR/SR. DIR/CHIEF	195,770.00	31,373.84	14,139.72	12,193.79	6,304.11	
	ELECTRIC OPERATIONS SR. MGR/MANAGER/SUPERVISOR	146,704.54	16,888.98	· -	93,439.67	44,264.80	
	SHARED SERVICES PLANNER/SURVEYOR/SENIOR/PRINCIPAL	145,746.00	12,599.31	_	5,251.91	895.31	
	ELECTRIC OPERATIONS CREW FOREMAN/LEADER	130,010.04	-	-	126,117.11	371.20	
	IT ASSISTANT/ANALYST/SPECIALIST/SR/EXP/PRN	103,589.24	8,361.82	_	-	-	
	ELECTRIC OPERATIONS ANALYST/SPECIALIST, SR/EXP/PRN	177,216.00	15,500.62	_	14,972.98	4,931.70)
	ELECTRIC OPERATIONS LINEMAN/TROUBLEMAN	117,488.82	-	_	155,114.44	342.40	
	FINANCE AND RISK ASSISTANT/ANALYST/SPECIALIST, SR/EXP/PRN	136,577.16	17,727.28	_	2,600.00		
	GAS OPERATIONS ANALYST/SPECIALIST, SR/EXP/PRN	135,164.18	12,825.57	_	5,599.89	154.64	ı
	ELECTRIC OPERATIONS ANALYST/SPECIALIST, SR/EXP/PRN	132,279.26	11,359.36		2,260.62	85.05	
	OFFICE OF PRESIDENT & CEO DIRECTOR/SR. DIRECTOR/CHIEF	214,640.74	77,935.93	1,560.00	61,188.00	12,709.03	
	IT ASSISTANT/ANALYST/SPECIALIST/SR/EXP/PRN	127,875.16	11,047.19	1,500.00	3,374.50	2,336.78	
	STRATEGY & POLICY ASST/TRADER/POLICY ANALYST/SPECIALIST, SR/EXP/PRN	151,771.80	13,108.20		328.60	136.99	
	ELECTRIC OPERATIONS LINEMAN/TROUBLEMAN	100,285.88	13,108.20		235,795.95	130.99	,
	GENERATION ANALYST/SPECIALIST, SR/EXP/PRN	160,253.84	13,843.69	_	2,232.30	288.95	:
	ELECTRIC OPERATIONS ANALYST/SPECIALIST, SR/EXP/PRN	187,812.00		-	5,328.01	1.290.77	
			16,251.62	-		,	
	SHARED SERVICES ANALYST/SPECIALIST, SR/EXP/PRN	131,138.72	10,876.62	-	8,807.37	9,387.29	
	SHARED SERVICES ANALYST/SPECIALIST, SR/EXP/PRN	40,706.15	4,390.72	-	9,047.14	1,310.47	
	GAS OPERATIONS ANALYST/SPECIALIST, SR/EXP/PRN	144,910.54	12,516.27	-	1,422.75	20,646.59	,
	GENERATION SR. MGR/MANAGER/SUPERVISOR	174,898.64	18,131.98	-	33,496.42	-	
	ELECTRIC OPERATIONS LINEMAN/TROUBLEMAN	117,561.42		-	116,998.33	-	
	ELECTRIC OPERATIONS ESTIMATOR/SR/EXP/PRN	119,403.20	-	-	26,786.30	-	
	ELECTRIC OPERATIONS LINEMAN/TROUBLEMAN	112,717.27			135,433.97		
	ELECTRIC OPERATIONS DIRECTOR/SR. DIRECTOR/CHIEF	176,626.06	22,663.90	8,924.85	17,281.20	2,700.72	
	GAS OPERATIONS ENGINEER/ASSOC/SR/EXP/PRN	122,645.60	-	-	27,060.47	81.63	
	ELECTRIC OPERATIONS SR. MGR/MANAGER/SUPERVISOR	135,595.57	1,563.70	-	58,011.79	533.60	
	CUSTOMER CARE AND CRE SR. PROGRAM/PROJECT MGR/MGR/SUPERVISOR	170,198.86	22,055.37	1,107.36	3,300.00	5,484.67	
	ELECTRIC OPERATIONS ANALYST/SPECIALIST, SR/EXP/PRN	142,752.00	12,352.51	-	14,586.84	215.57	
	GAS OPERATIONS ANALYST/SPECIALIST, SR/EXP/PRN	127,794.66	11,040.25	-	30,133.80	18,122.52	
	GAS OPERATIONS ANALYST/SPECIALIST, SR/EXP/PRN	174,279.66	22,581.79	1,856.52	1,500.00	11,290.13	3
	GAS/ELECTRIC OPERATIONS SPECIALIST/SR/EXP/PRN	121,307.37	-	-	46,711.62	-	
	ELECTRIC OPERATIONS LINEMAN/TROUBLEMAN	127,567.16		-	105,771.07	285.36	5
	POWER GENERATION LEAD/LEADER/CREW/FOREMAN	128,552.50		-	47,470.44	122.38	3
	GAS OPERATIONS ANALYST/SPECIALIST, SR/EXP/PRN	135,041.40	12,419.41	-	10,909.22	16,161.18	3
	GENERATION SR. MGR/MANAGER/SUPERVISOR	168,948.96	17,512.40	-	11,458.68	_	
	T DIRECTOR/SR. DIRECTOR/CHIEF	210,909.77	40,336.15	10,947.99	52,000.00	6,951.70)
	CUSTOMER CARE AND CRE ANALYST/SPECIALIST, SR/EXP/PRN	130,803.02	11,196.89	-	4,232.57	9,263.98	
	ELECTRIC OPERATIONS LINEMAN/TROUBLEMAN	120,893.78	,		67,731.66	397.96	

NAME	INITIALS	OCCUPATION	BASE COMPENSATION PAYMENTS (1)	INCENTIVE PAYMENTS (2)	LONG TERM INCENTIVE PROGRAM PAYMENTS (3)	OTHER PAYMENTS (4)	EXPENSE REIMBURSEMENTS (5)	NOTES
		GAS OPERATIONS ANALYST/SPECIALIST, SR/EXP/PRN	138,327.20	11,950.80	-	6,560.16	-	
		CUSTOMER CARE AND CRE ANALYST/SPECIALIST, SR/EXP/PRN	151,051.31	19,627.62	2,668.59	13,025.00	-	
		GENERATION ANALYST/SPECIALIST, SR/EXP/PRN	126,847.65	10,907.45	-	8,743.65	-	
		ELECTRIC OPERATIONS DIRECTOR/SR. DIRECTOR/CHIEF	191,897.43	24,711.56	7,656.30	8,000.00	17,974.29	
		ELECTRIC OPERATIONS LINEMAN/TROUBLEMAN	121,937.15	-	-	106,585.51	24.59	
		ELECTRIC OPERATIONS LINEMAN/TROUBLEMAN	117,918.09		-	199,568.05	86.79	
		SUPPLY CHAIN/MATERIALS SR. MGR/MANAGER/SUPERVISOR	140,367.36	18,545.90	-	-	1,134.00	
		GENERATION TECHNICIAN/SR/EXP/PRN	119,910.90		-	111,395.84		
		SHARED SERVICES ANALYST/SPECIALIST, SR/EXP/PRN	141,580.00	12,220.06	-	3,708.91	3,472.97	
		CUSTOMER CARE AND CRE SR. PROGRAM/PROJECT MGR/MGR/SUPERVISOR	-	-	3,710.15	-	-	
		IT ASSISTANT/ANALYST/SPECIALIST/SR/EXP/PRN	164,426.30	21,310.14	-	100.00	5,123.04	
		T ASSISTANT/ANALYST/SPECIALIST/SR/EXP/PRN	165,389.20	21,432.10	3,792.33	-	6,079.11	
		GENERATION SR. MGR/MANAGER/SUPERVISOR	157,893.84	16,368.65	-	93,418.84	-	
		IT CREW FOREMAN/LEADER/CREW/FOREMAN	122,550.20		-	55,442.00	-	
		HUMAN RESOURCES SR. MGR/MANAGER/SUPERVISOR	154,393.55	19,895.50	716.40	2,400.00	-	
		GAS/ELECTRIC OPERATIONS SPECIALIST/SR/EXP/PRN	128,550.62		-	49,212.55	-	
		ELECTRIC OPERATIONS LINEMAN/TROUBLEMAN	118,636.29	•	-	107,689.76	276.08	
		ELECTRIC OPERATIONS ANALYST/SPECIALIST, SR/EXP/PRN	147,419.12	-	-	5,691.20	4,247.46	
		IT ASSISTANT/ANALYST/SPECIALIST/SR/EXP/PRN	73,515.66	8,676.30	-	19,064.49	5,354.01	
		ELECTRIC OPERATIONS ENGINEER/ASSOC/SR/EXP/PRN	131,485.89		-	107,429.60		
		GENERATION INSTRUCTOR/SR/EXP/PRN	169,938.49	14,788.78	-	26,835.65		
		GAS OPERATIONS SR. MGR/MANAGER/SUPERVISOR	190,760.50	24,719.87	-	3,225.60	608.37	
		CUSTOMER CARE AND CRE ANALYST/SPECIALIST, SR/EXP/PRN	89,176.54	10,839.78	-	10,391.70	225.00	
		ELECTRIC OPERATIONS LINEMAN/TROUBLEMAN	102,523.56		-	155,583.08	-	
		STRATEGY & POLICY ASST./TRADER/POLICY ANALYST/SPECIALIST, SR/EXP/PRN	134,591.28	11,453.06	-	3,825.00	-	
		GAS OPERATIONS ANALYST/SPECIALIST, SR/EXP/PRN	128,724.96	11,658.55	-	24,878.18	11,987.05	
		ELECTRIC OPERATIONS SR. MGR/MANAGER/SUPERVISOR	136,195.10	14,115.43	_	79,798.53	3,266.53	
		ELECTRIC OPERATIONS LINEMAN/TROUBLEMAN	123,945.62	-	-	164,447.59	189.08	
		ELECTRIC OPERATIONS ANALYST/SPECIALIST, SR/EXP/PRN	123,261.05	10,484.54	_	592.01	_	
		GAS OPERATIONS ANALYST/SPECIALIST, SR/EXP/PRN	135,430.38	11,673.35	_	8,841.96	405.24	
		ELECTRIC OPERATIONS CREW FOREMAN/LEADER	132,395.13		_	158,406.01	-	
		ELECTRIC OPERATIONS CREW FOREMAN/LEADER	146,026.27		_	91,901.04	716.92	
		GAS OPERATIONS SR. MGR/MANAGER/SUPERVISOR	170,958.06	17,706.80		,1,,01.01	7,960.01	
		GAS OPERATIONS ENGINEER/ASSOC/SR/EXP/PRN	131,061.93	17,700.00		13,258.96	772.33	
		ELECTRIC OPERATIONS CREW FOREMAN/LEADER	128,532.96		-	66,178.43	112.33	
		GAS OPERATIONS ANALYST/SPECIALIST, SR/EXP/PRN	151,534.54	13.094.63	-	00,178.43	3.715.34	
		ELECTRIC OPERATIONS SR. MGR/MANAGER/SUPERVISOR	158,388.36	20,524.88	-	20,268.74	5,787.19	
		ELECTRIC OPERATIONS SR. MGR/MGR/SUPV.	45,942.48	20,324.66	-	20,206.74	3,767.19	
		IT SR. MGR/MANAGER/SUPERVISOR	116,116.24	11,944.50	-	20,222.30	14,279.01	
		IT ASSISTANT/ANALYST/SPECIALIST/SR/EXP/PRN	167,862.46	21,746.85	537.30		1,279.28	
					557.30	2.500.00		
		SAFETY, HEALTH, ECAP & DOT SR. MGR/MANAGER/SUPERVISOR	128,694.14	13,341.54	-	2,500.00	3,526.76	
		ELECTRIC OPERATIONS CREW FOREMAN/LEADER	128,839.64		-	38,982.21	•	
		GENERAL COUNSEL SENIOR COUNSEL	4,038.84	12.020.50	42,213.64	32,179.72		
		STRATEGY & POLICY ASST/TRADER/POLICY ANALYST/SPECIALIST, SR/EXP/PRN	139,246.66	12,029.60	-	1,645.00	1,913.84	
		ELECTRIC OPERATIONS LINEMAN/TROUBLEMAN	109,894.90	-	-	114,462.82		
		ELECTRIC OPERATIONS ENGINEER/SR/EXP/PRN	120,689.49		-	54,647.69	100.67	
		POWER GENERATION ENGINEER/ASSOC/SR/EXP/PRN	118,282.05	12,260.11	-	4,565.56	4,356.01	
		CUSTOMER CARE AND CRE ANALYST/SPECIALIST, SR/EXP/PRN	151,717.80	19,660.48	-	11,892.95	2,639.77	
		ELECTRIC OPERATIONS SR. MGR/MANAGER/SUPERVISOR	129,213.84	13,413.53	-	-	1,235.24	
		GENERAL COUNSEL COUNSEL	52,837.80	8,473.06	-	16,999.70	145.68	
		GAS OPERATIONS SR. MGR/MANAGER/SUPERVISOR	150,795.80	19,475.08	-	10,955.92	17,755.60	
		ELECTRIC OPERATIONS LINEMAN/TROUBLEMAN	19,136.47	-	-	4,213.88	-	
		ELECTRIC OPERATIONS LINEMAN/TROUBLEMAN	93,589.58	-	-	179,492.28	-	
		CUSTOMER CARE AND CRE ANALYST/SPECIALIST, SR/EXP/PRN	100,733.52	-	-	-		
		POWER GENERATION SR. MGR/MANAGER/SUPERVISOR	43,781.21	5,640.43	-	20,511.78	1,267.88	
		CUSTOMER CARE AND CRE ANALYST/SPECIALIST, SR/EXP/PRN	20,867.50		-	6,756.33		
		ELECTRIC OPERATIONS LINEMAN/TROUBLEMAN	115,619.49	-	-	183,515.13	-	
		ELECTRIC OPERATIONS CREW FOREMAN/LEADER	144,864.15	-	-	48,880.42	-	
		GENERATION SR. MGR/MANAGER/SUPERVISOR	156,195.64	16,188.33	-	106,973.76	-	
		GENERATION CONTROL TECHNICIAN	26,476.08		-	29,679.68		
		SHARED SERVICES PLANNER/SR/EXP/PRN	124,584.56	12,648.46	-	8,337.26	596.48	
		ELECTRIC OPERATIONS CREW FOREMAN/LEADER	132,387.84		-	32,949.29		
		ELECTRIC OPERATIONS LINEMAN/TROUBLEMAN	68,784.14		-	3,873.50	-	

SHARED SERVICES AN GAS OPERATIONS AN GENERATION OPERAT GENERATION CONTRE ELECTRIC OPERATION ELECTRIC OPERATION IT ASSISTANT/ANALYS ELECTRIC OPERATION GAS OPERATIONS AN ELECTRIC OPERATION ELECTRIC OPERATION ELECTRIC OPERATION ELECTRIC OPERATION ELECTRIC OPERATION ELECTRIC OPERATION	OL TECHNICIAN S LINEMAN/TROUBLEMAN S DIRECTOR/SR, DIRECTOR/CHIEF ST/SPECIALIST/SR/EXP/PRN S SR, MGR/MANAGER/SUPER VISOR ALYST/SPECIALIST, SR/EXP/PRN	78,491.36 142,379.00 124,349.23 123,960.92 13,485.48 33,526.64 194,363.81 143,097.27 147,575.16	12,296.94 10,722.29 - - 78,464.91	- - - -	23,675.91 4,838.18 1,725.42 92,084.77	30,266.16 734.20	
GAS OPERATIONS AN/ GENERATION OPERATI GENERATION CONTRC ELECTRIC OPERATION ELECTRIC OPERATION IT ASSISTANT/ANALYS ELECTRIC OPERATION GAS OPERATIONS AN/ ELECTRIC OPERATION ELECTRIC OPERATION ELECTRIC OPERATION ELECTRIC OPERATION	ALYST/SPECIALIST, SR.EX.P/PRN OR.DISPATCHER JO. TECHNICIAN S LINEMAN/TROUBLEMAN S DIRECTOR/SR. DIRECTOR/CHIEF ST/SPECIALIST/SR/EX.P/PRN S SR. MGR/MANAGER/SUPERVISOR ALYST/SPECIALIST, SR.EX.P/PRN	124,349,23 123,960,92 13,485,48 33,526,64 194,363,81 143,097,27	10,722.29	- - -	1,725.42 92,084.77		
GENERATION OPERAT GENERATION CONTRC ELECTRIC OPERATION ILECTRIC OPERATION IT ASSISTANT/ANALYS ELECTRIC OPERATION GAS OPERATIONS AN/ ELECTRIC OPERATION ELECTRIC OPERATION ELECTRIC OPERATION	OR/DISPATCHER I. TECHNICIAN S DIRECTOR/SR. DIRECTOR/CHIEF T/SPECIALIST/SR/EXP/PRN S S. R. MGR/MANAGER/SUPERVISOR ALYST/SPECIALIST, SR/EXP/PRN	123,960.92 13,485.48 33,526.64 194,363.81 143,097.27	-	- - -	92,084.77	734.20	
GENERATION CONTRO ELECTRIC OPERATION ELECTRIC OPERATION IT ASSISTANT/ANALLY; ELECTRIC OPERATION GAS OPERATIONS AN, ELECTRIC OPERATION ELECTRIC OPERATION ELECTRIC OPERATION ELECTRIC OPERATION	OL TECHNICIAN S LINEMAN/TROUBLEMAN S DIRECTOR/SR, DIRECTOR/CHIEF ST/SPECIALIST/SR/EXP/PRN S SR, MGR/MANAGER/SUPER VISOR ALYST/SPECIALIST, SR/EXP/PRN	13,485.48 33,526.64 194,363.81 143,097.27	- - - 78 464 91	-			
ELECTRIC OPERATION ELECTRIC OPERATION IT ASSISTANT/ANALYS ELECTRIC OPERATIONS AN/ ELECTRIC OPERATION ELECTRIC OPERATION ELECTRIC OPERATION ELECTRIC OPERATION ELECTRIC OPERATION	S LINEMAN/TROUBLEMAN S DIRECTOR/SR. DIRECTOR/CHIEF ST/SPECIALIST/SR/EXP/PRN S SR. MGR/MANAGER/SUPERVISOR ALYST/SPECIALIST, SR/EXP/PRN	33,526.64 194,363.81 143,097.27	- - 78.464.91	-			
ELECTRIC OPERATION IT ASSISTANT/ANALYS ELECTRIC OPERATION GAS OPERATIONS AN/ ELECTRIC OPERATION ELECTRIC OPERATION ELECTRIC OPERATION	S DIRECTOR/SR. DIRECTOR/CHIEF T/SPECIALIST/SR/EXP/PRN S SR. MGR/MANAGER/SUPERVISOR ALYST/SPECIALIST, SR/EXP/PRN	194,363.81 143,097.27	- 78.464.91		17,868.29	-	
IT ASSISTANT/ANALYS ELECTRIC OPERATION GAS OPERATIONS AN/ ELECTRIC OPERATION ELECTRIC OPERATION ELECTRIC OPERATION	tt/specialist/sr/exp/prn s sr. mgr/manager/supervisor llyst/specialist, sr/exp/prn	143,097.27	78.464.91	-	60,100.65	-	
ELECTRIC OPERATION GAS OPERATIONS ANA ELECTRIC OPERATION ELECTRIC OPERATION ELECTRIC OPERATION	S SR. MGR/MANAGER/SUPERVISOR LLYST/SPECIALIST, SR/EXP/PRN		70,101.71	20,527.36	13,078.00	3,646.78	
GAS OPERATIONS ANA ELECTRIC OPERATION ELECTRIC OPERATION ELECTRIC OPERATION	ALYST/SPECIALIST, SR/EXP/PRN	147,575.16	12,038.90	-	-	-	
ELECTRIC OPERATION ELECTRIC OPERATION ELECTRIC OPERATION			15,508.05	-	49,677.24	1,777.70	
ELECTRIC OPERATION ELECTRIC OPERATION	G ENGINEED A GGOOGE EVENDEN	196,396.04	25,450.15	-	-	2,563.55	
ELECTRIC OPERATION	S ENGINEER/ASSOC/SR/EXP/PRN	128,563.32	-	-	78,825.08	2,072.19	
	S ANALYST/SPECIALIST, SR/EXP/PRN	161,624.80	13,964.72	-	312.20	45.00	
ELECTRIC OPERATION	S SR. MGR/MANAGER/SUPERVISOR	108,226.75	20,682.49	-	11,443.93	533.14	
	S LINEMAN/TROUBLEMAN	125,752.16	-	-	81,441.56	-	
ELECTRIC OPERATION	S LINEMAN/TROUBLEMAN	130,832.88	-	_	77,046.19	_	
GENERATION TRAINE	R/SPECIALIST/SR/EXP/PRN	126,062.04	10,890.57	-	18,181.91	_	
	SSISTANT/ANALYST/SPECIALIST, SR/EXP/PRN	144,825.74	16,647.19	_	1,150.00	193.84	
GENERATION INSTRUC		150,975.55	13,144.77	_	33,805.83	-	
	SINEER/ASSOC/SR/EXP/PRN	119,863.70	-	-	21,868.19	_	
	MGR/MANAGER/SUPERVISOR	171,043.82	17,732.81	_	3,000.00	4,102.10	
	S LINEMAN/TROUBLEMAN	117,656.63		-	137,946.10	239.52	
	S ENGINEER/ASSOC/SR/EXP/PRN	79,607.88		_	1,249.69	249.98	
	S SR. MGR/MANAGER/SUPERVISOR	170,047.50	22,035.75	_	17,770.20	2,618.02	
	W FOREMAN/LEADER	110,468.56	22,033.73		22,041.35	119.91	
	S LINEMAN/TROUBLEMAN	121,290.07			67,500.03	117.71	
	ALYST/SPECIALIST, SR/EXP/PRN	136,011.81	11,938.36		845.74	6,964.45	
GENERATION CONTRO		26,476.08	11,556.56	-	29,682.60	0,704.43	
	S CREW FOREMAN/LEADER	128,350.05		-	284,862.26	-	
	MGR/MANAGER/SUPER VISOR	127,219.66	13,002.59	-	4,216.96	2,198.20	
	S LINEMAN/TROUBLEMAN	126,928.23	13,002.39	-	89,790.13	2,198.20	
	MGR/MANAGER/SUPERVISOR		17 606 00	-		-	
	OCRE SR. MGR./MGR/SUPV/DIR/SR. DIR/CHIEF	171,018.04 199,111.64	17,606.99 75,979.68	12,139.85	3,600.00 125.00	1,356.53	
				12,139.85			
	S SR. MGR/MANAGER/SUPERVISOR	171,504.66	19,528.14	-	26,150.28	1,873.02	
	S JOURNEYMAN/TECHNICIAN/SR/EXP/PRN	134,136.72	-	-	22,199.83	-	
	MGR/MANAGER/SUPERVISOR	147,363.64	15,265.01	-	2,000.00	814.15	
	S JOURNEYMAN/TECHNICIAN/SR/EXP/PRN	132,555.04		-	137,424.82	1,017.60	
	T/SPECIALIST, SR/EXP/PRN	168,986.36	15,041.00	-	10,265.87	-	
GAS OPERATIONS LEA		135,633.76		-	67,056.31	120.00	
	S ANALYST/SPECIALIST, SR/EXP/PRN	168,792.00	14,605.78	-	6,580.23	7,337.15	
	ND AGENT/CONSULTANT/SENIOR/EXPERT/PRINCIPAL	125,499.58		-	-	-	
	S OPERATOR/DISPATCHER/OPERATOR/SR/EXP/PRN	109,196.51		-	66,831.03	60.90	
	S ANALYST/ARCHITECT/SR/EXP/PRN	115,799.49		-	70,835.12	1,162.82	
	MGR/MANAGER/SUPERVISOR	123,068.88	8,680.82	-	4,009.68	270.51	
	TIONS SPECIALIST/SR/EXP/PRN	125,413.51	-	-	38,396.17	2,511.16	
	ASST./TRADER/POLICY ANALYST/SPECIALIST, SR/EXP/PRN	139,693.54	12,068.20	-	-	-	
	T/SPECIALIST, SR/EXP/PRN	46,766.15	-	-	40,984.03	-	
ELECTRIC OPERATION	S OPERATOR/DISPATCHER/OPERATOR/SR/EXP/PRN	136,267.18	-	-	56,897.51	-	
ELECTRIC OPERATION	S INSPECTOR/OPERATOR	121,429.05		-	64,911.85	-	
ELECTRIC OPERATION	S COORDINATOR/SR/EXP/PRN	130,554.08	-	-	18,926.35	-	
GAS OPERATIONS OPE	RATOR/DISPATCHER	52,864.38		-	21,218.76	-	
IT ASSISTANT/ANALYS	ST/SPECIALIST/SR/EXP/PRN	181,751.14	24,192.62	1,498.32	4,590.14	27,137.42	
ELECTRIC OPERATION	S OPERATOR/DISPATCHER/OPERATOR/SR/EXP/PRN	116,547.79	-	-	133,357.76	-	
GENERATION TECHNIC	CIAN/OPERATOR	28,331.88		-	27,651.65	-	
	S ESTIMATOR/SR/EXP/PRN	122,693.59		-	701.53	-	
SHARED SERVICES LA	ND AGENT/CONSULTANT/SENIOR/EXPERT/PRINCIPAL	41,431.10		-	1,884.75	-	
	CRE ANALYST/SPECIALIST, SR/EXP/PRN	150,752.66	13,027.07	-	2,525.00	362.50	
	T/SPECIALIST/SR/EXP/PRN	149,282.84	12,893.22	-	2,025.00	326.62	
	S LINEMAN/TROUBLEMAN	103,366.34	12,073.22	-	200,934.06	-	
	ASST/TRADER/POLICY ANALYST/SPECIALIST, SR/EXP/PRN	153,632.54	19,908.60	4,334.22	3,578.72	-	
	LYST/SPECIALIST, SR/EXP/PRN	140,079.80	11,902.94	-	8,342.13	1,875.36	
	S ANALYST/SPECIALIST, SR/EXP/PRN	152,300.07	13,049.27	_	13,059.00	2,745.34	
ELECTRIC OPERATION						291 1J.JT	
	S ESTIMATOR/SR/EXP/PRN	112,304.63	13,013.27	-	13,495.56	-	

IAME	INITIALS	OCCUPATION	BASE COMPENSATION PAYMENTS (1)	INCENTIVE PAYMENTS (2)	LONG TERM INCENTIVE PROGRAM PAYMENTS (3)	OTHER PAYMENTS (4)	EXPENSE REIMBURSEMENTS (5)	NOTES
		GAS OPERATIONS ANALYST/SPECIALIST, SR/EXP/PRN	129,476.54	11,183.19	-	-	20,599.97	
		POWER GENERATION SR. MGR/MANAGER/SUPERVISOR	125,143.30	12,460.21	-	-	1,518.64	
		GAS OPERATIONS ANALYST/SPECIALIST, SR/EXP/PRN	126,690.00	10,944.83	-	3,500.00	-	
		GENERATION SR. MGR/MANAGER/SUPERVISOR	151,499.96	15,705.80	-	68,092.64	-	
		ELECTRIC OPERATIONS ANALYST/SPECIALIST, SR/EXP/PRN	127,566.22	11,035.18	-	4,839.36	2,124.88	
		ELECTRIC OPERATIONS ESTIMATOR/SR/EXP/PRN	128,345.42	•	-	61,656.02	774.36	
		ELECTRIC OPERATIONS SR. MGR/MANAGER/SUPERVISOR	122,703.56	11,971.24		750.00	6,145.50	
		ELECTRIC OPERATIONS SR. MGR/MANAGER/SUPERVISOR	96,272.16	16,409.64	4,334.22	14,520.71	1,121.86	
		ELECTRIC OPERATIONS SR. MGR/MANAGER/SUPERVISOR	161,632.80	18,450.29	-	56,191.37	-	
		CUSTOMER CARE AND CRE ANALYST/SPECIALIST, SR/EXP/PRN	131,996.33	13,584.90	-	3,290.30	3,042.45	
		ELECTRIC OPERATIONS SR. MGR/MANAGER/SUPERVISOR	132,640.07	14,741.76	-	18,415.24	6,552.52	
		ELECTRIC OPERATIONS JOURNEYMAN/TECHNICIAN/SR/EXP/PRN	67,116.63	15 200 45	-	9,133.87	1401412	
		SHARED SERVICES SR. MGR/MANAGER/SUPERVISOR ELECTRIC OPERATIONS SR. MGR/MANAGER/SUPERVISOR	146,369.39 152,239.34	15,208.45	-	48,606.13	14,014.13	
				19,640.76	-		1,280.42	
		GENERATION PROCEDUE WRITER/PLANNER/SR/EXP/PRN ELECTRIC OPERATIONS LINEMAN/TROUBLEMAN	126,918.76 117,594.09	-	-	89,406.77 149,746.15	-	
				•	-		25 410.09	
		ELECTRIC OPERATIONS ANALYST/SPECIALIST, SR/EXP/PRN	150,099.60	22 271 72	-	272,897.71	25,419.98	
		ELECTRIC OPERATIONS SR. MGR/MANAGER/SUPERVISOR GENERATION SR. MGR/MANAGER/SUPERVISOR	172,427.50 166,858.36	22,371.73 17,300.28	-	22,374.00 69,977.69	2,316.81	
		SHARED SERVICES PLANNER/SR/EXP/PRN	146,172.00	17,300.28	-	27,788.02	1,652.10	
		GAS OPERATIONS ANALYST/SPECIALIST, SR/EXP/PRN	146,172.00	13,280.87	-	2,000.00	1,652.10 45.00	
		FINANCE AND RISK SR. MGR/MANAGER/SUPERVISOR	188,690.10	24,967.63	7,656.30	3,500.00	267.57	
		POWER GENERATION TECHNICIAN/OPERATOR/ENGINEER	83,980.10	24,907.03	7,030.30	20,966.77	267.37	
		CUSTOMER CARE AND CRE SR. PROGRAM/PROJECT MGR/MGR/SUPERVISOR	170,806.96	22,145.99	-	5,900.00	5,711.58	
		ELECTRIC OPERATIONS SR. MGR/MANAGER/SUPERVISOR	128,622.74	16,429.58	-	24,962.81	4,132.88	
		GAS OPERATIONS ANALYST/SPECIALIST, SR/EXP/PRN	154,082.30	13,311.25	_	61,120.90	6,673.73	
		GAS OPERATIONS LEADER/FOREMAN	124,668.77	13,311.23	-	56,535.59	0,073.73	
		CUSTOMER CARE AND CRE ANALYST/SPECIALIST, SR/EXP/PRN	146,097.66	12,624.82	-	3,102.88	1,766.64	
		GAS OPERATIONS SR. MGR/MANAGER/SUPERVISOR	220,027.16	28,475.69	3,290.85	5,102.00	5,528.44	
		ELECTRIC OPERATIONS SR. MGR/MANAGER/SUPERVISOR	174,176.04	23,963.95	3,270.03	7,837.92	4,336.07	
		GAS/ELECTRIC OPERATIONS SPECIALIST/SR/EXP/PRN	121,202.24	23,703.73		52,361.85	23,680.78	
		T ASSISTANT/ANALYST/SPECIALIST/SR/EXP/PRN	145,128.64	13.088.07		19,892.82	8,039.98	
		ELECTRIC OPERATIONS LINEMAN/TROUBLEMAN	110,251.06			95,949.40	-	
		ELECTRIC OPERATIONS OPERATOR/DISPATCHER/OPERATOR/SR/EXP/PRN	94,840.48	14,089.98	_	198,517.52	5,785.20	
		GAS OPERATIONS ANALYST/SPECIALIST, SR/EXP/PRN	150,852.84	13,771.58		9,013.74	2,807.05	
		T ASSISTANT/ANALYST/SPECIALIST/SR/EXP/PRN	130,323.89	11,519.04	_	14,976.00	3,545.15	
		ELECTRIC OPERATIONS SR. MGR/MANAGER/SUPERVISOR	136,619.51	14,000.00	-	29,266.54	371.09	
		GENERATION ANALYST/SPECIALIST, SR/EXP/PRN	128,439.00	11,058.69	-	8,560.53	3,804.02	
		SHARED SERVICES ANALYST/SPECIALIST, SR/EXP/PRN	65,875.36	5,193.32	-	5,255.03	500.53	
		ELECTRIC OPERATIONS ANALYST/SPECIALIST, SR/EXP/PRN	130,626.86	11,260.10	-	8,257.60	2,538.72	
		GAS OPERATIONS ANALYST/SPECIALIST, SR/EXP/PRN	129,010.46	11,148.24	-	1,500.00	-	
		GAS OPERATIONS ANALYST/SPECIALIST, SR/EXP/PRN	120,581.61	-	-	14,286.86		
		T TECHNICIAN/SR/EXP/PRN	128,076.42		-	37,303.24		
		STRATEGY & POLICY ASST./TRADER/POLICY ANALYST/SPECIALIST, SR/EXP/PRN	148,879.86	19,292.71	-	78.88	2,683.71	
		HUMAN RESOURCES ANALYST/SPECIALIST, SR/EXP/PRN	39,502.80	17,952.48	-	81,646.97		
		STRATEGY & POLICY ASST./TRADER/POLICY ANALYST/SPECIALIST, SR/EXP/PRN	158,733.61	20,839.94	-	12,900.00	604.97	
		STRATEGY & POLICY ASST./TRADER/POLICY ANALYST/SPECIALIST, SR/EXP/PRN	158,884.46	20,573.02	-	-	10,759.46	
		ELECTRIC OPERATIONS ENGINEER/ASSOC/SR/EXP/PRN	132,015.40	-		116,406.51		
		ELECTRIC OPERATIONS ANALYST/SPECIALIST, SR/EXP/PRN	140,513.21	14,874.87		46,731.42	8,516.24	
		GENERATION SR. MGR/MANAGER/SUPERVISOR	159,498.90	16,508.59	-	50,836.75	-	
		IT SR. MGR/MANAGER/SUPERVISOR	140,407.46	14,553.93	-	500.00	1,884.10	
		SHARED SERVICES SR. MGR/MANAGER/SUPERVISOR	165,023.42	22,640.36		1,905.72	7,315.84	
		ELECTRIC OPERATIONS SR. MGR/MANAGER/SUPERVISOR	142,532.71	3,497.82	-	59,914.17	24.00	
		ELECTRIC OPERATIONS LINEMAN/TROUBLEMAN	137,619.48		-	104,757.53		
		ETHICS & COMPLIANCE ASSISTANT/ANALYST/SPECIALIST, SR/EXP/PRN	129,892.10	11,269.83	-	5,096.52	786.12	
		IT ASSISTANT/ANALYST/SPECIALIST/SR/EXP/PRN	146,995.00	17,123.58	-	7,537.55	14,188.27	
		ELECTRIC OPERATIONS SR. MGR/MANAGER/SUPERVISOR	138,606.86	14,369.18	-	61,784.14	17,666.22	
		ELECTRIC OPERATIONS ENGINEER/ASSOC/SR/EXP/PRN	127,539.77		-	71,679.40	-	
		ELECTRIC OPERATIONS OPERATOR/DISPATCHER/OPERATOR/SR/EXP/PRN	131,404.38		-	42,545.25	-	
		ELECTRIC OPERATIONS COORDINATOR/SR/EXP/PRN	64,890.40	-	-	49,619.49	265.15	
		ELECTRIC OPERATIONS COORDINATOR/SR/EXP/PRN	132,040.72	-	-	72,580.51		
		CUSTOMER CARE AND CRE SR. PROGRAM/PROJECT MGR/MGR/SUPERVISOR	147,459.68	18,946.87	-	9,740.00	1,998.70	
		POWER GENERATION ANALYST/SPECIALIST, SR/EXP/PRN	160,776.00	13,912.15	-	50,082.14	25,574.33	

INITIALS	OCCUPATION	BASE COMPENSATION PAYMENTS (1)	INCENTIVE PAYMENTS (2)	LONG TERM INCENTIVE PROGRAM PAYMENTS (3)	OTHER PAYMENTS (4)	EXPENSE REIMBURSEMENTS (5)	NOTES
	POWER GENERATION ANALYST/SPECIALIST, SR/EXP/PRN	121,864.75	-	-	36,692.62	127.8	80
	SUPPLY CHAIN/MATERIALS ANALYST/SPECIALIST, SR/EXP/PRN	114,387.07	9,472.13	-	6,981.52	1,728.3	38
	CUSTOMER CARE AND CRE ANALYST/SPECIALIST, SR/EXP/PRN	138,342.54	13,876.27	-	-	264.2	22
	GAS OPERATIONS SR. MGR/MANAGER/SUPERVISOR	123,351.28	12,279.49	-	48,558.08		
	ELECTRIC OPERATIONS ANALYST/SPECIALIST, SR/EXP/PRN	150,369.20	12,992.21	•	-	45.0	
	ELECTRIC OPERATIONS PROGRAM/PROJECT MGR/SR/EXP/PRN	150,804.00	13,049.27	-	855.05	1,769.1	
	HUMAN RESOURCES SR. MGR/MANAGER/SUPER VISOR	188,350.20	24,407.52	1,498.32	6,166.80	327.3	31
	IT ASSISTANT/ANALYST/SPECIALIST/SR/EXP/PRN	143,580.00	12,424.17	-	4,223.43	-	
	STRATEGY & POLICY DIRECTOR/SR. DIRECTOR/CHIEF HUMAN RESOURCES DIRECTOR/SR. DIRECTOR/CHIEF	240,917.86	81,758.34	23,767.32	7,732.26	414.2	21
		172,900.00	22,399.49	7,102.62	4,000.00	-	
	ELECTRIC OPERATIONS LINEMAN/TROUBLEMAN ELECTRIC OPERATIONS OPERATOR/DISPATCHER/OPERATOR/SR/EXP/PRN	129,610.80 147,433.21	-		162,882.13 73,645.78	-	
	ELECTRIC OPERATIONS OPERATOR/DISPATCHER/OPERATOR/SR/EAP/PRN ELECTRIC OPERATIONS ANALYST/SPECIALIST, SR/EXP/PRN	169,946.14	22,483.86	3,710.15	4,053.13	907.9	10
	STRATEGY & POLICY ASST/TRADER/POLICY ANALYST/SPECIALIST, SR/EXP/PRN	140,074.29	15,998.33	3,710.13	4,033.13 758.88	2,930.1	
	ELECTRIC OPERATIONS ANALYST/SPECIALIST, SR/EXP/PRN	151,142.94	18,755.75	4,334.22	8,500.00	889.3	
	ELECTRIC OPERATIONS SR. MGR/MANAGER/SUPERVISOR	176,949.86	18,342.22	7,337.22	4,224.97	1,596.6	
	GAS OPERATIONS SR. MGR/MANAGER/SUPER VISOR	227,521.80	29,452.86	9,120.33	10,060.72	6,968.2	
	HUMAN RESOURCES SR. MGR/MANAGER/SUPERVISOR	126,360.94	19,416.28	7,120.33	1,600.00	59.1	
	GENERATION ENGINEER/SR/EXP/PRN	88,358.11	6,086.16	-	10,370.54	269.7	
	ELECTRIC OPERATIONS ANALYST/SPECIALIST, SR/EXP/PRN	18,829.20	0,060.10	-	56,838.37	209.7	
	CUSTOMER CARE AND CRE ANALYST/SPECIALIST, SR/EXP/PRN	138,433.10	15,806.80	-	16,350.00	134.1	.0
	ELECTRIC OPERATIONS ESTIMATOR/SR/EXP/PRN	124,120.17		-	56,569.96	154.1	
	ELECTRIC OPERATIONS ENGINEER/ASSOC/SR/EXP/PRN	123,498.42		-	13,561.24		
	GAS OPERATIONS ESTIMATOR/SR/EXP/PRN	114,123.95		-	34,773.02	1,432.2	22
	FINANCE AND RISK SR. MGR/MANAGER/SUPERVISOR	137,400.00	17,626.43	_	5,000.00	2,591.0	
	ELECTRIC OPERATIONS SR. MGR/MANAGER/SUPERVISOR	188,356.30	24,389.15	4,334.22	28,290.48	2,233.7	
	ELECTRIC OPERATIONS ESTIMATOR/SR/EXP/PRN	120,662.08	-	-	79,494.96	-	
	ELECTRIC OPERATIONS ANALYST/SPECIALIST, SR/EXP/PRN	136,035.20		_	17,809.65	_	
	GAS OPERATIONS OPERATOR/DISPATCHER	106,497.74		_	103,127.76	148.3	33
	T ASSISTANT/ANALYST/SPECIALIST/SR/EXP/PRN	128,894.28	11,060.80	-	100.00		
	GENERATION ANALYST/SPECIALIST, SR/EXP/PRN	173,128.05	14,961.72	-	15,938.87	7,048.1	9
	GAS OPERATIONS ENGINEER/ASSOC/SR/EXP/PRN	108,922.83		-	9,970.90		
	GAS/ELECTRIC OPERATIONS SPECIALIST/SR/EXP/PRN	11,197.92		-	33,054.29	-	
	ELECTRIC OPERATIONS SR. MGR/MANAGER/SUPERVISOR	133,857.36	13,943.72	-	56,503.43	1,564.7	19
	ELECTRIC OPERATIONS CREW FOREMAN/LEADER	136,135.70		-	75,656.21	-	
	ELECTRIC OPERATIONS LINEMAN/TROUBLEMAN	127,101.14		-	75,082.30	30.0	00
	FINANCE AND RISK SR. MGR/MANAGER/SUPERVISOR	119,130.90	11,993.53	-	1,500.00	56.6	56
	ELECTRIC OPERATIONS ANALYST/SPECIALIST, SR/EXP/PRN	128,371.78	11,091.58	-	600.00	972.4	15
	STRATEGY & POLICY ASST./TRADER/POLICY ANALYST/SPECIALIST, SR/EXP/PRN	54,033.77	4,626.76	-	18,390.47	165.3	89
	CUSTOMER CARE AND CRE SR. MGR./MGR/SUPV/DIR/SR. DIR/CHIEF	217,577.18	78,483.07	15,093.26	2,009.60	854.9	93
	CUSTOMER CARE ANALYST/ARCHITECT/SR/EXP/PRN	150,804.00	13,049.27	-	268.95	913.6	53
	ELECTRIC OPERATIONS SR. MGR/MANAGER/SUPERVISOR	21,232.14	-	-	-	-	
	ELECTRIC OPERATIONS CREW FOREMAN/LEADER	131,131.65	-	-	110,108.95	-	
	ELECTRIC OPERATIONS ANALYST/SPECIALIST, SR/EXP/PRN	163,488.10	15,408.93	-	37,764.77	2,946.6	59
	STRATEGY & POLICY ASST./TRADER/POLICY ANALYST/SPECIALIST, SR/EXP/PRN	139,369.98	19,649.75	-	12,222.36	-	
	GAS OPERATIONS/FINANCE AND RISK ENGINEER/SR/EXP/PRN	134,766.38	11,514.79	-	-	675.0	
	GENERAL COUNSEL CHIEF COUNSEL	222,999.96	79,331.85	25,372.52	3,546.38	452.7	
	ELECTRIC OPERATIONS ANALYST/SPECIALIST, SR/EXP/PRN	118,370.80	11,248.19	-	11,807.33	2,280.2	
	ELECTRIC OPERATIONS OPERATOR/DISPATCHER/OPERATOR/SR/EXP/PRN	129,027.03		-	101,594.02	549.4	
	SHARED SERVICES ANALYST/SPECIALIST, SR/EXP/PRN	139,428.00	12,064.89		12,263.07	790.8	
	HUMAN RESOURCES SR. MGR/MANAGER/SUPERVISOR	179,295.96	24,249.48	3,290.85	5,647.82	1,904.7	
	POWER GENERATION ENGINEER/ASSOC/SR/EXP/PRN	125,768.77	10,885.61	-	9,327.30	3,838.9	
	IT SR. MGR/MANAGER/SUPERVISOR	142,916.54	14,888.59	-	12,857.86	2,655.7	
	STRATEGY & POLICY ASST/TRADER/POLICY ANALYST/SPECIALIST, SR/EXP/PRN	158,963.52	20,632.98	-	1,620.00	226.2	28
	GENERATION ANALYST/SPECIALIST, SR/EXP/PRN	38,106.00		-	35,226.38	-	
	ELECTRIC OPERATIONS CREW FOREMAN/LEADER	118,477.89	15.00= 10	-	122,191.62	87.7	
	ELECTRIC OPERATIONS SR. MGR/MANAGER/SUPERVISOR	152,714.68	15,807.18	-	4,793.88	4,253.0	
	ELECTRIC OPERATIONS SR. MGR/MANAGER/SUPERVISOR	148,212.84	15,356.96	-	46,258.01	2,302.6	
	GAS OPERATIONS ANALYST/SPECIALIST, SR/EXP/PRN GAS OPERATIONS SR. MGR/MANAGER/SUPERVISOR	148,958.92 147,115.14	14,710.97 15,247.21	-	52,477.91	3,136.9 75.2	
				-		75.2	ب
	IT ASSISTANT/ANALYST/SPECIALIST/SR/EXP/PRN	141,022.04	12,182.97	-	250.00	2 200 2	м
	POWER GENERATION ANALYST/SPECIALIST, SR/EXP/PRN GAS/ELECTRIC OPERATIONS SPECIALIST/SR/EXP/PRN	133,005.60 130,720.89	11,509.15	-	1,500.00 117,781.49	2,290.2 407.7	

NAME	INITIALS	OCCUPATION	BASE COMPENSATION PAYMENTS (1)	INCENTIVE PAYMENTS (2)	LONG TERM INCENTIVE PROGRAM PAYMENTS (3)	OTHER PAYMENTS (4)	EXPENSE REIMBURSEMENTS (5)	NOTE
		ELECTRIC OPERATIONS LINEMAN/TROUBLEMAN	118,128.04	-		99,038.30	514.62	
		ELECTRIC OPERATIONS SR. MGR/MANAGER/SUPERVISOR	60,132.75	5,670.10	-	24,404.89	5,002.17	
		FINANCE AND RISK SR. MGR/MANAGER/SUPERVISOR	171,644.36	21,759.45	10,557.72	1,000.00	540.00	
		HUMAN RESOURCES SR. MGR/MANAGER/SUPERVISOR	172,521.54	22,356.34	3,322.08	-	1,149.00	
		ELECTRIC OPERATIONS LINEMAN/TROUBLEMAN	119,617.05		-	84,877.16	-	
		T ASSISTANT/ANALYST/SPECIALIST/SR/EXP/PRN	127,111.46	10,982.68	-	-	-	
		CUSTOMER CARE AND CRE SR. PROGRAM/PROJECT MGR/MGR/SUPERVISOR	93,139.01	19,404.71	6,548.94	14,968.04	284.74	
		T ASSISTANT/ANALYST/SPECIALIST/SR/EXP/PRN	93,511.13	20,050.99	1,450.71	2,076.54	-	
		T ASSISTANT/ANALYST/SPECIALIST/SR/EXP/PRN	150,300.16	19,471.64	-	2,685.04	512.20	
		STRATEGY & POLICY SR. MGR/MANAGER/SUPERVISOR	198,692.14	25,647.23	5,098.23	3,000.00	-	
		ELECTRIC OPERATIONS DIRECTOR/SR. DIRECTOR/CHIEF	207,652.54	77,164.05	12,560.70	12,500.00	2,672.49	
		ELECTRIC OPERATIONS ENGINEER/SR/EXP/PRN	150,804.00	13,049.27	-	-	330.38	
		SHARED SERVICES SPECIALIS/SR/EXP/PRN	138,744.00	12,005.69	-	5,164.70	8,243.09	
		CUSTOMER CARE AND CRE SR. PROGRAM/PROJECT MGR/MGR/SUPERVISOR	152,313.96	20,033.48	-	5,141.50	25,106.03	
		ELECTRIC OPERATIONS ANALYST/SPECIALIST, SR/EXP/PRN	125,784.00	10,884.25	-	2,010.95	-	
		ELECTRIC OPERATIONS OPERATOR/DISPATCHER/OPERATOR/SR/EXP/PRN	97,853.38	-	-	363,125.15	2,269.06	
		ELECTRIC OPERATIONS SR. MGR/MANAGER/SUPERVISOR	138,613.84	14,369.92	-	58,241.16	13,709.86	
		ELECTRIC OPERATIONS ENGINEER/ASSOC/SR/EXP/PRN	128,176.42	-	-	122,495.25	-	
		ELECTRIC OPERATIONS CREW FOREMAN/LEADER	128,408.57		-	117,069.86		
		GAS OPERATIONS SR. MGR/MANAGER/SUPERVISOR	121,344.12	10,914.65	-	1,468.01	21,630.70	
		ELECTRIC OPERATIONS CREW FOREMAN/LEADER	132,336.97	-	-	48,168.25	-	
		GAS OPERATIONS OPERATOR/DISPATCHER	121,198.10	-	-	26,744.39	6,033.79	
		ELECTRIC OPERATIONS ANALYST/SPECIALIST, SR/EXP/PRN	162,993.85	14,050.02	-	31,058.23	1,493.37	
		ELECTRIC OPERATIONS OPERATOR/DISPATCHER/OPERATOR/SR/EXP/PRN	98,571.30		-	35,346.80	313.69	
		ELECTRIC OPERATIONS CREW FOREMAN/LEADER	115,306.28	-	-	248,990.92	300.44	
		GAS OPERATIONS SR. MGR/MANAGER/SUPERVISOR	178,414.70	23,113.92	1,465.56	2,000.00	989.92	
		ELECTRIC OPERATIONS LINEMAN/TROUBLEMAN	123,032.04		-	127,226.11	-	
		CUSTOMER CARE AND CRE ANALYST/SPECIALIST, SR/EXP/PRN	129,421.91	11,230.33	-	9,086.36	7,004.85	
		ELECTRIC OPERATIONS LINEMAN/TROUBLEMAN	115,445.84		-	152,216.70	-	
		ELECTRIC OPERATIONS COORDINATOR/SR/EXP/PRN	14,474.56	-	-	36,641.84	-	
		FINANCE AND RISK SR. MGR/MANAGER/SUPERVISOR	132,531.60	16,649.81	-	2,050.00	2,451.96	
		GENERATION PROCEDUE WRITER/PLANNER/SR/EXP/PRN	131,432.70		-	51,632.94	-	
		T DIRECTOR/SR. DIRECTOR/CHIEF	228,874.66	80,085.32	22,361.27	9,835.47	20,531.13	
		GAS OPERATIONS ANALYST/SPECIALIST, SR/EXP/PRN	141,392.16	12,260.36	-	19,266.38	28,912.15	
		STRATEGY & POLICY DIRECTOR/SR. DIRECTOR/CHIEF	235,684.00	81,043.55	19,122.73	-	-	
		HUMAN RESOURCES SR. MGR/MANAGER/SUPERVISOR	34,372.60	11,265.55	-	104,132.29	-	
		GAS OPERATIONS PROGRAM/PROJECT MGR/SR/EXP/PRN	150,804.00	13,049.27	-	13,666.25	7,443.37	
		GAS OPERATIONS SR. MGR/MANAGER/SUPERVISOR	188,289.58	24,143.88	7,672.68		1,339.63	
		T SR. MGR/MANAGER/SUPERVISOR	172,808.46	22,387.61	2,167.11		4,287.48	
		T ASSISTANT/ANALYST/SPECIALIST/SR/EXP/PRN	138,544.20	11,968.92	· -	6,500.00	· -	
		ELECTRIC OPERATIONS SR. MGR/MANAGER/SUPERVISOR	166,159.54	21,534.78	_	31,061.80	34,632.39	
		ELECTRIC OPERATIONS ANALYST/SPECIALIST, SR/EXP/PRN	118,694.36	20,073.45	_	77,071.02	8,916.68	
		GENERATION SR. MGR/MANAGER/SUPERVISOR	177,056.85	18,253.64	-	127,353.84		
		ELECTRIC OPERATIONS SR. MGR/MANAGER/SUPERVISOR	158,435.31	14,506.48	-	2,000.00	2,785.37	
		SUPPLY CHAIN/MATERIALS ANALYST/SPECIALIST, SR/EXP/PRN	15,000.00	19,469.53	_	126,474.85	_	
		ELECTRIC OPERATIONS JOURNEYMAN/TECHNICIAN/SR/EXP/PRN	129,981.94	-	_	7,773.84	7.00	
		ELECTRIC OPERATIONS SR. MGR/MANAGER/SUPERVISOR	159,436.76	16,441.18	_	2,500.00	1,186.38	
		SAFETY, HEALTH, ECAP & DOT ASSISTANT/ANALYST/SPECIALIST, SR/EXP/PRN	151,323.33	19,445.52	_	2,000.00	811.17	
		ELECTRIC OPERATIONS LINEMAN/TROUBLEMAN	109,543.60	15,115.52		171,843.02	J11117	
		ELECTRIC OPERATIONS CREW FOREMAN/LEADER	133,444.64			35,708.29		
		CUSTOMER CARE AND CRE SR. PROGRAM/PROJECT MGR/MGR/SUPERVISOR	133,435.34	13,836.74		1,400.00	362.43	
		GAS OPERATIONS ANALYST/SPECIALIST, SR/EXP/PRN	137,652.35	12,657.88		10,514.91	8,326.64	
		FINANCE AND RISK ASSISTANT/ANALYST/SPECIALIST, SR/EXP/PRN	145,331.14	13,144.95		9,100.88	439.37	
		CUSTOMER CARE AND CRE ANALYST/SPECIALIST, SR/EXP/PRN	46,299.42	19,182.55		33,474.35	853.98	
		CUSTOMER CARE AND CRE SR. PROGRAM/PROJECT MGR/MGR/SUPERVISOR	169,087.54	22,507.00	8,387.55	10,390.00	2,444.64	
		GAS OPERATIONS ANALYST/SPECIALIST, SR/EXP/PRN	139,338.03	13,396.37	6,367.33	1,250.00	387.48	
					-			
		GAS OPERATIONS/FINANCE AND RISK ENGINEER/SR/EXP/PRN	101,679.52	11,354.72	-	8,566.97	2,800.64	
		ELECTRIC OPERATIONS ANALYST/SPECIALIST, SR/EXP/PRN	51,454.74	9,415.60	-	5,190.84	145.00	
		SAFETY, HEALTH, ECAP & DOT ASSISTANT/ANALYST/SPECIALIST, SR/EXP/PRN	144,781.37	18,512.83	-	9,699.29	1,884.31	
		ELECTRIC OPERATIONS DIRECTOR/SR. DIRECTOR/CHIEF	36,686.01		27,398.14	29,243.11	-	
		STRATEGY & POLICY ASST./TRADER/POLICY ANALYST/SPECIALIST, SR/EXP/PRN	125,108.64	10,808.21	-	2,000.00	84.92	
		SUPPLY CHAIN/MATERIALS ANALYST/SPECIALIST, SR/EXP/PRN	150,135.04	19,450.24	-	-	540.00	
		SAFETY, HEALTH, ECAP & DOT ASSISTANT/ANALYST/SPECIALIST, SR/EXP/PRN	139,134.84	12,253.14	-	6,700.00	9,741.35	

Г NAME	INITIALS	OCCUPATION	BASE COMPENSATION PAYMENTS (1)	INCENTIVE PAYMENTS (2)	LONG TERM INCENTIVE PROGRAM PAYMENTS (3)	OTHER PAYMENTS (4)	EXPENSE REIMBURSEMENTS (5)	NOTES
		ELECTRIC OPERATIONS ANALYST/SPECIALIST, SR/EXP/PRN	165,941.78	14,361.21	-	20,201.00		
		ELECTRIC OPERATIONS ANALYST/SPECIALIST, SR/EXP/PRN	169,935.30	14,684.72	-	1,500.00	-	
		ELECTRIC OPERATIONS LEAD TECHNICIAN/OPERATOR	91,238.89	•	-	322,977.74	776.04	
		ELECTRIC OPERATIONS ENGINEER/ASSOC/SR/EXP/PRN	125,787.10	-	-	141,816.22	-	
		POWER GENERATION ANALYST/SPECIALIST, SR/EXP/PRN	151,287.64	13,306.23	-	3,945.66	3,943.27	
		SUPPLY CHAIN/MATERIALS ANALYST/SPECIALIST, SR/EXP/PRN	141,503.00	12,221.30	-	2,275.00	-	
		ELECTRIC OPERATIONS LINEMAN/TROUBLEMAN	59,369.36	-	-	330,599.60	-	
		IT ASSISTANT/ANALYST/SPECIALIST/SR/EXP/PRN	133,158.54	11,503.64	-			
		CUSTOMER CARE AND CRE ANALYST/SPECIALIST, SR/EXP/PRN	141,553.54	12,228.89	-	2,950.46	316.70	
		STRATEGY & POLICY ASST./TRADER/POLICY ANALYST/SPECIALIST, SR/EXP/PRN	132,168.56	16,897.79	-	12,804.26		
		POWER GENERATION ANALYST/SPECIALIST, SR/EXP/PRN	163,806.80	21,110.68	-	3,000.00	5,572.05	
		ELECTRIC OPERATIONS PROGRAM/PROJECT MGR/SR/EXP/PRN	79,283.03	12.042.67	-	0.050.27	2 772 71	
		GAS OPERATIONS ANALYST/SPECIALIST, SR/EXP/PRN	161,978.78	13,843.67	-	8,958.27	3,773.71	
		ELECTRIC OPERATIONS PROGRAM/PROJECT MGR/SR/EXP/PRN STRATEGY & POLICY SR. MGR/MANAGER/SUPERVISOR	128,517.40 166,621.29	23,972.93	5,784.93	37,752.38 558.88	1,857.33 2,334.24	
		SAFETY, HEALTH, ECAP & DOT ASSISTANT/ANALYST/SPECIALIST, SR/EXP/PRN	98,827.36	16,462.90	3,784.93	61,417.78	2,334.24 17,801.67	
		GAS OPERATIONS ANALYST/SPECIALIST, SR/EXP/PRN	99,200.14	9,017.29	-	1,100.00	3,809.34	
		ELECTRIC OPERATIONS LINEMAN/TROUBLEMAN	120,865.46	7,017.29	-	102,146.42	3,009.34	
		ELECTRIC OPERATIONS LINEMAN/TROUBLEMAN ELECTRIC OPERATIONS CREW FOREMAN/LEADER	129,669.29			146,149.88		
		ELECTRIC OPERATIONS CREW FOREWAWLEADER ELECTRIC OPERATIONS ANALYST/SPECIALIST, SR/EXP/PRN	162,178.00	13,996.04	-	6,708.83	6,580.23	
		GENERATION SR. MGR/MANAGER/SUPERVISOR	180,950.96	18,753.02	-	76,438.12	0,380.23	
		ELECTRIC OPERATIONS ANALYST/SPECIALIST, SR/EXP/PRN	174,203.04	22,875.59	_	12,379.20	2,512.89	
		ELECTRIC OPERATIONS ANALYST/SPECIALIST, SR/EXP/PRN	164,489.71	17,053.34	-	46,111.49	2,613.89	
		ELECTRIC OPERATIONS CREW FOREMAN/LEADER	120,609.02	=	-	219,123.71	60.32	
		GENERATION OPERATOR/PLANNER/SR	100,651.79		-	26,845.30	-	
		GENERAL COUNSEL SR. MGR/MANAGER/SUPERVISOR	41,667.86	1,057.64	-		-	
		SHARED SERVICES ANALYST/SPECIALIST, SR/EXP/PRN	144,054.11	21,905.64	1,498.32	16,413.46	360.48	
		GENERATION PROGRAM/PROJECT MGR/SR/EXP/PRN	142,440.00	12,325.51	-	28,286.24	159.00	
		ELECTRIC OPERATIONS SR. MGR/MANAGER/SUPERVISOR	106,418.32	9,153.72	-	2,000.00	4,676.15	
		ELECTRIC OPERATIONS ESTIMATOR/SR/EXP/PRN	119,327.98	-	-	104,960.26	-	
		GAS OPERATIONS ENGINEER/ASSOC/SR/EXP/PRN	126,230.02	•	-	122,960.09	2,177.83	
		CUSTOMER CARE AND CRE SR. PROGRAM/PROJECT MGR/MGR/SUPERVISOR	181,503.28	23,280.16	4,349.07	10,005.84	164.22	
		GAS OPERATIONS ANALYST/SPECIALIST, SR/EXP/PRN	132,175.56	11,072.81	-	6,808.73	3,699.10	
		STRATEGY & POLICY ASST/TRADER/POLICY ANALYST/SPECIALIST, SR/EXP/PRN	163,341.62	21,039.70	3,241.71	5,008.88	1,428.80	
		ELECTRIC OPERATIONS ESTIMATOR/SR/EXP/PRN	126,252.68	-	-	107,308.65	-	
		STRATEGY & POLICY ASST./TRADER/POLICY ANALYST/SPECIALIST, SR/EXP/PRN	182,089.66	23,605.68	4,202.73	508.88	6,262.35	
		ELECTRIC OPERATIONS SR. MGR/MANAGER/SUPERVISOR	115,487.81	4,499.63	-	19,784.08	2,360.26	
		ELECTRIC OPERATIONS LINEMAN/TROUBLEMAN	130,872.86	-	-	41,204.56	-	
		ELECTRIC OPERATIONS CREW FOREMAN/LEADER	140,509.29	-	-	82,443.57	-	
		ELECTRIC/GAS OPERATIONS SPECIALIST/SR/EXP/PRN	121,618.66	-	-	69,478.31	214.02	
		GAS/ELECTRIC OPERATIONS SPECIALIST/SR/EXP/PRN SHARED SERVICES PLANNER/SR/EXP/PRN	126,655.06 146,172.00	12,648.46	-	48,592.76	214.02 605.35	
		ELECTRIC OPERATIONS ANALYST/SPECIALIST, SR/EXP/PRN	156,755.16	13,545.75	-	3,599.99 15,918.37	2,388.65	
		ELECTRIC OPERATIONS ANALTST/SPECIALIST, SR/EAP/PRN ELECTRIC OPERATIONS LINEMAN/TROUBLEMAN	125,674.06	13,343.73	-	56,731.96	2,368.03 400.18	
		CUSTOMER CARE AND CRE ANALYST/SPECIALIST, SR/EXP/PRN	161,348.46	20,914.04	749.16	2,000.00	931.54	
		GAS OPERATIONS SR. MGR/MANAGER/SUPERVISOR	169,689.34	17,692.05	749.10	2,000.00	4,671.82	
		GAS OPERATIONS SR. MGR/MANAGER/SUPERVISOR	177,379.62	26,381.72	_	2,500.00	909.29	
		IT SR. MGR/MANAGER/SUPERVISOR	189,084.96	25,491.63	4,349.07	10,074.26	2,680.71	
		GAS OPERATIONS/FINANCE AND RISK ENGINEER/SR/EXP/PRN	122,616.22	10,472.41	-	6,077.70	4,490.88	
		ELECTRIC OPERATIONS LINEMAN/TROUBLEMAN	117,329.29	=	-	164,632.16	160.08	
		ELECTRIC OPERATIONS ANALYST/SPECIALIST, SR/EXP/PRN	137,101.74	13,338.87	_	-	17,702.35	
		ELECTRIC OPERATIONS CREW FOREMAN/LEADER	35,911.04	· -	_	16,010.70	_	
		ELECTRIC OPERATIONS LINEMAN/TROUBLEMAN	124,788.95	-	-	74,735.23	329.44	
		CUSTOMER CARE AND CRE ANALYST/SPECIALIST, SR/EXP/PRN	19,742.32	-		6,241.70	167.90	
		IT ASSISTANT/ANALYST/SPECIALIST/SR/EXP/PRN	130,494.70	11,264.66	-	500.00	410.06	
		STRATEGY & POLICY ASST./TRADER/POLICY ANALYST/SPECIALIST, SR/EXP/PRN	131,902.96	11,396.68	-	5,000.00	3,389.14	
		SHARED SERVICES SPECIALIS/SR/EXP/PRN	138,744.00	12,005.69	-	15,741.06	9,031.60	
		ELECTRIC OPERATIONS SR. MGR/MANAGER/SUPERVISOR	157,873.16	16,279.20	-	28,635.98	1,457.18	
		ELECTRIC OPERATIONS SR. MGR/MGR./SUPV.	6,290.49	20,573.03	-	158,610.28	-	
		ELECTRIC OPERATIONS JOURNEYMAN/TECHNICIAN/SR/EXP/PRN	123,129.74	-	-	61,542.48	-	
		GAS OPERATIONS SR. MGR/MANAGER/SUPERVISOR	143,562.00	14,882.10	-	62,913.42	2,935.17	
		ELECTRIC OPERATIONS LINEMAN/TROUBLEMAN	126,050.72	-	-	96,115.56	-	
		ELECTRIC OPERATIONS ANALYST/SPECIALIST, SR/EXP/PRN	160,631.20	16,971.99	-	12,199.59	189.48	

ı II	NITIALS	OCCUPATION	BASE COMPENSATION PAYMENTS (1)	INCENTIVE PAYMENTS (2)	LONG TERM INCENTIVE PROGRAM PAYMENTS (3)	OTHER PAYMENTS (4)	EXPENSE REIMBURSEMENTS (5)	NOTES
		ELECTRIC OPERATIONS SR. MGR/MANAGER/SUPERVISOR	179,247.34	22,923.51	11,826.27	3,793.32	17,071.46	6
		SUPPLY CHAIN/MATERIALS ANALYST/SPECIALIST, SR/EXP/PRN	52,365.27	2,349.52	-	-	5,625.84	4
		ELECTRIC OPERATIONS LINEMAN/TROUBLEMAN	123,789.84		-	129,310.16	-	
		CUSTOMER CARE AND CRE SR. PROGRAM/PROJECT MGR/MGR/SUPERVISOR	159,796.35	21,131.18	-	2,600.00	8,677.86	
		ELECTRIC OPERATIONS SR. MGR/MANAGER/SUPERVISOR	140,092.34	18,135.07	-	13,049.36	40,429.36	
		CUSTOMER CARE AND CRE ANALYST/SPECIALIST, SR/EXP/PRN	26,331.52		-	-	1,253.14	
		GAS OPERATIONS SR. MGR/MANAGER/SUPERVISOR	104,294.44	10,046.17	-	12,757.18	947.68	8
		GAS OPERATIONS CREW FOREMAN/LEADER	118,344.31	-	-	83,991.86	-	
		CUSTOMER CARE AND CRE SR. PROGRAM/PROJECT MGR/MGR/SUPERVISOR	91,875.00	7,268.63	-	4,000.00	1,759.70	
		STRATEGY & POLICY SR. MGR/MANAGER/SUPERVISOR	144,601.02	18,438.23	-	5,273.36	1,789.33	
		ELECTRIC OPERATIONS ANALYST/SPECIALIST, SR/EXP/PRN	124,312.90	11,098.21	-	89,820.56	26,160.70	
		CUSTOMER CARE AND CRE ANALYST/SPECIALIST, SR/EXP/PRN	80,156.25	5,137.80	-	500.00	3,005.68	
		ELECTRIC OPERATIONS ANALYST/SPECIALIST, SR/EXP/PRN	153,345.72	16,978.69	-	52,625.14	5,516.19	
		ELECTRIC OPERATIONS LINEMAN/TROUBLEMAN	129,484.32		-	182,294.93	560.28	
		GAS OPERATIONS ANALYST/SPECIALIST, SR/EXP/PRN	167,282.14	21,683.16	-	2,500.00	2,341.92	2
		GENERATION OPERATOR/PLANNER/SR	124,746.66	-	-	138,499.35	-	
		ELECTRIC OPERATIONS CREW FOREMAN/LEADER	55,992.63		-	23,219.42	-	
		GENERATION ANALYST/SPECIALIST, SR/EXP/PRN	130,830.46	11,255.43	-	18,970.69	-	
		GAS/ELECTRIC OPERATIONS SPECIALIST/SR/EXP/PRN	112,355.29		-	44,157.78	36.43	3
		ELECTRIC OPERATIONS CREW FOREMAN/LEADER	108,441.14		-	253,134.17		
		GAS OPERATIONS LEADER/FOREMAN	78,210.30		-	11,718.58		
		GAS/ELECTRIC OPERATIONS ADMINISTRATOR/SPECIALIST/SR/EXP/PRN	74,315.41	19,043.94	-	38,211.95		
		GAS OPERATIONS ESTIMATOR/SR/EXP/PRN	115,349.04	-	-	22,177.14	4,619.67	7
		CUSTOMER CARE AND CRE ANALYST/SPECIALIST, SR/EXP/PRN	11,716.25	-	-	6,041.87	503.16	6
		IT SR. MGR/MANAGER/SUPERVISOR	39,374.04		-		_	
		ELECTRIC OPERATIONS COORDINATOR/SR/EXP/PRN	126,863.60	-	-	48,479.84	216.92	2
		ELECTRIC OPERATIONS CREW FOREMAN/LEADER	134,881.52		-	30,850.12	_	
		GAS OPERATIONS ANALYST/SPECIALIST, SR/EXP/PRN	163,887.66	21,234.37	-	473.20	773.71	1
		GAS OPERATIONS ANALYST/SPECIALIST, SR/EXP/PRN	62,536.98	13,120.27	-	28,576.00	21,112.05	
		ELECTRIC OPERATIONS LEAD TECHNICIAN/OPERATOR	143,582.40	-	_	84,984.36	93.74	
		ELECTRIC OPERATIONS ANALYST/SPECIALIST, SR/EXP/PRN	139,236.00	12,048.28	-	31,454.42	-	
		CUSTOMER CARE AND CRE SR. PROGRAM/PROJECT MGR/MGR/SUPERVISOR	133,902.30	15,032.29	_	10,074.72	5,902.79	9
		GAS OPERATIONS COORDINATOR/SR/EXP/PRN	47,884.05	-	_	_	_	
		GAS OPERATIONS ANALYST/SPECIALIST, SR/EXP/PRN	121,247.90	10,373.87	_	18,918.75	15,194.04	4
		GENERATION PROCEDUE WRITER/PLANNER/SR/EXP/PRN	121,964.58	10,575.07	_	97,753.79	1,960.19	
		ELECTRIC OPERATIONS ENGINEER/SR/EXP/PRN	141,774.32			3,083.76	1,794.07	
		GAS OPERATIONS LEADER/FOREMAN	116,515.12			132,589.18	46.00	
		POWER GENERATION SR. MGR/MANAGER/SUPERVISOR	165,308.86	17,141.00		518.77	3,374.60	
		GENERATION INSTRUCTOR/TRAINER/TECHNICIAN/SR/EXP/PRN	103,308.80	17,141.00		516.77	3,374.00	,
		ELECTRIC OPERATIONS SR. MGR/MANAGER/SUPERVISOR	146,722.54	15,212.54	-	2,000.00	-	
		T SR. MGR/MANAGER/SUPERVISOR	189.262.46	24,538.82	2.214.72	2,000.00	97.65	=
				,		17 650 01		
		ELECTRIC OPERATIONS SR. MGR/MANAGER/SUPERVISOR GENERATION ANALYST/SPECIALIST. SR/EXP/PRN	189,226.80 126,617.28	25,025.98	4,883.31	17,658.81 8,444.64	15,078.75	
			.,	12,145.76	-	.,	2,587.28	
		GAS OPERATIONS LEADER/FOREMAN	133,344.12	14,000.774	-	77,740.60	10,738.21	
		GENERATION SR. MGR/MANAGER/SUPER VISOR	163,880.20	16,993.76	-	75,078.62	1,071.36	
		SAFETY, HEALTH, ECAP & DOT ASSISTANT/ANALYST/SPECIALIST, SR/EXP/PRN	148,142.44	19,106.97	-	100.00	4,581.64	
		CUSTOMER CARE INVESTIGATOR/SR/EXP/PRN	51,774.79	3,993.71	-	4,043.50	221.38	
		ELECTRIC OPERATIONS ANALYST/SPECIALIST, SR/EXP/PRN	126,500.00	10,908.71	-		934.58	
		ELECTRIC OPERATIONS LINEMAN/TROUBLEMAN	122,808.44	-	-	81,171.83	49.50	
		ELECTRIC OPERATIONS SR. MGR/MANAGER/SUPERVISOR	161,086.73	21,721.66	-	17,974.00	1,085.06	5
		HUMAN RESOURCES ANALYST/SPECIALIST, SR/EXP/PRN	40,343.22	19,870.73	-	72,591.24	-	
		ELECTRIC OPERATIONS ENGINEER/ASSOC/SR/EXP/PRN	129,076.11	-	-	28,879.54	-	
		ELECTRIC OPERATIONS ANALYST/SPECIALIST, SR/EXP/PRN	152,736.54	13,193.25	-	-	873.29)
		ELECTRIC OPERATIONS ESTIMATOR/SR/EXP/PRN	121,251.18	-	-	30,766.88	-	
		GAS OPERATIONS SR. MGR/MANAGER/SUPERVISOR	116,402.68	19,108.66	5,293.71	2,534.81	371.20	
		GAS OPERATIONS ANALYST/SPECIALIST, SR/EXP/PRN	129,249.54	17,032.86	-	62,890.98	29,388.96	δ
		ELECTRIC OPERATIONS LINEMAN/TROUBLEMAN	101,390.54		-	212,684.91	194.58	В
		SHARED SERVICES LAND AGENT/CONSULTANT/SENIOR/EXPERT/PRINCIPAL	123,523.75		-	6,254.25	2,547.35	5
		SAFETY, HEALTH, ECAP & DOT SR. MGR/MANAGER/SUPERVISOR	176,670.14	18,315.16	-	14,640.62	729.01	1
		GAS OPERATIONS ANALYST/SPECIALIST, SR/EXP/PRN	152,765.53	13,111.09	-	500.00	-	
		GAS OPERATIONS LEADER/CREW/FOREMAN	130,702.97	-	-	4,373.74		
		ELECTRIC OPERATIONS CREW FOREMAN/LEADER	126,364.67	-	-	12,311.22	-	

ME II	NITIALS	OCCUPATION	BASE COMPENSATION PAYMENTS (1)	INCENTIVE PAYMENTS (2)	LONG TERM INCENTIVE PROGRAM PAYMENTS (3)	OTHER PAYMENTS (4)	EXPENSE REIMBURSEMENTS (5)	NOTES
		GAS OPERATIONS ANALYST/SPECIALIST, SR/EXP/PRN	132,277.46	11,165.84	-	11,455.09	5,637.52	2
		GAS OPERATIONS PROGRAM/PROJECT MGR/SR/EXP/PRN	136,428.00	11,738.94	-	1,602.78	8,678.16	5
		GAS OPERATIONS SR. MGR/MANAGER/SUPERVISOR	132,201.06	13,671.01	-	48,990.26	32,734.06	5
		GAS OPERATIONS PROGRAM/PROJECT MGR/SR/EXP/PRN	158,328.00	13,700.32	-	989.56	2,990.81	
		ELECTRIC OPERATIONS OPERATOR/DISPATCHER/OPERATOR/SR/EXP/PRN	117,241.92		-	149,072.99	451.82	
		ELECTRIC OPERATIONS LINEMAN/TROUBLEMAN	99,922.76	-	-	99,582.14	2,418.90	
		FINANCE AND RISK SR. MGR/MANAGER/SUPERVISOR	162,464.24	21,034.32	-	18,918.85	180.00	
		ELECTRIC OPERATIONS ENGINEER/SR/EXP/PRN	150,296.00	12,990.66	-	13,781.14	560.27	7
		CUSTOMER CARE AND CRE SR. PROGRAM/PROJECT MGR/MGR/SUPERVISOR	176,857.34	22,918.22	749.16	-	-	
		IT ASSISTANT/ANALYST/SPECIALIST/SR/EXP/PRN	182,370.36	24,546.38	2,074.50	8,816.06	2,303.56	
		FINANCE AND RISK SR. MGR/MANAGER/SUPERVISOR	166,740.46	21,300.69	7,656.30	4,725.86	1,662.80)
		ELECTRIC OPERATIONS CREW FOREMAN/LEADER	139,454.38	-	-	144,399.70	-	
		GAS OPERATIONS ANALYST/SPECIALIST, SR/EXP/PRN	130,038.96	11,650.02	-	9,354.17	18,995.30	
		ELECTRIC OPERATIONS SR. MGR/MANAGER/SUPER VISOR	133,302.76	13,538.93	-	7,304.21	508.88	3
		ELECTRIC OPERATIONS ANALYST/SPECIALIST, SR/EXP/PRN			-			
		FINANCE AND RISK ASSISTANT/ANALYST/SPECIALIST, SR/EXP/PRN	133,466.04	11,530.21	-	625.00	269.21	l
		ELECTRIC OPERATIONS LINEMAN/TROUBLEMAN	130,815.27	-	-	108,667.69	-	
		ELECTRIC OPERATIONS LINEMAN/TROUBLEMAN	132,356.36		-	47,561.40		
		ELECTRIC OPERATIONS ENGINEER/SR/EXP/PRN	127,750.00	11,024.90	-	32,269.70	725.26	
		GENERATION SR. MGR/MANAGER/SUPERVISOR	170,179.08	17,652.24	-	97,017.11	1,856.42	
		ELECTRIC OPERATIONS SR. MGR/MANAGER/SUPERVISOR	142,086.00	14,509.08	-	41,098.41	4,765.93	
		POWER GENERATION ENGINEER/ASSOC/SR/EXP/PRN	128,250.00	11,068.05	-	9,768.39	2,949.65	5
		ELECTRIC OPERATIONS LINEMAN/TROUBLEMAN	84,291.50	-	-	323,835.94	-	
		ELECTRIC OPERATIONS LINEMAN/TROUBLEMAN	129,978.88		-	106,009.92	-	
		STRATEGY & POLICY DIRECTOR/SR. DIRECTOR/CHIEF	191,583.51	57,959.38	4,829.58	21,044.34	2,831.78	
		SHARED SERVICES PROGRAM/PROJECT MGR/SR/EXP/PRN	103,046.38		-	36,984.57	6,588.49	
		GAS OPERATIONS SR. MGR/MANAGER/SUPERVISOR	140,280.48	13,586.25	-	2,032.16	13,192.85	
		SUPPLY CHAIN/MATERIALS ANALYST/SPECIALIST, SR/EXP/PRN	157,576.86	20,425.15	-	3,000.00	4,015.65	
		ELECTRIC OPERATIONS ANALYST/SPECIALIST, SR/EXP/PRN	161,572.30	13,943.80	-	3,914.22	2,274.42	2
		GENERAL COUNSEL ANALYST/SPECIALIST, SR/EXP/PRN	163,277.75	21,386.69	-	13,701.24	-	
		ELECTRIC OPERATIONS OPERATOR/DISPATCHER/OPERATOR/SR/EXP/PRN	104,685.84		-	43,560.23	405.06	
		ELECTRIC OPERATIONS SR. MGR/MANAGER/SUPERVISOR	145,260.66	15,165.93	-	123,593.25	3,026.11	
		ELECTRIC OPERATIONS LINEMAN/TROUBLEMAN	113,572.11	-	-	233,228.77	3,240.77	
		ELECTRIC OPERATIONS SR. MGR/MANAGER/SUPERVISOR	154,968.86	20,883.41	-	11,800.00	5,855.34	
		ELECTRIC OPERATIONS SR. MGR/MANAGER/SUPERVISOR	155,251.33	17,993.75	-	23,419.01	1,030.71	I
		CUSTOMER CARE AND CRE ANALYST/SPECIALIST, SR/EXP/PRN	155,340.53	20,121.91	2,346.21	-	107.44	
		SUPPLY CHAIN/MATERIALS ANALYST/SPECIALIST, SR/EXP/PRN	139,428.00	12,082.73	-	11,153.26	41.76	5
		ELECTRIC OPERATIONS OPERATOR/DISPATCHER/OPERATOR/SR/EXP/PRN	125,618.05		-	92,180.80	-	
		ELECTRIC OPERATIONS COORDINATOR/SR/EXP/PRN	131,131.84	•	-	24,732.25	-	
		GAS OPERATIONS/FINANCE AND RISK ENGINEER/SR/EXP/PRN	149,932.00	12,948.67	-	290.00	2,399.81	
		GAS OPERATIONS PROGRAM/PROJECT MGR/SR/EXP/PRN	136,964.00	11,946.52	-	5,260.06	147.08	3
		IT ASSISTANT/ANALYST/SPECIALIST/SR/EXP/PRN	146,575.04	12,662.69	-	•		
		SAFETY, HEALTH, ECAP & DOT DIRECTOR/SR. DIRECTOR/CHIEF	166,571.50	28,750.42	3,811.77	-	2,346.99)
		GENERATION INSTRUCTOR/SR/EXP/PRN	151,269.16	13,264.79	-	70,789.13		
		FINANCE AND RISK SR. MGR/MANAGER/SUPERVISOR	141,951.50	12,263.27	-	-		
		ELECTRIC OPERATIONS LINEMAN/TROUBLEMAN	124,703.34		-	134,568.57		
		SHARED SERVICES PLANNER/SR/EXP/PRN	144,341.79	12,495.04	-	10,637.81	7,552.40)
		GAS OPERATIONS LEADER/FOREMAN	125,461.00	-	-	58,789.20		
		POWER GENERATION DIRECTOR/SR. DIRECTOR/CHIEF	168,954.84	22,550.51	3,250.44	10,805.17	-	
		ELECTRIC OPERATIONS OPERATOR/DISPATCHER/OPERATOR/SR/EXP/PRN	123,934.97		-	110,211.26	-	
		ELECTRIC OPERATIONS SR. MGR/MANAGER/SUPERVISOR	108,694.64	15,126.56	-	561.80	3,840.95	
		POWER GENERATION ANALYST/SPECIALIST, SR/EXP/PRN	157,084.35	13,556.50	-	16,938.81	2,576.92	
		GENERATION ANALYST/SPECIALIST, SR/EXP/PRN	164,714.85	14,299.51	-	1,213.70	9,653.82	
		CUSTOMER CARE AND CRE SR. PROGRAM/PROJECT MGR/MGR/SUPERVISOR	147,232.85	18,669.99	4,951.84	2,750.00	1,401.64	1
		ELECTRIC OPERATIONS SR. MGR/MGR./SUPV.	68,305.68	-	-	-		
		GENERATION SR. MGR/MANAGER/SUPERVISOR	147,578.20	15,398.91	-	40,143.88		
		SHARED SERVICES LAND AGENT/CONSULTANT/SENIOR/EXPERT/PRINCIPAL	125,663.28	-	-	9,018.43	2,708.54	
		HUMAN RESOURCES ANALYST/SPECIALIST, SR/EXP/PRN	133,479.36	11,849.23	-	3,447.52	673.85	5
		FINANCE AND RISK SR. MGR/MANAGER/SUPER VISOR	603.48	-	-	289.85		
		GAS OPERATIONS ANALYST/SPECIALIST, SR/EXP/PRN	150,396.44	12,878.41	-	7,106.06	2,957.97	
		IT SR. MGR/MANAGER/SUPERVISOR	171,688.16	22,552.50	-	5,188.74	3,080.45	
		IT SR. MGR/MANAGER/SUPERVISOR	169,285.04	21,942.77	4,544.55	1,200.00	151.52	,
		GENERATION SR. MGR/MANAGER/SUPERVISOR	152,725.04	15,832.81	.,	12,036.12	151.52	_

Æ	INITIALS	OCCUPATION	BASE COMPENSATION PAYMENTS (1)	INCENTIVE PAYMENTS (2)	LONG TERM INCENTIVE PROGRAM PAYMENTS (3)	OTHER PAYMENTS (4)	EXPENSE REIMBURSEMENTS (5)	NOTES
		CUSTOMER CARE AND CRE SR. PROGRAM/PROJECT MGR/MGR/SUPERVISOR	167,697.04	21,719.74	2,558.07	9,994.80	9,648.49	9
		STRATEGY & POLICY ASST./TRADER/POLICY ANALYST/SPECIALIST, SR/EXP/PRN	121,281.10	10,375.78	-	33.88	540.00	0
		GAS OPERATIONS LEADER/FOREMAN	106,332.44	-	-	25,087.81	104.57	
		STRATEGY & POLICY DIRECTOR/SR. DIRECTOR/CHIEF	232,143.50	80,554.04	22,593.42	448.24	8,268.99	9
		ELECTRIC OPERATIONS ENGINEER/ASSOC/SR/EXP/PRN	127,297.60		-	30,974.38	-	
		GAS OPERATIONS ANALYST/SPECIALIST, SR/EXP/PRN	105,320.27		-	4,731.00	6,407.77	
		ELECTRIC OPERATIONS ANALYST/SPECIALIST, SR/EXP/PRN	154,105.00	14,220.45	-	67,567.85	4,751.22	2
		ELECTRIC OPERATIONS LINEMAN/TROUBLEMAN	123,407.03		-	159,674.07	-	
		ELECTRIC OPERATIONS ANALYST/SPECIALIST, SR/EXP/PRN	177,216.00	15,334.72	-	7,932.12	5,122.45	
		ELECTRIC OPERATIONS ANALYST/SPECIALIST, SR/EXP/PRN	161,990.57	20,845.57	-		295.15	
		ELECTRIC OPERATIONS ENGINEER/ASSOC/SR/EXP/PRN	135,049.76		-	132,151.23	57.19	9
		ELECTRIC OPERATIONS LINEMAN/TROUBLEMAN	124,016.01		-	154,874.79	-	
		ELECTRIC OPERATIONS DIRECTOR/SR. DIRECTOR/CHIEF	178,983.05	25,476.18	-	15,300.00	231.20	
		SHARED SERVICES PROGRAM/PROJECT MGR/SR/EXP/PRN	119,873.32	10,902.71	-		2,169.71	
		GAS OPERATIONS ANALYST/SPECIALIST, SR/EXP/PRN	157,582.32	13,462.79	-	6,385.20	14,299.24	4
		ELECTRIC OPERATIONS LINEMAN/TROUBLEMAN	137,152.37	-	-	131,746.03	-	
		ELECTRIC OPERATIONS CREW FOREMAN/LEADER	138,552.88	-	-	142,248.42	-	
		ELECTRIC OPERATIONS SR. MGR/MANAGER/SUPERVISOR	121,234.97	14,305.45	-	35,290.33	116.00	
		ELECTRIC OPERATIONS CREW FOREMAN/LEADER	128,996.45		-	119,381.25	25.07	7
		GAS OPERATIONS ENGINEER/ASSOC/SR/EXP/PRN	110,576.09	-	-	2,672.93	927.38	8
		CUSTOMER CARE AND CRE SR. PROGRAM/PROJECT MGR/MGR/SUPERVISOR	135,240.00	14,042.98	-	4,733.33	4,485.68	8
		SUPPLY CHAIN/MATERIALS ANALYST/SPECIALIST, SR/EXP/PRN	158,358.53	18,853.06	-		-	
		ELECTRIC OPERATIONS LINEMAN/TROUBLEMAN	125,888.13	-	-	109,245.62	73.15	5
		ELECTRIC OPERATIONS CREW FOREMAN/LEADER	134,116.08	-	-	77,671.12	-	
		SHARED SERVICES ANALYST/SPECIALIST, SR/EXP/PRN	159,192.00	13,775.08	-	8,912.70	8,418.65	5
		GENERATION ANALYST/SPECIALIST, SR/EXP/PRN	146,551.20	12,660.63	-	23,086.52	-	
		ELECTRIC OPERATIONS ESTIMATOR/SR/EXP/PRN	113,800.88	-	_	50,725.89	_	
		ELECTRIC OPERATIONS ANALYST/SPECIALIST, SR/EXP/PRN	195,726.00	16,894.03	-	23,873.50	6,600.00	0
		POWER GENERATION ENGINEER/ASSOC/SR/EXP/PRN	142,440.00	12,325.51	_	205.44	5,544.97	7
		POWER GENERATION ANALYST/SPECIALIST, SR/EXP/PRN	139,084.00	12,003.05	-	3,504.80	6,527.87	7
		ELECTRIC OPERATIONS SR. MGR/MANAGER/SUPERVISOR	196,679.70	25,486.90	4,334.22	24,699.50	6,342.89	9
		SUPPLY CHAIN/MATERIALS ANALYST/SPECIALIST, SR/EXP/PRN	125,006.16	10,799.35	-		3,183.54	4
		SHARED SERVICES SR. MGR/MANAGER/SUPERVISOR	147,975.15	13,490.25	_	7,595.31	1,207.46	
		GENERATION INSTRUCTOR/TRAINER/TECHNICIAN/SR/EXP/PRN	122,404.80	-	_	119,218.16	_	
		ELECTRIC OPERATIONS ENGINEER/ASSOC/SR/EXP/PRN	132,084.60	-	_	38,129.07	385.70	0
		ELECTRIC OPERATIONS ENGINEER/SR/EXP/PRN	143,162.78	12,335.53	_	5,618.02	_	
		ELECTRIC OPERATIONS ANALYST/SPECIALIST, SR/EXP/PRN	153,266.46	13,417.51	_	1,501.39	11,589.69	9
		ELECTRIC OPERATIONS ANALYST/SPECIALIST, SR/EXP/PRN	177,216.00	15,334.72	-	15,087.60	2,462.66	6
		GAS OPERATIONS ANALYST/SPECIALIST, SR/EXP/PRN	132,384.59	11,381.30	-	900.00	2,264.74	
		GENERATION SR. MGR/MANAGER/SUPERVISOR	167,098.86	17,341.56	_	4,062.68	626.50	
		T ASSISTANT/ANALYST/SPECIALIST/SR/EXP/PRN	41.812.55	6,152.03	_	14,522.01	-	
		SUPPLY CHAIN/MATERIALS SR. MGR/MANAGER/SUPERVISOR	181,981.69	23,330.75	4,381.83	33,447.00	52,522.27	7
		SAFETY, HEALTH, ECAP & DOT SR, MGR/MANAGER/SUPERVISOR	129.684.93	10,897.05	=	2,350.70	7,999.12	
		ELECTRIC OPERATIONS ANALYST/SPECIALIST, SR/EXP/PRN	159,335.72	13,912.15	-	776.34	3,268.19	
		POWER GENERATION ANALYST/SPECIALIST, SR/EXP/PRN	118,764.37	11,779.11	_	7,980.00	2,967.99	
		FINANCE AND RISK ASSISTANT/ANALYST/SPECIALIST, SR/EXP/PRN	151,143.42	17,386.97	_	-	2,316.48	
		ELECTRIC OPERATIONS LINEMAN/TROUBLEMAN	129,565.63	- ,,,,,,,,,,,,,,,,,,,,,,,,,,,,,,,,,,,,,		118,046.74	_,	
		FINANCE AND RISK SR. MGR/MANAGER/SUPER VISOR	129,842.00	11,967.43	_	760.65	932.35	5
		FINANCE AND RISK SR. MGR/MANAGER/SUPERVISOR	151,190.74	19,484.78	1,450.71	3,350.00		
		IT ASSISTANT/ANALYST/SPECIALIST/SR/EXP/PRN	128,748.34	12,496.80	-,	8,559.07	4,162.97	7
		ELECTRIC OPERATIONS LINEMAN/TROUBLEMAN	116,688.51	12,170.00		133,745.02	1,102.77	,
		GENERATION SR. MGR/MANAGER/SUPER VISOR	170,179.34	17,637.61		91,188.89	3,018.49	a
		CUSTOMER CARE AND CRE ANALYST/SPECIALIST, SR/EXP/PRN	45,414.82	9,681.20		7,092.45	1,069.94	
		ELECTRIC OPERATIONS ESTIMATOR/SR/EXP/PRN	102,320.06	>,001.20	_	7,072.13	1,005.51	
		GAS OPERATIONS ANALYST/SPECIALIST, SR/EXP/PRN	170,372.30	23,945.20	805.95	2,500.00	•	
		ELECTRIC OPERATIONS SR. MGR/MANAGER/SUPERVISOR	124,703.96	3,112.82	603.93	38,057.19	821.86	6
		ELECTRIC OPERATIONS SR. MOR/MANAGER/SOPERVISOR ELECTRIC OPERATIONS LINEMAN/TROUBLEMAN	122,776.98	3,112.62	-	79,930.32	621.60	~
		ELECTRIC OPERATIONS LINEMAN/TROUBLEMAN IT TECHNICIAN/SR/EXP/PRN	122,776.98	-	-	109,060.06	369.88	0
		IT TECHNICIAN/SR/EXP/PRN GAS OPERATIONS SR. MGR/MANAGER/SUPERVISOR	74,516.45	12,350.96	-	557.76	3,478.35	
		IT DIRECTOR/SR. DIRECTOR/CHIEF	/4,516.45 215,392.68	12,350.96 84,359.79	17,495.99	22,745.61	3,478.33 18,371.48	
		GENERATION SR. MGR/MANAGER/SUPERVISOR			17,495.99			
		GENERATION SK. MGK/MANAGER/SUPER VISOR	159,354.78	20,644.68	-	4,000.00	2,772.68	8
		GAS OPERATIONS SR. MGR/MANAGER/SUPERVISOR	121,663.53	12,823.26		50,301.72	195.08	0

T NAME	INITIALS	OCCUPATION	BASE COMPENSATION PAYMENTS (1)	INCENTIVE PAYMENTS (2)	LONG TERM INCENTIVE PROGRAM PAYMENTS (3)	OTHER PAYMENTS (4)	EXPENSE REIMBURSEMENTS (5)	NOTES
		ELECTRIC OPERATIONS LEAD TECHNICIAN/OPERATOR	145,517.91		-	37,411.01		
		ELECTRIC OPERATIONS SR. MGR/MANAGER/SUPERVISOR	136,989.96	11,853.92	-	-	146.40	
		IT SR. MGR/MANAGER/SUPERVISOR	213,697.80	28,638.96	8,811.72	8,428.54	722.84	
		ELECTRIC OPERATIONS ANALYST/SPECIALIST, SR/EXP/PRN	182,484.00	15,790.58	-	3,407.65	8,738.36	
		GENERATION TECHNICIAN/OPERATOR	23,506.80	-	-	32,742.54	-	
		CUSTOMER CARE AND CRE ANALYST/SPECIALIST, SR/EXP/PRN	104,875.04	8,683.61	-	890.00	2,449.54	
		ELECTRIC OPERATIONS ENGINEER/ASSOC/SR/EXP/PRN	69,796.80	•	-	55,551.56	-	
		CUSTOMER CARE AND CRE ANALYST/SPECIALIST, SR/EXP/PRN	136,635.80	11,805.61	-		328.43	
		ELECTRIC OPERATIONS ANALYST/SPECIALIST, SR/EXP/PRN	117,471.35	-	-	5,880.72	-	
		IT ASSISTANT/ANALYST/SPECIALIST/SR/EXP/PRN	164,666.66	14,221.89	-	7,500.00	-	
		GAS/ELECTRIC OPERATIONS SPECIALIST/SR/EXP/PRN	111,518.01	-	-	7,143.28		
		ELECTRIC OPERATIONS SR. MGR/MANAGER/SUPERVISOR	193,370.58	24,965.07	-	25,376.14	3,783.20	
		ELECTRIC OPERATIONS CREW FOREMAN/LEADER	122,091.20	-	-	45,412.06	2 020 12	
		ELECTRIC OPERATIONS OPERATOR/DISPATCHER/OPERATOR/SR/EXP/PRN	127,404.08	22.015.75	1.074.60	36,365.90	2,028.13	
		HUMAN RESOURCES SR. MGR/MANAGER/SUPERVISOR	176,838.36	22,915.75	1,074.60	500.00	12,743.70	
		IT ASSISTANT/ANALYST/SPECIALIST/SR/EXP/PRN	137,721.93	11,909.23	-	500.00	495.00	
		GAS OPERATIONS SR. MGR/MANAGER/SUPERVISOR	132,902.46	14,246.64	-	2,931.08	241.65	
		GAS OPERATIONS ANALYST/SPECIALIST, SR/EXP/PRN ELECTRIC OPERATIONS SR. MGR/MANAGER/SUPERVISOR	144,249.36 168,816.48	12,461.77 17,500.98	-	2,571.08	17,441.23 236.00	
					0.107.01	9 500 00		
		IT SR. MGR/MANAGER/SUPERVISOR ELECTRIC OPERATIONS DIRECTOR/SR. DIRECTOR/CHIEF	203,791.66 218,156.84	26,380.99 85,242.51	9,107.01 9,548.42	8,500.00 44,771.58	119.11 3,036.48	
		POWER GENERATION ANALYST/SPECIALIST, SR/EXP/PRN	218,156.84 6,805.56	63,242.31	9,548.42	5,000.00	3,030.48	
		FOWER GENERATION ANALYST/SPECIALIST, SR/EXP/PRN STRATEGY & POLICY ASST/TRADER/POLICY ANALYST/SPECIALIST, SR/EXP/PRN	68,893.70	8,920.12	-	23,918.38	816.78	
		GAS OPERATIONS ANALYST/SPECIALIST, SR/EXP/PRN	121,002.92	8,920.12 12,358.45	-	23,918.38 4,143.53	6,178.94	
		POWER GENERATION SR. MGR/MANAGER/SUPER VISOR	143,918.21	14,916.33	-	4,143.53 15,872.56	544.89	
		STRATEGY & POLICY DIR/SUPPLY CHAIN/MATERIALS DIR/SR. DIR/CHIEF	29,935.90	27,660.68	18,384.76	94,841.37	151.11	
		ELECTRIC OPERATIONS ANALYST/SPECIALIST, SR/EXP/PRN	126,183.79	27,000.06	18,384.70	19,262.83	131.11	
		POWER GENERATIONS ANALTS I/SPECIALIST, SK/EAP/PRN	127,740.00		-	79,202.48	1,413.53	
		GAS OPERATIONS ANALYST/SPECIALIST, SR/EXP/PRN	154,615.68	13,186.31	-	4,500.00	548.28	
		ELECTRIC OPERATIONS LINEMAN/TROUBLEMAN	119,601.82	13,100.31		173,720.27	340.20	
		ELECTRIC OPERATIONS ANALYST/SPECIALIST, SR/EXP/PRN	177,216.00	15,334.72	_	805.10	1,918.48	
		SHARED SERVICES ANALYST/SPECIALIST, SR/EXP/PRN	139,428.00	12,064.89	_	776.22	318.44	
		GAS OPERATIONS/FINANCE AND RISK ENGINEER/SR/EXP/PRN	134,361.08	11,483.29	_	870.74	1,565.61	
		ELECTRIC OPERATIONS CREW FOREMAN/LEADER	138,287.22	-	_	102,596.64	-	
		CUSTOMER CARE AND CRE ANALYST/SPECIALIST, SR/EXP/PRN	125,490.27	16,109.54	-	835.00	2,554.94	
		ELECTRIC OPERATIONS SR. MGR/MANAGER/SUPERVISOR	151,021.04	15,652.02	-	62,205.07	7,203.72	
		GAS OPERATIONS/FINANCE AND RISK ENGINEER/SR/EXP/PRN	133,845.62	11,439.25	-	-	.,	
		ELECTRIC OPERATIONS CREW FOREMAN/LEADER	129,191.38	-	-	42,348.86		
		ELECTRIC OPERATIONS CREW FOREMAN/LEADER	118,601.60	-	-	11,816.34		
		GENERATION PROCEDUE WRITER/PLANNER/SR/EXP/PRN	105,450.01		-	35,813.52		
		ELECTRIC OPERATIONS SR. MGR/MANAGER/SUPERVISOR	156,525.54	16,861.07	-	89,431.37	30.00	
		ELECTRIC OPERATIONS ENGINEER/ASSOC/SR/EXP/PRN	125,542.70	-	-	131,212.39	228.52	
		ELECTRIC OPERATIONS ESTIMATOR/SR/EXP/PRN	122,977.06	-	-	38,289.20		
		ELECTRIC OPERATIONS ENGINEER/SR/EXP/PRN	133,226.00	11,497.48	-	3,228.00	453.18	
		GENERATION SR. MGR/MANAGER/SUPERVISOR	143,821.31	11,710.56	-	62,856.86	3,636.23	
		IT ASSISTANT/ANALYST/SPECIALIST/SR/EXP/PRN	126,064.84	12,272.73	-	18,068.53	2,293.49	
		FINANCE AND RISK SR. MGR/MANAGER/SUPERVISOR	175,675.00	22,764.99	5,408.82	4,500.00	5,551.20	
		CUSTOMER CARE AND CRE ANALYST/SPECIALIST, SR/EXP/PRN	149,107.66	13,049.33	-	5,336.28	128.50	
		ELECTRIC OPERATIONS JOURNEYMAN/TECHNICIAN/SR/EXP/PRN	89,901.17		-	60,200.35	669.46	
		ELECTRIC OPERATIONS COORDINATOR/SR/EXP/PRN	128,836.82		-	91,950.32	8,595.58	
		GAS/ELECTRIC OPERATIONS SPECIALIST/SR/EXP/PRN	120,107.23	-	-	69,308.44	274.29	
		GENERATION INSTRUCTOR/TRAINER/TECHNICIAN/SR/EXP/PRN	75,990.30	-	-	25,155.27		
		GENERATION INSTRUCTOR/TRAINER/TECHNICIAN/SR/EXP/PRN	127,952.70	-	-	41,171.41		
		ELECTRIC OPERATIONS SR. MGR/MANAGER/SUPERVISOR	148,317.86	15,363.85	-	2,553.33	12,352.64	
		CUSTOMER CARE AND CRE ANALYST/SPECIALIST, SR/EXP/PRN	8,816.64	2,604.17	1,481.94	200,519.72		
		ELECTRIC OPERATIONS ENGINEER/ASSOC/SR/EXP/PRN	115,282.58		-	44,362.76	3,386.04	
		FINANCE AND RISK SR. MGR/MANAGER/SUPERVISOR	162,949.14	21,115.90	-	3,050.00	3,435.46	
		ELECTRIC OPERATIONS ANALYST/SPECIALIST, SR/EXP/PRN	140,116.65	12,131.29	-	5,627.40	4,435.07	
		GAS OPERATIONS PROGRAM/PROJECT MGR/SR/EXP/PRN	158,328.00	13,700.32	-	225.00	1,360.18	
		POWER GENERATION OPERATOR/DISPATCHER	135,364.87	•	-	48,726.59	67.73	
		IT ASSISTANT/ANALYST/SPECIALIST/SR/EXP/PRN	144,273.90	14,897.72	-	34,455.85	2,798.98	
		ELECTRIC OPERATIONS CREW FOREMAN/LEADER	133,669.71	-	-	100,486.19	-	
		ELECTRIC OPERATIONS OPERATOR/DISPATCHER/OPERATOR/SR/EXP/PRN	104,357.08	-	-	132,340.56	-	

Æ E	NITIALS	OCCUPATION	BASE COMPENSATION PAYMENTS (1)	INCENTIVE PAYMENTS (2)	LONG TERM INCENTIVE PROGRAM PAYMENTS (3)	OTHER PAYMENTS (4)	EXPENSE REIMBURSEMENTS (5)	NOTES
	SHA	RED SERVICES PLANNER/SR/EXP/PRN	146,172.00	13,280.87	-	37,724.73	19,875.84	4
	SHA	ARED SERVICES ANALYST/SPECIALIST, SR/EXP/PRN	142,052.00	12,274.52	-	4,897.12	419.09	9
		CTRIC OPERATIONS ANALYST/SPECIALIST, SR/EXP/PRN	168,756.00	14,602.68	-	3,564.07	4,890.18	
		CTRIC OPERATIONS ENGINEER/SR/EXP/PRN	140,524.00	12,131.08	-	11,344.81	211.70	
		STOMER CARE AND CRE ANALYST/SPECIALIST, SR/EXP/PRN	53,654.99	7,479.32	-	3,757.73	225.00	
		CTRIC OPERATIONS SR. MGR/MANAGER/SUPERVISOR	153,357.00	16,985.83	-	64,903.93	1,926.78	
		S OPERATIONS ANALYST/SPECIALIST, SR/EXP/PRN	145,797.36	12,339.84	-	-	6,815.4	
		STOMER CARE AND CRE SR. MGR./MGR/SUPV/DIR/SR. DIR/CHIEF	209,000.04	77,393.55	12,345.66	1,000.00	7,411.10	0
		CTRIC OPERATIONS SR. MGR/MANAGER/SUPERVISOR	144,743.18	15,009.33	-	33,575.18	-	
		STOMER CARE AND CRE SR. PROGRAM/PROJECT MGR/MGR/SUPERVISOR	128,941.80	15,600.92	-	2,303.00	2,008.30	0
		CTRIC OPERATIONS LINEMAN/TROUBLEMAN	108,758.04	-		27,900.33	-	
		CTRIC OPERATIONS SR. MGR/MANAGER/SUPERVISOR	196,457.82	26,440.71	1,498.32	8,100.00	3,314.72	
		S OPERATIONS ANALYST/SPECIALIST, SR/EXP/PRN	150,518.50	12,938.39	-	4,856.80	6,889.43	
		CTRIC OPERATIONS OPERATOR/DISPATCHER/OPERATOR/SR/EXP/PRN	117,556.00	-	-	17,555.86	2,163.19	
		TETY, HEALTH, ECAP & DOT ASSISTANT/ANALYST/SPECIALIST, SR/EXP/PRN	126,770.22	11,892.92	-	22,921.00	7,511.38	
		G OPERATIONS ESTIMATOR/SR/EXP/PRN	118,969.64	-	-	3,771.32	771.7	5
		ARED SERVICES SR. MGR/MANAGER/SUPERVISOR	54,240.26	7,677.44	-	8,899.41		
		STOMER CARE AND CRE ANALYST/SPECIALIST, SR/EXP/PRN	136,884.86	11,819.34	-	289.92	461.50	
		CTRIC OPERATIONS ANALYST/SPECIALIST, SR/EXP/PRN	159,468.00	14,304.94	-	10,814.00	833.0	
		CTRIC OPERATIONS LINEMAN/TROUBLEMAN	98,233.37	•		194,431.71	610.76	
		VERATION ANALYST/SPECIALIST, SR/EXP/PRN	140,567.60	•		1,002.60	460.50	
		CTRIC OPERATIONS SR. MGR/MANAGER/SUPERVISOR	124,392.04	12,893.85	-	15,913.05	685.14	
		VER GENERATION ENGINEER/ASSOC/SR/EXP/PRN	142,493.40	12,331.68	-	10,648.64	29,539.93	
		CTRIC OPERATIONS OPERATOR/DISPATCHER/OPERATOR/SR/EXP/PRN	108,888.74	-	-	138,059.69	1,325.20	
		MAN RESOURCES SR. MGR/MANAGER/SUPERVISOR	131,449.61	11,994.49	-	4,262.76	4,918.42	
	FIN.	ANCE AND RISK DIRECTOR/SR. DIRECTOR/CHIEF	175,461.74	52,036.73	6,501.33	2,937.88	173.69	9
	STR	ATEGY & POLICY SR. MGR/MANAGER/SUPERVISOR	164,039.68	21,001.46	2,167.11	3,100.00	-	
	FIN.	ANCE AND RISK ASSISTANT/ANALYST/SPECIALIST, SR/EXP/PRN	136,274.32	13,391.62	-	25.00	-	
		S/ELECTRIC OPERATIONS SPECIALIST/SR/EXP/PRN	131,318.88		-	6,218.27	11,488.00	6
	GEN	VERATION INSTRUCTOR/TRAINER/TECHNICIAN/SR/EXP/PRN	124,319.80		-	110,448.54	273.18	8
		S OPERATIONS/FINANCE AND RISK ENGINEER/SR/EXP/PRN	118,572.04	10,829.86	-	-	2,509.96	6
	ELE	CTRIC OPERATIONS OPERATOR/DISPATCHER/OPERATOR/SR/EXP/PRN	76,154.56	-	-	476,829.28	-	
	STR	ATEGY & POLICY SR. MGR/MANAGER/SUPERVISOR	153,186.16	19,916.12	-	833.88	3,110.04	4
	GAS	S OPERATIONS ANALYST/SPECIALIST, SR/EXP/PRN	185,588.36	16,016.37	-	20,234.29	11,712.6	4
	POV	VER GENERATION ANALYST/SPECIALIST, SR/EXP/PRN	108,556.18	9,166.62	-	52,723.15	19,240.33	2
	GAS	S OPERATIONS ANALYST/SPECIALIST, SR/EXP/PRN	168,072.43	20,929.03	-	6,021.01	1,212.28	8
	GEN	VERAL COUNSEL CHIEF COUNSEL	173,741.46	48,244.15	16,518.58	-	2,819.50	0
	STR	ATEGY & POLICY ASST./TRADER/POLICY ANALYST/SPECIALIST, SR/EXP/PRN	144,630.79	12,350.28	-	2,778.88	4,964.23	3
	ELE	CTRIC OPERATIONS/HUMAN RESOURCES INSTRUCTOR/SR/EXP/PRN	135,922.45	13,818.39	-	15,670.05	2,357.70	0
	SHA	ARED SERVICES ANALYST/SPECIALIST, SR/EXP/PRN	160,176.00	13,860.23	-	8,501.00	5,400.22	2
	ELE	CTRIC OPERATIONS SR. MGR/MANAGER/SUPERVISOR	167,144.04	17,934.34	-	69,403.85	431.5	1
	ELE	CTRIC OPERATIONS LINEMAN/TROUBLEMAN	124,358.90			150,697.94	274.34	4
	GEN	VERATION ANALYST/SPECIALIST, SR/EXP/PRN	146,806.30	15,235.61		65,213.81	158.0	7
	ELE	CTRIC OPERATIONS ANALYST/SPECIALIST, SR/EXP/PRN	187,812.00	16,251.62		6,862.04	1,716.43	
	IT A	.SSISTANT/ANALYST/SPECIALIST/SR/EXP/PRN	30,900.00	-	1,450.71	3,661.46		
	SHA	ARED SERVICES PLANNER/SR/EXP/PRN	146,172.00	12,648.46	-	16,161.39	7,444.0	5
	POV	VER GENERATION SR. MGR/MANAGER/SUPERVISOR	22,211.66	953.84	-	25,765.03	-	
	IT A	.SSISTANT/ANALYST/SPECIALIST/SR/EXP/PRN	165,269.14	21,427.98	-	3,500.00	364.0	7
	ELE	CTRIC OPERATIONS LINEMAN/TROUBLEMAN	124,003.56	-	_	56,150.28	-	
	GAS	S OPERATIONS SR. MGR/MANAGER/SUPERVISOR	157,462.50	20,399.53	_	9,100.00	34,871.73	3
	GEN	VERATION ANALYST/SPECIALIST, SR/EXP/PRN	173,796.00	15,038.80	-	20,142.26	115.00	0
	ELE	CTRIC OPERATIONS ANALYST/SPECIALIST, SR/EXP/PRN	145,998.48	13,054.54	_	126,453.12	4,225.83	3
	ELE	CTRIC OPERATIONS CREW FOREMAN/LEADER	113,234.35	· -	_	147,106.26	276.19	9
	CUS	STOMER CARE AND CRE SR. PROGRAM/PROJECT MGR/MGR/SUPERVISOR	148,096.96	19,166.36	_	2,240.40	4,050.20	6
	ELE	CTRIC OPERATIONS ANALYST/SPECIALIST, SR/EXP/PRN	134,468.04	11,607.65	_	4,500.00	429.6	2
		REW FOREMAN/LEADER/CREW/FOREMAN	126,972.88	-	_	15,387.74	28.00	
		CTRIC OPERATIONS LINEMAN/TROUBLEMAN	96,740.60		_	127,940.60		
		G OPERATIONS ANALYST/SPECIALIST, SR/EXP/PRN	141,604.78	23,903.29	_	21,084.32	11,170.8	4
		G OPERATIONS SR. MGR/MANAGER/SUPERVISOR	120,286.55	12,787.05	_	504.35	1,362.42	
		MAN RESOURCES DIRECTOR/SR. DIRECTOR/CHIEF	204,554.84	76,503.93	22,578.05	2,500.00	731.90	
		ARED SERVICES PLANNER/SURVEYOR/SENIOR/PRINCIPAL	143,724.89	12,584.84	22,576.05	8,328.74	456.3	
		CTRIC OPERATIONS OPERATOR/DISPATCHER/OPERATOR/SR/EXP/PRN		12,364.64	-			
	FIF		123,220.55			53,091.40	4,541.02	

ИE	INITIALS	OCCUPATION	BASE COMPENSATION PAYMENTS (1)	INCENTIVE PAYMENTS (2)	LONG TERM INCENTIVE PROGRAM PAYMENTS (3)	OTHER PAYMENTS (4)	EXPENSE REIMBURSEMENTS (5)	NOTES
		SAFETY, HEALTH, ECAP & DOT SR. MGR/MANAGER/SUPERVISOR	146,575.04	15,195.25	-	2,500.00	1,374.92	2
		ELECTRIC OPERATIONS ANALYST/SPECIALIST, SR/EXP/PRN	191,821.36	24,854.05	-	1,450.00	4,969.86	6
		ELECTRIC OPERATIONS ESTIMATOR/SR/EXP/PRN	127,303.83		-	188,763.07	1,311.38	.8
		ELECTRIC OPERATIONS SR. MGR/MANAGER/SUPERVISOR	131,100.00	13,613.10	-	74,359.24	1,068.14	
		ELECTRIC OPERATIONS SR. MGR/MANAGER/SUPERVISOR	164,473.25	21,195.53	-	2,750.00	6,574.42	2
		ELECTRIC OPERATIONS CREW FOREMAN/LEADER	117,067.57	-	-	106,149.89	32.14	
		POWER GENERATION LEAD TECHNICIAN	138,329.30	-	-	24,891.56	1,513.65	5
		T ASSISTANT/ANALYST/SPECIALIST/SR/EXP/PRN	128,832.50	10,956.40	-	1,256.15	902.09	9
		T ENGINEER/SR/EXP/PRN	55,206.24		-		-	
		T CREW FOREMAN/LEADER/CREW/FOREMAN	131,217.97		-	12,729.64	6,778.31	
		GAS OPERATIONS DIRECTOR/SR. DIRECTOR/CHIEF	210,412.64	33,348.82	9,853.28	383.84	5,135.21	
		GENERATION SR. MGR/MANAGER/SUPERVISOR	182,952.42	18,946.66	-	85,818.21	2,315.53	
		ELECTRIC OPERATIONS COORDINATOR/SR/EXP/PRN	128,544.48	-	-	103,377.59	46.40	0
		ELECTRIC OPERATIONS LINEMAN/TROUBLEMAN	121,060.40	-	-	143,455.44	-	
		CUSTOMER CARE AND CRE ANALYST/SPECIALIST, SR/EXP/PRN	131,046.72	11,312.31	-	7,615.03	9,855.45	
		ELECTRIC OPERATIONS ANALYST/SPECIALIST, SR/EXP/PRN	121,606.09	12,321.38	-	86,932.45	2,178.93	3
		FINANCE AND RISK SR. MGR/MANAGER/SUPERVISOR	131,796.36	13,004.07	-	4,100.00	26.60	.0
		GAS OPERATIONS ANALYST/SPECIALIST, SR/EXP/PRN	153,946.64	13,282.27	-	1,000.00	-	
		T SR. MGR/MANAGER/SUPERVISOR	199,236.58	26,089.82	6,907.14	4,986.13	421.20	.0
		CUSTOMER CARE AND CRE SR. PROGRAM/PROJECT MGR/MGR/SUPERVISOR	163,904.98	30,197.44	6,728.04	13,200.00	3,931.73	3
		POWER GENERATION SR. MGR/MANAGER/SUPERVISOR	139,088.50	14,419.12	-	1,007.90	545.89	,9
		GAS OPERATIONS SR. MGR/MANAGER/SUPERVISOR	149,229.16	19,332.89	-	12,451.88	32,647.47	.7
		ELECTRIC OPERATIONS OPERATOR/DISPATCHER/OPERATOR/SR/EXP/PRN	124,660.58	-	-	108,463.88	_	
		SUPPLY CHAIN/MATERIALS ANALYST/SPECIALIST, SR/EXP/PRN	-	-	-		_	
		CUSTOMER CARE AND CRE SR. PROGRAM/PROJECT MGR/MGR/SUPERVISOR	43,642.42	8,508.48	5,098.23	7,279.44	135.00	0
		ELECTRIC OPERATIONS ANALYST/SPECIALIST, SR/EXP/PRN	134,919.32	13.609.51	· -	7,500,00	-	
		ELECTRIC OPERATIONS ANALYST/SPECIALIST, SR/EXP/PRN	114,191.78	-	_	20,152.17	2,112.65	15
		ELECTRIC OPERATIONS ENGINEER/SR/EXP/PRN	25,683.79	11.719.10	_	66,896.98	_,	-
		T ASSISTANT/ANALYST/SPECIALIST/SR/EXP/PRN	134,948.34	11,652.13			569.90	10
		OFFICE OF PRESIDENT & CEO & COO ASST./ANALYST/SPECIALIST, SR/EXP/PRN	128,340.55	10,849.19		9,374.53	303.50	
		GAS OPERATIONS ANALYST/SPECIALIST, SR/EXP/PRN	150,291.60	12,870.02		5,077.30	1,182.73	/3
		GAS OPERATIONS SR. MGR/MANAGER/SUPERVISOR	167,888.80	17,323.04		5,017.50	2,749.29	
		ELECTRIC OPERATIONS SR. MGR/MANAGER/SUPERVISOR	147,593.18	15,284.83		36,505.75	2,749.2,	,
		POWER GENERATION ANALYST/SPECIALIST, SR/EXP/PRN	155,709.96	20,210.65	_	5,700.00	3,394.84	4
		CUSTOMER CARE AND CRE ANALYST/SPECIALIST, SR/EXP/PRN	143,695.00	18,620.83	-	2,350.00	6,460.95	
		SHARED SERVICES ANALYST/SPECIALIST, SR/EXP/PRN	174,740.86		-		12,905.30	
		GAS OPERATIONS SR. MGR/MANAGER/SUPERVISOR	156,999.96	22,649.97 16,302.49	-	6,470.19 3,700.00	675.89	
					-		673.89	9
		GENERATION INSTRUCTOR/TRAINER/TECHNICIAN/SR/EXP/PRN	127,952.70	-	-	56,739.69	2 202 4	
		ELECTRIC OPERATIONS SR. MGR/MANAGER/SUPERVISOR	141,480.00	14,690.93	-	27,150.61	3,302.45	3
		ELECTRIC OPERATIONS CREW FOREMAN/LEADER	59,578.18	-	-	99,865.71		
		ELECTRIC OPERATIONS ANALYST/ARCHITECT/SR/EXP/PRN	83,292.52	-	-	70,663.07	1,874.56	ь
		ELECTRIC OPERATIONS LINEMAN/TROUBLEMAN	118,237.18		-	92,919.45	-	
		SHARED SERVICES ANALYST/SPECIALIST, SR/EXP/PRN	139,428.00	12,064.89	-	9,009.02	8,902.13	
		ELECTRIC OPERATIONS ANALYST/SPECIALIST, SR/EXP/PRN	154,446.12	13,387.77	-	2,195.24	1,703.60	
		GENERATION SR. MGR/MANAGER/SUPERVISOR	197,536.37	20,478.32	-	92,061.54	519.59	
		GAS OPERATIONS ANALYST/SPECIALIST, SR/EXP/PRN	128,049.32	10,894.21	-	589.98	338.86	
		ELECTRIC OPERATIONS DIRECTOR/SR. DIRECTOR/CHIEF	189,230.72	44,374.91	2,718.75	1,000.00	3,834.21	
		ELECTRIC OPERATIONS DIRECTOR/SR. DIRECTOR/CHIEF	214,483.36	78,096.62	18,902.20	500.00	3,668.67	.7
		ELECTRIC OPERATIONS LEADER/CREW/FOREMAN	-	-	-	59,139.13	-	
		ELECTRIC OPERATIONS OPERATOR/DISPATCHER/OPERATOR/SR/EXP/PRN	124,697.80	-	-	59,484.00	-	
		ELECTRIC OPERATIONS LINEMAN/TROUBLEMAN	125,016.16	-	-	9,513.38	-	
		ELECTRIC OPERATIONS LINEMAN/TROUBLEMAN	33,725.85	-	-	60,673.98	-	
		GAS OPERATIONS LEADER/FOREMAN	20,076.55	-	-	32,900.58	-	
		ELECTRIC OPERATIONS ANALYST/SPECIALIST, SR/EXP/PRN	133,310.35	11,342.55	-	1,268.61	6,178.84	4
		SHARED SERVICES LAND AGENT/CONSULTANT/SENIOR/EXPERT/PRINCIPAL	124,082.78		-	693.00		
		GAS/ELECTRIC OPERATIONS SPECIALIST/SR/EXP/PRN	122,485.50		-	110,454.57	1,518.25	.5
		ELECTRIC OPERATIONS ENGINEER/ASSOC/SR/EXP/PRN	114,248.10		_	58,555.91	378.06	
		GENERATION SR. MGR/MANAGER/SUPERVISOR	169,771.34	17,602.30	_	74,355.71	-	
		ELECTRIC OPERATIONS ESTIMATOR/SR/EXP/PRN	106,872.36	,250	_	24,152.96	_	
		GAS OPERATIONS ESTIMATON SNEAFFRN GAS OPERATIONS SR. MGR/MANAGER/SUPERVISOR	127,558.14	13,381.44	_	5,470.68	11,921.13	3
		GAS OPERATIONS ANALYST/SPECIALIST, SR/EXP/PRN	141,685.04	12,242.85	-	3,200.00	1,560.40	
				12,242.03	-		1,500.40	
		ELECTRIC OPERATIONS CREW FOREMAN/LEADER	136,400.58	_		110,846.56		

ME	INITIALS	OCCUPATION	BASE COMPENSATION PAYMENTS (1)	INCENTIVE PAYMENTS (2)	LONG TERM INCENTIVE PROGRAM PAYMENTS (3)	OTHER PAYMENTS (4)	EXPENSE REIMBURSEMENTS (5)	NOTES
		HUMAN RESOURCES ANALYST/SPECIALIST, SR/EXP/PRN	126,600.00	15,416.41	687.05	2,025.00	730.9	9
		GAS OPERATIONS SR. MGR/MANAGER/SUPERVISOR	166,903.84	21,628.37	7,980.21	1,500.00	317.7	9
		GENERATION ANALYST/SPECIALIST, SR/EXP/PRN	171,985.63	14,829.92	-	68,028.08	3,772.2	6
		GENERATION ANALYST/SPECIALIST, SR/EXP/PRN	-		-	-		
		IT SR. MGR/MANAGER/SUPERVISOR	77,637.36	-	-	-		
		ELECTRIC OPERATIONS SR. MGR/MANAGER/SUPERVISOR	71,917.98	15,557.43	-	3,491.50	3,939.2	
		ELECTRIC OPERATIONS DIRECTOR/SR. DIRECTOR/CHIEF	175,959.36	31,181.93	8,357.85	20,900.00	3,107.9	
		IT ASSISTANT/ANALYST/SPECIALIST/SR/EXP/PRN	149,715.63	13,338.50	-	8,467.52	3,106.7	2
		FINANCE AND RISK ASSISTANT/ANALYST/SPECIALIST, SR/EXP/PRN	124,840.96	18,141.45	-			
		FINANCE AND RISK ASSISTANT/ANALYST/SPECIALIST, SR/EXP/PRN	132,077.30	11,407.22	-	4,700.00	596.3	
		CUSTOMER CARE AND CRE ANALYST/SPECIALIST, SR/EXP/PRN	142,004.04	12,287.80	-	1,452.62	526.3	
		ELECTRIC OPERATIONS ANALYST/SPECIALIST, SR/EXP/PRN	135,005.00	11,542.12	-	38,595.49	12,782.6	
		GAS OPERATIONS ANALYST/SPECIALIST, SR/EXP/PRN ELECTRIC OPERATIONS ANALYST/SPECIALIST, SR/EXP/PRN	140,454.22 119,697.00	11,852.79 10,368.56	-	350.00	268.7: 1,660.0	
					-			
		ELECTRIC OPERATIONS LINEMAN/TROUBLEMAN GAS/ELECTRIC OPERATIONS SPECIALIST/SR/EXP/PRN	114,287.15 14,166.08	-	-	136,198.63 3,129.52	162.9	8
					-		20.041.7	2
		GAS OPERATIONS ANALYST/SPECIALIST, SR/EXP/PRN	124,897.12	15,156.20	710.15	51,765.51	38,061.7	
		GAS OPERATIONS SR. MGR/MANAGER/SUPERVISOR GAS OPERATIONS SR. MGR/MANAGER/SUPERVISOR	178,086.86	23,064.44	749.16	07 101 04	29,703.7	
		GAS OPERATIONS SR. MGR/MANAGER/SUPERVISOR	155,202.66	16,081.20	-	97,191.94	5,235.7	3
		ELECTRIC OPERATIONS CREW FOREMAN/LEADER GENERATION SR. MGR/MANAGER/SUPER VISOR	128,929.37		-	104,653.61		
			158,691.86	16,438.45	-	58,086.31	-	
		GENERATION INSTRUCTOR/TRAINER/TECHNICIAN/SR/EXP/PRN	124,293.70		-	81,696.72	-	
		GENERATION PROGRAM/PROJECT MGR/SR/EXP/PRN	166,018.93	13.788.15	-	95,278.73	-	-
		GAS OPERATIONS SR. MGR/MANAGER/SUPERVISOR STRATEGY & POLICY ASST./TRADER/POLICY ANALYST/SPECIALIST, SR/EXP/PRN	113,829.60 131,432.16	13,788.15	-	22,949.67 483.15	574.0	5
				11,347.33	-		- 171.0	
		GAS/ELECTRIC OPERATIONS SPECIALIST/SR/EXP/PRN	11,336.24		-	65,645.63	174.0	
		ELECTRIC OPERATIONS CREW FOREMAN/LEADER	122,375.72	15,179.87	-	105,486.74	713.0	
		ELECTRIC OPERATIONS SR. MGR/MANAGER/SUPERVISOR	146,503.78	15,179.87	-	127,861.37	836.0	
		SHARED SERVICES LAND AGENT/CONSULTANT/SENIOR/EXPERT/PRINCIPAL ELECTRIC OPERATIONS LEAD TECHNICIAN/OPERATOR	121,798.72 161,574.40	•	-	4,865.42	2,482.7	0
		ELECTRIC OPERATIONS LEAD TECHNICIAN/OPERATOR ELECTRIC OPERATIONS ANALYST/SPECIALIST, SR/EXP/PRN	134,794.14	11,626.88		6,844.54	-	
		ELECTRIC OPERATIONS ANALYST/SPECIALIST, SR/EXP/PRN STRATEGY & POLICY DIRECTOR/SR. DIRECTOR/CHIEF	134,794.14 186,127.04	40,272.71	9,645.84	80,600.00	2,517.6	7
		GENERATION ANALYST/SPECIALIST, SR/EXP/PRN	160,776.01	13,912.15	9,043.84	68,911.20	1,049.7	
		ELECTRIC OPERATIONS ANALYST/SPECIALIST, SR/EXP/PRN GENERAL COUNSEL ANALYST/SPECIALIST, SR/EXP/PRN	140,070.30 125,614.90	12,085.04 10,777.60	-	5,000.00 2,500.00	1,486.6 315.0	
		GAS OPERATIONS LEADER/FOREMAN	14,288.20	10,777.00			313.0	U
		SAFETY, HEALTH, ECAP & DOT SR. MGR/MANAGER/SUPERVISOR	14,288.20 170,869.46	17,713.81	-	14,603.79	199.0	0
				17,713.61				
		ELECTRIC OPERATIONS ENGINEER/ASSOC/SR/EXP/PRN GAS OPERATIONS ANALYST/SPECIALIST, SR/EXP/PRN	135,060.17 148,439.80	12,823.78		72,413.47 20,402.90	151.3 7,344.5	
			150,096.80	12,953.47	-	346.35	2,397.3	
		GAS OPERATIONS ANALYST/SPECIALIST, SR/EXP/PRN GAS OPERATIONS/FINANCE AND RISK ENGINEER/SR/EXP/PRN	142,751.60	12,933.47		340.33	2,397.3 927.0	
		GAS OPERATIONS/FINANCE AND RISK ENGINEER/SR/EXP/PRN GAS OPERATIONS ANALYST/SPECIALIST, SR/EXP/PRN	142,751.60	12,197.09	-	-	927.0. 77.9:	
		GAS OPERA HONS ANALYS I/SPECIALIS I, SR/EXP/PRN ELECTRIC OPERATIONS LINEMAN/TROUBLEMAN	126,647,19	12,027.70	-	124.275.83	11.9.	_
		ELECTRIC OPERATIONS CINEMAN/TROUBLEMAN ELECTRIC OPERATIONS CREW FOREMAN/LEADER	79,152.79	-	-	124,275.83	186.0	2
		T PROGRAM/PROJECT MGR/SR/EXP/PRN	125,775.20	10,862.93	-	11,303.36	3,705.0	
		II PROGRAM/PROJEC I MGR/SR/EXP/PRN GENERATION ANALYST/SPECIALIST, SR/EXP/PRN	125,7/5.20	10,862.93	-	62,638.69	3,/05.0	
		T ASSISTANT/ANALYST/SPECIALIST/SR/EXP/PRN	135,686.00	11,816.71	-	11,524.47	778.5	7
		GAS/ELECTRIC OPERATIONS SPECIALIST/SR/EXP/PRN	136,746.00	11,816./1	-	107,112.32	16,344.5	
		ELECTRIC OPERATIONS SPECIALIST/SR/EXP/PRN ELECTRIC OPERATIONS ENGINEER/ASSOC/SR/EXP/PRN	125,785.43	•	-	66,852.96	175.0	
		ELECTRIC OPERATIONS ENGINEER/ASSOC/SR/EAF/PRN ELECTRIC OPERATIONS ANALYST/SPECIALIST, SR/EXP/PRN	144,384.88	•	-	3,821.04	1/3.0	,
		ELECTRIC OPERATIONS ANALTST/SPECIALIST, SICEAF/FRIN	38,625.49	5,848.97	-	53,975.91	90.6	0
		GAS OPERATIONS FACILITATOR/SR/EXP/PRN	114,806.28	5,040.77		18,080.76	284.2	
		ELECTRIC OPERATIONS ESTIMATOR/SR/EXP/PRN	126,755.43			45,627.55	183.2	
		GAS OPERATIONS SR. MGR/MANAGER/SUPERVISOR	139,404.80	14,451.14		68,965.76	13,364.3	
		HUMAN RESOURCES SR. MGR/MANAGER/SUPERVISOR	167,294.95	21,471.92	3,617.82	3,010.00	558.7	
		HUMAN RESOURCES SIR. MOR/MANAGER/SUFER VISOR HUMAN RESOURCES DIRECTOR/SR. DIRECTOR/CHIEF	219,986.30	78,810.28	19,205.08	1,400.00	10,149.4	
		SUPPLY CHAIN/MATERIALS SR. MGR/MANAGER/SUPERVISOR	124,119.65	12,774.74	19,203.08	2,050.00	1,539.4	
		ELECTRIC OPERATIONS LINEMAN/TROUBLEMAN	124,119.65	12,//4./4	-	2,050.00 80,868.95	1,539.4	9
		GAS OPERATIONS SR. MGR/MANAGER/SUPERVISOR	170,903.51	23.807.39	2,883.51	12,105.00	15,895.1	7
		GAS OPERA HONS SR. MGR/MANAGER/SUPER VISOR GENERATION SR. MGR/MANAGER/SUPER VISOR	170,903.51	23,807.39 18,889.24	2,883.51	79,219.28	15,895.1	
		T SR. MGR/MANAGER/SUPERVISOR	145,566.80	15,094.73	-	250.00	62.6	
		II 3K. MOK/MANAGEK/SUPERVISUR	143,300.80	13,094.73	-	230.00	62.0	U
		GENERAL COUNSEL SENIOR COUNSEL	3,749.75			2,135.96		

ME	INITIALS	OCCUPATION	BASE COMPENSATION PAYMENTS (1)	INCENTIVE PAYMENTS (2)	LONG TERM INCENTIVE PROGRAM PAYMENTS (3)	OTHER PAYMENTS (4)	EXPENSE REIMBURSEMENTS (5)	NOTES
		STRATEGY & POLICY DIRECTOR/SR. DIRECTOR/CHIEF	201,147.73	77,326.26	16,154.54	14,907.35	3,628.5	5
		ELECTRIC OPERATIONS SR. MGR/MANAGER/SUPERVISOR	150,961.36	15,625.68	-	17,934.21	6,694.52	
		CUSTOMER CARE AND CRE ANALYST/SPECIALIST, SR/EXP/PRN	148,278.96	13,942.76	-	10,638.13	2,509.03	3
		CUSTOMER CARE AND CRE ANALYST/SPECIALIST, SR/EXP/PRN	20,337.95	-	-	450.00	-	
		CUSTOMER CARE AND CRE ANALYST/SPECIALIST, SR/EXP/PRN	137,163.80	11,849.66	•	1,000.00	339.13	3
		GENERATION INSTRUCTOR/SR/EXP/PRN	151,902.05	13,270.13	-	30,179.44	-	
		ELECTRIC OPERATIONS LINEMAN/TROUBLEMAN	129,673.17		-	120,300.91		
		CUSTOMER CARE AND CRE ANALYST/SPECIALIST, SR/EXP/PRN	168,792.00	15,282.88	-	27,039.65	9,184.18	
		IT ASSISTANT/ANALYST/SPECIALIST/SR/EXP/PRN	142,786.16	12,336.04	-		2,136.54	
		GAS OPERATIONS/FINANCE AND RISK ENGINEER/SR/EXP/PRN	125,335.62	10,866.94	-	3,834.18	538.22	
		STRATEGY & POLICY ASST./TRADER/POLICY ANALYST/SPECIALIST, SR/EXP/PRN	169,110.96	22,681.75	-	5,227.77	928.43	3
		ELECTRIC OPERATIONS ENGINEER/SR/EXP/PRN	25,134.00		-	30,288.28	-	
		IT SR. MGR/MANAGER/SUPERVISOR	174,999.96	22,714.44	-	-	412.52	2
		IT ASSISTANT/ANALYST/SPECIALIST/SR/EXP/PRN	133,090.35	11,506.99	-		-	
		CUSTOMER CARE ANALYST/ARCHITECT/SR/EXP/PRN	150,804.00	13,049.27	-	487.57	-	
		FINANCE AND RISK ASSISTANT/ANALYST/SPECIALIST, SR/EXP/PRN	131,327.30	11,345.44	-	1,750.00	341.04	4
		CUSTOMER CARE AND CRE SR. PROGRAM/PROJECT MGR/MGR/SUPERVISOR	85,984.18	23,324.62	7,656.30	307,042.41	-	
		CUSTOMER CARE AND CRE ANALYST/SPECIALIST, SR/EXP/PRN	145,059.34	12,531.76	-	500.00	918.9	4
		ELECTRIC OPERATIONS CREW FOREMAN/LEADER	37,691.31	•		45,397.45		
		ELECTRIC OPERATIONS ANALYST/SPECIALIST, SR/EXP/PRN	115,269.64		-	3,172.19	690.99	
		ELECTRIC OPERATIONS ANALYST/SPECIALIST, SR/EXP/PRN	125,784.00	10,884.25	-	2,614.77	839.12	2
		GENERAL COUNSEL ANALYST/SPECIALIST, SR/EXP/PRN	130,270.77	21,302.66	5,637.06	2,500.00	-	
		ELECTRIC OPERATIONS ESTIMATOR/SR/EXP/PRN	104,157.38	-	-	45,588.83	2,665.10	0
		GENERATION ANALYST/SPECIALIST, SR/EXP/PRN	160,776.00	13,989.16	-	34,247.51	3,089.7	
		FINANCE AND RISK ASSISTANT/ANALYST/SPECIALIST, SR/EXP/PRN	139,434.48	16,022.03	-	3,800.00	2,431.0	1
		ELECTRIC OPERATIONS LINEMAN/TROUBLEMAN	126,336.68		-	82,051.13	1,289.34	4
		SAFETY, HEALTH, ECAP & DOT ASSISTANT/ANALYST/SPECIALIST, SR/EXP/PRN	154,339.50	20,002.87	-	6,200.00	10,744.76	6
		STRATEGY & POLICY ASST./TRADER/POLICY ANALYST/SPECIALIST, SR/EXP/PRN	126,820.36	10,956.08	-	3,962.84	-	
		ELECTRIC OPERATIONS COORDINATOR/SR/EXP/PRN	134,743.04		-	55,089.78	124.12	2
		ELECTRIC OPERATIONS LINEMAN/TROUBLEMAN	118,631.01	-	-	129,191.54	-	
		GAS OPERATIONS ANALYST/SPECIALIST, SR/EXP/PRN	189,551.09	24,285.18	1,107.36	3,000.00	5,878.8	1
		GAS OPERATIONS ANALYST/SPECIALIST, SR/EXP/PRN	124,104.14	12,249.98	-	2,000.00	-	
		ELECTRIC OPERATIONS ANALYST/SPECIALIST, SR/EXP/PRN	175,339.70	15,147.70	-	14,194.32	15,440.58	8
		GENERAL COUNSEL COUNSEL	185,143.50	23,995.15	-	12,000.00	440.75	5
		ELECTRIC OPERATIONS LEAD TECHNICIAN/OPERATOR	153,361.69	-	-	81,828.26	3,517.12	2
		GAS OPERATIONS LEADER/FOREMAN	112,891.15	_	-	57,850.05	-	
		GAS OPERATIONS/FINANCE AND RISK ENGINEER/SR/EXP/PRN	129,395.66	11,055.91	-	-	-	
		CUSTOMER CARE AND CRE SR. PROGRAM/PROJECT MGR/MGR/SUPERVISOR	132,749.26	13,724.99	-	6,037.22	6,428.29	9
		ELECTRIC OPERATIONS LINEMAN/TROUBLEMAN	128,246.30		-	86,396.86	-	
		IT SR. MGR/MANAGER/SUPERVISOR	115,521.93	15,540.63	-	2,534.70	858.24	4
		ELECTRIC OPERATIONS ESTIMATOR/SR/EXP/PRN	88,376.96		-	22,274.23	-	
		GENERATION ANALYST/SPECIALIST, SR/EXP/PRN	158,467.00	13,690.06	-	24,143.24	3,934.64	4
		ELECTRIC OPERATIONS COORDINATOR/SR/EXP/PRN	128,423.30	4,889.16	-	66,829.01	22,304.95	
		ELECTRIC OPERATIONS LINEMAN/TROUBLEMAN	118,166.41	· -	_	139,720.39	_	
		IT ASSISTANT/ANALYST/SPECIALIST/SR/EXP/PRN	168,140.70	21,794.45	_	17,668.80	8,116.12	2
		ELECTRIC OPERATIONS ESTIMATOR/SR/EXP/PRN	121,159.18	-	_	28,833.59	-	
		ELECTRIC OPERATIONS ENGINEER/ASSOC/SR/EXP/PRN	107,012.22		-	11,799.28	1,843.89	9
		GENERATION OPERATOR/PLANNER/SR	117,647.81	-	-	135,599.58	-	
		ELECTRIC OPERATIONS OPERATOR/DISPATCHER/OPERATOR/SR/EXP/PRN	89,411.11	_	_	289,119.20	317.50	6
		ELECTRIC OPERATIONS ENGINEER/ASSOC/SR/EXP/PRN	14,065.02	_	_	15,787.46	_	
		ELECTRIC OPERATIONS SR. MGR/MANAGER/SUPERVISOR	141,646.04	14,684.26	_		2,706.70	0
		IT ASSISTANT/ANALYST/SPECIALIST/SR/EXP/PRN	160,776.00	13,912.15		5,284.79	2,111.10	
		ELECTRIC OPERATIONS SR. MGR/MANAGER/SUPERVISOR	111,325.91	10,142.28		39,893.71	23,445.20	
		GAS OPERATIONS/FINANCE AND RISK ENGINEER/SR/EXP/PRN	150,804.00	13,049.27		57,075.71	164.7	
		SAFETY, HEALTH, ECAP & DOT ASSISTANT/ANALYST/SPECIALIST, SR/EXP/PRN	157,437.36	20,418.07		-	104.75	-
		ELECTRIC OPERATIONS LINEMAN/TROUBLEMAN	124,251.20	20,110.07		101,958.97		
		STRATEGY & POLICY SR. MGR/MANAGER/SUPERVISOR	185,400.05	23,923.30	5,784.93	22,986.17	73.03	3
		GAS OPERATIONS CREW FOREMAN/LEADER	185,400.05 128,193.80	23,923.30	3,784.93	11,634.62	/5.0.	,
		ELECTRIC OPERATIONS CREW FOREMAN/LEADER ELECTRIC OPERATIONS SR. MGR/MANAGER/SUPERVISOR	128,193.80 171,819.86	22.265.43	749.16	8,084.00	7,871.50	n
		ELECTRIC OPERATIONS SR. MGR/MANAGER/SUPER VISOR HUMAN RESOURCES ANALYST/SPECIALIST, SR/EXP/PRN	171,819.86	22,265.43	/49.16	0,004.00	/,8/1.50	U
					-	-	4,553.9	,
		SHARED SERVICES SR. MGR/MANAGER/SUPERVISOR ELECTRIC OPERATIONS SR. MGR/MANAGER/SUPERVISOR	170,034.86 138,354.30	22,135.42 14,346.82	-	78,876.85	4,333.9.	2

ME	INITIALS	OCCUPATION	BASE COMPENSATION PAYMENTS (1)	INCENTIVE PAYMENTS (2)	LONG TERM INCENTIVE PROGRAM PAYMENTS (3)	OTHER PAYMENTS (4)	EXPENSE REIMBURSEMENTS (5)	NOTES
		CUSTOMER CARE AND CRE ANALYST/SPECIALIST, SR/EXP/PRN	127,647.17	10,992.03	-			
		CUSTOMER CARE AND CRE ANALYST/SPECIALIST, SR/EXP/PRN	139,495.36	14,464.96	-	10,785.50	2,418.69	•
		CUSTOMER CARE AND CRE SR. PROGRAM/PROJECT MGR/MGR/SUPERVISOR	117,065.47	11,830.34	-	1,825.00	626.61	1
		T ASSISTANT/ANALYST/SPECIALIST/SR/EXP/PRN	168,924.06	14,593.45	-	-	967.78	3
		ELECTRIC OPERATIONS LINEMAN/TROUBLEMAN	132,557.71		-	123,867.23	-	
		ELECTRIC OPERATIONS COORDINATOR/SR/EXP/PRN	124,889.13	-	-	38,981.01	-	
		CUSTOMER CARE AND CRE ANALYST/SPECIALIST, SR/EXP/PRN	130,458.36	11,264.46	-	17,306.30	6,963.97	
		ELECTRIC OPERATIONS LINEMAN/TROUBLEMAN	110,961.22	-	-	142,132.43	180.00)
		GAS OPERATIONS ENGINEER/ASSOC/SR/EXP/PRN	125,899.52		-	56,910.27		
		ELECTRIC OPERATIONS SR. MGR/MANAGER/SUPERVISOR	136,409.46	11,572.27	-	-	3,452.34	
		ELECTRIC OPERATIONS ANALYST/SPECIALIST, SR/EXP/PRN	126,689.86	10,943.36	-	30,331.80	4,644.97	
		ELECTRIC OPERATIONS SR. MGR/MANAGER/SUPERVISOR	141,776.63	-	-	94,357.76	21,399.40	,
		STRATEGY & POLICY ASST./TRADER/POLICY ANALYST/SPECIALIST, SR/EXP/PRN ELECTRIC OPERATIONS SR. MGR/MANAGER/SUPERVISOR	34,782.60 170,045.96	22,187.83	-	9,800.00	7,579.49	
		SHARED SERVICES ANALYST/SPECIALIST, SR/EXP/PRN	139,428.01	12,064.89	-	150.00	450.60	
		GENERATION SR. MGR/MANAGER/SUPERVISOR	139,428.01	12,064.89	-	73,014.29	450.60	,
		ELECTRIC OPERATIONS OPERATOR/DISPATCHER/OPERATOR/SR/EXP/PRN	113,872.14		-	194,943.33	558.98	
				15.067.01	-			
		ELECTRIC OPERATIONS SR. MGR/MANAGER/SUPERVISOR GENERATION SR. MGR/MANAGER/SUPERVISOR	145,338.06	15,067.01 28,506.18	4,871.52	96,090.35 21,114.30	2,125.19 4,074.64	
		GENERATION SR. MGR/MANAGER/SUPERVISOR ELECTRIC OPERATIONS SR. MGR/MANAGER/SUPERVISOR	214,711.96 35,633.00	28,506.18 10,620.67	4,8/1.52	21,114.30 55,149.95	4,074.64	
		ELECTRIC OPERATIONS SR. MGR/MANAGER/SUPERVISOR ELECTRIC OPERATIONS ASSISTANT/ANALYST/SR/EXP/PRN	35,633.00 130,920.00	10,620.67	-	55,149.95 9,256.32	305.64	
		ELECTRIC OPERATIONS ASSISTANT/ANALTST/SR/EAF/FRN ELECTRIC OPERATIONS SR. MGR/MANAGER/SUPERVISOR	172,639.31	22,357.82	-			
		ELECTRIC OPERATIONS SR. MGR/MANAGER/SUPERVISOR GENERATION TECHNICIAN/OPERATOR	27,094.68	22,337.82	-	12,181.09 29,880.49	7,584.14	+
		HUMAN RESOURCES ANALYST/SPECIALIST, SR/EXP/PRN	165,379.66	21,425.21	1,498.32		016.24	<
		GAS OPERATIONS SR. MGR/MANAGER/SUPERVISOR	136,910.20	15,423.35	1,498.32	5,500.00 15,489.27	916.26 23,101.74	
		POWER GENERATION ANALYST/SPECIALIST, SR/EXP/PRN	168,709.50	21,867.01	-	13,469.27	1,076.98	
		GAS OPERATIONS SR. MGR/MANAGER/SUPERVISOR	139,558.04	14,464.73	-	1,079.36	9,165.04	
		T ASSISTANT/ANALYST/SPECIALIST/SR/EXP/PRN	123,209.01	11,420.27		8,660.05	2,569.43	
		GENERATION WRITER/SR/EXP/PRN	138,144.00	11,953.77		11,784.21	2,505.4.	,
		ELECTRIC OPERATIONS ANALYST/SPECIALIST, SR/EXP/PRN	130,811.20	11,303.25		11,704.21	20,206.15	5
		ELECTRIC OPERATIONS ENGINEER/SR/EXP/PRN	150,804.00	13,049.27		507.50	20,200.1	,
		ELECTRIC OPERATIONS ANALYST/SPECIALIST, SR/EXP/PRN	163,522.86	14,112.11	_	1,500.00		
		ELECTRIC OPERATIONS OPERATOR/DISPATCHER/OPERATOR/SR/EXP/PRN	120,399.75	1,153.00		100,387.67		
		CUSTOMER CARE AND CRE ANALYST/SPECIALIST, SR/EXP/PRN	186,200.70	24,122.61	749.16	2,500.00	2,727.40)
		SAFETY, HEALTH, ECAP & DOT ASSISTANT/ANALYST/SPECIALIST, SR/EXP/PRN	128,975.36	11,142.84	-	2,500.00	167.69	
		T ASSISTANT/ANALYST/SPECIALIST/SR/EXP/PRN	182,805.30	23,688.99	358.20		1,564.68	
		GAS OPERATIONS SR. MGR/MANAGER/SUPERVISOR	132,255.80	13,710.79	-	54,962.92	1,147.69	
		SHARED SERVICES ANALYST/SPECIALIST, SR/EXP/PRN	170,796.30	22,214.43	3,990.87	1,691.47	5,056.81	
		GAS OPERATIONS CREW FOREMAN/LEADER	146,958.60		-	64,186.96	36,105.89	
		GENERATION SR. MGR/MANAGER/SUPERVISOR	155,665.37	16,215.79	-	63,495.15	-	
		ELECTRIC OPERATIONS SR. MGR/MGR./SUPV.	58,183.92		-		_	
		ELECTRIC OPERATIONS SR. MGR/MANAGER/SUPERVISOR	131,929.08	13,488.76	-	48,715.41	6,049.47	7
		ELECTRIC OPERATIONS ANALYST/SPECIALIST, SR/EXP/PRN	78,750.02	5,047.66	-	4,500.00	63.22	
		ELECTRIC OPERATIONS/HUMAN RESOURCES INSTRUCTOR/SR/EXP/PRN	117,420.51	13,759.82	-	44,732.00	51,476.26	
		ELECTRIC OPERATIONS LINEMAN/TROUBLEMAN	122,358.97		-	144,683.48	1,036.46	5
		ELECTRIC OPERATIONS SR. MGR/MANAGER/SUPERVISOR	131,761.80	16,746.02	-	2,000.00	20,735.30	
		GAS OPERATIONS/FINANCE AND RISK ENGINEER/SR/EXP/PRN	110,178.88	9,012.67	-	7,898.35	8,974.80)
		CUSTOMER CARE AND CRE SR. PROGRAM/PROJECT MGR/MGR/SUPERVISOR	142,874.00	18,514.44	-	5,124.52	520.26	5
		ELECTRIC OPERATIONS ESTIMATOR/SR/EXP/PRN	115,351.93		-	32,759.36	1,130.30)
		GAS OPERATIONS ANALYST/SPECIALIST, SR/EXP/PRN	119,276.73		-	19.20	41.18	3
		ELECTRIC OPERATIONS ENGINEER/SR/EXP/PRN	124,247.93		-	58,315.72	-	
		ELECTRIC OPERATIONS SR. MGR/MANAGER/SUPERVISOR	181,416.80	23,778.74	-	14,463.35	5,222.95	5
		CUSTOMER CARE AND CRE SR. PROGRAM/PROJECT MGR/MGR/SUPERVISOR	148,617.80	20,282.18	-	3,366.00	1,613.52	2
		T ASSISTANT/ANALYST/SPECIALIST/SR/EXP/PRN	162,981.82	14,083.84	-	3,000.00	613.25	5
		GAS OPERATIONS COORDINATOR/SR/EXP/PRN	101,317.86	11,602.66	-	13,830.57	786.73	3
		ELECTRIC OPERATIONS ANALYST/SPECIALIST, SR/EXP/PRN	151,867.14	19,679.83	749.16	2,000.00	1,815.72	2
		FINANCE AND RISK ASSISTANT/ANALYST/SPECIALIST, SR/EXP/PRN	155,169.29	20,181.22	-	5,820.28	1,080.00)
		GENERATION ANALYST/SPECIALIST, SR/EXP/PRN	137,623.02		-	-		
		ELECTRIC OPERATIONS SR. MGR/MANAGER/SUPERVISOR	129,184.26	13,153.65	-	32,428.58	4,592.03	3
		GAS OPERATIONS SR. MGR/MANAGER/SUPERVISOR	162,000.00	16,821.68	-	34,939.32	2,066.22	2
		ELECTRIC OPERATIONS LINEMAN/TROUBLEMAN	102,614.95			139,454.23		
		ELECTRIC OPERATIONS LINEMAN/TROUBLEMAN	102,014.93			137,737.23		
		GAS OPERATIONS/FINANCE AND RISK ENGINEER/SR/EXP/PRN	141,004.78	12,057.78		600.00	149.64	1

Æ.	INITIALS	OCCUPATION	BASE COMPENSATION PAYMENTS (1)	INCENTIVE PAYMENTS (2)	LONG TERM INCENTIVE PROGRAM PAYMENTS (3)	OTHER PAYMENTS (4)	EXPENSE REIMBURSEMENTS (5)	NOTES
		CUSTOMER CARE AND CRE ANALYST/SPECIALIST, SR/EXP/PRN	104,081.27	10,851.43	-	13,180.60	1,920.9	8
		ELECTRIC OPERATIONS CREW FOREMAN/LEADER	116,316.33		-	79,928.61	488.1	2
		ELECTRIC OPERATIONS LINEMAN/TROUBLEMAN	118,109.81		-	134,127.21		
		GAS OPERATIONS SR. MGR/MANAGER/SUPERVISOR	142,321.94	18,054.18	-	5,600.00	315.0	0
		ELECTRIC OPERATIONS LEAD TECHNICIAN/OPERATOR	153,860.90	-	-	18,884.39	-	
		GAS OPERATIONS SR. MGR/MANAGER/SUPERVISOR	165,651.02	22,611.64	-	8,004.91	2,874.20	0
		ELECTRIC OPERATIONS ENGINEER/ASSOC/SR/EXP/PRN	128,629.31	-	-	159,278.32	-	
		ELECTRIC OPERATIONS SR. MGR/MANAGER/SUPERVISOR	167,730.30	17,392.99	-	-	6,268.5	
		GAS OPERATIONS SR. MGR/MANAGER/SUPERVISOR	130,057.58	13,815.19	-	20,017.52	4,326.9	
		CUSTOMER CARE AND CRE ANALYST/SPECIALIST, SR/EXP/PRN	147,599.34	19,101.96	-	2,365.75	1,614.20	
		ELECTRIC OPERATIONS DIRECTOR/SR. DIRECTOR/CHIEF	195,902.90	33,589.23	-	15,900.00	47,698.0	
		HUMAN RESOURCES SR. MGR/MANAGER/SUPERVISOR	45,983.03	8,966.09	4,334.22	5,930.95	135.0	
		GENERATION SR. MGR/MANAGER/SUPER VISOR	208,437.54	27,003.43	-	-	116.0	
		GENERATION ANALYST/SPECIALIST, SR/EXP/PRN	146,810.41	12,435.87	-	40,070.90	26,256.7	
		ELECTRIC OPERATIONS DIRECTOR/SR. DIRECTOR/CHIEF	231,471.24	96,076.33	20,649.05	17,682.93	5,077.4	
		ELECTRIC OPERATIONS DIRECTOR/SR. DIRECTOR/CHIEF	215,268.92	78,213.03	12,366.63	13,107.07	4,402.3	
		GAS OPERATIONS SR. MGR/MANAGER/SUPERVISOR	137,493.67	16,071.41	-	1,000.00	92.6	
		ELECTRIC OPERATIONS ANALYST/SPECIALIST, SR/EXP/PRN	169,940.34	22,027.72	-	-	6,624.3	4
		ELECTRIC OPERATIONS LINEMAN/TROUBLEMAN	125,986.80	-	-	22,294.91	-	
		ELECTRIC OPERATIONS ESTIMATOR/SR/EXP/PRN	20,644.35	•		61,877.29		
		ELECTRIC OPERATIONS ENGINEER/ASSOC/SR/EXP/PRN	131,941.02	•		212,864.45		
		GAS OPERATIONS SR. MGR/MANAGER/SUPERVISOR	62,002.50	9,169.48	749.16	4,728.38	-	
		GAS OPERATIONS ANALYST/SPECIALIST, SR/EXP/PRN	124,737.28	11,928.04	-	7,247.11	-	
		IT ASSISTANT/ANALYST/SPECIALIST/SR/EXP/PRN	130,328.34	11,256.16	-	1,000.00	4,569.2	
		SAFETY, HEALTH, ECAP & DOT ASSISTANT/ANALYST/SPECIALIST, SR/EXP/PRN	97,240.26	12,701.50	-	13,108.30	240.0	0
		FINANCE AND RISK ASSISTANT/ANALYST/SPECIALIST, SR/EXP/PRN	151,040.14	19,572.67	-	3,196.12	511.9	9
		GENERATION ANALYST/SPECIALIST, SR/EXP/PRN	30,469.92	-	-	21,153.47	5,250.7	4
		GAS/ELECTRIC OPERATIONS SPECIALIST/SR/EXP/PRN	125,270.23	-	-	35,174.34	3,109.1	5
		ELECTRIC OPERATIONS LINEMAN/TROUBLEMAN	124,367.83		-	44,831.34	-	
		ELECTRIC OPERATIONS ANALYST/SPECIALIST, SR/EXP/PRN	168,756.00	14,602.68	-	7,998.89	5,253.0	4
		ELECTRIC OPERATIONS ANALYST/SPECIALIST, SR/EXP/PRN	168,792.00	14,605.78	-	-	777.8	9
		GAS/ELECTRIC OPERATIONS SPECIALIST/SR/EXP/PRN	134,675.57	-	-	37,758.35	9,368.7	9
		ELECTRIC OPERATIONS SR. MGR/MANAGER/SUPERVISOR	95,652.17	8,051.17	-	44,538.72	-	
		ELECTRIC OPERATIONS ENGINEER/ASSOC/SR/EXP/PRN	132,152.05	-	-	106,122.34	-	
		ELECTRIC OPERATIONS LINEMAN/TROUBLEMAN	90,689.66	-	-	164,607.20	-	
		ELECTRIC OPERATIONS COORDINATOR/SR/EXP/PRN	130,983.24	-	-	74,301.52	-	
		ELECTRIC OPERATIONS LINEMAN/TROUBLEMAN	112,184.53	-	-	134,175.44	177.4	4
		CUSTOMER CARE AND CRE ANALYST/SPECIALIST, SR/EXP/PRN	125,677.89	10,778.89	-	3,092.00	6,650.6	6
		ELECTRIC OPERATIONS LINEMAN/TROUBLEMAN	122,387.53	-	-	161,512.76	-	
		GENERATION SR. MGR/MANAGER/SUPERVISOR	148,872.56		-	89,120.70	-	
		ELECTRIC OPERATIONS ESTIMATOR/SR/EXP/PRN	79,066.65	-	_	3,022.01	_	
		ELECTRIC OPERATIONS ANALYST/SPECIALIST, SR/EXP/PRN	126,599.16	10,939.29	-	500.00		
		ELECTRIC OPERATIONS CREW FOREMAN/LEADER	132,662.48	-	_	99,448.00		
		GAS OPERATIONS ENGINEER/ASSOC/SR/EXP/PRN	127,919.94		_	2,134.76	41.9	7
		ELECTRIC OPERATIONS ANALYST/SPECIALIST, SR/EXP/PRN	168,792.00	14,605.78	_	2,972.20	1,415.0	
		ELECTRIC OPERATIONS SR. MGR/MANAGER/SUPERVISOR	147,113.06	15,235.12	-	27,465.25	5,130.9	
		ELECTRIC OPERATIONS COORDINATOR/SR/EXP/PRN	125,884.17		_	39,783.82	851.7	
		SHARED SERVICES PLANNER/SR/EXP/PRN	134,742.00	11,630.85	_	3,791.11	4,218.1	
		GENERATION SR. MGR/MANAGER/SUPERVISOR	220,262.50	28,535.37	_	44,052.40	19,553.8	
		GAS OPERATIONS SR. MGR/MANAGER/SUPERVISOR	128,502.52	13,162.65	_	51,022.68	11,269.4	
		ELECTRIC OPERATIONS LINEMAN/TROUBLEMAN	132,638.40		_	84,343.66	348.8	
		SHARED SERVICES LAND AGENT/CONSULTANT/SENIOR/EXPERT/PRINCIPAL	121,610.40			9,405.24	1,727.10	
		ELECTRIC OPERATIONS ANALYST/SPECIALIST, SR/EXP/PRN	118,630.73			79,273.61	2,676.1	
		ELECTRIC OPERATIONS/HUMAN RESOURCES INSTRUCTOR/SR/EXP/PRN	122,939.11	11,769.93		14,386.86	1,001.8	
		GAS OPERATIONS SR. MGR/MANAGER/SUPERVISOR	158,845.28	16,594.53		4,099.50	408.9	
		GAS OPERATIONS SR. MGR/MANAGER/SUPERVISOR	125,403.87	12,924.65		2,500.00	22,593.7	
		GAS OPERATIONS ANALYST/SPECIALIST, SR/EXP/PRN	104,651.23	17,159.50	-	16,678.32	1,619.2	
		ELECTRIC OPERATIONS ENGINEER/ASSOC/SR/EXP/PRN	135,424.20	17,139.30	-	111,171.49	1,019.2.	,
		GAS OPERATIONS ANALYST/SPECIALIST, SR/EXP/PRN	133,424.20	11.540.25	-	8,771.12	119.5	2
		GAS OPERATIONS ANALYST/SPECIALIST, SR/EXP/PRN GAS OPERATIONS ANALYST/SPECIALIST, SR/EXP/PRN	134,276.62 158,000.04	20,507.91	-	2,000.00	7,603.8	
		ELECTRIC OPERATIONS ANALYST/SPECIALIST, SR/EXP/PRN	158,000.04	20,507.91	-	2,000.00 14,949.52	7,003.80	U
					-	14,949.52	-	
		T ASSISTANT/ANALYST/SPECIALIST/SR/EXP/PRN	162,154.00	21,012.86	358.20			

NAME	INITIALS	OCCUPATION	BASE COMPENSATION PAYMENTS (1)	INCENTIVE PAYMENTS (2)	LONG TERM INCENTIVE PROGRAM PAYMENTS (3)	OTHER PAYMENTS (4)	EXPENSE REIMBURSEMENTS (5)	NOTES
		ELECTRIC OPERATIONS SR. MGR/MANAGER/SUPERVISOR	147,863.64	15,328.83	-	27,328.98	14.00	
		GENERATION OPERATOR/PLANNER/SR	124,062.02	-	-	48,949.92		
		ELECTRIC OPERATIONS CREW FOREMAN/LEADER	132,841.36		-	29,627.33	208.22	
		GENERATION ANALYST/SPECIALIST, SR/EXP/PRN	178,551.26	20,498.70	-	14,488.22	-	
		IT ASSISTANT/ANALYST/SPECIALIST/SR/EXP/PRN	126,387.99		-	26,808.68	724.00	
		GAS OPERATIONS ANALYST/SPECIALIST, SR/EXP/PRN	168,756.00	14,602.68	-	2,291.84	-	
		ELECTRIC OPERATIONS LEAD TECHNICIAN/OPERATOR FINANCE AND RISK DIRECTOR/SR. DIRECTOR/CHIEF	131,254.96 205,137.80	76,783.10	16,136.74	82,366.69 401.10	118.13	
		ELECTRIC OPERATIONS CREW FOREMAN/LEADER	125,546.50	70,783.10	10,130.74	153,329.48	118.13	
		ELECTRIC OPERATIONS CREW FOREMAN/LEADER	117,027.14			271,193.47		
		ELECTRIC OPERATIONS ANALYST/SPECIALIST, SR/EXP/PRN	124,675.64	10,769.37		18,998.79	9,318.44	
		GAS OPERATIONS ANALYST/SPECIALIST, SR/EXP/PRN	164,304.00	14,217.43	-	7,346.07	118.81	
		SAFETY, HEALTH, ECAP & DOT ASSISTANT/ANALYST/SPECIALIST, SR/EXP/PRN	150,508.72	19,038.39	-	10,280.00	20,934.13	
		ELECTRIC OPERATIONS CREW FOREMAN/LEADER	22,808.25		-	2,356.51		
		ELECTRIC OPERATIONS OPERATOR/DISPATCHER/OPERATOR/SR/EXP/PRN	60,847.56		-	95,557.34	-	
		ELECTRIC OPERATIONS LINEMAN/TROUBLEMAN	123,678.14		-	137,000.19	194.92	
		ELECTRIC OPERATIONS CREW FOREMAN/LEADER	130,705.30		-	91,775.68		
		ELECTRIC OPERATIONS LINEMAN/TROUBLEMAN	137,645.49	-	-	109,844.42		
		ELECTRIC OPERATIONS ANALYST/SPECIALIST, SR/EXP/PRN	104,444.42		-	25,311.09	407.47	
		STRATEGY & POLICY ASST./TRADER/POLICY ANALYST/SPECIALIST, SR/EXP/PRN	95,643.41	20,152.27	4,945.01	21,040.15		
		ELECTRIC OPERATIONS LINEMAN/TROUBLEMAN	126,325.24	-	-	158,705.29	310.76	
		ELECTRIC OPERATIONS LINEMAN/TROUBLEMAN	112,064.46	22.201.50	-	140,635.93		
		GENERATION ANALYST/SPECIALIST, SR/EXP/PRN	180,668.54	23,381.69	4,871.52	11,899.95	2,507.46	
		ELECTRIC OPERATIONS CREW FOREMAN/LEADER GAS/ELECTRIC OPERATIONS SPECIALIST/SR/EXP/PRN	108,685.98 117,892.66		-	57,331.72 35,038.74	3,770.58 452.40	
		GAS/ELECTRIC OPERATIONS SPECIALIST/SR/EXP/PRN GAS OPERATIONS SR. MGR/MANAGER/SUPERVISOR	117,892.66 170,009.12	21,887.45	4,751.82	35,038.74 6,812.92	452.40 10,795.52	
		ELECTRIC OPERATIONS LINEMAN/TROUBLEMAN	170,009.12	21,007.45	4,/51.82	105,913.16	10,795.52	
		ELECTRIC OPERATIONS LINEMAN TROUBLEMAN ELECTRIC OPERATIONS ANALYST/SPECIALIST, SR/EXP/PRN	11,960.73		-	10,209.60		
		GAS OPERATIONS SR. MGR/MANAGER/SUPERVISOR	125,068.63	10,721.80	-	1,968.60		
		GENERATION PROCEDUE WRITER/PLANNER/SR/EXP/PRN	128,311.42		-	34,947.97	168.20	
		ELECTRIC OPERATIONS CREW FOREMAN/LEADER	138,859.53		-	73,918.04	-	
		SHARED SERVICES SR. MGR/MANAGER/SUPERVISOR	131,193.70	13,451.45	-	1,268.61	8,265.31	
		ELECTRIC OPERATIONS SR. MGR/MANAGER/SUPERVISOR	140,776.14	14,613.80	-	40,624.15	2,373.11	
		ELECTRIC OPERATIONS SR. MGR/MANAGER/SUPERVISOR	144,038.70	14,924.45	-	15,181.40	4,353.62	
		ELECTRIC OPERATIONS ANALYST/SPECIALIST, SR/EXP/PRN	123,093.21	10,447.86	-	-	297.55	
		ELECTRIC OPERATIONS LEAD/FOREMAN	138,435.66	-	-	118,841.96	-	
		GAS OPERATIONS LEADER/CREW/FOREMAN	137,285.68	-		53,572.72		
		SHARED SERVICES SR. MGR/MANAGER/SUPERVISOR	161,858.56	20,872.82	2,883.51	280.00	11,725.65	
		ELECTRIC OPERATIONS LINEMAN/TROUBLEMAN	122,846.23	22.010.70	-	92,552.96		
		ELECTRIC OPERATIONS SR. MGR/MANAGER/SUPERVISOR	176,281.70	22,819.79	-	2,500.00	2,370.99	
		SHARED SERVICES LAND AGENT/CONSULTANT/SENIOR/EXPERT/PRINCIPAL ELECTRIC OPERATIONS LINEMAN/TROUBLEMAN	117,388.09 122,239.31	•	-	31,408.18	1,433.83	
		ELECTRIC OPERATIONS LINEMAN/TROUBLEMAN CUSTOMER CARE AND CRE ANALYST/SPECIALIST, SR/EXP/PRN	122,239.31 129,165.86	11,144.22	-	61,989.84	2,278.10	
		CUSTOMER CARE AND CRE ANALYSI/SPECIALIST, SR/EXP/PRN CUSTOMER CARE AND CRE SR. PROGRAM/PROJECT MGR/MGR/SUPERVISOR	129,165.86 134,114.84	11,144.22	-	4,510.08 6,960.20	2,278.10 3,806.43	
		IT ASSISTANT/ANALYST/SPECIALIST/SR/EXP/PRN	125,684.66	3,686.95	-	24,696.43	2,976.66	
		ELECTRIC OPERATIONS ANALYST/SPECIALIST, SR/EXP/PRN	130,814.54	11,289.37	-	5,148.14	1,207.58	
		ELECTRIC OPERATIONS CREW FOREMAN/LEADER	125,896.82	11,207.57	-	116,187.55	480.24	
		ELECTRIC OPERATIONS ANALYST/SPECIALIST, SR/EXP/PRN	136,946.46	11,824.67	-	60,917.48	830.00	
		ELECTRIC OPERATIONS OPERATOR/DISPATCHER/OPERATOR/SR/EXP/PRN	130,083.48		-	63,280.16	96.67	
		GAS OPERATIONS LEADER/FOREMAN	34,039.85		-	13,452.20	-	
		GAS OPERATIONS ANALYST/SPECIALIST, SR/EXP/PRN	134,415.36	11,612.22	-	17,582.65	13,496.97	
		GAS OPERATIONS ANALYST/SPECIALIST, SR/EXP/PRN	153,878.34	13,293.64	-	8,603.42	3,291.96	
		CUSTOMER CARE AND CRE ANALYST/SPECIALIST, SR/EXP/PRN	179,643.86	23,237.35	2,572.92	-	5,672.95	
		ELECTRIC OPERATIONS ENGINEER/ASSOC/SR/EXP/PRN	123,301.05	-	-	14,099.16		
		ELECTRIC OPERATIONS CREW FOREMAN/LEADER	142,752.66	-	-	51,882.81	-	
		ELECTRIC OPERATIONS LINEMAN/TROUBLEMAN	123,049.83		-	142,065.10	753.06	
		ELECTRIC OPERATIONS SR. MGR/MANAGER/SUPERVISOR	159,582.36	16,541.50	-	32,993.38	15,177.27	
		IT ASSISTANT/ANALYST/SPECIALIST/SR/EXP/PRN	143,000.04	12,373.97	-	11,950.00	4,508.06	
		ELECTRIC OPERATIONS LINEMAN/TROUBLEMAN	128,002.12	-	-	109,941.82		
		ELECTRIC OPERATIONS ENGINEER/ASSOC/SR/EXP/PRN	126,064.54	-	-	66,834.44	-	
		ELECTRIC OPERATIONS ESTIMATOR/SR/EXP/PRN	56,039.42	15 22 4 52	-	35,007.04	2.025.02	
		ELECTRIC OPERATIONS ANALYST/SPECIALIST, SR/EXP/PRN CAS OPERATIONS ANALYST/SPECIALIST SP/EXP/PRN	177,216.00 145,989.00	15,334.72 13,137.93	-	10,827.60 11,297.29	3,825.92 21,163.48	
		GAS OPERATIONS ANALYST/SPECIALIST, SR/EXP/PRN	145,989.00	13,137.93	-	11,297.29	21,163.48	

AME	INITIALS	OCCUPATION	BASE COMPENSATION PAYMENTS (1)	INCENTIVE PAYMENTS (2)	LONG TERM INCENTIVE PROGRAM PAYMENTS (3)	OTHER PAYMENTS (4)	EXPENSE REIMBURSEMENTS (5)	NOTES
		CUSTOMER CARE AND CRE SR. PROGRAM/PROJECT MGR/MGR/SUPERVISOR	145,397.15	15,359.23	-	5,363.27	1,530.45	
		IT ASSISTANT/ANALYST/SPECIALIST/SR/EXP/PRN	130,139.54	11,035.51	-	-	472.22	
		CUSTOMER CARE AND CRE SR. PROGRAM/PROJECT MGR/MGR/SUPERVISOR	169,860.82	21,649.77	5,098.23	6,370.00	2,334.98	
		ELECTRIC OPERATIONS JOURNEYMAN/TECHNICIAN/SR/EXP/PRN	133,647.06	-	-	18,316.92	31.48	
		ELECTRIC OPERATIONS ANALYST/SPECIALIST, SR/EXP/PRN ELECTRIC OPERATIONS ENGINEER/ASSOC/SR/EXP/PRN	107,888.47 130.168.27		-	20,899.75 34,568.15	12,744.07 648.44	
		ELECTRIC OPERATIONS ENGINEER/ASSOC/SR/EAP/PRN SHARED SERVICES ANALYST/SPECIALIST, SR/EXP/PRN	172,801.62	22,386.73	-	1,190.00	333.58	
		CUSTOMER CARE AND CRE ANALYST/SPECIALIST, SN/EXP/PRN	144,011.90	16.331.15	-	300.00	4,838.25	
		GENERATION SR. MGR/MANAGER/SUPERVISOR	128,496.00	13,342.70	_	6,267.81	3,260.52	
		GENERATION ANALYST/SPECIALIST, SR/EXP/PRN	158,124.64	20,512.77	749.16	4,297.23	-	
		ELECTRIC OPERATIONS ANALYST/SPECIALIST, SR/EXP/PRN	157,505.86	20,110.42	-	2,250.00	_	
		GAS OPERATIONS ANALYST/SPECIALIST, SR/EXP/PRN	38,904.74	8,830.81	-	27,995.34	3,324.50	
		ELECTRIC OPERATIONS SR. MGR/MANAGER/SUPERVISOR	124,066.66	10,362.29	-	9,404.01	-	
		CUSTOMER CARE AND CRE SR. PROGRAM/PROJECT MGR/MGR/SUPERVISOR	116,661.22	10,422.16	-	6,000.00	12,662.11	
		GAS OPERATIONS ANALYST/SPECIALIST, SR/EXP/PRN	150,928.00	13,563.60	-	31,931.45	7,288.45	
		IT SR. MGR/MANAGER/SUPERVISOR	138,237.36	14,305.05	-	3,250.00	1,066.46	
		ELECTRIC OPERATIONS COORDINATOR/SR/EXP/PRN	130,528.96	-	-	4,548.33	-	
		IT ASSISTANT/ANALYST/SPECIALIST/SR/EXP/PRN	163,626.80	14,135.81	-	-	4,883.85	
		ELECTRIC OPERATIONS ANALYST/SPECIALIST, SR/EXP/PRN	135,063.80	11,680.80	-	2,000.00	3,118.42	
		ELECTRIC OPERATIONS DIRECTOR/SR. DIRECTOR/CHIEF	208,705.04	77,305.73	10,469.70	34,045.76	2,792.58	
		STRATEGY & POLICY ASST/TRADER/POLICY ANALYST/SPECIALIST, SR/EXP/PRN	158,588.46	20,567.36	-	1,600.00	9,971.65	
		CUSTOMER CARE AND CRE ANALYST/SPECIALIST, SR/EXP/PRN IT ASSISTANT/ANALYST/SPECIALIST/SR/EXP/PRN	80,071.79 133,013.96	7,496.22 11,488.12	-	6,577.84 2,000.00	135.84	
		IT ASSISTANT/ANALYST/SPECIALIST/SR/EXP/PRN POWER GENERATION SR. MGR/MANAGER/SUPERVISOR	133,013.96	11,488.12	-	2,000.00 21,464.46	403.27 2,388.40	
		ELECTRIC OPERATIONS SR. MGR/MANAGER/SUPERVISOR	149,685.48	15,515.64		51,550.75	11,861.42	
		ELECTRIC OPERATIONS SR. MGR/MANAGER/SUPERVISOR ELECTRIC OPERATIONS SR. MGR/MANAGER/SUPERVISOR	112,343.59	21,859.34	13,438.17	14,068.44	2,462.05	
		SHARED SERVICES PLANNER/SURVEYOR/SENIOR/PRINCIPAL	144,667.09	12,762.79	13,436.17	2,705.41	3,834.01	
		GENERATION TECHNICIAN/SR/EXP/PRN	123,873.27	12,702.77	_	71,944.06	5,051.01	
		SHARED SERVICES DIRECTOR/SR. DIRECTOR/CHIEF	148,208.77	29,865.38	5,098.23	1,864.93	1,210.83	
		SHARED SERVICES SR. MGR/MANAGER/SUPERVISOR	74,213.24	8,909.35	-	2,465.35	1,585.32	
		ELECTRIC OPERATIONS LEAD TECHNICIAN/OPERATOR	129,766.06		-	95,180.12	-	
		ELECTRIC OPERATIONS ENGINEER/ASSOC/SR/EXP/PRN	124,574.65	-	-	29,228.48	14.54	
		GAS OPERATIONS LEADER/FOREMAN	116,984.60		-	71,353.03	-	
		CUSTOMER CARE AND CRE SR. MGR./MGR/SUPV/DIR/SR. DIR/CHIEF	207,130.64	77,088.11	14,188.58	26,560.00	5,857.60	
		GENERATION ANALYST/SPECIALIST, SR/EXP/PRN	140,084.35	12,218.57	-	8,679.48	3,222.42	
		GAS OPERATIONS ANALYST/SPECIALIST, SR/EXP/PRN	145,867.54	12,601.59	-	-	-	
		IT ASSISTANT/ANALYST/SPECIALIST/SR/EXP/PRN	146,267.54	12,636.14	-	847.92	-	
		ELECTRIC OPERATIONS SR. MGR/MANAGER/SUPERVISOR	144,035.20	14,935.90	-	143,196.79	32.82	
		CUSTOMER CARE AND CRE ANALYST/SPECIALIST, SR/EXP/PRN	30,714.34	4,225.49	-	1,296.96	-	
		GAS OPERATIONS ANALYST/SPECIALIST, SR/EXP/PRN	186,492.00	24,206.07	4 224 22	-	895.01	
		SAFETY, HEALTH, ECAP & DOT SR. MGR/MANAGER/SUPERVISOR GAS OPERATIONS/FINANCE AND RISK ENGINEER/SR/EXP/PRN	166,145.00 129,798.74	21,513.14 11,312.58	4,334.22	2,500.00	6,813.80	
		GAS OPERATIONS/FINANCE AND RISK ENGINEER/SR/EXP/PRN GENERATION ANALYST/SPECIALIST, SR/EXP/PRN	129,798.74	13,330.33	-	4,623.38	3,117.92	
		GENERATION ANALYST/SPECIALIST, SR/EXP/PRN ELECTRIC OPERATIONS ANALYST/SPECIALIST, SR/EXP/PRN	134,464.00	13,330.33	-	4,623.38 29,301.74	5,117.92	
		CUSTOMER CARE AND CRE ANALYST/SPECIALIST, SR/EXP/PRN	128,860.34	11,132.31	-	3,353.00	76.60	
		ELECTRIC OPERATIONS ENGINEER/SR/EXP/PRN	158,328.00	13,700.32	_	44,383.72	-	
		GENERATION PROCEDUE WRITER/PLANNER/SR/EXP/PRN	137,675.49	-	-	78,543.96		
		FINANCE AND RISK ASSISTANT/ANALYST/SPECIALIST, SR/EXP/PRN	168,273.16	21,811.62	-	4,600.00	6,161.82	
		ELECTRIC OPERATIONS LINEMAN/TROUBLEMAN	108,404.87		-	99,890.78		
		GAS OPERATIONS ANALYST/SPECIALIST, SR/EXP/PRN	191,910.68	26,660.39	3,934.08	11,364.96	32.99	
		ELECTRIC OPERATIONS SR. MGR/MANAGER/SUPERVISOR	152,039.16	18,404.71	-	6,145.89	2,074.54	
		ELECTRIC OPERATIONS ESTIMATOR/SR/EXP/PRN	120,529.99		-	53,124.17		
		GAS OPERATIONS LEADER/FOREMAN	125,598.65	-	-	103,771.40	-	
		GAS OPERATIONS ANALYST/SPECIALIST, SR/EXP/PRN	160,776.00	13,912.15	-	4,266.71	649.86	
		CUSTOMER CARE AND CRE SR. PROGRAM/PROJECT MGR/MGR/SUPERVISOR	157,742.12	20,237.37	1,498.32	11,029.01	5,823.19	
		SHARED SERVICES PLANNER/SR/EXP/PRN	145,811.70	12,648.46	-	8,451.71	4,568.59	
		ELECTRIC OPERATIONS ANALYST/SPECIALIST, SR/EXP/PRN	162,799.30	14,376.89	-	5,710.16	4,810.02	
		ELECTRIC OPERATIONS LINEMAN/TROUBLEMAN	121,527.72	12.022.50	-	217,552.92		
		SHARED SERVICES PLANNER/SR/EXP/PRN TASSISTANT/ANALYST/SDECIALIST/SD/EVD/DDN	139,428.00	12,032.69		10,060.38	3,538.75	
		IT ASSISTANT/ANALYST/SPECIALIST/SR/EXP/PRN CUSTOMER CARE ADMINISTRATOR/SPECIALIST/SR/EXP/PRN	203,925.21	26,597.99 11,339.17	6,548.94	2,200.00	2,879.34	
		CUSTOMER CARE ADMINISTRATOR/SPECIALIST/SR/EXP/PRN GAS OPERATIONS ANALYST/SPECIALIST, SR/EXP/PRN	127,503.95 162,662.60	11,339.17	-	4,192.34 34,598.07	410.18	
		GAS OPERATIONS ANALTS1/SPECIALIST, SN/EAF/FRN GAS OPERATIONS SR. MGR/MANAGER/SUPERVISOR	157,596.06	16,205.16	-	1,000.00	2,703.63	
		S. D. C. LECTTOND SK. MORNIAN AGENDOLEK VISOR	1.0.00,1.01	10,203.10	-	1,000.00	2,703.03	

Œ	INITIALS	OCCUPATION	BASE COMPENSATION PAYMENTS (1)	INCENTIVE PAYMENTS (2)	LONG TERM INCENTIVE PROGRAM PAYMENTS (3)	OTHER PAYMENTS (4)	EXPENSE REIMBURSEMENTS (5)	NOTES
		GAS OPERATIONS/FINANCE AND RISK ENGINEER/SR/EXP/PRN	150,034.00	12,960.43	-	9,393.92	783.6	1
		CUSTOMER CARE AND CRE ANALYST/SPECIALIST, SR/EXP/PRN	179,592.97	23,621.42	1,498.32	2,295.93	1,077.24	4
		ELECTRIC OPERATIONS SR. MGR/MANAGER/SUPERVISOR	35,174.61		-	16,378.68	-	
		SHARED SERVICES SR. MGR/MANAGER/SUPERVISOR	128,511.48	15,337.56	-	5,920.16	6,100.99	
		CUSTOMER CARE AND CRE ANALYST/SPECIALIST, SR/EXP/PRN	146,437.70	12,650.83	-	1,000.00	692.94	
		STRATEGY & POLICY SR. MGR/MANAGER/SUPERVISOR	208,621.46	27,041.58	8,745.75	1,405.60	76.10	
		ELECTRIC OPERATIONS INSPECTOR/OPERATOR	126,150.94		-	103,419.03	6.00	0
		SAFETY, HEALTH, ECAP & DOT ASSISTANT/ANALYST/SPECIALIST, SR/EXP/PRN	142,818.09	20,531.82	-	-	-	
		ELECTRIC OPERATIONS ANALYST/SPECIALIST, SR/EXP/PRN	129,508.08	14,343.39	-	41,206.06	-	
		CUSTOMER CARE AND CRE ANALYST/SPECIALIST, SR/EXP/PRN	128,349.68	11,000.97	-	100.00	460.34	
		ELECTRIC OPERATIONS PROGRAM/PROJECT MGR/SR/EXP/PRN GENERATION ANALYST/SPECIALIST, SR/EXP/PRN	137,488.00 160,776.00	11,865.29 13,912.15	-	8,184.08 4,243.10	3,652.90	
		GAS/ELECTRIC OPERATIONS SPECIALIST/SR/EXP/PRN	127,689.69	13,912.13	-	49,287.43	6,057.86 3,082.69	
		ELECTRIC OPERATIONS SPECIALIST/SR/EAF/PRN ELECTRIC OPERATIONS ANALYST/SPECIALIST, SR/EXP/PRN	12,022.01		-	10,000.00	3,082.0	9
		ELECTRIC OPERATIONS ANALTST/SPECIALIST, SWEAP/TRIV	130,152.68	-		104,041.39	1,074.72	2
		ELECTRIC OPERATIONS SR. MGR/MANAGER/SUPERVISOR	148,457.45	18,986.25		104,041.39	22,400.00	
		ELECTRIC OPERATIONS LINEMAN/TROUBLEMAN	133,990.29	10,700.23		90,243.59	22,400.00	0
		GENERATION PROTECT TECHNICIAN	103,350.27			56,899.24		
		ELECTRIC OPERATIONS SR. MGR/MANAGER/SUPERVISOR	172,041.80	22,722.25	-	45,267.05	19,510.6	1
		CUSTOMER CARE AND CRE ANALYST/SPECIALIST, SR/EXP/PRN	130,009.16	11,103.39	-	68,065.03	724.20	
		POWER GENERATION PROGRAM/PROJECT MGR/SR/EXP/PRN	142,440.00	12,325.51	-	4,074.56	4,160.82	
		GENERATION PROCEDUE WRITER/PLANNER/SR/EXP/PRN	129,301.40	12,323.31	-	93,073.85	-,100.6.	=
		POWER GENERATION TECHNICIAN/SR/EXP/PRN	102,631.17			51,779.13		
		SHARED SERVICES LAND AGENT/CONSULTANT/SENIOR/EXPERT/PRINCIPAL	116,382.78			200.00	3,758.19	Q
		STRATEGY & POLICY ASST./TRADER/POLICY ANALYST/SPECIALIST, SR/EXP/PRN	154,091.90	20,888.72	_	7,937.80	991.24	
		FINANCE AND RISK DIRECTOR/SR. DIRECTOR/CHIEF	231,396.00	81,135.01	24,494.20	3,647.30	845.60	
		SHARED SERVICES PLANNER/SR/EXP/PRN	114,287.09	11,288.22	- 4.7.	14,975.87	5,958.79	
		SHARED SERVICES SR. MGR/MANAGER/SUPERVISOR	139,451.54	14,554.26	-	1,086.69	4,965.40	
		SHARED SERVICES LAND AGENT/CONSULTANT/SENIOR/EXPERT/PRINCIPAL	121,163.91		-	17,832.15	1,227.0	
		ELECTRIC OPERATIONS ANALYST/SPECIALIST, SR/EXP/PRN	131,858.19		-	66,784.06	-	
		CUSTOMER CARE AND CRE ANALYST/SPECIALIST, SR/EXP/PRN	134,635.14	17,446.80	-	3,716.04	4,984.7	7
		ELECTRIC OPERATIONS ENGINEER/ASSOC/SR/EXP/PRN	134,729.27	-	-	66,526.05	-	
		GAS OPERATIONS SR. MGR/MANAGER/SUPERVISOR	131,361.50	6,345.63	-	56,979.26	_	
		ELECTRIC OPERATIONS ANALYST/SPECIALIST, SR/EXP/PRN	168,756.00	14,602.68	-	6,774.37	3,298.83	3
		ELECTRIC OPERATIONS ANALYST/SPECIALIST, SR/EXP/PRN	137,000.36	15,623.70	-	2,000.00	2,641.83	
		SHARED SERVICES LAND AGENT/CONSULTANT/SENIOR/EXPERT/PRINCIPAL	121,511.10		-		415.86	6
		STRATEGY & POLICY ASST./TRADER/POLICY ANALYST/SPECIALIST, SR/EXP/PRN	154,467.93	19,845.74	-	403.88	-	
		POWER GENERATION ANALYST/SPECIALIST, SR/EXP/PRN	160,656.00	13,885.15	-	31,461.19	9,416.0	1
		FINANCE AND RISK SR. MGR/MANAGER/SUPERVISOR	146,000.04	18,950.34	-		1,741.84	4
		GAS OPERATIONS ANALYST/SPECIALIST, SR/EXP/PRN	159,776.26	13,757.19	-	2,012.90	1,971.4	8
		GAS OPERATIONS SR. MGR/MANAGER/SUPERVISOR	129,726.16	13,448.53	-		24,514.34	4
		GENERATION SR. MGR/MANAGER/SUPERVISOR	192,999.95	25,050.78	-	2,498.95	6,427.83	3
		IT DIRECTOR/SR. DIRECTOR/CHIEF	-	60,421.65	42,393.93	80,877.65	-	
		GAS OPERATIONS SR. MGR/MANAGER/SUPERVISOR	167,776.54	21,736.87	358.20	4,750.00	2,381.46	
		ELECTRIC OPERATIONS ANALYST/SPECIALIST, SR/EXP/PRN	187,812.00	16,251.62	-	3,882.47	4,059.49	
		ELECTRIC OPERATIONS ANALYST/SPECIALIST, SR/EXP/PRN	177,216.00	15,334.72	-	24,759.12	1,918.79	9
		HUMAN RESOURCES ANALYST/SPECIALIST, SR/EXP/PRN	136,118.80	11,753.21	-	-	-	
		FINANCE AND RISK ASSISTANT/ANALYST/SPECIALIST, SR/EXP/PRN	133,432.14	11,527.27	-	1,150.00	2,110.3	
		ELECTRIC OPERATIONS SR. MGR/MANAGER/SUPERVISOR	157,084.00	16,400.34	-	1,561.45	1,785.0	
		ELECTRIC OPERATIONS ANALYST/SPECIALIST, SR/EXP/PRN	117,134.21	9,858.80	-	26,624.00	1,669.98	
		ELECTRIC OPERATIONS OPERATOR/DISPATCHER/OPERATOR/SR/EXP/PRN	131,641.00		-	28,753.60	573.00	6
		GENERATION PROCEDUE WRITER/PLANNER/SR/EXP/PRN	128,326.32	-	-	65,721.23	-	
		STRATEGY & POLICY ASST./TRADER/POLICY ANALYST/SPECIALIST, SR/EXP/PRN	127,936.39	10,686.76	-	2,025.00	544.5	1
		ELECTRIC OPERATIONS CREW FOREMAN/LEADER	117,989.53		-	70,332.00		
		IT ASSISTANT/ANALYST/SPECIALIST/SR/EXP/PRN	151,623.84	13,105.86	-		341.04	
		CUSTOMER CARE AND CRE SR. PROGRAM/PROJECT MGR/MGR/SUPERVISOR	114,666.67	15,589.99	-	5,831.65	12,374.19	
		IT ASSISTANT/ANALYST/SPECIALIST/SR/EXP/PRN	65,008.03	4,021.68	-	16,420.39	952.09	
		ELECTRIC OPERATIONS CREW FOREMAN/LEADER	104,133.37	14.051.00	-	27,301.04	360.3	
		GAS OPERATIONS ANALYST/SPECIALIST, SR/EXP/PRN	143,249.65	16,076.03	-	3,970.29	21,428.93	3
		IT ASSISTANT/ANALYST/SPECIALIST/SR/EXP/PRN	148,636.36	12,844.20	-	18,306.03		2
		ELECTRIC OPERATIONS ANALYST/SPECIALIST, SR/EXP/PRN	177,216.00	15,334.72	-	40 147 76	3,015.43	
		GENERATION SR. MGR/MANAGER/SUPER VISOR GAS OPERATIONS ENGINEER/ASSOC/SR/EXP/PRN	150,898.11 129,591.98	15,788.42	-	40,147.76 8,841.46	878.90 2,573.9°	

ИE	INITIALS	OCCUPATION	BASE COMPENSATION PAYMENTS (1)	INCENTIVE PAYMENTS (2)	LONG TERM INCENTIVE PROGRAM PAYMENTS (3)	OTHER PAYMENTS (4)	EXPENSE REIMBURSEMENTS (5)	NOTES
		GENERATION INSTRUCTOR/TRAINER/TECHNICIAN/SR/EXP/PRN	123,099.60	-	-	106,737.32	210.79)
		FINANCE AND RISK ASSISTANT/ANALYST/SPECIALIST, SR/EXP/PRN	161,788.96	21,368.11	-	3,558.06	635.20)
		ELECTRIC OPERATIONS ANALYST/SPECIALIST, SR/EXP/PRN	90,972.19	11,214.14	-	92,031.69	-	
		GENERATION SR. MGR/MANAGER/SUPERVISOR	190,049.04	24,627.66	358.20	1,200.00	7,876.7	1
		IT SR. MGR/MANAGER/SUPERVISOR	163,811.02	21,230.41	-	-	-	
		ELECTRIC OPERATIONS LINEMAN/TROUBLEMAN	28,700.83	-	-	15,620.86		
		GAS OPERATIONS CREW FOREMAN/LEADER	127,603.27		-	30,366.03	1,462.29	
		GAS OPERATIONS ANALYST/SPECIALIST, SR/EXP/PRN	126,988.72	9,360.56	-	12,728.07	5,389.94	
		ELECTRIC OPERATIONS SR. MGR/MANAGER/SUPERVISOR	147,763.20	15,305.39		88,523.26	14,080.33	
		STRATEGY & POLICY SR. MGR/MANAGER/SUPERVISOR	161,184.64	20,887.24	3,274.47	517.76	353.13	3
		GENERATION INSTRUCTOR/TRAINER/TECHNICIAN/SR/EXP/PRN			-	-		
		IT SR. MGR/MANAGER/SUPERVISOR	166,137.03	21,685.81			14,285.56	
		CUSTOMER CARE AND CRESR. PROGRAM/PROJECT MGR/MGR/SUPERVISOR	23,596.13	13,721.45	1,872.90	237,460.57	156.42	
		ELECTRIC OPERATIONS SR. MGR/MANAGER/SUPERVISOR	123,881.46	14,983.84	-	47,424.07	5,471.43	3
		GENERATION SR. MGR/MANAGER/SUPERVISOR	162,033.34	16,559.49	-	44,180.74		
		SHARED SERVICES SR. MGR/MANAGER/SUPERVISOR	141,000.00	14,641.09	-	1,141.85	23,830.6	/
		IT ASSISTANT/ANALYST/SPECIALIST/SR/EXP/PRN	123,661.07	11,687.52	-	6,988.80	-	
		IT DIRECTOR/SR. DIRECTOR/CHIEF	219,475.16	78,802.49	26,588.85	6,500.00	1,874.89	
		ELECTRIC OPERATIONS JOURNEYMAN/TECHNICIAN/SR/EXP/PRN	124,999.37	-	-	29,078.58	13.33	3
		ELECTRIC OPERATIONS/HUMAN RESOURCES INSTRUCTOR/SR/EXP/PRN	4,961.60		-	4,648.97		
		ELECTRIC OPERATIONS SR. MGR/MANAGER/SUPERVISOR	147,602.29	17,290.16	-	85,106.73	10,004.0	
		SUPPLY CHAIN/MATERIALS SR. MGR/MANAGER/SUPERVISOR	162,423.00	21,925.28	2,932.65	5,572.69	3,094.20	
		IT ASSISTANT/ANALYST/SPECIALIST/SR/EXP/PRN	193,906.70	25,101.37	1,826.82	8,200.00	8,815.03	3
		GAS OPERATIONS SR. MGR/MANAGER/SUPERVISOR	127,284.43	13,194.65	-	500.00	-	
		CUSTOMER CARE AND CRE ANALYST/SPECIALIST, SR/EXP/PRN	133,403.36	11,524.79	-	957.35	1,072.86	
		CUSTOMER CARE AND CRE SR. MGR./MGR/SUPV/DIR/SR. DIR/CHIEF	200,400.50	76,157.84	18,563.24	6,000.00	16,077.33	2
		ELECTRIC OPERATIONS ANALYST/SPECIALIST, SR/EXP/PRN	135,336.52	-	-	-	314.36	5
		GENERATION ANALYST/SPECIALIST, SR/EXP/PRN	165,147.02	14,190.70	-	67,475.05	-	
		ELECTRIC OPERATIONS LINEMAN/TROUBLEMAN	112,875.35	-	-	79,019.38	-	
		ELECTRIC OPERATIONS INSPECTOR/OPERATOR	106,691.56	-	-	115,163.68	305.20)
		CUSTOMER CARE AND CRE SR. MGR./MGR/SUPV/DIR/SR. DIR/CHIEF	201,462.14	76,289.95	17,634.08	10,262.15	6,706.22	2
		ELECTRIC OPERATIONS SR. MGR/MANAGER/SUPERVISOR	134,142.62	1,531.79	-	19,963.94	-	
		ELECTRIC OPERATIONS ANALYST/SPECIALIST, SR/EXP/PRN	137,433.08	11,789.29	-	-	2,061.56	5
		STRATEGY & POLICY ASST./TRADER/POLICY ANALYST/SPECIALIST, SR/EXP/PRN	127,566.16	11,019.06	-	25.00	51.04	1
		ELECTRIC OPERATIONS SR. MGR/MANAGER/SUPERVISOR	130,932.56	17,577.35	-	10,800.00	14,341.09	9
		GAS OPERATIONS ANALYST/SPECIALIST, SR/EXP/PRN	194,721.14	25,179.93	-	750.00	6,362.03	3
		GAS OPERATIONS ANALYST/SPECIALIST, SR/EXP/PRN	144,668.48	12,381.54	-		434.14	1
		GAS OPERATIONS SR. MGR/MANAGER/SUPERVISOR	169,833.34	17,588.04	-	740.70	1,903.54	1
		ELECTRIC OPERATIONS LEAD TECHNICIAN/OPERATOR	131,409.26	-	-	55,241.42	-	
		ELECTRIC OPERATIONS SR. MGR/MANAGER/SUPERVISOR	173,019.76	22,882.54	-	6,309.70	2,449.00)
		ELECTRIC OPERATIONS ANALYST/SPECIALIST, SR/EXP/PRN	187,812.00	16,251.62	-	-	444.73	
		GENERATION INSTRUCTOR/SR/EXP/PRN	197,274.04	20,453.86	-	106,415.95	525.70)
		GENERATION INSTRUCTOR/TRAINER/TECHNICIAN/SR/EXP/PRN	128,499.90		-	80,846.18	549.83	
		GAS/ELECTRIC OPERATIONS SPECIALIST/SR/EXP/PRN	122,622.25		-	23,206.82	345.0	5
		GENERATION LEAD/FOREMAN	122,546.68		-	150,532.83	-	
		GENERATION ANALYST/SPECIALIST, SR/EXP/PRN	139,332.00	12,048.28	-	8,593.59		
		CUSTOMER CARE AND CRE ANALYST/SPECIALIST, SR/EXP/PRN	151,735.16	13,209.40	-	16,047.52	1,846.52	2
		IT SR. MGR/MANAGER/SUPERVISOR	179,627.54	23,602.94	4,053.33	6,479.90	588.14	
		IT ASSISTANT/ANALYST/SPECIALIST/SR/EXP/PRN	143,580.00	12,424.17	-	6,350.76	-	
		IT ASSISTANT/ANALYST/SPECIALIST/SR/EXP/PRN	134,035.36	11,576.35	_	800.00	3,758.98	3
		SUPPLY CHAIN/MATERIALS ANALYST/SPECIALIST, SR/EXP/PRN	140,875.46	12,279.89	_	100.00	2,897.79	
		GENERATION SR. MGR/MANAGER/SUPERVISOR	160,397.54	16,629.96	_	52,779.80	_	
		ELECTRIC OPERATIONS SR. MGR/MANAGER/SUPERVISOR	150,334.20	15,695.62	-	95,418.18	13,189.96	5
		FINANCE AND RISK ASSISTANT/ANALYST/SPECIALIST, SR/EXP/PRN	140,688.33	12,210.34	_	7,436.31	7,060.84	
		ELECTRIC OPERATIONS LINEMAN/TROUBLEMAN	112,956.08	-	_	59,494.95	-	
		STRATEGY & POLICY ASST./TRADER/POLICY ANALYST/SPECIALIST, SR/EXP/PRN	139,918.98	16,116.80	-	2,000.00	34.94	1
		ELECTRIC OPERATIONS ESTIMATOR/SR/EXP/PRN	53,745.06			16,046.75	82.92	
		ELECTRIC OPERATIONS ESTIMATOR/SR/EXP/PRN	118,477.13	-	-	38,128.19	02.7.	-
		ELECTRIC OPERATIONS ESTIMATON/SINEAF/FRIN ELECTRIC OPERATIONS CREW FOREMAN/LEADER	131,972.42	-	-	72,107.35	•	
		GAS/ELECTRIC OPERATIONS SPECIALIST/SR/EXP/PRN	124,275.39		-	4,613.32	3,643.39	,
		GENERATION SR. MGR/MANAGER/SUPERVISOR	124,273.39	13,832.36	-	4,613.32 8,371.94	297.4	
		GENERATION SR. MUR/MANAGER/SUFER VISOR	143,704.99	13,634.36	-	0,3/1.94	297.44	*
		GAS OPERATIONS SR. MGR/MANAGER/SUPERVISOR	149,089.65	15,378.66		11,362.40	2,408.43	3

ME	INITIALS	OCCUPATION	BASE COMPENSATION PAYMENTS (1)	INCENTIVE PAYMENTS (2)	LONG TERM INCENTIVE PROGRAM PAYMENTS (3)	OTHER PAYMENTS (4)	EXPENSE REIMBURSEMENTS (5)	NOTES
		GAS/ELECTRIC OPERATIONS SPECIALIST/SR/EXP/PRN	124,407.52		-	49,561.42	-	
		CUSTOMER CARE AND CRE ANALYST/SPECIALIST, SR/EXP/PRN	159,823.51	21,058.65	2,167.11	304.88	4,740.49	9
		STRATEGY & POLICY SR. MGR/MANAGER/SUPERVISOR	176,684.54	22,889.76	5,995.26	1,750.00	79.42	2
		CUSTOMER CARE INVESTIGATOR/SR/EXP/PRN	126,750.96	16,224.63	-	69,059.07	7,044.69	
		IT ASSISTANT/ANALYST/SPECIALIST/SR/EXP/PRN	158,835.65	13,725.55	-	-	944.95	
		CUSTOMER CARE AND CRE SR. PROGRAM/PROJECT MGR/MGR/SUPERVISOR	165,511.66	21,587.71	-	2,822.59	112.49	
		CUSTOMER CARE AND CRE SR. PROGRAM/PROJECT MGR/MGR/SUPERVISOR	150,716.84	19,530.76	-	6,336.69	4,971.99	
		ELECTRIC OPERATIONS SR. MGR/MANAGER/SUPERVISOR	177,695.88	17,324.01	-	2,325.00	3,265.25	
		STRATEGY & POLICY SR. MGR/MANAGER/SUPERVISOR	186,145.30	24,102.85	5,995.26	3,800.00	1,334.30	
		CUSTOMER CARE AND CRE SR. PROGRAM/PROJECT MGR/MGR/SUPERVISOR	123,962.96	12,745.88	-	2,991.48	380.40	
		IT PROGRAM/PROJECT MGR/SR/EXP/PRN	125,266.00	10,821.81	-	-	313.14	
		ELECTRIC OPERATIONS ESTIMATOR/SR/EXP/PRN	112,698.71		-	134,362.76	3,842.59	9
		ELECTRIC OPERATIONS CREW FOREMAN/LEADER	39,094.40		-	40,278.66	-	
		ELECTRIC OPERATIONS LINEMAN/TROUBLEMAN	124,774.13		-	143,129.79	-	
		ELECTRIC OPERATIONS ENGINEER/ASSOC/SR/EXP/PRN	133,833.84		-	245.30	-	
		ELECTRIC OPERATIONS CREW FOREMAN/LEADER	130,859.57	-	-	74,795.25	186.76	
		GAS OPERATIONS ANALYST/SPECIALIST, SR/EXP/PRN	68,623.92	9,799.32	-	3,679.27	2,942.20	0
		GAS OPERATIONS SR. MGR/MANAGER/SUPERVISOR	148,922.80	15,434.55	-	85,458.16	363.52	2
		ELECTRIC OPERATIONS ENGINEER/ASSOC/SR/EXP/PRN	131,254.40		-	9,518.37		
		GAS OPERATIONS LEAD/INSPECTOR	122,602.11		-	14,900.16	91.00	6
		STRATEGY & POLICY ASST./TRADER/POLICY ANALYST/SPECIALIST, SR/EXP/PRN	136,125.62	17,265.56	-	-	-	
		STRATEGY & POLICY SR. MGR/MANAGER/SUPERVISOR	141,787.96	17,853.90	2,199.87	750.00	158.40	0
		GAS OPERATIONS ANALYST/SPECIALIST, SR/EXP/PRN	124,794.28	12,597.68	-	5,301.76	10,373.93	3
		ELECTRIC OPERATIONS SR. MGR/MANAGER/SUPERVISOR	126,797.80	10,928.67	-	9,310.54	1,087.40	0
		ELECTRIC OPERATIONS CREW FOREMAN/LEADER	137,554.05		-	123,263.38	-	
		IT SR. MGR/MANAGER/SUPERVISOR	207,483.86	27,237.28	10,018.89	5,024.23	2,292.59	9
		GAS/ELECTRIC OPERATIONS SPECIALIST/SR/EXP/PRN	130,936.32	-	-	6,497.16	139.78	8
		ELECTRIC OPERATIONS SR. MGR/MANAGER/SUPERVISOR	139,263.64	14,433.48	-	19,135.86	29,202.84	4
		ELECTRIC OPERATIONS ENGINEER/ASSOC/SR/EXP/PRN	115,823.53		-	27,242.19	-	
		ELECTRIC OPERATIONS CREW FOREMAN/LEADER	132,095.28		-	199,462.57	-	
		GENERATION SR. MGR/MANAGER/SUPERVISOR	186,354.66	19,308.99	-	26,645.74	2,141.4	8
		ELECTRIC OPERATIONS ANALYST/SPECIALIST, SR/EXP/PRN	141,127.60	12,538.34	-	55,598.99	13,413.14	4
		GAS OPERATIONS ANALYST/SPECIALIST, SR/EXP/PRN	147,932.15	12,805.15	-	413.56	1,144.12	2
		GENERATION INSTRUCTOR/SR/EXP/PRN	130,471.34	11,267.05	-	15,466.48	8,259.54	4
		GAS OPERATIONS SR. MGR/MANAGER/SUPERVISOR	54,449.91	5,154.40	-	28,033.70	1,112.12	
		ELECTRIC OPERATIONS ENGINEER/ASSOC/SR/EXP/PRN	123,524.72	5,021.98	-	92,011.06	-	
		ELECTRIC OPERATIONS ENGINEER/ASSOC/SR/EXP/PRN	131,282.87	-	-	49,000.30	-	
		SHARED SERVICES SPECIALIS/SR/EXP/PRN	131,738.00	11,369.05	-	12,173.95	12,260.93	3
		GAS OPERATIONS SR. MGR/MANAGER/SUPERVISOR	169,358.80	17,426.94	-	2,500.00	88.16	6
		ELECTRIC OPERATIONS CREW FOREMAN/LEADER	137,524.62		-	184,587.34	50.59	9
		IT ASSISTANT/ANALYST/SPECIALIST/SR/EXP/PRN	127,047.86	11,740.07	-		-	
		ELECTRIC OPERATIONS ANALYST/SPECIALIST, SR/EXP/PRN	46,524.24	1,515.89	-	830.79	2,655.2	7
		ELECTRIC OPERATIONS ANALYST/SPECIALIST, SR/EXP/PRN	144,461.36	18,720.15	-	-	8,115.18	
		ELECTRIC OPERATIONS ANALYST/SPECIALIST, SR/EXP/PRN	133,797.50	11,560.38	-		-	
		ELECTRIC OPERATIONS ANALYST/SPECIALIST, SR/EXP/PRN	187,812.00	16,251.62	-	8,440.67	1,088.83	3
		ELECTRIC OPERATIONS ENGINEER/SR/EXP/PRN	152,281.18	13,057.36	-	9,736.98	-	
		GENERATION TECHNICIAN/OPERATOR	16,083.60	-	-	16,010.04		
		IT ASSISTANT/ANALYST/SPECIALIST/SR/EXP/PRN	149,094.70	12,880.37	-			
		STRATEGY & POLICY ASST./TRADER/POLICY ANALYST/SPECIALIST, SR/EXP/PRN	164,621.30	22,750.55	-	5,928.21	457.59	9
		STRATEGY & POLICY DIR/SUPPLY CHAIN/MATERIALS DIR/SR. DIR/CHIEF	82,186.34	42,405.63	11,139.74	198,773.80	-	
		ELECTRIC OPERATIONS ANALYST/SPECIALIST, SR/EXP/PRN	133,443.20	11,526.72		39,597.02	14,067.17	7
		ELECTRIC OPERATIONS LINEMAN/TROUBLEMAN	42,478.77	-	_	61,956.86	_	
		ELECTRIC OPERATIONS ANALYST/SPECIALIST, SR/EXP/PRN	100,117.92	10,326.87	_	116,654.71	1,315.2	7
		SHARED SERVICES ANALYST/SPECIALIST, SR/EXP/PRN	91,579.01	18,434.30	716.40	8,973.72	-	
		ELECTRIC OPERATIONS CREW FOREMAN/LEADER	135,753.12	10,434.50	. 10.40	117,503.09		
		ELECTRIC OPERATIONS SR. MGR/MANAGER/SUPERVISOR	158,939.06	20,454.10	3,617.82	5.00	10,158.5	1
		GAS OPERATIONS SK. MONWANAGEN SOFER VISOR GAS OPERATIONS ESTIMATOR/SR/EXP/PRN	116,579.88	20,737.10	5,017.02	550.73	603.6	
		ELECTRIC OPERATIONS ANALYST/SPECIALIST, SR/EXP/PRN	124,069.48	10,550.51	-	10,736.70	6,293.40	
		IT ASSISTANT/ANALYST/SPECIALIST/SR/EXP/PRN	141,992.50	12,270.09	-	2,000.00	0,293.40	
		IT ASSISTANT/ANALTST/SPECIALIST/SR/EXP/PRN IT ASSISTANT/ANALYST/SPECIALIST/SR/EXP/PRN	21,556.16	12,270.09	-	9,324.51	-	
				19,283.46	-	9,324.31 150.00	-	
		FINANCE AND RISK ASSISTANT/ANALYST/SPECIALIST, SR/EXP/PRN GAS OPERATIONS ENGINEER/ASSOC/SR/EXP/PRN	148,768.84 131,442.45	19,283.40	-	60,442.25	4,318.90	n

E II	NITIALS	OCCUPATION	BASE COMPENSATION PAYMENTS (1)	INCENTIVE PAYMENTS (2)	LONG TERM INCENTIVE PROGRAM PAYMENTS (3)	OTHER PAYMENTS (4)	EXPENSE REIMBURSEMENTS (5)	NOTES
		ELECTRIC OPERATIONS ANALYST/SPECIALIST, SR/EXP/PRN	53,221.02	5,599.48		3,308.62	536.7	1
		CUSTOMER CARE AND CRE ANALYST/SPECIALIST, SR/EXP/PRN	169,387.98	17,439.78	-	6,943.76	2,912.4	9
		ELECTRIC OPERATIONS SR. MGR/MANAGER/SUPERVISOR	127,772.94	11,266.46	-	11,432.74	13,294.3	4
		CUSTOMER CARE AND CRE ANALYST/SPECIALIST, SR/EXP/PRN	107,689.06	9,202.49	-	-	-	
		IT ASSISTANT/ANALYST/SPECIALIST/SR/EXP/PRN	159,399.96	21,462.02	-	14,731.62	739.9	
		GAS OPERATIONS ANALYST/SPECIALIST, SR/EXP/PRN	147,922.96	13,078.37	-	22,124.21	1,657.0	
		ELECTRIC OPERATIONS OPERATOR/DISPATCHER/OPERATOR/SR/EXP/PRN	99,446.05	-	-	132,811.91	1,245.6	3
		ELECTRIC OPERATIONS ENGINEER/ASSOC/SR/EXP/PRN	130,733.02		-	79,158.48	-	
		CUSTOMER CARE AND CRE ANALYST/SPECIALIST, SR/EXP/PRN	128,626.75	10,975.25	-	2,000.00	-	
		POWER GENERATION TECHNICIAN/OPERATOR/ENGINEER	122,639.71		-	70,726.22	407.4	0
		ELECTRIC OPERATIONS JOURNEYMAN/TECHNICIAN/SR/EXP/PRN	134,972.42	-	-	70,511.75	-	
		ELECTRIC OPERATIONS SR. MGR/MANAGER/SUPERVISOR	145,882.06	8,249.31	-	30,959.85	6,927.9	9
		CUSTOMER CARE AND CRE SR. PROGRAM/PROJECT MGR/MGR/SUPERVISOR	138,663.46	17,861.07	-	4,200.00	100.0	
		GENERATION SR. MGR/MANAGER/SUPERVISOR	175,196.66	18,149.09	-	12,293.76	1,358.6	0
		IT ASSISTANT/ANALYST/SPECIALIST/SR/EXP/PRN	145,533.00	12,593.16	-	3,253.67	303.2	4
		ELECTRIC OPERATIONS CREW FOREMAN/LEADER	23,563.39	-	-	63,767.26	-	
		STRATEGY & POLICY ASST./TRADER/POLICY ANALYST/SPECIALIST, SR/EXP/PRN	122,033.89	10,434.40	-	1,625.00	220.0	0
		ELECTRIC OPERATIONS LINEMAN/TROUBLEMAN	100,549.80	-	-	159,398.41		
		GENERATION OPERATOR/PLANNER/SR	123,422.96		-	119,707.23	726.6	0
		GAS OPERATIONS ANALYST/SPECIALIST, SR/EXP/PRN	126,507.70	16,091.08	-	52,427.42	2,653.8	9
		IT ASSISTANT/ANALYST/SPECIALIST/SR/EXP/PRN	139,680.46	12,066.11	-		5,104.6	3
		IT ASSISTANT/ANALYST/SPECIALIST/SR/EXP/PRN	105,765.28	-	-	2,650.50	479.0	0
		HUMAN RESOURCES ANALYST/SPECIALIST, SR/EXP/PRN	62,782.90	7,400.00	-	17,602.06	2,721.0	2
		IT ASSISTANT/ANALYST/SPECIALIST/SR/EXP/PRN	154,529.96	13,342.92	-	4,500.00	495.0	0
		ELECTRIC OPERATIONS PROGRAM/PROJECT MGR/SR/EXP/PRN	122,155.43	-	-	47,298.09	-	
		GAS OPERATIONS DIRECTOR/SR. DIRECTOR/CHIEF	151,033.94	24,164.97	-		3,206.4	0
		ELECTRIC OPERATIONS JOURNEYMAN/TECHNICIAN/SR/EXP/PRN	121,264.81		_	7,972.65		
		ELECTRIC OPERATIONS SR. MGR/MANAGER/SUPERVISOR	131,065.76	13,577.20	-	21,360.10	3,598.2	1
		GAS OPERATIONS ANALYST/SPECIALIST, SR/EXP/PRN	130,881.26	11,184.36	_	6,639.32	3,342.8	
		ELECTRIC OPERATIONS CREW FOREMAN/LEADER	130,437.38	_	_	46,924.10	119.4	
		SHARED SERVICES LAND AGENT/CONSULTANT/SENIOR/EXPERT/PRINCIPAL	122,521.68		_	2,432.80	1,556.2	
		ELECTRIC OPERATIONS SR. MGR/MANAGER/SUPERVISOR	143,712.46	14,894.54	_	55,125.73	-	
		GENERATION ANALYST/SPECIALIST, SR/EXP/PRN	130,995.14	11,190.81	_	10,648.05	14,882.9	9
		HUMAN RESOURCES SR. MGR/MANAGER/SUPERVISOR	172,689.24	22,376.90	8,763.66	2,900.00	407.7	
		ELECTRIC OPERATIONS/HUMAN RESOURCES INSTRUCTOR/SR/EXP/PRN	141,220.83	14,634.52	8,705.00	30,732.18	46.0	
		CUSTOMER CARE AND CRE ANALYST/SPECIALIST, SR/EXP/PRN	141,780.60	16,154.84		10,125.00	2,690.2	
		GENERATION ANALYST/SPECIALIST, SR/EXP/PRN	43,449.00	6,562.42		7,560.62	2,050.2	,
		ELECTRIC OPERATIONS COORDINATOR/SR/EXP/PRN	129,046.16	0,502.42		72,711.44		
		GAS OPERATIONS SR. MGR/MANAGER/SUPERVISOR	211,737.20	27,409.55	6,923.52	250.00	1,547.0	3
		CUSTOMER CARE AND CRE ANALYST/SPECIALIST, SR/EXP/PRN	127,935.42	10,745.84	0,923.32	25.00	1,547.0	
		ELECTRIC OPERATIONS ENGINEER/ASSOC/SR/EXP/PRN	132,085.76		-	42,309.57	548.2	,
				-	-			
		ELECTRIC OPERATIONS LINEMAN/TROUBLEMAN GAS OPERATIONS SR. MGR/MANAGER/SUPERVISOR	108,903.20 145,609.80	15.086.45	-	129,064.85	131.1-	•
			.,	.,	-	7,502.35		0
		GENERATION INSTRUCTOR/TRAINER/TECHNICIAN/SR/EXP/PRN	127,952.70	10.004.75	-	71,530.72	722.4	
		ELECTRIC OPERATIONS ANALYST/SPECIALIST, SR/EXP/PRN	117,130.53	10,094.75	-	10,464.83	10,266.7	8
		GAS OPERATIONS ANALYST/SPECIALIST, SR/EXP/PRN	-	-	-	-	•	
		ELECTRIC OPERATIONS LINEMAN/TROUBLEMAN	118,650.93	•	-	114,556.16	•	
		ELECTRIC OPERATIONS LINEMAN/TROUBLEMAN	122,495.87	12.120.00	-	128,931.52		_
		ELECTRIC OPERATIONS ANALYST/SPECIALIST, SR/EXP/PRN	145,970.35	13,128.06	-	19,501.09	16,393.7	
		SHARED SERVICES LAND AGENT/CONSULTANT/SENIOR/EXPERT/PRINCIPAL	129,733.87	-	-	12,407.59	1,407.7	1
		ELECTRIC OPERATIONS LINEMAN/TROUBLEMAN	119,808.44	-	-	100,986.62	-	
		GAS OPERATIONS OPERATOR/DISPATCHER	122,799.41	-	-	48,254.48	-	
		ELECTRIC OPERATIONS ANALYST/SPECIALIST, SR/EXP/PRN	14,067.00	-	-	1,876.58	474.13	
		ELECTRIC OPERATIONS ANALYST/SPECIALIST, SR/EXP/PRN	149,846.00	12,931.82	-	9,863.07	8,793.0	7
		GENERATION PROTECT TECHNICIAN	122,098.92	-	-	73,763.36	-	
		IT ASSISTANT/ANALYST/SPECIALIST/SR/EXP/PRN	137,190.00	11,871.23	-	-		
		ELECTRIC OPERATIONS CREW FOREMAN/LEADER	141,414.64	-	-	36,545.16	-	
		IT CREW FOREMAN/LEADER/CREW/FOREMAN	132,492.76	-	-	79,522.00	311.3	
		GAS OPERATIONS DIRECTOR/SR. DIRECTOR/CHIEF	229,299.70	80,156.62	27,105.47	-	1,698.2	4
		GENERATION TECHNICIAN/OPERATOR	14,846.40	-	-	15,339.83		
		SHARED SERVICES ANALYST/SPECIALIST, SR/EXP/PRN	173,796.00	15,038.80	-	5,430.75	528.0	1
		GAS OPERATIONS SR. MGR/MANAGER/SUPERVISOR	153,202.46	19,711.82		1,500.00	11,373.50	n
		GAS OF EKATIONS SK. WOKWANAGERSOFEK VISOK	133,202.40	19,/11.02		1,500.00	11,373.0	U

ME	INITIALS	OCCUPATION	BASE COMPENSATION PAYMENTS (1)	INCENTIVE PAYMENTS (2)	LONG TERM INCENTIVE PROGRAM PAYMENTS (3)	OTHER PAYMENTS (4)	EXPENSE REIMBURSEMENTS (5)	NOTES
		ELECTRIC OPERATIONS COORDINATOR/SR/EXP/PRN	130,701.96		-	136,700.37	-	
		ELECTRIC OPERATIONS COORDINATOR/SR/EXP/PRN	131,277.28		-	7,875.29	-	
		GENERATION INSTRUCTOR/TRAINER/TECHNICIAN/SR/EXP/PRN	122,248.23	-	-	111,807.56	92.30	5
		ELECTRIC OPERATIONS ENGINEER/ASSOC/SR/EXP/PRN	129,013.81		-	59,346.90	1,846.72	2
		ELECTRIC OPERATIONS JOURNEYMAN/TECHNICIAN/SR/EXP/PRN	125,240.61	•	-	115,631.87	-	
		ELECTRIC OPERATIONS ENGINEER/ASSOC/SR/EXP/PRN	129,837.47		-	48,744.05		
		T ASSISTANT/ANALYST/SPECIALIST/SR/EXP/PRN	135,778.16	11,657.46	-		8,451.80	
		STRATEGY & POLICY ASST./TRADER/POLICY ANALYST/SPECIALIST, SR/EXP/PRN	140,305.00	17,982.04	-	5,336.44	3,356.78	
		CUSTOMER CARE AND CRE ANALYST/SPECIALIST, SR/EXP/PRN	157,280.34	13,580.40	-	2,000.00	3,326.2	/
		GENERATION OPERATOR/PLANNER/SR	111,669.32	-	-	35,671.85	-	
		GAS OPERATIONS COORDINATOR/SR/EXP/PRN	120,313.14	11,889.70	-	15,067.50	862.89	
		GAS OPERATIONS SR. MGR/MANAGER/SUPERVISOR ELECTRIC OPERATIONS SR. MGR/MANAGER/SUPERVISOR	123,727.20 146,853.50	12,720.65	-	3,830.68	3,539.28	5
		SHARED SERVICES SPECIALIS/SR/EXP/PRN	130,862.45	16,632.77 11,369.05	-	57,587.98 3,411.36	3,060.83	,
		SUPPLY CHAIN/MATERIALS ANALYST/SPECIALIST, SR/EXP/PRN	165,542.64	21,429.62	4,334.22	7,800.00	267.58	
		GENERATION TECHNICIAN/OPERATOR	2,474.40	21,429.02	4,334.22	7,800.00	207.30	•
		STRATEGY & POLICY ASST./TRADER/POLICY ANALYST/SPECIALIST, SR/EXP/PRN	151,334.45	19,304.16	-	5,925.00	1,078.7	
		SUPPLY CHAIN/MATERIALS ANALYST/SPECIALIST, SR/EXP/PRN	169,525.86	21,945.26	4,334.22	19,511.04	580.80	
		GAS/ELECTRIC OPERATIONS SPECIALIST/SR/EXP/PRN	94,581.29	21,943.20	4,334.22	77,159.50	380.80	,
		ELECTRIC OPERATIONS SECURLIST/SNEAP/PRN ELECTRIC OPERATIONS ESTIMATOR/SR/EXP/PRN	15,096.00	•	-	6,240.04	-	
		ELECTRIC OPERATIONS ESTIMATORS NEAFFRAN ELECTRIC OPERATIONS CREW FOREMAN/LEADER	125,921.90		-	102,581.20		
		GAS OPERATIONS ANALYST/SPECIALIST, SR/EXP/PRN	145,226.70	12,534.54	_	400.00	925.12	,
		STRATEGY & POLICY DIRECTOR/SR. DIRECTOR/CHIEF	77,732.69	54,321.29	11,017.92	19,421.72	79.00	
		ELECTRIC OPERATIONS JOURNEYMAN/TECHNICIAN/SR/EXP/PRN	125,300.91	J+,J21.2)	11,017.92	13,171.30	77.00	,
		GENERATION INSTRUCTOR/TRAINER/TECHNICIAN/SR/EXP/PRN	127,221.86			60,162.89	720.40)
		FINANCE AND RISK SR. MGR/MANAGER/SUPERVISOR	158,957.91	22,060,34		1,656.86	115.98	
		ELECTRIC OPERATIONS ANALYST/SPECIALIST, SR/EXP/PRN	108,864.54	8,948.25		2,452.39		,
		ELECTRIC OPERATIONS ANALYST/SPECIALIST, SR/EXP/PRN	166,421.36	21,577.37		3,900.00	13,211.18	2
		GENERATION TECHNICIAN/SR/EXP/PRN	121,770.32	21,011.01		43,108.62	13,211.1	,
		SAFETY, HEALTH, ECAP & DOT ASSISTANT/ANALYST/SPECIALIST, SR/EXP/PRN	137,751.96	15,971.46	_	2,278.86	15,012.34	1
		GAS OPERATIONS ESTIMATOR/SR/EXP/PRN	119,604.10	-	_	6,964.15	266.42	
		GAS OPERATIONS LEADER/CREW/FOREMAN	132,684.04		_	40,618.84	100.00	
		GAS OPERATIONS ANALYST/SPECIALIST, SR/EXP/PRN	153,121.66	13,192.74	_	1,474.20	20,421.00	
		GAS OPERATIONS SR. MGR/MANAGER/SUPERVISOR	160,762.73	16,615.71	_	36,337.00	16,238.18	
		ELECTRIC OPERATIONS ANALYST/SPECIALIST, SR/EXP/PRN	173,796.00	15,038.80	_	18,199.18	-	
		SHARED SERVICES ANALYST/SPECIALIST, SR/EXP/PRN	54,000.00	2,422.88	_		4,485.14	1
		ELECTRIC OPERATIONS LINEMAN/TROUBLEMAN	119,356.70		-	100,093.31	162.40	
		ELECTRIC OPERATIONS CREW FOREMAN/LEADER	125,391.47		_	73,527.42	279.49)
		SHARED SERVICES LAND AGENT/CONSULTANT/SENIOR/EXPERT/PRINCIPAL	113,427.30	-		5,274.81	1,618.09)
		T ASSISTANT/ANALYST/SPECIALIST/SR/EXP/PRN	139,100.62	12,013.80	-	3,382.93		
		STRATEGY & POLICY ASST./TRADER/POLICY ANALYST/SPECIALIST, SR/EXP/PRN	191,979.00	25,915.02		5,768.25	3,250.00	5
		GAS OPERATIONS LEADER/FOREMAN	120,966.79		-	50,811.50	-	
		GAS OPERATIONS SR. MGR/MANAGER/SUPERVISOR	141,236.44	14,520.76	-	119,457.38	42,494.79)
		ELECTRIC OPERATIONS CREW FOREMAN/LEADER	128,705.46	-	-	124,449.09	1,505.38	3
		STRATEGY & POLICY DIRECTOR/SR. DIRECTOR/CHIEF	214,821.04	78,127.80	14,109.95	199.08	4,559.30)
		GENERATION PROTECT TECHNICIAN	125,837.17	-	-	84,160.12	-	
		GENERATION INSTRUCTOR/SR/EXP/PRN	157,717.66	13,625.32	-	20,880.00	-	
		ELECTRIC OPERATIONS SR. MGR/MANAGER/SUPERVISOR	134,855.84	17,473.09	-	2,500.00	24,186.65	5
		ELECTRIC OPERATIONS LINEMAN/TROUBLEMAN	84,611.37		-	219,528.92	-	
		ELECTRIC OPERATIONS LINEMAN/TROUBLEMAN	117,623.08		-	218,118.43	315.0	1
		ELECTRIC OPERATIONS ANALYST/SPECIALIST, SR/EXP/PRN	133,028.04	11,495.43	-	1,500.00	18,991.49	
		T ASSISTANT/ANALYST/SPECIALIST/SR/EXP/PRN	134,593.05	21,824.86	1,498.32	25,266.22	1,215.70)
		ELECTRIC OPERATIONS CREW FOREMAN/LEADER	138,398.39		-	53,665.89	-	
		ELECTRIC OPERATIONS LINEMAN/TROUBLEMAN	129,841.56	-	-	97,366.12	-	
		ELECTRIC OPERATIONS CREW FOREMAN/LEADER	136,111.12	-	-	152,587.44	-	
		GENERATION COORDINATOR/ASSISTANT/ANALYST/AUDITOR/SR/EXP/PRN	127,116.00	10,999.52	-	2,705.63	-	
		HUMAN RESOURCES ANALYST/SPECIALIST, SR/EXP/PRN	72,229.10	9,015.92	-	16,044.36		
		STRATEGY & POLICY ASST./TRADER/POLICY ANALYST/SPECIALIST, SR/EXP/PRN	116,439.15	17,288.94	-	7,362.32	460.00	
		CUSTOMER CARE AND CRE ANALYST/SPECIALIST, SR/EXP/PRN	124,042.01	10,450.14	-	2,665.07	1,362.69	
		ELECTRIC OPERATIONS LINEMAN/TROUBLEMAN	133,767.91	-		81,735.13	365.40	
		ELECTRIC OPERATIONS DIRECTOR/SR. DIRECTOR/CHIEF	196,591.96	25,475.53	5,408.82	3,192.21	14,826.5	
		CUSTOMER CARE AND CRE ANALYST/SPECIALIST, SR/EXP/PRN	139,135.90	11,901.49	-	6,500.00	5,196.48	
1		ELECTRIC OPERATIONS CREW FOREMAN/LEADER	130,656.84		-	65,878.57	61.33	,

ME	INITIALS	OCCUPATION	BASE COMPENSATION PAYMENTS (1)	INCENTIVE PAYMENTS (2)	LONG TERM INCENTIVE PROGRAM PAYMENTS (3)	OTHER PAYMENTS (4)	EXPENSE REIMBURSEMENTS (5)	NOTES
		SAFETY, HEALTH, ECAP & DOT ASSISTANT/ANALYST/SPECIALIST, SR/EXP/PRN	141,446.04	18,329.40	-	-	620.9	16
		GAS OPERATIONS LEAD/INSPECTOR	122,002.63	-	-	66,385.41	147.3	.2
		ELECTRIC OPERATIONS SR. MGR/MANAGER/SUPERVISOR	170,598.70	24,560.40	-	23,566.47	1,675.1	
		T ASSISTANT/ANALYST/SPECIALIST/SR/EXP/PRN	140,001.04	12,094.77	-	1,000.00	1,431.0	.0
		T ASSISTANT/ANALYST/SPECIALIST/SR/EXP/PRN	126,742.40		-	582.59	•	
		POWER GENERATION OPERATOR/DISPATCHER	116,729.26	-	-	38,399.45	-	
		ELECTRIC OPERATIONS LINEMAN/TROUBLEMAN	123,742.49		-	116,134.13		
		STRATEGY & POLICY DIRECTOR/SR. DIRECTOR/CHIEF	169,261.10	47,325.31	-	1,275.00	1,318.1	
		GENERATION INSTRUCTOR/SR/EXP/PRN	133,861.21	13,907.87	-	51,613.06	992.7	ь
		GAS OPERATIONS ANALYST/SPECIALIST, SR/EXP/PRN	143,054.14	12,361.82	-	1,538.96	-	22
		ELECTRIC OPERATIONS ANALYST/SPECIALIST, SR/EXP/PRN IT ADMINISTRATOR/SPECIALIST/SR/EXP/PRN	168,756.00 131,740.51	14,602.68 12,043.14	-	739.73 8,852.29	676.2 234.1	
		T ASSISTANT/ANALYST/SPECIALIST/SR/EXP/PRN	1,811.60	12,043.14	-	4,964.64	234.1	4
		STRATEGY & POLICY ASST/TRADER/POLICY ANALYST/SPECIALIST, SR/EXP/PRN	132,417.66	11,441.15	-	8,350.52	3,508.4	10
		ELECTRIC OPERATIONS ANALYST/SPECIALIST, SR/EXP/PRN	132,417.00	10,745.93	-	14,470.50	3,306.4	9
		GENERAL COUNSEL SENIOR COUNSEL	222,507.46	79,209.51	23,273.58	2,001.27	1,260.7	7.4
		GENERAL COUNSEL SENIOR COUNSEL GENERATION INSTRUCTOR/SR/EXP/PRN	151,293.00	13,070.29	23,273.36	38,388.91	1,020.0	
					-		1,020.0	U
		ELECTRIC OPERATIONS SR. MGR/MANAGER/SUPERVISOR	66,901.41	15,640.59	-	50,826.93	•	
		ELECTRIC OPERATIONS CREW FOREMAN/LEADER	140,266.49	27,313.29	716.40	73,575.68	772 5	50
		GENERATION ANALYST/SPECIALIST, SR/EXP/PRN IT ASSISTANT/ANALYST/SPECIALIST/SR/EXP/PRN	210,795.96 159,035.36	27,313.29 13,717.84	716.40	28,120.00	773.5 1,779.6	
		GENERAL COUNSEL CHIEF COUNSEL	209,414.36	77,411.47	19,535.33	-		
		GENERAL COUNSEL CHIEF COUNSEL HUMAN RESOURCES ANALYST/SPECIALIST, SR/EXP/PRN	209,414.36 149,865.98	20,722.59	19,535.33	2,500.00	1,258.2	2
		STRATEGY & POLICY ASST./TRADER/POLICY ANALYST/SPECIALIST, SR/EXP/PRN	83,087.24		-	453.31		
		ELECTRIC OPERATIONS LINEMAN/TROUBLEMAN	126,448.29	9,531.25	-	141,993.76	-	
		SHARED SERVICES ANALYST/SPECIALIST, SR/EXP/PRN	122,797.41	10,497.29	-		1,267.4	(1
		CUSTOMER CARE AND CRE SR. PROGRAM/PROJECT MGR/MGR/SUPERVISOR	151,791.54	19,675.27	749.16	3,769.83 7,099.99	1,732.0	
		ELECTRIC OPERATIONS LINEMAN/TROUBLEMAN	123,006.03	19,073.27	749.10	103,913.68	1,/32.0	U
		ELECTRIC OPERATIONS LINEMAIN TROUBLEMAN ELECTRIC OPERATIONS ANALYST/SPECIALIST, SR/EXP/PRN	133,953.60	20,057.25	-	82,371.97	22,670.4	12
		T ASSISTANT/ANALYST/SPECIALIST/SR/EXP/PRN	144,037.72	12,445.16	-	541.60	120.0	
		ELECTRIC OPERATIONS LINEMAN/TROUBLEMAN	120,512.90	12,443.10	-	95,263.05	120.0	· ·
		T ASSISTANT/ANALYST/SPECIALIST/SR/EXP/PRN	147,173.78	12,711.07	-	1,700.00	450.0	10
		T ASSISTANT/ANALYST/SPECIALIST/SN/EXP/PRN	133,334.86	11,512.83	-	1,700.00	450.0	· ·
		T ADMINISTRATOR/SPECIALIST/SR/EXP/PRN	136,966.80	12,775.73	-	20,745.15	418.3	20
		T ASSISTANT/ANALYST/SPECIALIST/SR/EXP/PRN	141,714.34	12,773.73	-	20,743.13	1,555.8	
		GAS OPERATIONS/FINANCE AND RISK ENGINEER/SR/EXP/PRN	133,178.00	11,493.33	-	(226.24)	1,356.4	
		ELECTRIC OPERATIONS SR. MGR/MANAGER/SUPER VISOR	166,556.70	21,586.25	2,247.48	4,209.48	8,819.1	
		GAS OPERATIONS ANALYST/SPECIALIST, SR/EXP/PRN	148,757.44	12,711.62	2,247.40	4,209.46	0,019.1	2
		ELECTRIC OPERATIONS SR. MGR/MANAGER/SUPERVISOR	178,744.00	23,162.69	895.50	12,300.00	404.2)3
		CUSTOMER CARE AND CRE SR. PROGRAM/PROJECT MGR/MGR/SUPERVISOR	154,991.40	19,555.31	675.50	12,500.00	2,096.6	
		GENERATION ANALYST/SPECIALIST, SR/EXP/PRN	165,162.67	19,333.31	-	79.566.27	2,090.0	U
		GENERATION ANALTS 1/5PECIALIST, SK/EAP/PRIN GENERATION OPERATOR/DISPATCHER	125,189.20		-	60,034.55	•	
		STRATEGY & POLICY SR. MGR/MANAGER/SUPERVISOR	102.187.23	16.855.84	-	6,411.58	•	
		STRATEGY & POLICY ASST./TRADER/POLICY ANALYST/SPECIALIST, SR/EXP/PRN	151,754.22	19,145.77	-	5,025.00	•	
		ELECTRIC OPERATIONS ESTIMATOR/SR/EXP/PRN	118,366.45	19,143.//	-	681.59	-	
		T ASSISTANT/ANALYST/SPECIALIST/SR/EXP/PRN	77,750.13	11,182.72	-	32,856.36		
		GAS OPERATIONS LEAD/TECHNICIAN	122,329.10	11,162.72	-	97,820.06	-	
		GAS OPERATIONS ANALYST/SPECIALIST, SR/EXP/PRN	131,493.34	11,331.94	-	632.60	8,611.4	13
		ELECTRIC OPERATIONS LINEMAN/TROUBLEMAN	104,816.41	11,551.54	_	59,973.72	0,011.4	,
		ELECTRIC OPERATIONS SR. MGR/MANAGER/SUPERVISOR	176,250.96	18,266.87	-	50,110.81	19,446.6	.7
		GENERAL COUNSEL ANALYST/SPECIALIST, SR/EXP/PRN	136,549.64	14,081.21	-	50,110.61	112.5	
		CUSTOMER CARE AND CRE SR. PROGRAM/PROJECT MGR/MGR/SUPERVISOR	158,133.64	20,491.88	4,334.22	7,725.00	4,056.6	
		GENERATION INSTRUCTOR/TRAINER/TECHNICIAN/SR/EXP/PRN	127,952.70	20,471.00	4,334.22	71,037.03	4,030.0	'
		HUMAN RESOURCES ANALYST/SPECIALIST, SR/EXP/PRN	125,976.34	10,818.37	_	2,050.00		
		GAS OPERATIONS LEADER/CREW/FOREMAN	136,495.68	10,010.57		27,051.19	169.9	14
		ELECTRIC OPERATIONS LINEMAN/TROUBLEMAN	95,063.33		-	268,176.43	105.5	•
		ELECTRIC OPERATIONS LINEMAN/TROUBLEMAN	115,816.68		-	109,746.29	•	
		ELECTRIC OPERATIONS CINEMIAN/ IROUBLEMAN ELECTRIC OPERATIONS COORDINATOR/SR/EXP/PRN	130,528.96		-	66,433.49	•	
		ELECTRIC OPERATIONS COORDINATOR/SR/EAP/PRN ELECTRIC OPERATIONS CREW FOREMAN/LEADER	130,328.96	•	-	131,279.02	54.3	36
		GAS OPERATIONS ANALYST/SPECIALIST, SR/EXP/PRN	99,494.49	2,128.12	-	27,926.99	490.3	
				2,120.12	-	21,720.99	490.3 116.0	
		CUSTOMER CARE AND CRE ANALYST/SPECIALIST, SR/EXP/PRN ELECTRIC OPERATIONS COORDINATOR/SR/EXP/PRN	34,260.33 130,755.04	•	-	125,381.05	110.0	Ю

IAME	INITIALS	OCCUPATION	BASE COMPENSATION PAYMENTS (1)	INCENTIVE PAYMENTS (2)	LONG TERM INCENTIVE PROGRAM PAYMENTS (3)	OTHER PAYMENTS (4)	EXPENSE REIMBURSEMENTS (5)	NOTES
		ELECTRIC OPERATIONS SR. MGR/MANAGER/SUPERVISOR	126,018.26	13,073.10	-	22,322.16	796.02	
		ELECTRIC OPERATIONS OPERATOR/DISPATCHER/OPERATOR/SR/EXP/PRN	134,501.51		-	145,873.88	-	
		ELECTRIC OPERATIONS LINEMAN/TROUBLEMAN	122,616.36		-	166,212.84	509.24	
		GENERATION CONTROL TECHNICIAN	14,227.80	-	-	19,284.23	-	
		ELECTRIC OPERATIONS LINEMAN/TROUBLEMAN	94,190.91	-	-	257,166.02	-	
		GAS OPERATIONS ANALYST/SPECIALIST, SR/EXP/PRN	173,764.65	14,975.69	-	12,394.88	3,932.43	
		GAS OPERATIONS LEADER/CREW/FOREMAN	136,256.80	-	-	68,888.88	-	
		ELECTRIC OPERATIONS CREW FOREMAN/LEADER	131,276.32	-	-	33,935.34	189.47	
		ELECTRIC OPERATIONS LINEMAN/TROUBLEMAN	121,534.75	-	-	39,187.93	27.29	
		GAS OPERATIONS ANALYST/SPECIALIST, SR/EXP/PRN	132,735.00	13,143.76	-	32,340.60	1,750.36	
		ELECTRIC OPERATIONS ANALYST/SPECIALIST, SR/EXP/PRN	69,272.73	3,838.84	-	21,045.92	-	
		SHARED SERVICES LAND AGENT/CONSULTANT/SENIOR/EXPERT/PRINCIPAL	104,491.72	-	-	2,778.66	4.50	
		ELECTRIC OPERATIONS CREW FOREMAN/LEADER	131,971.65	-	-	109,510.32	-	
		ELECTRIC OPERATIONS LINEMAN/TROUBLEMAN	100,161.42	-	-	87,239.09	110.76	
		GAS OPERATIONS SR. MGR/MANAGER/SUPERVISOR	125,281.24	12,950.66	-	12,765.82	9,098.51	
		GENERATION ANALYST/SPECIALIST, SR/EXP/PRN	27,218.40	-	-	36,854.20	-	
		ELECTRIC OPERATIONS SR. MGR/MANAGER/SUPERVISOR	125,717.84	12,629.11	-	50,079.91	769.94	
		GENERATION OPERATOR/PLANNER/SR	113,026.82		-	29,851.29		
		ELECTRIC OPERATIONS LINEMAN/TROUBLEMAN	119,225.35		-	106,731.00	508.08	
		STRATEGY & POLICY ASST./TRADER/POLICY ANALYST/SPECIALIST, SR/EXP/PRN	125,436.01	10,854.15	-	6,500.00	4,892.26	
		IT ASSISTANT/ANALYST/SPECIALIST/SR/EXP/PRN	141,331.52	12,209.72	-	1,259.51	3,786.09	
		ELECTRIC OPERATIONS LINEMAN/TROUBLEMAN	130,574.79	-	-	92,943.35	40.90	
		SUPPLY CHAIN/MATERIALS ANALYST/SPECIALIST, SR/EXP/PRN	179,340.00	24,208.88	-	8,885.20	354.42	
		ELECTRIC OPERATIONS ENGINEER/ASSOC/SR/EXP/PRN	131,022.58	-	-	5,153.14	200.68	
		ELECTRIC OPERATIONS ANALYST/SPECIALIST, SR/EXP/PRN	150,898.20	13,040.33	-	1,150.00	-	
		GENERATION ANALYST/SPECIALIST, SR/EXP/PRN	148,916.00	12,891.37	-	36,302.02	945.56	
		POWER GENERATION ANALYST/SPECIALIST, SR/EXP/PRN	122,581.97	18,626.17	-	-	10,906.24	
		ELECTRIC OPERATIONS SR. MGR/MANAGER/SUPERVISOR	32,880.24	-	-	693.26	-	
		ELECTRIC OPERATIONS CREW FOREMAN/LEADER	93,028.41	-	-	293,600.76	-	
		ELECTRIC OPERATIONS LINEMAN/TROUBLEMAN	128,747.52	-	-	59,354.67	-	
		GENERATION SR. MGR/MANAGER/SUPERVISOR	167,788.86	17,393.52	-	8,072.02	1,405.38	
		GAS OPERATIONS ANALYST/SPECIALIST, SR/EXP/PRN	154,437.58	18,633.86	-	17,504.38	2,117.08	
		ELECTRIC OPERATIONS SR. MGR/MANAGER/SUPERVISOR	161,421.70	20,929.14	-	-	-	
		ELECTRIC OPERATIONS ENGINEER/ASSOC/SR/EXP/PRN	127,527.66	-	-	1,690.77	-	
		GAS OPERATIONS SR. MGR/MANAGER/SUPERVISOR	124,315.89	16,545.96	-	10,000.00	5,542.56	
		STRATEGY & POLICY SR. MGR/MANAGER/SUPERVISOR	154,958.17	19,607.45	2,247.48	13,250.00	3,385.97	
		ELECTRIC OPERATIONS ANALYST/SPECIALIST, SR/EXP/PRN	168,756.00	14,602.68	-	10,703.51	1,473.20	
		GENERATION ANALYST/SPECIALIST, SR/EXP/PRN	47,291.97	-	-	39,536.55	-	
		HUMAN RESOURCES SR. MGR/MANAGER/SUPERVISOR	127,351.67	13,169.14	-	3,000.00	438.72	
		GAS OPERATIONS LEAD/INSPECTOR	123,416.39	-	-	29,923.63	-	
		ELECTRIC OPERATIONS SR. MGR/MANAGER/SUPERVISOR	142,702.00	14,500.92	-	34,795.32	3,125.34	
		ELECTRIC OPERATIONS OPERATOR/DISPATCHER/OPERATOR/SR/EXP/PRN	100,361.47		-	83,272.73		
		HUMAN RESOURCES ANALYST/SPECIALIST, SR/EXP/PRN	129,068.36	11,150.27	-	3,250.00	300.00	
		ELECTRIC OPERATIONS CREW FOREMAN/LEADER	120,056.02		-	107,634.66	903.01	
		ELECTRIC OPERATIONS SR. MGR/MANAGER/SUPERVISOR	21,964.29		-	8,717.15	1,090.72	
		CUSTOMER CARE AND CRE SR. MGR./MGR/SUPV/DIR/SR. DIR/CHIEF	203,943.20	76,647.52	16,422.49	5,665.80	4,248.48	
		GENERATION ANALYST/SPECIALIST, SR/EXP/PRN	138,485.59	1,445.31	-	32,834.65	1,698.63	
		GENERATION PROCEDUE WRITER/PLANNER/SR/EXP/PRN	142,971.12		-	48,419.03		
		CUSTOMER CARE AND CRE ANALYST/SPECIALIST, SR/EXP/PRN	127,719.04	11,033.72	-	5,645.75	3,379.90	
		IT SR. MGR/MANAGER/SUPERVISOR	54,342.26	8,225.88	4,169.97	14,193.88	474.88	
		ELECTRIC OPERATIONS SR. MGR/MANAGER/SUPERVISOR	89,346.48	11,555.62	-	83,166.56		
		ELECTRIC OPERATIONS OPERATOR/DISPATCHER/OPERATOR/SR/EXP/PRN	127,589.04		-	68,467.74		
		IT ASSISTANT/ANALYST/SPECIALIST/SR/EXP/PRN	140,611.11	12,071.91	-	-	3,715.16	
		POWER GENERATION TECHNICIAN/OPERATOR/ENGINEER	121,777.28		-	45,026.11	91.06	
		GENERATION LEAD/FOREMAN	131,207.32		-	139,275.55		
		IT ASSISTANT/ANALYST/SPECIALIST/SR/EXP/PRN	132,636.04	11,458.51	-	15,391.39	-	
		ELECTRIC OPERATIONS ESTIMATOR/SR/EXP/PRN	120,890.58		-	42,889.75	10.96	
		POWER GENERATION TECHNICIAN/OPERATOR/ENGINEER	122,457.96		-	72,150.58	76.82	
		GAS OPERATIONS SR. MGR/MANAGER/SUPERVISOR	147,043.04	15,244.56	-	46,038.63	24,259.58	
		ELECTRIC OPERATIONS ANALYST/SPECIALIST, SR/EXP/PRN	179,078.00	15,485.17	-	10,393.58	3,759.69	
		ELECTRIC OPERATIONS ANALYST/SPECIALIST, SR/EXP/PRN	123,155.18	10,580.95	-	36,232.98	535.01	
		GENERATION ANALYST/SPECIALIST, SR/EXP/PRN	186,953.19	16,422.76	-	87,326.33	-	
		FINANCE AND RISK ASSISTANT/ANALYST/SPECIALIST, SR/EXP/PRN	160,415.84	21,194.88	-	1,642.67	16.00	

AME	INITIALS	OCCUPATION	BASE COMPENSATION PAYMENTS (1)	INCENTIVE PAYMENTS (2)	LONG TERM INCENTIVE PROGRAM PAYMENTS (3)	OTHER PAYMENTS (4)	EXPENSE REIMBURSEMENTS (5)	NOTES
		GAS OPERATIONS SR. MGR/MANAGER/SUPERVISOR	142,272.20	14,748.00	-	-	1,452.1	1
		ELECTRIC OPERATIONS ANALYST/SPECIALIST, SR/EXP/PRN	122,630.36	10,531.33	-	1,250.00	1,604.72	2
		GAS OPERATIONS SR. MGR/MANAGER/SUPERVISOR	146,686.90	15,194.36	-	15,736.84	-	
		STRATEGY & POLICY ASST./TRADER/POLICY ANALYST/SPECIALIST, SR/EXP/PRN	148,747.38	12,850.37	-	1,698.85	1,757.35	5
		ELECTRIC OPERATIONS LINEMAN/TROUBLEMAN	100,695.05	-	-	142,019.20	23.12	2
		ELECTRIC OPERATIONS LEAD TECHNICIAN/OPERATOR	153,882.80	-	-	71,797.64	394.40	0
		ELECTRIC OPERATIONS CREW FOREMAN/LEADER	80,645.39	-	-	54,502.42	-	
		ELECTRIC OPERATIONS OPERATOR/DISPATCHER/OPERATOR/SR/EXP/PRN	125,209.71	-	-	119,991.53	66.12	2
		CUSTOMER CARE AND CRE ANALYST/SPECIALIST, SR/EXP/PRN	148,770.16	12,845.58	-	-	-	
		ELECTRIC OPERATIONS CREW FOREMAN/LEADER	133,360.80	-	-	48,178.39	-	
		T ASSISTANT/ANALYST/SPECIALIST/SR/EXP/PRN	142,139.30	12,276.25	-		-	
		GENERATION SR. MGR/MANAGER/SUPER VISOR	170,882.36	17,714.20	-	66,016.61	2,251.93	3
		ELECTRIC OPERATIONS OPERATOR/DISPATCHER/OPERATOR/SR/EXP/PRN	127,728.16	-	-	50,115.40	-	
		ELECTRIC OPERATIONS ANALYST/SPECIALIST, SR/EXP/PRN	137,020.00	11,838.79	-	10,465.15	2,170.08	8
		POWER GENERATION SR. MGR/MANAGER/SUPERVISOR	150,494.70	15,604.90	-	4,891.07	443.7	1
		GENERATION ANALYST/SPECIALIST, SR/EXP/PRN	140,076.00	12,120.97	-	5,959.59	2,210.15	5
		ELECTRIC OPERATIONS ESTIMATOR/SR/EXP/PRN	118,456.54	-		61,191.22	508.08	8
		SUPPLY CHAIN/MATERIALS SR. MGR/MANAGER/SUPERVISOR	150,739.04	19,456.38	_	910.00	-	
		HUMAN RESOURCES SR. MGR/MANAGER/SUPERVISOR	11,050.24	-	_	15,061.84	461.40	0
		GAS OPERATIONS ANALYST/SPECIALIST, SR/EXP/PRN	139,671.90	11,691.56	_	615.69	116.00	0
		GAS OPERATIONS PROGRAM/PROJECT MGR/SR/EXP/PRN	147,068.13	12,859.49	_	500.00	2,671.60	
		SHARED SERVICES LAND AGENT/CONSULTANT/SENIOR/EXPERT/PRINCIPAL	114,919.90	· ·	-	400.00	1,250.2	
		GENERATION SR. MGR/MANAGER/SUPERVISOR	188,780.04	24,489.56	1,481.94		7,370.6	
		ELECTRIC OPERATIONS ANALYST/SPECIALIST, SR/EXP/PRN	125,118.00	10,807.41	_	6,936.28	135.79	
		ELECTRIC OPERATIONS OPERATOR/DISPATCHER/OPERATOR/SR/EXP/PRN	99,274.53		_	329,912.99	111.79	
		STRATEGY & POLICY SR. MGR/MANAGER/SUPERVISOR	101,000.21	21,459.80	12,021.75	40,281.88	139.00	
		POWER GENERATION ANALYST/SPECIALIST, SR/EXP/PRN	163,625.96	21,208.11			3,908.4	
		T ASSISTANT/ANALYST/SPECIALIST/SR/EXP/PRN	130,898.16	11,310.02		20,440.40	717.84	
		ELECTRIC OPERATIONS SR. MGR/MANAGER/SUPERVISOR	168,473.08	17,269.06		6,909.60	867.14	
		GENERATION OPERATOR/PLANNER/SR	124,744.68	17,207.00		95,687.63	307.1-	•
		POWER GENERATION TECHNICIAN/SR/EXP/PRN	127,308.90			47,747.65	53.30	6
		GAS OPERATIONS SR. MGR/MANAGER/SUPERVISOR	127,300.70			47,747.03	300.99	
		ELECTRIC OPERATIONS LINEMAN/TROUBLEMAN	116,709.18	_	_	71,618.92	300.2	•
		ELECTRIC OPERATIONS ENVENTALY TROUBLEMAN ELECTRIC OPERATIONS SR. MGR/MANAGER/SUPERVISOR	164,210.77	16,973.49	-	7,000.00	576.43	2
		FINANCE AND RISK ASSISTANT/ANALYST/SPECIALIST, SR/EXP/PRN	128,597.04	11,424.40	-	2,821.94	376.4.	3
		GENERAL COUNSEL SENIOR COUNSEL			20.704.46		702.24	=
		ELECTRIC OPERATIONS SR. MGR/MANAGER/SUPERVISOR	206,595.16 138,860.04	77,014.09 14,418.88	20,706.46	1,500.00 75,565.25	703.33 14,289.60	
					-			
		ELECTRIC OPERATIONS LINEMAN/TROUBLEMAN	97,716.24 173,042.30	14,929.83	-	61,763.33	181.73	
		IT ASSISTANT/ANALYST/SPECIALIST/SR/EXP/PRN			-	1,000.00	540.00	
		STRATEGY & POLICY DIRECTOR/SR. DIRECTOR/CHIEF	208,165.00	77,239.50	8,590.00	78,616.56	684.7	
		T ASSISTANT/ANALYST/SPECIALIST/SR/EXP/PRN	150,966.28	13,069.14		3,579.22	115.00	
		T ASSISTANT/ANALYST/SPECIALIST/SR/EXP/PRN	187,539.24	24,935.71	4,951.89	17,288.75	42,449.16	
		GAS OPERATIONS SR. MGR/MANAGER/SUPERVISOR	129,316.35	16,906.01	-	77,548.09	5,027.13	3
		ELECTRIC OPERATIONS ANALYST/SPECIALIST, SR/EXP/PRN	148,516.94	12,545.48	-	-	-	
		ELECTRIC OPERATIONS SR. MGR/MANAGER/SUPERVISOR	32,202.88	5,720.33	-	3,910.35	-	
		POWER GENERATION ANALYST/SPECIALIST, SR/EXP/PRN	160,776.00	13,970.12	-	30,645.63	10,088.70	
		ELECTRIC OPERATIONS CREW FOREMAN/LEADER	65,849.11	-	-	49,377.42	348.00	
		GENERATION ANALYST/SPECIALIST, SR/EXP/PRN	66,990.00	5,305.61	-	4,240.04	1,718.8	
		CUSTOMER CARE AND CRE SR. PROGRAM/PROJECT MGR/MGR/SUPERVISOR	129,949.20	13,471.66	-	4,275.00	443.78	8
		ELECTRIC OPERATIONS ANALYST/SPECIALIST, SR/EXP/PRN	182,099.06	20,262.70	-	7,500.00	2,460.53	
		SHARED SERVICES SPECIALIS/SR/EXP/PRN	138,744.00	12,005.69	-	16,336.85	24,840.4	7
		GAS OPERATIONS SR. MGR/MANAGER/SUPERVISOR	52,135.90	4,916.06	-	9,108.40	207.93	2
		ELECTRIC OPERATIONS ESTIMATOR/SR/EXP/PRN	116,854.43		-	29,749.54	-	
		GAS OPERATIONS SR. MGR/MANAGER/SUPERVISOR	131,266.66	13,608.23	-	13,242.30	1,342.0	1
		ELECTRIC OPERATIONS ESTIMATOR/SR/EXP/PRN	120,346.14		-	75,505.52	-	
		ELECTRIC OPERATIONS SR. MGR/MANAGER/SUPERVISOR	137,700.00	14,204.97	-	69,878.22	885.55	5
		POWER GENERATION TECHNICIAN/SR/EXP/PRN	125,349.81		-	24,098.03		
		GAS OPERATIONS SR. MGR/MANAGER/SUPERVISOR	134,534.70	13,947.02	-	12,052.58	7,831.40	0
		GENERATION SR. MGR/MANAGER/SUPERVISOR	201,255.52	26,086.80	1,481.94	5,971.50	948.54	
			126,708.80	20,000.00	-,.01.21	43,128.94	-	
		GENERATION TECHNICIAN/SR/EXP/PRN						
					_	133.164.52	_	
		GENERATION TECHNICIANSRIEZEPPRN ELECTRIC OPERATIONS SR. MGR/MANAGER/SUPERVISOR ELECTRIC OPERATIONS ANALYST/SPECIALIST, SR/EXP/PRN	140,175.82 137,585.50	14,535.70 11,889.25		133,164.52	-	

NAME	INITIALS	OCCUPATION	BASE COMPENSATION PAYMENTS (1)	INCENTIVE PAYMENTS (2)	LONG TERM INCENTIVE PROGRAM PAYMENTS (3)	OTHER PAYMENTS (4)	EXPENSE REIMBURSEMENTS (5)	NOTES
		GENERATION INSTRUCTOR/TRAINER/TECHNICIAN/SR/EXP/PRN	118,921.14	-	-	82,601.00	659.38	
		CUSTOMER CARE AND CRE ANALYST/SPECIALIST, SR/EXP/PRN	138,851.17	16,772.41	-	7,499.44	1,021.26	
		GENERATION SR. MGR/MANAGER/SUPERVISOR	168,254.17	21,904.12	-	69,747.53	•	
		ELECTRIC OPERATIONS CREW FOREMAN/LEADER	126,177.94	10.055.25	-	59,121.94	7.700.20	
		GAS OPERATIONS SR. MGR/MANAGER/SUPERVISOR GENERATION TECHNICIAN/OPERATOR	137,640.81 29,074.20	19,855.35	-	10,690.49 28,851.33	7,769.28	
		SHARED SERVICES SR. MGR/MANAGER/SUPERVISOR	29,074.20 171,962.16	22,280.91	-	1,268.61	18,204.72	
		HUMAN RESOURCES ANALYST/SPECIALIST, SR/EXP/PRN	140,230.35	12,108.22	-	5,010.00	3,583.98	
		SHARED SERVICES LAND AGENT/CONSULTANT/SENIOR/EXPERT/PRINCIPAL	128,270.68	12,100.22		1,593.94	1,164.04	
		GENERATION CONTROL TECHNICIAN	13,485.48		_	14,698.95	-	
		ELECTRIC OPERATIONS SR. MGR/MANAGER/SUPERVISOR	14,635.00	-	_	780.98	-	
		ELECTRIC OPERATIONS LEAD TECHNICIAN/OPERATOR	150,789.83		-	67,968.97	1,492.04	
		GAS OPERATIONS ANALYST/SPECIALIST, SR/EXP/PRN	28,944.28		-	13,804.97	-	
		GENERATION TRAINER/SPECIALIST/SR/EXP/PRN	151,754.04	13,394.09	-	2,276.31	181.81	
		SHARED SERVICES LAND AGENT/CONSULTANT/SENIOR/EXPERT/PRINCIPAL	120,463.78	-	-	12,535.63	1,052.49	
		ELECTRIC OPERATIONS LINEMAN/TROUBLEMAN	111,950.66		-	157,486.08	1,785.83	
		POWER GENERATION SR. MGR/MANAGER/SUPERVISOR	129,899.30	13,468.63	-	71,993.78	330.28	
		CUSTOMER CARE AND CRE ANALYST/SPECIALIST, SR/EXP/PRN	136,100.16	11,757.78	-	2,000.00	4,443.04	
		ELECTRIC OPERATIONS OPERATOR/DISPATCHER/OPERATOR/SR/EXP/PRN	130,992.80	-	-	45,370.27	•	
		ELECTRIC OPERATIONS OPERATOR/DISPATCHER/OPERATOR/SR/EXP/PRN	126,041.42		-	103,062.94		
		ELECTRIC OPERATIONS SR. MGR/MANAGER/SUPERVISOR	134,049.27	17,777.90	-	22,142.65	2,013.76	
		ELECTRIC OPERATIONS SR. MGR/MANAGER/SUPERVISOR ELECTRIC OPERATIONS ANALYST/SPECIALIST, SR/EXP/PRN	135,937.46 142,248.80	14,088.74 12,285.71	-	4,133.97 2,000.00	14,578.90	
		ELECTRIC OPERATIONS ANALYST/SPECIALIST, SR/EXP/PRN CUSTOMER CARE AND CRE ANALYST/SPECIALIST, SR/EXP/PRN	142,248.80	12,285.71	-	3,338.00	4,392.18	
		CUSTOMER CARE AND CRE ANALYST/SPECIALIST, SK/EXP/PKN CUSTOMER CARE AND CRE SR. PROGRAM/PROJECT MGR/MGR/SUPERVISOR	152,237.48	12,232.30	-	3,338.00 8,225.71	4,392.18 3,411.54	
		STRATEGY & POLICY DIRECTOR/SR. DIRECTOR/CHIEF	168,955.89	47,643.63	3,470.63	6,856.80	428.64	
		POWER GENERATION SR. MGR/MANAGER/SUPERVISOR	138,776.64	14,377.36	3,470.03	10,158.31	575.81	
		GAS OPERATIONS SR. MGR/MANAGER/SUPERVISOR	126,743.02	13,950.19		13,802.40	52.63	
		ELECTRIC OPERATIONS CREW FOREMAN/LEADER	98,057.21		_	152,110.48	673.27	
		GENERAL COUNSEL SENIOR COUNSEL	196,516.39	65,245.32	12,782.87	1,000.00	-	
		ELECTRIC OPERATIONS SR. MGR/MANAGER/SUPERVISOR	175,230.04	18,166.83	-	400.00	604.75	
		GENERATION ANALYST/SPECIALIST, SR/EXP/PRN	165,465.31	14,221.31	-	52,999.32	3,727.68	
		ELECTRIC OPERATIONS OPERATOR/DISPATCHER/OPERATOR/SR/EXP/PRN	86,262.68		-	6,293.64	128.18	
		POWER GENERATION ANALYST/SPECIALIST, SR/EXP/PRN	141,464.00	12,246.59	-	7,734.40	5,135.63	
		IT ASSISTANT/ANALYST/SPECIALIST/SR/EXP/PRN	142,457.48	12,167.32	-	2,426.47	908.15	
		ELECTRIC OPERATIONS CREW FOREMAN/LEADER	129,022.40		-	100,174.70	-	
		ELECTRIC OPERATIONS ANALYST/SPECIALIST, SR/EXP/PRN	173,523.34	22,568.85	-	7,125.83	1,476.75	
		ELECTRIC OPERATIONS ANALYST/SPECIALIST, SR/EXP/PRN	135,632.35	11,616.22	-	600.00	1,698.01	
		ELECTRIC OPERATIONS SR. MGR/MANAGER/SUPERVISOR	37,282.62		-	-	2,153.93	
		ELECTRIC OPERATIONS COORDINATOR/SR/EXP/PRN	141,693.24	14 501 75	-	116,686.75	100.10	
		FINANCE AND RISK ASSISTANT/ANALYST/SPECIALIST, SR/EXP/PRN IT ASSISTANT/ANALYST/SPECIALIST/SR/EXP/PRN	107,482.52 135,932.97	14,591.75 11,691.56	-	2,300.00	183.40 470.95	
		II ASSISTANT/ANALYST/SPECIALIST/SR/EXP/PRN SHARED SERVICES ANALYST/SPECIALIST, SR/EXP/PRN	135,932.97	11,201.66	-	14,512.60	470.95 16,589.49	
		SHARED SERVICES ANALYS I/SPECIALIS I, SR/EAP/PRN ELECTRIC OPERATIONS LINEMAN/TROUBLEMAN	129,798.00	11,201.66	- -	172,070.13	16,589.49	
		GAS OPERATIONS ANALYST/SPECIALIST, SR/EXP/PRN	131,127.60	13,501.73		2,996.22	45.00	
		GENERATION ANALYST/SPECIALIST, SR/EXP/PRN	146,814.84	12,683.40	-	2,7,0.22	121.05	
		GAS OPERATIONS/FINANCE AND RISK ENGINEER/SR/EXP/PRN	128,672.21	10,908.39	_	8,044.97	5,973.10	
		GAS OPERATIONS ENGINEER/ASSOC/SR/EXP/PRN	131,877.44	-	-	65,011.68	-	
		GENERATION PROGRAM/PROJECT MGR/SR/EXP/PRN	141,698.13	12,239.92	-	54,887.56	-	
		GENERATION ANALYST/SPECIALIST, SR/EXP/PRN	138,600.00	11,972.46	-	4,417.98		
		FINANCE AND RISK ASSISTANT/ANALYST/SPECIALIST, SR/EXP/PRN	136,134.30	11,840.77	-	666.78	•	
		IT ASSISTANT/ANALYST/SPECIALIST/SR/EXP/PRN	141,201.96	12,190.52	-	-	644.26	
		GAS OPERATIONS SR. MGR/MANAGER/SUPERVISOR	44,761.16	16,447.32	1,481.94	38,306.10	725.92	
		ELECTRIC OPERATIONS PROGRAM/PROJECT MGR/SR/EXP/PRN	141,336.00	12,198.14	-	300.00	821.68	
		GENERATION SR. MGR/MANAGER/SUPERVISOR	79,483.55	7,545.65	-	49,040.22	•	
		SAFETY, HEALTH, ECAP & DOT SR. MGR/MANAGER/SUPERVISOR	208,971.96	27,280.18	749.16	5,031.96	814.99	
		ELECTRIC OPERATIONS JOURNEYMAN/TECHNICIAN/SR/EXP/PRN	133,293.59	-	-	46,981.90	1,204.08	
		ELECTRIC OPERATIONS ANALYST/SPECIALIST, SR/EXP/PRN	168,792.00	14,605.78	-	12,934.80	2,891.79	
		ELECTRIC OPERATIONS ENGINEER/ASSOC/SR/EXP/PRN	127,936.88	12 114 72	-	56,061.64	89.88	
		STRATEGY & POLICY ASST/TRADER/POLICY ANALYST/SPECIALIST, SR/EXP/PRN GENIER ATION SP. MGR/MANAGER/SUIDERVISOR	140,004.00	12,114.73	-	26.245.20	- 1014	
		GENERATION SR. MGR/MANAGER/SUPER VISOR CUSTOMER CARE AND CRE SR. PROGRAM/PROJECT MGR/MGR/SUPER VISOR	69,047.62 140,581.00	4,367.77 12,169.53	-	36,345.20 671.62	15.14 6,235.69	
		ELECTRIC OPERATIONS ANALYST/SPECIALIST, SR/EXP/PRN	132,045.61	11,543.77	-	1,823.90	3,951.60	
		ALSO THE O'LEGATIONS MAD 151/51 DETAILS 1, SR/EAF/FRIN	132,043.01	11,3+3.//	•	1,023.90	5,931.00	

E II	NITIALS	OCCUPATION	BASE COMPENSATION PAYMENTS (1)	INCENTIVE PAYMENTS (2)	LONG TERM INCENTIVE PROGRAM PAYMENTS (3)	OTHER PAYMENTS (4)	EXPENSE REIMBURSEMENTS (5)	NOTES
		GAS OPERATIONS DIRECTOR/SR. DIRECTOR/CHIEF	208,903.96	77,325.62	15,406.74	17,800.00	47,286.4	4
		GAS OPERATIONS ENGINEER/ASSOC/SR/EXP/PRN	126,339.71		-	121,298.98	-	
		ELECTRIC OPERATIONS LINEMAN/TROUBLEMAN	92,269.74	-	-	119,996.53	1,105.1	3
		ELECTRIC OPERATIONS CREW FOREMAN/LEADER	141,517.19		-	120,272.61	580.8	
		CUSTOMER CARE AND CRE ANALYST/SPECIALIST, SR/EXP/PRN	122,773.86	10,492.99	-	4,473.70	3,580.0	17
		ELECTRIC OPERATIONS OPERATOR/DISPATCHER/OPERATOR/SR/EXP/PRN	94,530.55		-	88,387.48	615.6	i3
		ELECTRIC OPERATIONS LINEMAN/TROUBLEMAN	126,774.25	-	-	101,317.70	-	
		ELECTRIC OPERATIONS LINEMAN/TROUBLEMAN	123,905.16	-	-	93,135.42	-	
		GENERATION ANALYST/SPECIALIST, SR/EXP/PRN	144,627.66	12,497.78	-	10,832.47	-	
		ELECTRIC OPERATIONS ANALYST/SPECIALIST, SR/EXP/PRN	128,099.59	13,834.23	-	30,771.90	10,960.6	
		ELECTRIC OPERATIONS LINEMAN/TROUBLEMAN	131,972.42	-	-	168,016.84	15.00	10
		ELECTRIC OPERATIONS LEAD TECHNICIAN/OPERATOR	144,790.02		-	86,974.52	-	
		ELECTRIC OPERATIONS SR. MGR/MANAGER/SUPERVISOR	128,820.96	13,376.46	-	40,611.65	15,506.6	
		GAS OPERATIONS ANALYST/SPECIALIST, SR/EXP/PRN	177,216.00	15,334.72	-	12,606.27	3,219.2	4
		ELECTRIC OPERATIONS LINEMAN/TROUBLEMAN	123,194.78	-	-	62,864.99	-	
		ELECTRIC OPERATIONS ESTIMATOR/SR/EXP/PRN	113,317.98		-	49,612.77	-	
		GENERATION INSTRUCTOR/SR/EXP/PRN	153,750.00	13,282.56	-	27,917.20	-	
		ELECTRIC OPERATIONS ENGINEER/ASSOC/SR/EXP/PRN	131,386.90		-	72,236.35	123.9	
		GAS OPERATIONS SR. MGR/MANAGER/SUPERVISOR	158,157.32	16,092.05	-	•	334.4	5
		GENERATION INSTRUCTOR/TRAINER/TECHNICIAN/SR/EXP/PRN	129,536.54		-	83,763.05		
		ELECTRIC OPERATIONS LINEMAN/TROUBLEMAN	136,669.68	-	-	157,284.36	-	
		ELECTRIC OPERATIONS LINEMAN/TROUBLEMAN	64,428.57	-	-	88,194.47	-	
		SHARED SERVICES ANALYST/SPECIALIST, SR/EXP/PRN	139,428.00	12,668.12	-	8,019.87	1,467.8	66
		POWER GENERATION TECHNICIAN/SR/EXP/PRN	126,001.43		-	31,539.07	40.6	0
		ELECTRIC OPERATIONS LINEMAN/TROUBLEMAN	117,774.74	-	-	175,767.79	-	
		GENERATION DIRECTOR/SR. DIRECTOR/CHIEF	218,000.04	78,639.60	5,442.63	16,640.34	10,789.0	
		ELECTRIC OPERATIONS ANALYST/SPECIALIST, SR/EXP/PRN	189,749.30	24,584.93	-	1,550.00	8,349.0	0
		ELECTRIC OPERATIONS ANALYST/SPECIALIST, SR/EXP/PRN	135,826.96	11,738.86	-	-	-	
		ELECTRIC OPERATIONS ANALYST/SPECIALIST, SR/EXP/PRN	131,753.04	13,300.87	-	1,500.00	3,133.4	
		ELECTRIC OPERATIONS SR. MGR/MANAGER/SUPERVISOR	137,697.64	14,267.43	-	16,694.75	9,461.6	i4
		GENERATION CONTROL TECHNICIAN	12,990.60		-	19,324.87	-	
		GAS OPERATIONS SR. MGR/MANAGER/SUPERVISOR	165,894.94	18,359.40	-	1,250.00	7,808.5	
		ELECTRIC OPERATIONS PROGRAM/PROJECT MGR/SR/EXP/PRN	150,804.00	13,049.27	-	2,607.69	3,603.1-	
		CUSTOMER CARE AND CRE ANALYST/SPECIALIST, SR/EXP/PRN	181,902.78	23,144.57	537.30	3,950.00	2,583.0	
		IT ASSISTANT/ANALYST/SPECIALIST/SR/EXP/PRN	163,620.80	21,202.93	-	1,500.00	5,718.50	0
		POWER GENERATION SR. MGR/MANAGER/SUPERVISOR	143,819.20	14,899.77	-	2,031.42	5,055.8	15
		GAS OPERATIONS ANALYST/SPECIALIST, SR/EXP/PRN	151,606.40	14,063.40	-	150.00	-	
		GAS OPERATIONS ANALYST/SPECIALIST, SR/EXP/PRN	162,617.14	14,063.71	-	5,039.45	-	
		ELECTRIC OPERATIONS LINEMAN/TROUBLEMAN	117,779.79	-	-	117,091.98	435.0	10
		ELECTRIC OPERATIONS LINEMAN/TROUBLEMAN	87,516.17		-	196,997.15	26.6	
		CUSTOMER CARE AND CRE SR. PROGRAM/PROJECT MGR/MGR/SUPERVISOR	146,575.04	18,994.05	-	8,330.00	6,789.0	
		ELECTRIC OPERATIONS ANALYST/SPECIALIST, SR/EXP/PRN	73,840.00	5,848.13	-	2,418.83	180.9	
		SHARED SERVICES SPECIALIS/SR/EXP/PRN	57,810.00	4,578.55	-	50,479.12	6,029.4	8
		IT SR. MGR/MANAGER/SUPERVISOR	175,480.16	22,716.05	-	6,000.00	11,006.2	.7
		STRATEGY & POLICY ASST./TRADER/POLICY ANALYST/SPECIALIST, SR/EXP/PRN	32,786.66	4,192.97	-	4,907.63	-	
		GAS OPERATIONS SR. MGR/MANAGER/SUPERVISOR	138,105.84	14,340.57	-	39,708.86	-	
		GAS OPERATIONS SR. MGR/MANAGER/SUPERVISOR	169,466.64	21,948.94	-	15,500.00	-	
		ELECTRIC OPERATIONS SR. MGR/MANAGER/SUPERVISOR	155,246.00	16,089.91	-	2,000.00	11,922.4	
		HUMAN RESOURCES ANALYST/SPECIALIST, SR/EXP/PRN	139,226.46	12,018.41	-	500.00	124.9	17
		GENERATION LEAD/FOREMAN	128,071.12	-	-	70,188.09	-	
		GENERATION ANALYST/SPECIALIST, SR/EXP/PRN	161,563.32	15,054.14	-	45,030.45	3,824.2	
		GAS OPERATIONS ANALYST/SPECIALIST, SR/EXP/PRN	93,937.50	6,944.14	-	-	3,637.2	4
		IT SR. MGR/MANAGER/SUPERVISOR	157,191.02	20,364.35	-	-	-	
		HUMAN RESOURCES ANALYST/SPECIALIST, SR/EXP/PRN	56,137.31	4,476.08	-	9,075.64	180.0	
		CUSTOMER CARE AND CRE SR. MGR./MGR/SUPV/DIR/SR. DIR/CHIEF	204,614.91	63,213.63	5,799.78	-	880.5	4
		GENERATION WRITER/SR/EXP/PRN	147,042.64	15,428.26	-	2,854.05	-	
		HUMAN RESOURCES SR. MGR/MANAGER/SUPERVISOR	160,622.95	15,178.20	-	28,581.26	4,198.6	7
		FINANCE AND RISK SR. MGR/MANAGER/SUPERVISOR	131,172.30	12,789.27	-	4,750.00	-	
		ELECTRIC OPERATIONS ANALYST/SPECIALIST, SR/EXP/PRN	124,250.00	10,722.85	-	107.40	2,084.4	8
		ELECTRIC OPERATIONS SR. MGR/MANAGER/SUPERVISOR	137,347.26	20,373.99	-	739.20	7,948.7	
		ELECTRIC OPERATIONS ANALYST/SPECIALIST, SR/EXP/PRN	146,189.26	-	-	80,757.15	2,670.1	6
		ELECTRIC OPERATIONS CREW FOREMAN/LEADER	125,179.04	-	-	124,645.73		
		ELECTRIC OPERATIONS OPERATOR/DISPATCHER/OPERATOR/SR/EXP/PRN	130,620.27			84,472.90		

NAME	INITIALS	OCCUPATION	BASE COMPENSATION PAYMENTS (1)	INCENTIVE PAYMENTS (2)	LONG TERM INCENTIVE PROGRAM PAYMENTS (3)	OTHER PAYMENTS (4)	EXPENSE REIMBURSEMENTS (5)	NOTES
		GENERATION ANALYST/SPECIALIST, SR/EXP/PRN	157,125.30	13,572.35	-	20,804.06	-	
		SHARED SERVICES PLANNER/SR/EXP/PRN	146,172.00	12,648.46	-	1,735.13	1,664.9	3
		ELECTRIC OPERATIONS OPERATOR/DISPATCHER/OPERATOR/SR/EXP/PRN	99,930.67	-	-	273,059.86	88.5	5
		SHARED SERVICES LAND AGENT/CONSULTANT/SENIOR/EXPERT/PRINCIPAL	121,628.48		-	2,355.80	247.4	9
		FINANCE AND RISK SR. MGR/MANAGER/SUPERVISOR	141,001.79	18,085.34	-	5,325.00	55.79	D
		ELECTRIC OPERATIONS LINEMAN/TROUBLEMAN	132,313.34	-	-	98,040.48		
		GENERATION ANALYST/SPECIALIST, SR/EXP/PRN	181,258.00	15,673.69	-	60,273.61	-	
		HUMAN RESOURCES ANALYST/SPECIALIST, SR/EXP/PRN	138,811.54	17,993.27	-	1,500.00		
		IT ASSISTANT/ANALYST/SPECIALIST/SR/EXP/PRN	148,936.54	12,853.29	-	1,500.00	540.0	0
		ELECTRIC OPERATIONS ENGINEER/ASSOC/SR/EXP/PRN	130,360.71		-	47,732.62		
		ELECTRIC OPERATIONS CREW FOREMAN/LEADER	132,335.36		-	130,557.61	216.0	
		ELECTRIC OPERATIONS PROGRAM/PROJECT MGR/SR/EXP/PRN	114,530.87		-	57,026.48	2,223.1	
		CUSTOMER CARE AND CRE ANALYST/SPECIALIST, SR/EXP/PRN	142,635.80	12,325.66	-	70.024.22	394.0	
		ELECTRIC OPERATIONS SR. MGR/MANAGER/SUPERVISOR	128,211.84	14,913.07	-	70,824.32	8,022.10	
		ELECTRIC OPERATIONS SR. MGR/MANAGER/SUPERVISOR HUMAN RESOURCES SR. MGR/MANAGER/SUPERVISOR	140,494.64 104,164.78	14,568.76 14,112.58	-	79,744.66 11,093.13	1,067.0	
		ELECTRIC OPERATIONS SR. MGR/MANAGER/SUPERVISOR	169,059.96	21,943.47	-	79,240.41	514.4	
		ELECTRIC OPERATIONS SR. MGR/MANAGER/SUPERVISOR HUMAN RESOURCES SR. MGR/MANAGER/SUPERVISOR			-		18,903.0	U
		STRATEGY & POLICY ASST./TRADER/POLICY ANALYST/SPECIALIST, SR/EXP/PRN	139,970.69	14,444.02	-	13,549.76 5,725.00	-	
		ELECTRIC OPERATIONS SR. MGR/MANAGER/SUPERVISOR	175,041.84 16,668.66	22,676.95	-	5,960.32	1,190.7	
		SUPPLY CHAIN/MATERIALS SR. MGR/MANAGER/SUPERVISOR	139,100.27	19,057.27	3,453.57	28,630.00	11,291.2	
		T SR. MGR/MANAGER/SUPERVISOR	139,100.27	13,341.45	3,433.37	600.00	5,710.3	
		ELECTRIC OPERATIONS SR. MGR/MANAGER/SUPERVISOR	133,620.15	12,375.05	-	1,300.00	8,079.3	
		FINANCE AND RISK ASSISTANT/ANALYST/SPECIALIST, SR/EXP/PRN	87,555.48	20,967.41	1,107.36	9,515.91	6,079.3	
		ELECTRIC OPERATIONS SR. MGR/MANAGER/SUPERVISOR	144,175.39	8,307.00	1,107.30	33,938.48	5,876.8	6
		SHARED SERVICES SPECIALIS/SR/EXP/PRN	131,738.00	11,369.05	_	8,676.36	17,145.1	
		GAS/ELECTRIC OPERATIONS SPECIALIST/SR/EXP/PRN	121,800.24	11,505.05		48,788.18	173.9	
		ELECTRIC OPERATIONS CREW FOREMAN/LEADER	145,304.17		_	139,079.05	-	•
		POWER GENERATION TECHNICIAN/SR/EXP/PRN	124,210.33		_	15,990.68	991.8	3
		GAS OPERATIONS LEADER/FOREMAN	78,295.30		-	79,119.15		
		SHARED SERVICES ANALYST/SPECIALIST, SR/EXP/PRN	139,428.00	12,064.89	_	6,094.31	2,050.6	7
		CUSTOMER CARE AND CRE ANALYST/SPECIALIST, SR/EXP/PRN	190,598.96	24,705.50	5,050.62	4,228.69	16,732.3	
		GENERATION CONTROL TECHNICIAN	27,837.00		_	38,016.94		
		ELECTRIC OPERATIONS LINEMAN/TROUBLEMAN	117,402.55		_	117,907.32	107.8	8
		GAS OPERATIONS ANALYST/SPECIALIST, SR/EXP/PRN	170,725.38	14,684.39			-	
		CUSTOMER CARE AND CRE ANALYST/SPECIALIST, SR/EXP/PRN	129,434.18	12,598.21		858.88	516.90	0
		ELECTRIC OPERATIONS SR. MGR/MANAGER/SUPERVISOR	148,956.26	8,535.44	-	75,887.95	9,626.6	7
		ELECTRIC OPERATIONS LINEMAN/TROUBLEMAN	120,162.52		-	139,107.70	989.5	1
		ELECTRIC OPERATIONS ANALYST/SPECIALIST, SR/EXP/PRN	168,792.00	14,605.78	-	3,760.32	1,605.4	3
		GAS OPERATIONS LEADER/FOREMAN	116,971.21		-	1,411.65	-	
		ELECTRIC OPERATIONS SR. MGR/MANAGER/SUPERVISOR	143,060.54	14,846.86	-	18,466.32	34,819.9	4
		ELECTRIC OPERATIONS LINEMAN/TROUBLEMAN	129,139.11	-	-	82,574.91	-	
		ELECTRIC OPERATIONS SR. MGR/MANAGER/SUPERVISOR	138,408.80	14,348.65	-	37,104.19	13,632.2	7
		ELECTRIC OPERATIONS JOURNEYMAN/TECHNICIAN/SR/EXP/PRN	133,796.80	-	-	190,969.03		
		ELECTRIC OPERATIONS OPERATOR/DISPATCHER/OPERATOR/SR/EXP/PRN	132,443.68	-	-	109,519.45		
		GAS OPERATIONS ANALYST/SPECIALIST, SR/EXP/PRN	172,658.74	22,122.64	-	1,000.00	-	
		HUMAN RESOURCES ANALYST/SPECIALIST, SR/EXP/PRN	177,661.16	23,019.94	-	3,600.00	269.0	
		SHARED SERVICES ANALYST/SPECIALIST, SR/EXP/PRN	139,428.00	12,064.89	-	15,149.21	8,434.9	6
		STRATEGY & POLICY ASST./TRADER/POLICY ANALYST/SPECIALIST, SR/EXP/PRN	2,488.83	-	-	13,439.94	-	
		T ASSISTANT/ANALYST/SPECIALIST/SR/EXP/PRN	159,820.54	14,131.42	-	3,157.44	368.9	
		HUMAN RESOURCES ANALYST/SPECIALIST, SR/EXP/PRN	146,667.50	19,003.53	-	100.00	390.6	
		ELECTRIC OPERATIONS PROGRAM/PROJECT MGR/SR/EXP/PRN	146,016.57	13,674.12	-	27,833.49	3,436.1	8
		GAS OPERATIONS LEADER/FOREMAN	126,850.30	•	-	86,978.59	-	
		ELECTRIC OPERATIONS CREW FOREMAN/LEADER	121,520.89	15 500 20	-	211,975.56	1 22 5 2	
		ELECTRIC OPERATIONS SR. MGR/MANAGER/SUPERVISOR ELECTRIC OPERATIONS SR. MGR/MANAGER/SUPERVISOR	151,341.64	15,689.38	-	127.011.29	1,326.3	
			134,787.13	23,414.53	-	137,011.38	7,968.9	+
		ELECTRIC OPERATIONS LINEMAN/TROUBLEMAN	123,738.76	-	-	90,515.42	•	
		ELECTRIC OPERATIONS CREW FOREMAN/LEADER	25,282.23	15 220 15	-	3,048.53	20000	
		GAS OPERATIONS SR. MGR/MANAGER/SUPERVISOR	147,944.50	15,329.15	-	25,500.26	2,933.9	
		IT SR. MGR/MANAGER/SUPERVISOR STRATEGY & POLICY ASST/TRADER/POLICY ANALYST/SPECIALIST, SR/EXP/PRN	154,677.96	16,810.89	-	6,413.73	4,082.0	
		STRATEGY & POLICY ASST/TRADER/POLICY ANALYST/SPECIALIST, SR/EXP/PRN SHARED SERVICES SR. MGR/MANAGER/SUPERVISOR	170,430.00 151,228.80	22,079.49 18,487.81	-	553.88 3,458.27	231.90 5,008.4	
					-		2,849.0	
		SUPPLY CHAIN/MATERIALS SR. MGR/MANAGER/SUPERVISOR	137,326.04	17,786.15	-	8,980.00	2,849.0	4

Г NAME	INITIALS	OCCUPATION	BASE COMPENSATION PAYMENTS (1)	INCENTIVE PAYMENTS (2)	LONG TERM INCENTIVE PROGRAM PAYMENTS (3)	OTHER PAYMENTS (4)	EXPENSE REIMBURSEMENTS (5)	NOTES
		ELECTRIC OPERATIONS PROGRAM/PROJECT MGR/SR/EXP/PRN	119,538.43		-	57,209.23	987.58	
		GAS OPERATIONS ANALYST/SPECIALIST, SR/EXP/PRN	66,058.34	5,189.36	-	16,047.20	2,504.59	
		GAS OPERATIONS LEADER/FOREMAN	57,841.45	-	-	45,084.67		
		SHARED SERVICES ANALYST/SPECIALIST, SR/EXP/PRN	129,996.00	11,248.73	-	1,268.67	514.39	
		GAS OPERATIONS ANALYST/SPECIALIST, SR/EXP/PRN	161,300.23	21,797.85	-	7,000.00	89,563.18	
		ELECTRIC OPERATIONS ESTIMATOR/SR/EXP/PRN	127,519.25	-	-	47,545.33	-	
		FINANCE AND RISK ASSISTANT/ANALYST/SPECIALIST, SR/EXP/PRN	125,160.70	10,809.85	-	200.00	-	
		ELECTRIC OPERATIONS SR. MGR/MANAGER/SUPERVISOR	144,599.66	14,990.46	-	68,508.27	739.73	
		GAS OPERATIONS/FINANCE AND RISK ENGINEER/SR/EXP/PRN ELECTRIC OPERATIONS OPERATOR/DISPATCHER/OPERATOR/SR/EXP/PRN	111,662.39 118,441.74	9,542.46	-	194.00 159,786.09	3,050.52 663.35	
		GAS OPERATIONS ANALYST/SPECIALIST, SR/EXP/PRN	129,996.00	11,623.68	-	3,249.90	672.34	
		ELECTRIC OPERATIONS SR. MGR/MANAGER/SUPERVISOR	155,074.04	16,072.09	-	42,378.59	1,529.79	
		STRATEGY & POLICY SR. MGR/MANAGER/SUPERVISOR	160,833.52	22,895.12	5,083.38	17,973.42	1,323.17	
		ELECTRIC OPERATIONS ESTIMATOR/SR/EXP/PRN	115,152.47	22,073.12	5,005.50	10,115.30	103.82	
		ELECTRIC OPERATIONS ANALYST/SPECIALIST, SR/EXP/PRN	172,974.90	14,943.39	_	8,572.99	12,859.88	
		ELECTRIC OPERATIONS COORDINATOR/SR/EXP/PRN	131,482.24	- 1,7 (3.3.7	-	12,572.11	12,055.00	
		ELECTRIC OPERATIONS LINEMAN/TROUBLEMAN	128,006.35	-	-	95,081.37	-	
		ELECTRIC OPERATIONS ENGINEER/ASSOC/SR/EXP/PRN	132,906.89		-	60,803.46	1,732.96	
		ELECTRIC OPERATIONS LINEMAN/TROUBLEMAN	97,312.19		-	190,218.70	-,	
		ELECTRIC OPERATIONS LINEMAN/TROUBLEMAN	117,133.27		-	116,433.03		
		ELECTRIC OPERATIONS SR. MGR/MANAGER/SUPERVISOR	36,691.51	9,957.93		26,174.21		
		GAS OPERATIONS SR. MGR/MANAGER/SUPERVISOR	167,743.86	17,259.34	-	6,528.38	4,111.82	
		HUMAN RESOURCES ANALYST/SPECIALIST, SR/EXP/PRN	131,800.07	12,638.35	-	16,830.99	-	
		ELECTRIC OPERATIONS ANALYST/SPECIALIST, SR/EXP/PRN	143,413.83	14,526.37	-	13,565.97	1,092.11	
		GENERAL COUNSEL DIRECTOR/SR. DIRECTOR/CHIEF	217,476.34	78,510.21	23,314.14	2,500.00	2,125.47	
		ELECTRIC OPERATIONS ANALYST/SPECIALIST, SR/EXP/PRN	75,963.25	8,976.88	-	674.92	1,860.05	
		GENERATION TECHNICIAN/OPERATOR	26,476.08		-	35,593.13	-	
		GAS OPERATIONS ANALYST/SPECIALIST, SR/EXP/PRN	151,065.26	13,052.69	-	2,388.24	5,273.53	
		ELECTRIC OPERATIONS CREW FOREMAN/LEADER	123,054.95	-	-	75,059.55	46.00	
		ELECTRIC OPERATIONS LINEMAN/TROUBLEMAN	102,733.81		-	141,050.64	-	
		ELECTRIC OPERATIONS LINEMAN/TROUBLEMAN	109,343.20		-	130,110.04	-	
		GAS OPERATIONS SR. MGR/MANAGER/SUPERVISOR	150,318.00	16,233.00	-	38,116.64	-	
		GENERATION COORDINATOR/ASSISTANT/ANALYST/AUDITOR/SR/EXP/PRN	142,440.00	12,325.51	-	26,361.85	-	
		ELECTRIC OPERATIONS ANALYST/SPECIALIST, SR/EXP/PRN	141,370.70	12,177.33	-	17,479.54	25,750.64	
		ELECTRIC OPERATIONS ESTIMATOR/SR/EXP/PRN	107,614.56		-	43,314.52		
		GENERATION ENGINEER/SR/EXP/PRN	141,932.00	12,404.40	-	45,258.16	1,358.75	
		GENERATION ANALYST/SPECIALIST, SR/EXP/PRN	163,006.83	-	-	27,942.94	-	
		IT ASSISTANT/ANALYST/SPECIALIST/SR/EXP/PRN	155,977.16	13,474.95	22 724 00	1,000.00	676.54	
		ELECTRIC OPERATIONS DIRECTOR/SR. DIRECTOR/CHIEF SUPPLY CHAIN/MATERIALS ANALYST/SPECIALIST, SR/EXP/PRN	74,351.80 37,253.00	31,994.79 4,257.45	23,736.88	75,060.05 5,755.55	25,987.72 43.50	
				,	-		43.50	
		GENERATION SR. MGR/MANAGER/SUPERVISOR ELECTRIC OPERATIONS CREW FOREMAN/LEADER	34,322.25 129,279.85	5,238.16	-	15,875.64 84,633.24		
		GAS OPERATIONS ANALYST/SPECIALIST, SR/EXP/PRN	129,279.85	15,334.72	-	84,633.24 14,073.91	834.12	
		GAS OPERATIONS ANALYSI/SPECIALIST, SK/EAP/PRN ELECTRIC OPERATIONS LINEMAN/TROUBLEMAN	177,954.40	15,334.72	-	61,055.12	834.12 102.98	
		GAS OPERATIONS LEADER/FOREMAN	126,816.16		-	20,363.55	102.98	
		GAS OPERATIONS SR. MGR/MANAGER/SUPERVISOR	127,333.18	13,115.15		37,718.62	1,976.62	
		ELECTRIC OPERATIONS ANALYST/SPECIALIST, SR/EXP/PRN	116,859.76	9,790.69	_	706.24	10,063.70	
		GAS OPERATIONS SR. MGR/MANAGER/SUPERVISOR	133,598.34	13,849.97	_	1,800.00	10,005.70	
		GENERATION PROCEDUE WRITER/PLANNER/SR/EXP/PRN	136,500.37		-	1,761.81	24.00	
		GAS OPERATIONS SR. MGR/MANAGER/SUPERVISOR	128,214.66	13,640.72	-	24,875.70	236.91	
		GAS OPERATIONS SR. MGR/MANAGER/SUPERVISOR	153,969.71	19,535.68	_	1,000.00	420.81	
		SHARED SERVICES PLANNER/SR/EXP/PRN	146,172.00	12,648.46	-	8,098.02	8,522.77	
		GAS OPERATIONS ANALYST/SPECIALIST, SR/EXP/PRN	125,257.27	14,446.42	-	43,399.20	42,713.93	
		GENERATION ANALYST/SPECIALIST, SR/EXP/PRN	152,637.51	13,172.70	-	55,806.86	2,523.61	
		GAS OPERATIONS ANALYST/SPECIALIST, SR/EXP/PRN	144,797.26	12,505.81	-	2,350.00	11,348.11	
		STRATEGY & POLICY ASST./TRADER/POLICY ANALYST/SPECIALIST, SR/EXP/PRN	-	-		-		
		FINANCE AND RISK ASSISTANT/ANALYST/SPECIALIST, SR/EXP/PRN	168,045.30	21,776.30	-	3,150.00	925.69	
		ELECTRIC OPERATIONS LINEMAN/TROUBLEMAN	121,675.61	-	-	88,060.39		
		ELECTRIC OPERATIONS ENGINEER/ASSOC/SR/EXP/PRN	134,907.88	-	-	93,371.38	77.50	
		GAS OPERATIONS ANALYST/SPECIALIST, SR/EXP/PRN	14,066.00	-	-	24,068.70	-	
		SAFETY, HEALTH, ECAP & DOT SR. MGR/MANAGER/SUPERVISOR	130,717.94	15,335.63	-	1,500.00	421.51	
		ELECTRIC OPERATIONS SR. MGR/MANAGER/SUPERVISOR	149,552.20	15,523.00	-	63,609.76	500.45	
		STRATEGY & POLICY ASST./TRADER/POLICY ANALYST/SPECIALIST, SR/EXP/PRN	133,011.14	17,231.81	-	8.88	95.52	

E	INITIALS	OCCUPATION	BASE COMPENSATION PAYMENTS (1)	INCENTIVE PAYMENTS (2)	LONG TERM INCENTIVE PROGRAM PAYMENTS (3)	OTHER PAYMENTS (4)	EXPENSE REIMBURSEMENTS (5)	NOTES
		ELECTRIC OPERATIONS COORDINATOR/SR/EXP/PRN	128,904.08		-	20,810.35	1,655.6	54
		GENERATION ANALYST/SPECIALIST, SR/EXP/PRN	160,776.00	13,912.15	-	26,774.17		
		ELECTRIC OPERATIONS ESTIMATOR/SR/EXP/PRN	114,304.54		-	53,925.38	2,517.6	57
		GENERATION ANALYST/SPECIALIST, SR/EXP/PRN	47,632.20	-	-	39,165.36	-	
		ELECTRIC OPERATIONS OPERATOR/DISPATCHER/OPERATOR/SR/EXP/PRN	120,425.84		-	80,364.91		
		ELECTRIC OPERATIONS SR. MGR/MANAGER/SUPERVISOR	163,587.36	16,963.38	-	97,795.33	406.9	91
		ELECTRIC OPERATIONS LINEMAN/TROUBLEMAN	133,197.80	-	-	106,919.67	-	
		STRATEGY & POLICY ASST./TRADER/POLICY ANALYST/SPECIALIST, SR/EXP/PRN	160,717.46	20,325.22	1,808.91	1,583.88	537.8	
		ELECTRIC OPERATIONS SR. MGR/MANAGER/SUPERVISOR	162,067.70	17,086.19		15,919.58	87.9	
		SAFETY, HEALTH, ECAP & DOT ASSISTANT/ANALYST/SPECIALIST, SR/EXP/PRN	162,890.88	20,770.56	5,832.54	7,192.74	8,103.1	16
		STRATEGY & POLICY ASST./TRADER/POLICY ANALYST/SPECIALIST, SR/EXP/PRN	17,162.38	13.544.97	-	5,452.38		
		ELECTRIC OPERATIONS ANALYST/SPECIALIST, SR/EXP/PRN GAS OPERATIONS CREW FOREMAN/LEADER	160,299.53 114,868.74	13,344.97	-	12,769.30	7,355.0)4
		GAS OPERA HONS CREW FOREMAN/LEADER ELECTRIC OPERATIONS LINEMAN/TROUBLEMAN	114,868.74		-	45,823.63 113,193.07	-	
		GAS OPERATIONS ANALYST/SPECIALIST, SR/EXP/PRN	125,153.90	10,843.97	-	1,750.00	3,844.0	22
		ELECTRIC OPERATIONS ANALYST/SPECIALIST, SR/EXP/PRN	177,656.40	16,065.36	-	10,082.52	4,893.3	
		GENERATION SR. MGR/MANAGER/SUPERVISOR	158,073.80		-	45,439.63	4,893.3.	52
				16,391.66	-		-	
		GENERATION SR. MGR/MANAGER/SUPER VISOR GAS OPERATIONS ANALYST/SPECIALIST, SR/EXP/PRN	155,083.26 117,416.25	16,071.34 11,970.64	-	64,028.75	969.3	80
		GAS OPERATIONS ANALYST/SPECIALIST, SR/EXP/PRN ELECTRIC OPERATIONS LINEMAN/TROUBLEMAN	117,416.25 120,289.57	11,9/0.64	-	139,849.34	969.3	JU
		ELECTRIC OPERATIONS LINEMAN/TROUBLEMAN ELECTRIC OPERATIONS ANALYST/SPECIALIST, SR/EXP/PRN	120,289.57 90,924.98	5,889.78	-	139,849.34 12,575.52	4,299.2	23
		ELECTRIC OPERATIONS ANALYST/SPECIALIST, SR/EXP/PRN ELECTRIC OPERATIONS ANALYST/SPECIALIST, SR/EXP/PRN	90,924.98 147,073.76	3,009.70	-	28,584.02	4,299.2	23
		GAS OPERATIONS ANALYST/SPECIALIST, SR/EXP/PRN	147,073.76 182,852.76	23,628.93	-	28,584.02		
		IT SR. MGR/MANAGER/SUPERVISOR	154,314.44	20,001.22	-	2,724.81	-	
		SHARED SERVICES SPECIALIS/SR/EXP/PRN	134,314.44	12,005.69	-	2,724.81 8.666.16	23,888.9	2/4
		POWER GENERATION OPERATOR/DISPATCHER	128,116.75	12,005.09	-	86,085.42	513.2	
		ELECTRIC OPERATIONS OPERATOR/DISPATCHER/OPERATOR/SR/EXP/PRN	75,208.08	10,500.40	-	107,224.91	275.5	
		ELECTRIC OPERATIONS OF ERATOR DISPATCHER/OPERATION/SR/EAP/FR/V	191,637.58	19,560.95	-	2,330.98	4,165.2	
		GENERATION PROGRAM/PROJECT MGR/SR/EXP/PRN	142,440.00	12,325.51		51,379.88	6,868.7	
		ELECTRIC OPERATIONS ESTIMATOR/SR/EXP/PRN	111,365.30	12,323.31	-	46,788.97	0,000.7	10
		ELECTRIC OPERATIONS ANALYST/SPECIALIST, SR/EXP/PRN	73,539.08	8,863.06		9,051.14		
		GAS OPERATIONS ANALYST/SPECIALIST, SR/EXP/PRN	150,919.54	17,868.12		2,031.14	2,354.5	56
		ELECTRIC OPERATIONS LINEMAN/TROUBLEMAN	114,161.48	17,000:12		128,354.72	2,001.0	,,,
		ELECTRIC OPERATIONS ANALYST/SPECIALIST, SR/EXP/PRN	187,812.00	16,251.62		25,877.72	9,189.3	2/1
		GENERATION PROCEDUE WRITER/PLANNER/SR/EXP/PRN	127,652.50	10,231.02		91,482.28	7,107.5	,
		IT ASSISTANT/ANALYST/SPECIALIST/SR/EXP/PRN	135,560.96	11,693.02		4,197.40	244.3	37
		SUPPLY CHAIN/MATERIALS ANALYST/SPECIALIST, SR/EXP/PRN	136,535.80	11,804.89		10,752.53	4,022.3	
		CUSTOMER CARE AND CRE ANALYST/SPECIALIST, SR/EXP/PRN	160,776.00	13,912.15	_	250.00	2,941.7	
		GAS OPERATIONS ANALYST/SPECIALIST, SR/EXP/PRN	121,805.29	10,732.23	_	33,024.58	282.6	
		ETHICS & COMPLIANCE ASSISTANT/ANALYST/SPECIALIST, SR/EXP/PRN	130,174.18	11,242.86	_	5,000.00	253.3	
		ELECTRIC OPERATIONS LINEMAN/TROUBLEMAN	127.353.43		_	119,008.35		
		ELECTRIC OPERATIONS LINEMAN/TROUBLEMAN	127,706.25		-	196,635.93		
		ELECTRIC OPERATIONS INSPECTOR/OPERATOR	120,057.27		-	65,272.08		
		ELECTRIC OPERATIONS OPERATOR/DISPATCHER/OPERATOR/SR/EXP/PRN	118,342.25		-	115,226.58	72.1:	12
		ELECTRIC OPERATIONS LINEMAN/TROUBLEMAN	120,866.55		-	142,239.95		
		ELECTRIC OPERATIONS LINEMAN/TROUBLEMAN	131,701.37		-	75,777.81	59.4	13
		CUSTOMER CARE AND CRE ANALYST/SPECIALIST, SR/EXP/PRN	149,825.62	19,029.47	-		54.3	37
		GAS OPERATIONS LEAD/INSPECTOR	130,034.74		-	91,976.92	-	
		GENERATION PROTECT TECHNICIAN	124,307.66		-	62,924.17	-	
		GAS OPERATIONS ANALYST/SPECIALIST, SR/EXP/PRN	114,994.35	9,594.86	-	3,977.52	3,558.10	16
		ELECTRIC OPERATIONS ANALYST/SPECIALIST, SR/EXP/PRN	143,111.20	-	-	54,619.71	4,745.3	31
		SHARED SERVICES SPECIALIS/SR/EXP/PRN	137,930.00	11,911.78	-	16,116.62	21,472.7	71
		SHARED SERVICES SR. MGR/MANAGER/SUPERVISOR	133,599.84	14,283.74	-	8,457.38	6,554.50	50
		GENERATION INSTRUCTOR/TRAINER/TECHNICIAN/SR/EXP/PRN	127,952.76		-	49,534.99	-	
		GENERATION TECHNICIAN/OPERATOR	28,455.60		-	28,230.17		
		ELECTRIC OPERATIONS CREW FOREMAN/LEADER	137,300.99			104,935.72	86.8	37
		GAS OPERATIONS ANALYST/SPECIALIST, SR/EXP/PRN	217,224.00	28,116.20	10,199.52	54,000.00	530.4	14
		ELECTRIC OPERATIONS ESTIMATOR/SR/EXP/PRN	106,250.75	-		33,716.55	-	
		FINANCE AND RISK DIRECTOR/SR. DIRECTOR/CHIEF	211,654.54	77,698.05	25,443.18	5,908.20	323.6	52
		SHARED SERVICES ANALYST/SPECIALIST, SR/EXP/PRN	151,333.10	19,390.19		1,100.00	2,354.9	
		ELECTRIC OPERATIONS SR. MGR/MANAGER/SUPERVISOR	89,835.23	7,401.56	-	200.00	9,236.7	
		ELECTRIC OPERATIONS SR. MGR/MANAGER/SUPERVISOR	151,687.97	17,195.96	_	74,440.42	26,844.8	

ΙE	INITIALS	OCCUPATION	BASE COMPENSATION PAYMENTS (1)	INCENTIVE PAYMENTS (2)	LONG TERM INCENTIVE PROGRAM PAYMENTS (3)	OTHER PAYMENTS (4)	EXPENSE REIMBURSEMENTS (5)	NOTES
		ELECTRIC OPERATIONS SR. MGR/MANAGER/SUPERVISOR	12,522.58	-	-	11,882.76		
		ELECTRIC OPERATIONS SR. MGR/MANAGER/SUPERVISOR	165,931.72	23,595.96	-	40,566.76	3,483.5	7
		GENERATION PROTECT TECHNICIAN	123,752.09	-	-	57,221.06		
		ELECTRIC OPERATIONS SR. MGR/MANAGER/SUPERVISOR	183,460.24	24,099.47	-	21,000.00	2,684.9	
		ELECTRIC OPERATIONS ESTIMATOR/SR/EXP/PRN	128,776.72	-	-	44,746.35	6,643.6	
		ELECTRIC OPERATIONS LINEMAN/TROUBLEMAN	125,818.87		-	142,058.52	234.2	
		SHARED SERVICES PLANNER/SR/EXP/PRN	134,007.30	11,585.20	-	1,478.30	3,204.4	
		GAS OPERATIONS LEADER/CREW/FOREMAN	130,088.88	•	-	37,727.51	347.9	
		ELECTRIC OPERATIONS LINEMAN/TROUBLEMAN IT ASSISTANT/ANALYST/SPECIALIST/SR/EXP/PRN	116,464.78	12 202 21	-	127,995.77	2,671.4	-8
		II ASSISTANT/ANALYST/SPECIALIST/SR/EXP/PRN GAS OPERATIONS SR. MGR/MANAGER/SUPERVISOR	143,404.84	12,382.31	-	-	- 200.0	
		T ASSISTANT/ANALYST/SPECIALIST/SR/EXP/PRN	144,702.02 135,130.79	14,359.47 11,826.13	-	1,518.35	6,208.8	10
		GENERATION ANALYST/SPECIALIST, SR/EXP/PRN	59,808.00	11,820.13	-	1,516.55	-	
		ELECTRIC OPERATIONS ANALYST/SPECIALIST, SR/EXP/PRN	127,808.56	•	-	5,546.29	946.3	6
		SAFETY, HEALTH, ECAP & DOT SR. MGR/MANAGER/SUPERVISOR	141,505.95	18,912.19	-	3,800.00	6,689.2	
		IT SR. MGR/MANAGER/SUPERVISOR	139,190.36	14,407.29		35,104.30	3,738.0	
		GENERAL COUNSEL SENIOR COUNSEL	211,998.04	77,711.75	14,735.06	2,588.85	3,052.6	
		ELECTRIC OPERATIONS LINEMAN/TROUBLEMAN	123,478.93	,,,,,,,,,,,,,,,,,,,,,,,,,,,,,,,,,,,,,,,	11,733.00	87,799.80	131.0	
		ELECTRIC OPERATIONS ANALYST/SPECIALIST, SR/EXP/PRN	179,078.00	15,485.17	_	4,785.58	2,707.4	
		POWER GENERATION SR. MGR/MANAGER/SUPERVISOR	156,618.70	20,299.87	_	17.99	6,412.6	
		ELECTRIC OPERATIONS ESTIMATOR/SR/EXP/PRN	107,289.71		-	1,647.46	-	
		GENERAL COUNSEL ATTORNEY	55,572.24		_	-	_	
		IT ASSISTANT/ANALYST/SPECIALIST/SR/EXP/PRN	135,252.00	11,703.54	_	195.06	149.1	2
		GENERAL COUNSEL ANALYST/SPECIALIST, SR/EXP/PRN	143,643.01	18,485.16	_	500.00	1,229.5	
		ELECTRIC OPERATIONS ANALYST/SPECIALIST, SR/EXP/PRN	130,464.46	11,152.19	_	4,452.20	16,443.4	
		IT ASSISTANT/ANALYST/SPECIALIST/SR/EXP/PRN	134,748.00	11,659.93	_	97.17		
		SHARED SERVICES PLANNER/SR/EXP/PRN	146,172.00	12,648.46	_	4,048.52		
		ELECTRIC OPERATIONS ESTIMATOR/SR/EXP/PRN	120,745.96		-	17,241.39		
		GAS OPERATIONS ANALYST/SPECIALIST, SR/EXP/PRN	153,651.52	13,120.44		1,350.16	1,501.5	4
		GAS OPERATIONS/FINANCE AND RISK ENGINEER/SR/EXP/PRN	120,325.06	10,156.64	-	1,600.00	540.0	10
		ELECTRIC OPERATIONS ANALYST/SPECIALIST, SR/EXP/PRN	168,756.00	15,459.00	-	28,950.45	2,161.1	6
		GAS OPERATIONS SR. MGR/MANAGER/SUPERVISOR	158,659.25	17,119.59	-	1,232.40	831.9	5
		GAS OPERATIONS SR. MGR/MANAGER/SUPERVISOR	135,830.76	13,904.12	-	55,202.13	30,709.3	66
		ELECTRIC OPERATIONS SR. MGR/MANAGER/SUPERVISOR	131,608.28	13,112.58	-	6,259.65	5,976.7	0
		STRATEGY & POLICY ASST./TRADER/POLICY ANALYST/SPECIALIST, SR/EXP/PRN	134,285.84	11,599.49	-	783.88	-	
		IT ASSISTANT/ANALYST/SPECIALIST/SR/EXP/PRN	158,025.42	13,648.30	-	1,000.00	26,618.3	
		SUPPLY CHAIN/MATERIALS ANALYST/SPECIALIST, SR/EXP/PRN	155,550.00	17,849.15	-	1,890.00	618.8	
		IT ASSISTANT/ANALYST/SPECIALIST/SR/EXP/PRN	150,020.20	12,960.32	-	492.52	279.7	8
		GAS OPERATIONS SR. MGR/MANAGER/SUPERVISOR	168,358.84	17,285.45	-	-	-	
		FINANCE AND RISK ASSISTANT/ANALYST/SPECIALIST, SR/EXP/PRN	133,174.94	17,119.90	-	4,228.67	3,128.3	
		ELECTRIC OPERATIONS ANALYST/SPECIALIST, SR/EXP/PRN	161,002.32	17,959.33	-	9,021.64	1,833.7	5
		IT CREW FOREMAN/LEADER/CREW/FOREMAN	128,345.15	-	-	55,939.22	-	
		IT CREW FOREMAN/LEADER/CREW/FOREMAN	126,952.20	-	-	754.50	-	
		ELECTRIC OPERATIONS CREW FOREMAN/LEADER	15,705.76		-	41,327.09	-	10
		CUSTOMER CARE AND CRE ANALYST/SPECIALIST, SR/EXP/PRN	112,129.86	9,525.06	-	13,858.43	1,886.7	
		GENERATION ENGINEER/SR/EXP/PRN IT SR. MGR/MANAGER/SUPERVISOR	142,440.00 187,399.30	12,325.51 24,667.18	4,813.20	200.00 10,151.12	3,577.8 8,311.5	
		ELECTRIC OPERATIONS LINEMAN/TROUBLEMAN	118,227.20	24,007.18	4,813.20	157,149.08	6,511.5	''
		IT ASSISTANT/ANALYST/SPECIALIST/SR/EXP/PRN	126,550.40	11,110.18	-	250.00	624.9	10
		ELECTRIC OPERATIONS ESTIMATOR/SR/EXP/PRN	104,128.32	11,110.16	-	56,612.38	024.9	0
		ELECTRIC OPERATIONS SR. MGR/MANAGER/SUPERVISOR	195,920.34	25,385.14		400.00	5,289.1	2
		SHARED SERVICES SPECIALIS/SR/EXP/PRN	137,930.00	11,911.78		9,867.87	2,953.8	
		GAS OPERATIONS ANALYST/SPECIALIST, SR/EXP/PRN	125,225.38	12,181.11	_	20,073.05	24,825.9	
		ELECTRIC OPERATIONS ESTIMATOR/SR/EXP/PRN	119,288.49		_	5,894.53	_ ,,,	
		ELECTRIC OPERATIONS ANALYST/SPECIALIST, SR/EXP/PRN	187,812.00	16,251.62	-	16,917.13	4,366.5	1
		CUSTOMER CARE AND CRE SR. PROGRAM/PROJECT MGR/MGR/SUPERVISOR	193,367.21	24,939.89	4,414.59	3,950.00	1,583.9	
		GENERATION ANALYST/SPECIALIST, SR/EXP/PRN	32,785.80	21,737.07	-	41,255.18	-	-
		CUSTOMER CARE AND CRE SR. PROGRAM/PROJECT MGR/MGR/SUPERVISOR	148,467.13	18,828.78	5,050.62	9,875.00	1,934.3	8
		CUSTOMER CARE AND CRE SR. PROGRAM/PROJECT MGR/MGR/SUPERVISOR	172,364.89	25,468.93	5,408.82	11,041.67	5,650.1	
		ELECTRIC OPERATIONS SR. MGR/MANAGER/SUPERVISOR			5,100.02			
		ELECTRIC OPERATIONS ANALYST/SPECIALIST, SR/EXP/PRN	130,415.64	11,269.66	-	2,250.00	1,335.4	6
		· · · · · · · · · · · · · · · · · · ·					1,000.1	-
		ELECTRIC OPERATIONS LINEMAN/TROUBLEMAN	122,386.50	-		32,093.98		

T NAME	INITIALS	OCCUPATION	BASE COMPENSATION PAYMENTS (1)	INCENTIVE PAYMENTS (2)	LONG TERM INCENTIVE PROGRAM PAYMENTS (3)	OTHER PAYMENTS (4)	EXPENSE REIMBURSEMENTS (5)	NOTES
		SAFETY, HEALTH, ECAP & DOT DIRECTOR/SR. DIRECTOR/CHIEF	194,455.12	77,866.94	9,116.19	10,952.49	1,271.76	
		ELECTRIC OPERATIONS LINEMAN/TROUBLEMAN	130,009.30	•	-	105,690.07	-	
		STRATEGY & POLICY ASST./TRADER/POLICY ANALYST/SPECIALIST, SR/EXP/PRN	96,438.81	11,037.59	-	4,084.08	135.00	
		ELECTRIC OPERATIONS ENGINEER/ASSOC/SR/EXP/PRN	111,671.11	•	-	22,874.50	49.88	
		POWER GENERATION ANALYST/SPECIALIST, SR/EXP/PRN	172,060.00	14,865.15	-	2,250.00	1,009.59	
		ELECTRIC OPERATIONS ESTIMATOR/SR/EXP/PRN	119,238.02			87,468.52	640.59	
		STRATEGY & POLICY SR. MGR/MANAGER/SUPERVISOR	171,983.93	21,958.62	2,167.11	4,557.45	697.53	
		IT ASSISTANT/ANALYST/SPECIALIST/SR/EXP/PRN	153,643.46	13,273.34	-	300.00	540.00	
		IT ASSISTANT/ANALYST/SPECIALIST/SR/EXP/PRN	155,224.20	13,406.36	-	217.53	675.00	
		ELECTRIC OPERATIONS ANALYST/SPECIALIST, SR/EXP/PRN	71,527.80	10,399.82	-	11,368.48	7,640.44	
		ELECTRIC OPERATIONS ENGINEER/ASSOC/SR/EXP/PRN ELECTRIC OPERATIONS ANALYST/SPECIALIST, SR/EXP/PRN	64,154.20	14,067.24	-	1,814.33	15 669 62	
		ELECTRIC OPERATIONS ANALTST/SPECIALIST, SK/EAP/PRN ELECTRIC OPERATIONS SR. MGR/MANAGER/SUPERVISOR	118,538.18 129,400.29	16,445.26	-	66,540.88 47,149.09	15,668.63 1,049.80	
		ELECTRIC OPERATIONS SR. MORMANAGER/SUPERVISOR ELECTRIC OPERATIONS ENGINEER/ASSOC/SR/EXP/PRN	134,447.98	10,443.20	-	47,149.09	1,049.80	
		SHARED SERVICES ANALYST/SPECIALIST, SR/EXP/PRN	147,999.96	12,806.63	-	3,470.19	1,389.39	
		ELECTRIC OPERATIONS JOURNEYMAN/TECHNICIAN/SR/EXP/PRN	133,647.12	12,800.03	-	11,765.31	1,367.37	
		HUMAN RESOURCES ANALYST/SPECIALIST, SR/EXP/PRN	175,317.69	22,903.35	2,214.72	16,132.12	441.64	
		ELECTRIC OPERATIONS SR. MGR/MANAGER/SUPERVISOR	176,531.53	22,698.28	2,167.11	7,500.00	4,486.97	
		ELECTRIC OPERATIONS SR. MORAMANAGENSOFER VISOR ELECTRIC OPERATIONS ESTIMATOR/SR/EXP/PRN	115,646.20	22,078.28	2,107.11	16,017.52	+,400.57	
		ELECTRIC OPERATIONS ANALYST/SPECIALIST, SR/EXP/PRN	153,737.50	19,896.34	-	18,880.72	5,144.27	
		GENERATION ANALYST/SPECIALIST, SR/EXP/PRN	32,390.21		-	22,504.31	2,047.40	
		CUSTOMER CARE AND CRE ANALYST/SPECIALIST, SR/EXP/PRN	145,746.00	12,755.13	-	5,189.29	2,475.00	
		ELECTRIC OPERATIONS LINEMAN/TROUBLEMAN	106,714.53	-	-	110,650.66	-	
		ELECTRIC OPERATIONS ANALYST/SPECIALIST, SR/EXP/PRN	136,955.08		-	23,560.01	266.00	
		ELECTRIC OPERATIONS ANALYST/SPECIALIST, SR/EXP/PRN	125,784.00	10,884.25	-	957.29	390.44	
		ELECTRIC OPERATIONS ENGINEER/SR/EXP/PRN	147,652.27	12,754.68	-		417.10	
		IT SR. MGR/MANAGER/SUPERVISOR	148,936.00	15,515.69	-	6,249.06	8,931.95	
		CUSTOMER CARE AND CRE SR. PROGRAM/PROJECT MGR/MGR/SUPERVISOR	157,728.89	20,362.21	1,107.36	3,400.00	513.22	
		ELECTRIC OPERATIONS LINEMAN/TROUBLEMAN	136,410.70	-	-	120,338.14	2,700.00	
		ELECTRIC OPERATIONS LINEMAN/TROUBLEMAN	29,624.83	-	-	70,258.51	-	
		CUSTOMER CARE AND CRE ANALYST/SPECIALIST, SR/EXP/PRN	162,312.04	21,027.79	2,199.87	1,000.00	919.71	
		GAS OPERATIONS LEADER/CREW/FOREMAN	130,453.30		-	99,905.32	-	
		IT ASSISTANT/ANALYST/SPECIALIST/SR/EXP/PRN	164,300.96	21,279.90	5,408.82	-	8,447.93	
		CUSTOMER CARE AND CRE ANALYST/SPECIALIST, SR/EXP/PRN	167,866.14	21,753.08	-	300.00	57.41	
		GAS OPERATIONS ENGINEER/ASSOC/SR/EXP/PRN	134,414.80	-	-	105,761.68	40,909.58	
		IT SR. MGR/MANAGER/SUPERVISOR	168,584.14	18,091.76	-	5,614.40		
		IT ASSISTANT/ANALYST/SPECIALIST/SR/EXP/PRN	151,448.70	13,063.45	-	500.00	664.36	
		ELECTRIC OPERATIONS ANALYST/SPECIALIST, SR/EXP/PRN	133,102.00	11,494.25	-	1,043.80	5,036.07	
		IT ASSISTANT/ANALYST/SPECIALIST/SR/EXP/PRN	152,252.04	13,701.55	-	7,056.36	-	
		GAS OPERATIONS ANALYST/SPECIALIST, SR/EXP/PRN	159,498.81	13,548.76	-	4 610 02	450.00	
		IT ASSISTANT/ANALYST/SPECIALIST/SR/EXP/PRN GENERATION SR. MGR/MANAGER/SUPER VISOR	145,431.66 156,800.04	12,560.61	-	4,619.92	72.53	
				16,266.07	-	21,148.63	2,192.19	
		IT ASSISTANT/ANALYST/SPECIALIST/SR/EXP/PRN GAS OPERATIONS ANALYST/SPECIALIST, SR/EXP/PRN	156,725.56 13,081.13	20,309.42	-	16,210.36 3,454.41	5,220.63 100.77	
		GAS OPERATIONS ANALYST/SPECIALIST, SR/EXP/PRN IT ASSISTANT/ANALYST/SPECIALIST/SR/EXP/PRN	15,081.13	21,568.41	-	1,000.00	1,518.99	
		ELECTRIC OPERATIONS LINEMAN/TROUBLEMAN	106,788.66	21,308.41	-	62,904.74	1,516.55	
		CUSTOMER CARE AND CRE ANALYST/SPECIALIST, SR/EXP/PRN	126,991.20	11,069.21	-	25.00	142.50	
		ELECTRIC OPERATIONS LINEMAN/TROUBLEMAN	130,729.12	11,009.21	-	78,984.60	142.30	
		ELECTRIC OPERATIONS ANALYST/SPECIALIST, SR/EXP/PRN	140,926.96	18,263.11	-	70,701.00	1,895.38	
		GAS OPERATIONS SR. MGR/MANAGER/SUPERVISOR	126,720.00	13,158.29	_	15,468.50	653.34	
		GAS OPERATIONS ANALYST/SPECIALIST, SR/EXP/PRN	142,271.34	12,115.62	_	347.00	488.92	
		IT ASSISTANT/ANALYST/SPECIALIST/SR/EXP/PRN	149,933.13	13,355.81	_	1,919.52	1,289.25	
		STRATEGY & POLICY ASST./TRADER/POLICY ANALYST/SPECIALIST, SR/EXP/PRN	40,907.45	14,558.68	-	15,895.77	-	
		ELECTRIC OPERATIONS ENGINEER/ASSOC/SR/EXP/PRN	40,011.30	· ·	-	21,615.84	-	
		ELECTRIC OPERATIONS ANALYST/SPECIALIST, SR/EXP/PRN	51,149.49	13,191.77	-	46,172.24	204.30	
		ELECTRIC OPERATIONS ANALYST/SPECIALIST, SR/EXP/PRN	133,453.75	13,321.11	-	18,093.47	10,044.30	
		IT ASSISTANT/ANALYST/SPECIALIST/SR/EXP/PRN	155,855.92	15,695.01	-	-	387.35	
		GAS OPERATIONS ANALYST/SPECIALIST, SR/EXP/PRN	126,500.95	12,851.98	-	1,766.05	4,110.56	
		SHARED SERVICES PLANNER/SR/EXP/PRN	130,272.54	10,961.98	-	1,141.90	4,879.38	
		GENERATION SR. MGR/MANAGER/SUPERVISOR	172,206.96	17,852.46	-	90,897.16	1,841.11	
		POWER GENERATION ANALYST/SPECIALIST, SR/EXP/PRN	150,891.15	13,024.41	-	33,189.88	9,174.81	
		ELECTRIC OPERATIONS ANALYST/SPECIALIST, SR/EXP/PRN	153,662.99	13,161.64	-	19,601.14	81.78	
		SHARED SERVICES SR. MGR/MANAGER/SUPERVISOR	98,445.29	18,503.50	-	6,445.88	3,256.09	

1E	INITIALS	OCCUPATION	BASE COMPENSATION PAYMENTS (1)	INCENTIVE PAYMENTS (2)	LONG TERM INCENTIVE PROGRAM PAYMENTS (3)	OTHER PAYMENTS (4)	EXPENSE REIMBURSEMENTS (5)	NOTES
		GENERATION OPERATOR/PLANNER/SR	124,043.78	-	-	61,355.10		
		GAS OPERATIONS SR. MGR/MANAGER/SUPERVISOR	174,930.14	22,671.47	-	5,300.00	3,502.35	5
		ELECTRIC OPERATIONS SR. MGR/MANAGER/SUPERVISOR	128,925.04	13,341.40	-	10,501.92	1,336.01	
		ELECTRIC OPERATIONS ANALYST/SPECIALIST, SR/EXP/PRN	125,498.86	10,841.92	-	65,721.84	13,699.76	
		ELECTRIC OPERATIONS SR. MGR/MANAGER/SUPERVISOR	130,716.64	11,286.75	-	11,850.00	1,414.45	
		SHARED SERVICES PLANNER/SR/EXP/PRN	132,952.00	11,473.81	-	984.08	2,007.15	5
		ELECTRIC OPERATIONS ENGINEER/ASSOC/SR/EXP/PRN	129,186.28	•	-	248.24	-	
		SHARED SERVICES SR. MGR/MANAGER/SUPERVISOR	134,826.72	12,779.90	-	5,822.98	1,118.25	
		GAS OPERATIONS SR. MGR/MANAGER/SUPERVISOR	138,069.34	14,309.68	-	32,883.09	5,634.38	3
		GENERATION ANALYST/SPECIALIST, SR/EXP/PRN	158,263.88	13,622.32	-	4,830.80	-	
		ELECTRIC OPERATIONS ENGINEER/SR/EXP/PRN	20,884.20	3,605,47	-	16 120 21	-	
		GAS OPERATIONS ANALYST/SPECIALIST, SR/EXP/PRN ELECTRIC OPERATIONS LINEMAN/TROUBLEMAN	111,476.01	3,005.47	-	16,420.34	656.13	,
		ELECTRIC OPERATIONS LINEMAN/IROUBLEMAN ELECTRIC OPERATIONS ENGINEER/ASSOC/SR/EXP/PRN	84,777.89 130,972.97	-	-	197,764.29 44,631.85	-	
		ELECTRIC OPERATIONS ENGINEER/ASSOC/SR/EAP/PRN ELECTRIC OPERATIONS ANALYST/SPECIALIST, SR/EXP/PRN	129,920.04	11,131.38	-	1,000.00	11,041.06	
		SUPPLY CHAIN/MATERIALS ANALYST/SPECIALIST, SR/EXP/PRN	145,174.94	18,812.62	-	2,765.00	1,998.57	
		ELECTRIC OPERATIONS SR. MGR/MGR./SUPV.	51,777.72	10,012.02	_	2,705.00	1,576.51	
		ELECTRIC OPERATIONS LINEMAN/TROUBLEMAN	133,609.70		_	130,544.57		
		GAS OPERATIONS SR. MGR/MANAGER/SUPERVISOR	142,657.68	21,601.95	-	10,000.00	17,500.51	
		GENERATION INSTRUCTOR/TRAINER/TECHNICIAN/SR/EXP/PRN	124,919.80	21,001.75	-	54,284.49	777.26	
		GENERATION TROUBLE TRAINER TECHNICIAN/OREATOR GENERATION TECHNICIAN/OPERATOR	28,022.70		-	28,715.72	777.20	
		SUPPLY CHAIN/MATERIALS ANALYST/SPECIALIST, SR/EXP/PRN	131,621.00	11,379.95	-		_	
		POWER GENERATION LEAD TECHNICIAN/OPERATOR	130,857.40	-	_	26,694.66	170.83	3
		ELECTRIC OPERATIONS COORDINATOR/SR/EXP/PRN	128,891.86		_	91,701.65	_	
		T SR. MGR/MANAGER/SUPERVISOR	156,637.34	20,261.40	1,123.74		_	
		GENERATION ANALYST/SPECIALIST, SR/EXP/PRN	129,777.76	11,118.09	-	13,843.63	-	
		ELECTRIC OPERATIONS CREW FOREMAN/LEADER	121,165.38		-	107,197.21	-	
		ELECTRIC OPERATIONS SR. MGR/MANAGER/SUPERVISOR	131,398.30	13,281.61	-	14,678.65	3,464.09)
		GAS OPERATIONS ANALYST/SPECIALIST, SR/EXP/PRN	45,389.34	3,399.57	-	1,216.44	-	
		GAS OPERATIONS ANALYST/SPECIALIST, SR/EXP/PRN	145,727.20	12,589.45	-	30,783.60	776.48	3
		GAS OPERATIONS ANALYST/SPECIALIST, SR/EXP/PRN	129,202.50	11,199.74	-	-	-	
		ELECTRIC OPERATIONS SR. MGR/MANAGER/SUPERVISOR	186,620.96	24,170.74	-	17,694.56	16,580.49)
		ELECTRIC OPERATIONS CREW FOREMAN/LEADER	128,218.60	-	-	135,252.97	-	
		ELECTRIC OPERATIONS SR. MGR/MANAGER/SUPERVISOR	128,608.34	16,674.71	-	3,000.00	2,708.51	
		GAS OPERATIONS SR. MGR/MANAGER/SUPERVISOR	184,816.14	23,952.09	1,107.36	2,975.48	8,830.48	
		ELECTRIC OPERATIONS SR. MGR/MANAGER/SUPERVISOR	154,598.04	20,812.39	-	71,666.77	8,720.98	
		SHARED SERVICES SR. MGR/MANAGER/SUPERVISOR	138,089.06	13,689.60	2 100 07	4,451.79	5,809.44	
		IT SR. MGR/MANAGER/SUPERVISOR ELECTRIC OPERATIONS CREW FOREMAN/LEADER	165,904.64 130,986.99	21,487.60	2,199.87	8,568.44 173,554.21	456.89	,
		FINANCE AND RISK DIRECTOR/SR. DIRECTOR/CHIEF		25,359.43	-		3,070.15	
		POWER GENERATION TECHNICIAN/OPERATOR/ENGINEER	106,166.65 127,013.06	23,339.43	-	2,974.45 37,012.85	35.38	
		FINANCE AND RISK DIRECTOR/SR. DIRECTOR/CHIEF	223,125.54	79,299.00	19,237.84	6,189.40	6,702.61	
		GENERATION OPERATOR/PLANNER/SR	126,293.40	79,299.00	17,237.04	155.904.44	89.88	
		ELECTRIC OPERATIONS CREW FOREMAN/LEADER	128,516.03			148,578.09	78.09	
		GAS OPERATIONS DIRECTOR/SR. DIRECTOR/CHIEF	172,085.19	83,864.53	33,109.69	186,583.98	10,368.74	
		ELECTRIC OPERATIONS ESTIMATOR/SR/EXP/PRN	116,077.10	-	-	32,688.76	-	
		POWER GENERATION PROGRAM/PROJECT MGR/SR/EXP/PRN	61,610.00	10,180.62	-	9,088.69	5,524.04	ı
		ELECTRIC OPERATIONS ANALYST/SPECIALIST, SR/EXP/PRN	152,390.64	13,165.11	_	6,073.65	-	
		GENERATION OPERATOR/PLANNER/SR	128,196.24		_	45,669.84	-	
		ELECTRIC OPERATIONS LINEMAN/TROUBLEMAN	133,865.09		_	75,750.98	_	
		ELECTRIC OPERATIONS LINEMAN/TROUBLEMAN	54,770.24			70,558.08	-	
		ELECTRIC OPERATIONS CREW FOREMAN/LEADER	125,295.83	-	-	82,886.12	-	
		ELECTRIC OPERATIONS SR. MGR/MANAGER/SUPERVISOR	156,085.49	15,957.82	-	3,787.38	688.26	5
		GAS/ELECTRIC OPERATIONS SPECIALIST/SR/EXP/PRN	117,827.38		-	3,587.78	409.48	3
		GAS OPERATIONS SR. MGR/MANAGER/SUPERVISOR	126,389.34	15,872.30	-	7,068.32	22,438.44	1
		GENERATION SR. MGR/MANAGER/SUPERVISOR	44,091.67	513.88	-	(33,859.27)		
		ELECTRIC OPERATIONS OPERATOR/DISPATCHER/OPERATOR/SR/EXP/PRN	106,761.28	-	-	41,069.53	1,506.82	2
		ELECTRIC OPERATIONS LINEMAN/TROUBLEMAN	112,775.16	-	-	143,981.07	5,191.29	
		SHARED SERVICES ANALYST/SPECIALIST, SR/EXP/PRN	128,065.14	11,060.71	-	8,513.89	2,998.84	
		SUPPLY CHAIN/MATERIALS ANALYST/SPECIALIST, SR/EXP/PRN	163,316.30	14,108.99	-	350.00	18,274.90	
		CUSTOMER CARE AND CRE ANALYST/SPECIALIST, SR/EXP/PRN	139,729.36	12,071.31	-	4,716.58	1,693.43	
		CUSTOMER CARE AND CRE ANALYST/SPECIALIST, SR/EXP/PRN GAS/ELECTRIC OPERATIONS SPECIALIST/SR/EXP/PRN FINANCE AND RISK ASSISTANT/ANALYST/SPECIALIST, SR/EXP/PRN	139,729.36 125,464.66 153,433.52	12,071.31 - 19,751.05	537.30	4,716.58 52,201.99 1,050.00	1,693.43 921.04	

E	INITIALS	OCCUPATION	BASE COMPENSATION PAYMENTS (1)	INCENTIVE PAYMENTS (2)	LONG TERM INCENTIVE PROGRAM PAYMENTS (3)	OTHER PAYMENTS (4)	EXPENSE REIMBURSEMENTS (5)	NOTES
		ELECTRIC OPERATIONS ANALYST/SPECIALIST, SR/EXP/PRN	177,216.00	15,334.72	-	5,841.39	988.4	7
		CUSTOMER CARE AND CRE ANALYST/SPECIALIST, SR/EXP/PRN	127,438.04	10,995.16	-	916.60	7,159.9	1
		ELECTRIC OPERATIONS ANALYST/SPECIALIST, SR/EXP/PRN	138,211.47	11,894.32	-	1,014.87	48.50	0
		ELECTRIC OPERATIONS ANALYST/SPECIALIST, SR/EXP/PRN	137,387.75	12,541.42	-	3,162.60	1,665.0	
		ELECTRIC OPERATIONS DIRECTOR/SR. DIRECTOR/CHIEF	202,663.87	75,947.01	11,721.87	12,900.00	744.85	5
		ELECTRIC OPERATIONS ESTIMATOR/SR/EXP/PRN	117,846.08		-	7,167.03	-	
		ELECTRIC OPERATIONS LINEMAN/TROUBLEMAN	118,205.89		-	38,005.38	-	
		OFFICE OF PRESIDENT & COO SR. MGR/MGR/SUPV/DIR/SR. DIR/CHIEF	158,470.96	20,535.59	2,214.72	8,457.37	2,239.23	
		HUMAN RESOURCES ANALYST/SPECIALIST, SR/EXP/PRN	130,763.50	18,984.24	-	10.00	1,733.4	1
		CUSTOMER CARE AND CRE ANALYST/SPECIALIST, SR/EXP/PRN	157,409.20	13,598.66	-	-	6,813.17	7
		HUMAN RESOURCES DIRECTOR/SR. DIRECTOR/CHIEF	129,141.27	65,458.68	24,724.55	21,814.11	866.4	5
		STRATEGY & POLICY ASST/TRADER/POLICY ANALYST/SPECIALIST, SR/EXP/PRN	153,541.58	19,876.07	-	45,583.88	1,722.4	1
		POWER GENERATION SR. MGR/MANAGER/SUPERVISOR	118,224.47	-	-	16,645.11	952.52	2
		T CREW FOREMAN/LEADER/CREW/FOREMAN	126,454.26		-	63,335.66	-	
		ELECTRIC OPERATIONS ANALYST/SPECIALIST, SR/EXP/PRN	138,964.38	11,992.71	-	5,981.42	10,841.13	8
		ELECTRIC OPERATIONS ENGINEER/SR/EXP/PRN	134,978.32	2,746.10	-	13,430.76	2,348.76	6
		ELECTRIC OPERATIONS OPERATOR/DISPATCHER/OPERATOR/SR/EXP/PRN	94,838.13		-	108,233.26	-	
		T ASSISTANT/ANALYST/SPECIALIST/SR/EXP/PRN	124,910.80	14,486.47	-	42,334.36	205.90	0
		GENERATION PROTECT TECHNICIAN	123,206.48		-	47,877.60		
		ELECTRIC OPERATIONS JOURNEYMAN/TECHNICIAN/SR/EXP/PRN	124,381.18		-	66,045.56		
		SAFETY, HEALTH, ECAP & DOT SR. MGR/MANAGER/SUPERVISOR	140,798.16	27,731.71	6,501.33	19,442.86	6,153.53	3
		GENERATION ANALYST/SPECIALIST, SR/EXP/PRN	142,422.00	12,315.48	· ·	13,370.26	764.5	
		CUSTOMER CARE AND CRE SR. PROGRAM/PROJECT MGR/MGR/SUPERVISOR	157,107.86	20,077.95	-	2,250.00	2,572.28	8
		ELECTRIC OPERATIONS ENGINEER/ASSOC/SR/EXP/PRN	133,182.58	-	-	47,481.11	583.13	
		GAS OPERATIONS ANALYST/SPECIALIST, SR/EXP/PRN	105,693.30	8,536.06	-	1,463.52	-	
		ELECTRIC OPERATIONS ANALYST/SPECIALIST, SR/EXP/PRN	177,216.00	15,334.72	_	5,376.12	647.59	9
		GAS OPERATIONS SR. MGR/MANAGER/SUPERVISOR	164,885.54	17,083.59		1,059.58	3,264.1	
		ELECTRIC OPERATIONS LEAD/FOREMAN	138,602.31	17,005.57		86,783.85	3,20	-
		GENERATION ANALYST/SPECIALIST, SR/EXP/PRN	159,226.00	13,777.73		868.05	1,502.80	n
		ELECTRIC OPERATIONS SR. MGR/MANAGER/SUPERVISOR	82,833.31	6,553.30		77,025.38	1,502.00	
		ELECTRIC OPERATIONS LINEMAN/TROUBLEMAN	105,601.88	0,555.50		140,084.96	1,547.69	0
		ELECTRIC OPERATIONS JOURNEYMAN/TECHNICIAN/SR/EXP/PRN	131,115.70			67,666.17	1,547.0	,
		POWER GENERATION SR. MGR/MANAGER/SUPERVISOR	145,750.20	16,775.43	_	21,598.67	10,666.30	n
		ELECTRIC OPERATIONS OPERATOR/DISPATCHER/OPERATOR/SR/EXP/PRN	123,101.63	10,773.43	-	94,532.24	614.4	
		ELECTRIC OPERATIONS OPERATOR/DISPATCHER/OPERATOR/SR/EAF/PRIN ELECTRIC OPERATIONS LINEMAN/TROUBLEMAN	120,561.62	-	-	256,611.91	90.48	
		STRATEGY & POLICY ASST/TRADER/POLICY ANALYST/SPECIALIST, SR/EXP/PRN		19,510.58	5,408.82	2,500.00		
		ELECTRIC OPERATIONS ANALYST/SPECIALIST, SR/EXP/PRN	154,605.61 131,097.05	15,045.08	3,406.62	5,500.00	570.14 1,566.82	
					-		1,300.8.	2
		ELECTRIC OPERATIONS OPERATOR/DISPATCHER/OPERATOR/SR/EXP/PRN	134,601.27	-	-	83,457.73	-	
		SHARED SERVICES LAND AGENT/CONSULTANT/SENIOR/EXPERT/PRINCIPAL	119,614.23	-	-		-	
		FINANCE AND RISK ASSISTANT/ANALYST/SPECIALIST, SR/EXP/PRN	149,783.68	19,399.65	-	400.00	4,961.4	
		ELECTRIC OPERATIONS ANALYST/SPECIALIST, SR/EXP/PRN	174,552.00	15,104.20		6,282.38	5,271.33	
		ELECTRIC OPERATIONS SR. MGR/MANAGER/SUPERVISOR	182,250.00	24,103.28	6,353.46	24,988.96	900.40	D
		ELECTRIC OPERATIONS JOURNEYMAN/TECHNICIAN/SR/EXP/PRN	52,506.72		-	8,415.92		
		ELECTRIC OPERATIONS LINEMAN/TROUBLEMAN	83,551.79	-	-	8,990.10	105.50	6
		GENERATION INSTRUCTOR/TRAINER/TECHNICIAN/SR/EXP/PRN	119,234.35	-	-	133,118.66	-	
		GENERATION PROCEDUE WRITER/PLANNER/SR/EXP/PRN	124,277.56	-	-	41,052.60	343.30	
		ELECTRIC OPERATIONS ANALYST/SPECIALIST, SR/EXP/PRN	173,796.00	15,038.80	-	23,235.31	2,872.3	
		GAS OPERATIONS ANALYST/SPECIALIST, SR/EXP/PRN	124,012.24	10,530.38	-	11,256.71	1,212.8	1
		ELECTRIC OPERATIONS CREW FOREMAN/LEADER	130,079.30		-	155,332.33	-	
		GENERATION PROCEDUE WRITER/PLANNER/SR/EXP/PRN	145,213.04	-	-	53,087.14	-	
		STRATEGY & POLICY DIRECTOR/SR. DIRECTOR/CHIEF	219,815.50	78,809.80	23,354.07	15,507.30	2,530.98	8
		SHARED SERVICES LAND AGENT/CONSULTANT/SENIOR/EXPERT/PRINCIPAL	121,104.88	-	-	28,152.08	3,241.43	3
		HUMAN RESOURCES ANALYST/SPECIALIST, SR/EXP/PRN	161,137.19	22,849.80	6,907.14	700.00	-	
		ELECTRIC OPERATIONS ESTIMATOR/SR/EXP/PRN	123,895.58	-	-	74,411.46	-	
		GAS OPERATIONS ANALYST/SPECIALIST, SR/EXP/PRN	132,834.00	11,475.59	-	6,980.00	-	
		ELECTRIC OPERATIONS ANALYST/SPECIALIST, SR/EXP/PRN	144,899.14	12,517.92	-	3,000.00	874.30	0
		GAS OPERATIONS ANALYST/SPECIALIST, SR/EXP/PRN	145,292.00	12,544.16	-	6,363.88	10,838.99	9
		ELECTRIC OPERATIONS SR. MGR/MANAGER/SUPERVISOR	172,043.70	22,318.44	2,963.88	7,812.48	780.9	
		ELECTRIC/GAS OPERATIONS SPECIALIST/SR/EXP/PRN	127,351.36	13,725.69	-	33,093.07	8,875.33	
		ELECTRIC OPERATIONS ANALYST/SPECIALIST, SR/EXP/PRN	127,144.70	10,984.11	-	200.00	2,560.42	
		GAS OPERATIONS ANALYST/SPECIALIST, SR/EXP/PRN	121,985.40	10,70 1.11	_	750.13	25.50	
			121,703.70				20.00	-
		GENERATION TECHNICIAN/OPERATOR	12,866.88	_		13,509.95	_	

ST NAME	INITIALS	OCCUPATION	BASE COMPENSATION PAYMENTS (1)	INCENTIVE PAYMENTS (2)	LONG TERM INCENTIVE PROGRAM PAYMENTS (3)	OTHER PAYMENTS (4)	EXPENSE REIMBURSEMENTS (5)	NOTES
		ELECTRIC OPERATIONS LEAD/FOREMAN	124,534.48	-	-	3,989.81	-	
		GAS OPERATIONS ANALYST/SPECIALIST, SR/EXP/PRN	122,682.07	10,263.37	-	1,500.00	-	
		STRATEGY & POLICY ASST./TRADER/POLICY ANALYST/SPECIALIST, SR/EXP/PRN	154,539.68	13,087.51	-	6,550.00	-	
		IT ASSISTANT/ANALYST/SPECIALIST/SR/EXP/PRN	139,483.14	12,043.70	-		1,006.25	
		CUSTOMER CARE AND CRE ANALYST/SPECIALIST, SR/EXP/PRN	127,212.50	12,450.51	-	1,152.68	8,644.20	
		SHARED SERVICES SR. MGR/MANAGER/SUPERVISOR	128,684.50	13,270.34	-	945.74	13,032.18	
		ELECTRIC OPERATIONS ANALYST/SPECIALIST, SR/EXP/PRN FINANCE AND RISK SR. MGR/MANAGER/SUPERVISOR	111,658.38 132,673.64	13,739.76	-	30,331.81 6,525.00	55.12 1,109.69	
		GAS OPERATIONS ANALYST/SPECIALIST, SR/EXP/PRN	154,143.84	19,980.16	-	6,525.00 4,137.63	304.70	
		ELECTRIC OPERATIONS ANALYST/SPECIALIST, SIVEAF/FRN	144,539.14	12,478.64	-	6,096.80	1,568.41	
		ELECTRIC OPERATIONS ANALYST/SPECIALIST, SN/EAP/PRN ELECTRIC OPERATIONS ANALYST/SPECIALIST, SR/EXP/PRN	129,949.84	12,478.04	-	5,975.14	1,506.41	
		GAS OPERATIONS ANALYST/SPECIALIST, SR/EXP/PRN	126,927.46	10,963.02	-	3,973.14	14,232.36	
		GENERAL COUNSEL SR. MGR/MANAGER/SUPERVISOR	125,913.04	13,026.46	_	1,950.00	1,135.69	
		ELECTRIC OPERATIONS ENGINEER/ASSOC/SR/EXP/PRN	133,537.80	13,020.10	_	7,102.22	-	
		GENERATION SR. MGR/MANAGER/SUPERVISOR	170,396.53	17,661.01	-	90,103.69	3,475.63	
		ELECTRIC OPERATIONS DIRECTOR/SR. DIRECTOR/CHIEF	165,751.61	21,158.81	_	5,000.00	952.22	
		ELECTRIC OPERATIONS ENGINEER/SR/EXP/PRN	127,844.27	11,070.18	_	20,793.82	362.38	
		ELECTRIC OPERATIONS LINEMAN/TROUBLEMAN	123,069.60	-	-	35,501.87	-	
		ELECTRIC OPERATIONS SR. MGR/MANAGER/SUPERVISOR	143,986.70	14,924.95	-	71,802.81	298.16	
		IT SR. MGR/MANAGER/SUPERVISOR	163,659.46	18,220.55	-	13,926.88	1,396.08	
		GAS OPERATIONS SR. MGR/MANAGER/SUPERVISOR	156,803.29	15,361.23	-	2,500.00	1,084.55	
		GENERATION SR. MGR/MANAGER/SUPERVISOR	162,897.36	16,849.13	-	38,143.63	-	
		ELECTRIC OPERATIONS SR. MGR/MANAGER/SUPERVISOR	135,687.41	14,471.34	-	662.04	6,074.69	
		ELECTRIC OPERATIONS LINEMAN/TROUBLEMAN	128,417.11		-	67,650.71	-	
		IT SR. MGR/MANAGER/SUPERVISOR	168,437.34	21,821.34	2,704.41	2,596.44	-	
		POWER GENERATION SR. MGR/MANAGER/SUPERVISOR	205,389.64	26,617.00	7,477.20	1,885.64	3,901.06	
		ELECTRIC OPERATIONS ANALYST/SPECIALIST, SR/EXP/PRN	113,284.92	14,637.87	-	46,987.10	2,116.20	
		IT ASSISTANT/ANALYST/SPECIALIST/SR/EXP/PRN	180,667.04	15,603.82	-	1,856.58	999.00	
		ELECTRIC OPERATIONS ANALYST/SPECIALIST, SR/EXP/PRN	125,784.00	11,109.50	-	3,972.91	1,267.49	
		ELECTRIC OPERATIONS SR. MGR/MANAGER/SUPERVISOR	156,720.06	16,362.33	-	93,484.65	-	
		POWER GENERATION TECHNICIAN/OPERATOR/ENGINEER	69,706.56	-	-	51,708.73	-	
		HUMAN RESOURCES ANALYST/SPECIALIST, SR/EXP/PRN	129,106.14	11,153.55	-	8,250.00	-	
		ELECTRIC OPERATIONS ANALYST/SPECIALIST, SR/EXP/PRN	164,857.98	14,286.00	-	10,193.03	9,631.55	
		GAS OPERATIONS PROGRAM/PROJECT MGR/SR/EXP/PRN	158,234.00	13,689.47	-		713.37	
		ELECTRIC OPERATIONS ENGINEER/ASSOC/SR/EXP/PRN	124,746.48	-	-	31,949.48	-	
		ELECTRIC OPERATIONS LINEMAN/TROUBLEMAN	133,281.98	- 14 211 20	-	173,713.97	1,043.25	
		ELECTRIC OPERATIONS SR. MGR/MANAGER/SUPERVISOR ELECTRIC OPERATIONS LINEMAN/TROUBLEMAN	133,639.72 126,939.39	14,311.28	-	88,885.71 127,110.04	4,139.99	
				11 600 06	-	127,110.04	379.90	
		HUMAN RESOURCES ANALYST/SPECIALIST, SR/EXP/PRN GAS OPERATIONS SR. MGR/MANAGER/SUPERVISOR	135,364.09 132,999.96	11,609.96 17,262.97	-	6,649.76	5,869.52 14,642.30	
		GAS OPERATIONS SR. MGR/MANAGER/SUPERVISOR CUSTOMER CARE AND CRE ANALYST/SPECIALIST, SR/EXP/PRN	160,159.66	20,754.42	-	225.00	14,642.30 248.35	
		ELECTRIC OPERATIONS ANALYST/SPECIALIST, SR/EXP/PRN	160,159.66	13,967.89		12,202.96	1,413.35	
		IT ASSISTANT/ANALYST/SPECIALIST/SR/EXP/PRN	127,609.16	11,027.15	-	1,000.00	1,413.33	
		IT ASSISTANT/ANALYST/SPECIALIST/SR/EXP/PRN	136,110.00	11,749.39		1,000.00	205.60	
		ELECTRIC OPERATIONS INSPECTOR/OPERATOR	129,138.24		-	60,498.88	203.00	
		GENERATION ANALYST/SPECIALIST, SR/EXP/PRN	160,664.00	13,899.23	-	47,791.31	5,534.07	
		ELECTRIC OPERATIONS ANALYST/SPECIALIST, SR/EXP/PRN	138,464.50	11,962.03	_		1,810.69	
		ELECTRIC OPERATIONS LEAD TECHNICIAN/OPERATOR	141,843.10	-	-	62,645.95	16,681.48	
		GAS OPERATIONS DIRECTOR/SR. DIRECTOR/CHIEF	198,892.60	64,950.48	3,599.91	7,940.70	8,483.68	
		GAS OPERATIONS ANALYST/SPECIALIST, SR/EXP/PRN	143,977.27	12,068.49	-	36,322.24	1,929.07	
		STRATEGY & POLICY ASST/TRADER/POLICY ANALYST/SPECIALIST, SR/EXP/PRN	135,915.36	17,732.93	-	1,950.00	1,351.55	
		GAS OPERATIONS ANALYST/SPECIALIST, SR/EXP/PRN	204,960.00	27,667.29	5,565.14	6,148.80	2,490.37	
		HUMAN RESOURCES ANALYST/SPECIALIST, SR/EXP/PRN	129,726.66	16,824.25	· •	100.00	205.20	
		STRATEGY & POLICY SR. MGR/MANAGER/SUPERVISOR	175,232.14	22,611.99	4,513.32	1,550.00	616.42	
		GAS OPERATIONS SR. MGR/MANAGER/SUPERVISOR	205,388.64	26,622.53	749.16		2,003.85	
		GAS OPERATIONS LEADER/FOREMAN	24,427.50	-	-	11,979.40	-	
		ELECTRIC OPERATIONS CREW FOREMAN/LEADER	130,603.30		-	115,802.11	244.33	
		ELECTRIC OPERATIONS CREW FOREMAN/LEADER	133,421.44	-	-	75,716.68	-	
		GAS/ELECTRIC OPERATIONS SPECIALIST/SR/EXP/PRN	127,728.62	-	-	31,747.72	101.16	
		IT ADMINISTRATOR/SPECIALIST/SR/EXP/PRN	144,537.57	12,973.55	-	19,128.29		
		IT ASSISTANT/ANALYST/SPECIALIST/SR/EXP/PRN	135,446.34	11,701.28	-	7,382.93	1,749.60	
		GAS OPERATIONS PROGRAM/PROJECT MGR/SR/EXP/PRN	134,214.00	11,582.73	-	2,471.52	8,075.26	
		FINANCE AND RISK SR. MGR/MANAGER/SUPERVISOR	179,916.66	26,868.11	1,498.32	5,000.00	17,801.77	

NITIALS	OCCUPATION	BASE COMPENSATION PAYMENTS (1)	INCENTIVE PAYMENTS (2)	LONG TERM INCENTIVE PROGRAM PAYMENTS (3)	OTHER PAYMENTS (4)	EXPENSE REIMBURSEMENTS (5)	NOTES
T ASSISTANT/ANALYST/SPECIALIST/SR/	EXP/PRN	130,515.30	11,275.29	-	-		
HUMAN RESOURCES SR. MGR/MANAGE	R/SUPERVISOR	140,932.98	15,658.74	-	5,650.00	6,300.59	9
ELECTRIC OPERATIONS DIRECTOR/SR. D		134,340.02	87,715.66	25,497.16	63,024.86	1,089.33	3
T ASSISTANT/ANALYST/SPECIALIST/SR/		150,716.86	13,027.47	-	285.08	-	
GAS OPERATIONS ANALYST/SPECIALIST		141,645.90	12,281.58	-	-	-	
GENERATION ANALYST/SPECIALIST, SR		110,114.79		-	14,846.94		
HUMAN RESOURCES ANALYST/SPECIAL		125,234.50	10,817.65	-	1,875.84	2,603.89	
SHARED SERVICES SR. MGR/MANAGER/		151,424.72	15,693.85	-	19,749.72	17,447.99	9
ELECTRIC OPERATIONS CREW FOREMAI GAS OPERATIONS SR. MGR/MANAGER/S		127,095.08 188,315.04	24,390.14	-	18,886.22 600.00	2,265.20	n
GENERATION INSTRUCTOR/SR/EXP/PRN	UPERVISOR	131,693.96	11,125.58	-	24,609.03	1,211.96	
ELECTRIC OPERATIONS CREW FOREMA	N/I FADER	131,693.96	11,123.36	-	104,535.42	69.81	
ELECTRIC OPERATIONS OPERATOR/DISE		110,723.40			220,923.55	07.01	
ELECTRIC OPERATIONS OF ERATOR/DISP		126,960.00	13,183.21		52,006.08	933.30	n
HUMAN RESOURCES ANALYST/SPECIAL		177,131.04	22,959.78		32,000.00	,,,,,,	
ELECTRIC OPERATIONS CREW FOREMA		47,854.00	22,757.70	_	47,729.60	171.68	R
GAS OPERATIONS SR. MGR/MANAGER/S		169,222.64	21,911.63	_	10,100.00	4,352.90	
GAS OPERATIONS ANALYST/SPECIALIST		184,620.66	15,958.00	-		141.68	
ELECTRIC OPERATIONS LINEMAN/TROU		119,291.50	-	-	91,079.26	-	
GAS OPERATIONS SR. MGR/MANAGER/S		132,220.46	13,703.49	-	21,515.02	12,910.55	5
ELECTRIC OPERATIONS ESTIMATOR/SR/	EXP/PRN	116,708.28		-	21,568.23	214.60	
ELECTRIC OPERATIONS ENGINEER/ASSO	OC/SR/EXP/PRN	130,835.27		-	148,223.14	2,115.82	2
ELECTRIC OPERATIONS ANALYST/SPEC	IALIST, SR/EXP/PRN	195,728.36	25,793.65	-	8,919.10	10,582.32	2
ELECTRIC OPERATIONS LINEMAN/TROU	BLEMAN	109,486.49		-	170,873.33	-	
ELECTRIC OPERATIONS LINEMAN/TROU	BLEMAN	105,079.69		-	113,368.88	-	
GENERATION ANALYST/SPECIALIST, SR	/EXP/PRN	160,776.00	13,953.59	-	19,030.09	4,435.51	1
GAS OPERATIONS ANALYST/SPECIALIST		153,692.18	13,117.81	-	-	13,098.46	
GENERATION INSTRUCTOR/TRAINER/TE		122,902.60		-	81,505.13	270.02	
POWER GENERATION LEAD TECHNICIAN		124,729.98		-	15,883.45	4,416.01	
ELECTRIC OPERATIONS CREW FOREMA		130,037.52	-	-	103,510.66	417.60	
ELECTRIC OPERATIONS SR. MGR/MANA		166,299.59	17,163.00	-	3,000.00	1,781.61	1
GAS OPERATIONS ANALYST/SPECIALIST		131,617.84	11,364.58	-	20.516.54	1.522.00	0
SAFETY, HEALTH, ECAP & DOT ASSISTA		33,702.67	6,496.93	-	20,516.54	1,523.90)
ELECTRIC OPERATIONS LINEMAN/TROU ELECTRIC OPERATIONS LINEMAN/TROU		120,356.38 123,598.69	•	-	124,877.46 103,812.89	-	
T ASSISTANT/ANALYST/SPECIALIST/SR/			•	-	3,462.94	-	
GENERATION ENGINEER/SR/EXP/PRN	EAF/PRIN	4,424.87 81,601.20		-	3,402.94	-	
ELECTRIC OPERATIONS ENGINEER/SR/E.	YP/PP N	123,168.96			68,527.68		
IT ASSISTANT/ANALYST/SPECIALIST/SR/		141,134.46	12,192.69		4,000.00	340.60	n
T ASSISTANT/ANALYST/SPECIALIST/SR/		138,444.20	11,950.88	_	11,018.80	782.00	
T SR. MGR/MANAGER/SUPERVISOR		197,646.70	25,605.46	4,025.16	5,000,00	4,417.06	
SHARED SERVICES LAND AGENT/CONSU	JLTANT/SENIOR/EXPERT/PRINCIPAL	107,891.68		-	12,612.60	116.40	
ELECTRIC OPERATIONS ANALYST/SPECI		119,845.85		-	40,556.54	2,439.31	
FINANCE AND RISK ASSISTANT/ANALYS	ST/SPECIALIST, SR/EXP/PRN	117,612.74	10,328.20	-	1,435.13	-	
ELECTRIC OPERATIONS SR. MGR/MANA	GER/SUPERVISOR	144,500.20	14,980.14	-	33,455.99	511.62	2
ELECTRIC OPERATIONS LEAD TECHNICI	AN/OPERATOR	24,107.24		-	74,118.56	-	
GAS OPERATIONS CREW FOREMAN/LEA	DER	120,434.24		-	146,753.15	1,373.38	8
ELECTRIC OPERATIONS ANALYST/SPECT	IALIST, SR/EXP/PRN	173,360.00	14,988.50	-	9,566.49	818.98	8
GAS OPERATIONS ANALYST/SPECIALIST	T, SR/EXP/PRN	136,950.08	11,703.29	-	6,133.89	935.86	6
ELECTRIC OPERATIONS ANALYST/SPEC	IALIST, SR/EXP/PRN	157,272.57	13,569.56	-	17,594.72	389.10	0
CUSTOMER CARE AND CRE SR. PROGRA	AM/PROJECT MGR/MGR/SUPERVISOR	130,347.66	16,802.04	-	14,464.86	3,096.17	7
ELECTRIC OPERATIONS/HUMAN RESOUR		128,138.99	12,843.37	-	17,421.83	8,144.54	
	LICY ANALYST/SPECIALIST, SR/EXP/PRN	152,332.20	17,391.77	-	-	90.00	
ELECTRIC OPERATIONS ANALYST/SPECI	IALIST, SR/EXP/PRN	142,325.98		-	18,056.21	2,162.50	
IT SR. MGR/MANAGER/SUPERVISOR		153,702.16	15,934.09	-	6,343.92	1,125.00	0
IT SR. MGR/MANAGER/SUPERVISOR		129,728.92	22,234.98	•	36,280.95		
ELECTRIC OPERATIONS SR. MGR/MANA		145,319.77	15,408.40	-	146,130.53	3,432.90	0
ELECTRIC OPERATIONS COORDINATOR		132,759.16		-	86,995.88		_
SHARED SERVICES SR. MGR/MANAGER/		153,869.20	21,377.34	-	13,066.09	17,682.07	
	AM/PROJECT MGR/MGR/SUPERVISOR	138,796.79	21,494.36	-	13,665.40	4,560.66	6
	DESCRIPTION OF THE PROPERTY						
CUSTOMER CARE AND CRE SR. PROGRA CUSTOMER CARE AND CRE ANALYST/SI FINANCE AND RISK SR. MGR/MANAGER		63,043.48 124,075.41	8,613.00 12,843.55	-	9,420.66 1,500.00	597.89	0

AME	INITIALS	OCCUPATION	BASE COMPENSATION PAYMENTS (1)	INCENTIVE PAYMENTS (2)	LONG TERM INCENTIVE PROGRAM PAYMENTS (3)	OTHER PAYMENTS (4)	EXPENSE REIMBURSEMENTS (5)	NOTES
		ELECTRIC OPERATIONS CREW FOREMAN/LEADER	131,261.05	-	-	88,403.38		
		ELECTRIC OPERATIONS ENGINEER/ASSOC/SR/EXP/PRN	126,212.18	-	-	72,498.41	134.56	5
		ELECTRIC OPERATIONS LINEMAN/TROUBLEMAN	130,679.63		-	67,339.02	-	
		IT ASSISTANT/ANALYST/SPECIALIST/SR/EXP/PRN	145,334.62	12,512.66	-	-	183.28	
		ELECTRIC OPERATIONS JOURNEYMAN/TECHNICIAN/SR/EXP/PRN	133,786.90	•	-	13,809.32	479.17	7
		GENERATION SR. MGR/MANAGER/SUPERVISOR	136,458.44	15,050.64	-	4,054.74	-	_
		GAS/ELECTRIC OPERATIONS SPECIALIST/SR/EXP/PRN	124,676.75		-	74,370.31	39.77	7
		ELECTRIC OPERATIONS LINEMAN/TROUBLEMAN	121,416.74	-	-	100,554.50	-	
		FINANCE AND RISK ASSISTANT/ANALYST/SPECIALIST, SR/EXP/PRN	126,696.37	11,945.71	-	9,390.57	-	
		ELECTRIC OPERATIONS SR. MGR/MANAGER/SUPERVISOR	131,995.80	13,188.05	-	121,983.33	1,038.74	
		IT SR. MGR/MANAGER/SUPERVISOR	168,261.00	18,403.63	-	24,082.06	2,892.66	
		SAFETY, HEALTH, ECAP & DOT ASSISTANT/ANALYST/SPECIALIST, SR/EXP/PRN	131,631.21	18,860.70	-	11 206 56	1,588.38	s
		ELECTRIC OPERATIONS ANALYST/SPECIALIST, SR/EXP/PRN GENERAL COUNSEL SR. MGR/MANAGER/SUPERVISOR	109,575.23 85,773.44	10,036.19 7,143.06	-	11,286.56	1,938.14	
		ELECTRIC OPERATIONS OPERATOR/DISPATCHER/OPERATOR/SR/EXP/PRN	110,610.25	7,143.00	-	126,101.53	864.34	
		GENERATION ANALYST/SPECIALIST, SR/EXP/PRN	161,445.90	13,912.15	-	11,807.82	123.68	
		ELECTRIC OPERATIONS LINEMAN/TROUBLEMAN		13,912.13	-	62,343.14		
		ELECTRIC OPERATIONS CINEMAN/TROUBLEMAN ELECTRIC OPERATIONS CREW FOREMAN/LEADER	124,995.09 136,461.80	-	-	90,464.40	496.30	,
		ELECTRIC OPERATIONS CREW FOREMAN/LEADER ELECTRIC OPERATIONS ESTIMATOR/SR/EXP/PRN	121,509.64	-	-	60,756.30	422.24	1
		ELECTRIC OPERATIONS ESTIMATOR/SR/EXP/PRN ELECTRIC OPERATIONS LINEMAN/TROUBLEMAN	121,509.64		-	100,496.75	4.22.24	•
		ELECTRIC OPERATIONS LINEMAN/TROUBLEMAN ELECTRIC OPERATIONS ANALYST/SPECIALIST, SR/EXP/PRN	136,278.66	15,312.26	-	22,544.04	3,520.25	5
		ELECTRIC OPERATIONS ANALTST/SPECIALIST, SK/EAP/PRN ELECTRIC OPERATIONS ENGINEER/ASSOC/SR/EXP/PRN	125,339.42	13,312.20	-	3,428.17	3,320.23 84.20	
		STRATEGY & POLICY ASST/TRADER/POLICY ANALYST/SPECIALIST, SR/EXP/PRN	146,272.80	20,826.40	-	3,428.17	926.85	
		IT CREW FOREMAN/LEADER/CREW/FOREMAN	133,332.08	20,820.40		100,297.28	720.00	,
		GAS OPERATIONS SR. MGR/MANAGER/SUPERVISOR	169,082.76	24,768.67	4,692.42	7,200.00	8,927.39	<u>.</u>
		SUPPLY CHAIN/MATERIALS ANALYST/SPECIALIST, SR/EXP/PRN	149,225.20	12,888.25	4,072.42	7,200.00	1,278.92	
		ELECTRIC OPERATIONS ENGINEER/SR/EXP/PRN	135,347.86	11,680.59		24,082.57	4,200.08	
		CUSTOMER CARE AND CRE ANALYST/SPECIALIST, SR/EXP/PRN	154,572.86	13,346.62	-	359.55	27,946.39	
		ELECTRIC OPERATIONS JOURNEYMAN/TECHNICIAN/SR/EXP/PRN	117,620.37	15,540.02		89,204.53	286.04	
		ELECTRIC OPERATIONS SR. MGR/MANAGER/SUPERVISOR	137,788.66	14,288.16		37,828.12	1,643.11	
		ELECTRIC OPERATIONS ENGINEER/ASSOC/SR/EXP/PRN	126,316.68	11,200.10		93,615.73	1,886.67	
		GAS OPERATIONS ANALYST/SPECIALIST, SR/EXP/PRN	129,066.64	11,162.14	_	13,118.50	25.00	
		FINANCE AND RISK SR. MGR/MANAGER/SUPER VISOR	35,643.85	5,241.08	_	5,751.41	280.85	
		POWER GENERATION SR. MGR/MANAGER/SUPERVISOR	158,067.54	16,390.14	_	3,670.85	1,503.10	
		SAFETY, HEALTH, ECAP & DOT SR. MGR/MANAGER/SUPERVISOR	181,264.62	23,329.19	10,196.46	4,200.00	19,550.88	
		GENERATION SR. MGR/MANAGER/SUPER VISOR	146,502.32	15,320.41	-	55,967.18	-	
		SAFETY, HEALTH, ECAP & DOT ASSISTANT/ANALYST/SPECIALIST, SR/EXP/PRN	142,071.16	12,274.91	_	3,382.93	_	
		ELECTRIC OPERATIONS ANALYST/SPECIALIST, SR/EXP/PRN	142,212.80	12,146.88	_	127,935.04	_	
		ELECTRIC OPERATIONS LINEMAN/TROUBLEMAN	119,636.51		-	94,876.23		
		HUMAN RESOURCES SR. MGR/MANAGER/SUPERVISOR	170,261.54	20,022.19	-	57,414.13	2,834.73	3
		HUMAN RESOURCES ANALYST/SPECIALIST, SR/EXP/PRN	107,394.21	11,090.55	-	8,144.06	7,744.11	
		SHARED SERVICES ANALYST/SPECIALIST, SR/EXP/PRN	127,346.00	10,990.06	-	1,925.66	3,696.92	
		GAS OPERATIONS ANALYST/SPECIALIST, SR/EXP/PRN	66,190.26	7,958.07	-	9,545.11	1,348.38	
		ELECTRIC OPERATIONS CREW FOREMAN/LEADER	124,925.49	-	-	52,669.76	63.09	
		SHARED SERVICES ANALYST/SPECIALIST, SR/EXP/PRN	159,192.00	13,775.08		4,726.57	5,089.81	1
		POWER GENERATION ANALYST/SPECIALIST, SR/EXP/PRN	160,776.00	13,912.15		5,189.83	2,786.04	
		IT ASSISTANT/ANALYST/SPECIALIST/SR/EXP/PRN	142,463.54	18,847.03	358.20	10,000.00	462.00)
		FINANCE AND RISK ASSISTANT/ANALYST/SPECIALIST, SR/EXP/PRN	134,260.04	11,598.81		100.00		
		ELECTRIC OPERATIONS LINEMAN/TROUBLEMAN	31,411.00			36,666.20		
		ELECTRIC OPERATIONS LEAD TECHNICIAN/OPERATOR	153,708.04			58,367.13		
		GAS OPERATIONS LEADER/CREW/FOREMAN	128,452.17		-	33,832.99	126.44	1
		STRATEGY & POLICY ASST/TRADER/POLICY ANALYST/SPECIALIST, SR/EXP/PRN	124,172.64	10,537.96	-	1,058.88	-	
		GENERATION DIRECTOR/SR. DIRECTOR/CHIEF	226,610.50	79,772.44	21,359.95	12,172.50	17,423.82	2
		ELECTRIC OPERATIONS LINEMAN/TROUBLEMAN	119,529.97	-	-	147,530.85	-	
		GAS OPERATIONS SR. MGR/MANAGER/SUPERVISOR	104,452.73	12,445.54	-	29,291.21	230.42	2
		ELECTRIC OPERATIONS INSPECTOR/OPERATOR	123,537.94	-	-	82,285.45	-	
		ELECTRIC OPERATIONS SR. MGR/MANAGER/SUPERVISOR	147,780.04	15,339.06		103,896.14	5,453.59	•
		GAS OPERATIONS SR. MGR/MANAGER/SUPERVISOR	123,577.02	12,660.02		49,280.31	7,971.79	•
		CUSTOMER CARE AND CRE SR. PROGRAM/PROJECT MGR/MGR/SUPERVISOR	152,627.09	21,625.06		5,299.86	3,713.47	7
		GENERATION DIRECTOR/SR. DIRECTOR/CHIEF	209,884.51	60,139.90	10,901.07	16,561.72	27,930.95	5
		ELECTRIC OPERATIONS INSPECTOR/OPERATOR	122,700.67			200,906.09		
		GAS/ELECTRIC OPERATIONS SPECIALIST/SR/EXP/PRN	129,610.00	-	-	56,153.55	4,656.96	5

 INITIALS	OCCUPATION	BASE COMPENSATION PAYMENTS (1)	INCENTIVE PAYMENTS (2)	LONG TERM INCENTIVE PROGRAM PAYMENTS (3)	OTHER PAYMENTS (4)	EXPENSE REIMBURSEMENTS (5)	NOTES
	GAS OPERATIONS SR. MGR/MANAGER/SUPERVISOR	178,269.36	18,485.86	-	3,577.05	1,031.1	1
	ELECTRIC OPERATIONS COORDINATOR/SR/EXP/PRN	131,844.37		-	74,728.48	-	
	ELECTRIC OPERATIONS DIRECTOR/SR. DIRECTOR/CHIEF	167,029.71	40,548.61	-	900.00	18,884.34	4
	ELECTRIC OPERATIONS ANALYST/SPECIALIST, SR/EXP/PRN	134,407.72	-	-	20,697.30	1,045.18	
	GENERAL COUNSEL CHIEF COUNSEL	184,151.64	63,528.09	18,695.95	-	440.75	
	ELECTRIC OPERATIONS SR. MGR/MANAGER/SUPERVISOR	64,911.25	6,909.46	-	10,088.18	1,743.15	5
	GAS OPERATIONS ANALYST/SPECIALIST, SR/EXP/PRN	125,784.00	10,884.25	-			
	SHARED SERVICES PLANNER/SURVEYOR/SENIOR/PRINCIPAL	159,192.00	13,775.08	-	2,824.42	713.62	
	ELECTRIC OPERATIONS LINEMAN/TROUBLEMAN	121,891.32	12 240 40	-	93,304.29	7,242.4	
	ELECTRIC OPERATIONS SR. MGR/MANAGER/SUPERVISOR	128,919.76	13,368.49	-	102,551.47	200.12	
	FINANCE AND RISK SR. MGR/MANAGER/SUPERVISOR ELECTRIC OPERATIONS CREW FOREMAN/LEADER	170,006.16 133,647.06	22,324.45	1,107.36	3,305.85 12,401.60	2,339.4	8
	ELECTRIC OPERATIONS CREW FOREMAIN/LEADER ELECTRIC OPERATIONS OPERATOR/DISPATCHER/OPERATOR/SR/EXP/PRN	119,938.97		-	39,753.03	100.00	0
	SHARED SERVICES ANALYST/SPECIALIST, SR/EXP/PRN	174,461.30	22,610.70	6,907.14	1,891.47	4,214.6	
	ELECTRIC OPERATIONS ENGINEER/SR/EXP/PRN	158,327.99	14,382.03	0,507.14	46,925.48	1,281.3	
	GENERATION DIRECTOR/SR. DIRECTOR/CHIEF	225,695.54	79,621.72	22,354.18	4,104.00	27,341.00	
	ELECTRIC OPERATIONS LINEMAN/TROUBLEMAN	111,808.08	79,021.72	22,334.10	104,117.10	4,209.13	
	ELECTRIC OPERATIONS LINEMAN/TROUBLEMAN ELECTRIC OPERATIONS SR. MGR/MANAGER/SUPERVISOR	150,088.71	16,160.78	-	16,164.67	9,716.10	
	GAS OPERATIONS ANALYST/SPECIALIST, SR/EXP/PRN	129,205.42	12,636.05	-	2,888.96	9,716.10	
	CUSTOMER CARE AND CRE SR. PROGRAM/PROJECT MGR/MGR/SUPERVISOR	159,497.96	16,530.57	-	2,500.00	1,061.08	
	SAFETY, HEALTH, ECAP & DOT ASSISTANT/ANALYST/SPECIALIST, SR/EXP/PRN	114,328.69	17,015.22	-	2,500.00 17,613.66	1,061.08	o
	ELECTRIC OPERATIONS ESTIMATOR/SR/EXP/PRN	86,965.27	17,013.22	-	5,003.31	42.3	4
	GAS OPERATIONS ANALYST/SPECIALIST, SR/EXP/PRN	143,871.96	16,122.47		2,919.71	1,234.85	
	GAS OPERATIONS CREW FOREMAN/LEADER	132,446.26	10,122.47		47,345.08	1,254.0.	,
	CUSTOMER CARE AND CRE ANALYST/SPECIALIST, SR/EXP/PRN	152,960.04	13,210.83		1,500.00	2,475.77	2
	SAFETY, HEALTH, ECAP & DOT SR. MGR/MANAGER/SUPERVISOR	135,539.16	14,049.32		2,750.00	4,619.20	
	POWER GENERATION ANALYST/SPECIALIST, SR/EXP/PRN	130,817.90	16,945.91		8,663.50	13,722.40	
	ELECTRIC OPERATIONS ANALYST/SPECIALIST, SR/EXP/PRN	128,175.80	11,555.38		3,411.06	8,120.7	
	IT ASSISTANT/ANALYST/SPECIALIST/SR/EXP/PRN	128,974.96	11,139.28		1,997.16	203.38	
	IT SR. MGR/MANAGER/SUPERVISOR	163,852.86	18,904.52		2,500.00	60.12	
	IT ASSISTANT/ANALYST/SPECIALIST/SR/EXP/PRN	148,082.70	12,789.57		2,500.00	63.80	
	STRATEGY & POLICY ASST/TRADER/POLICY ANALYST/SPECIALIST, SR/EXP/PRN	155,897.54	19,907.83	_	3,328.68	6,969.93	
	ELECTRIC OPERATIONS ENGINEER/SR/EXP/PRN	150,804.00	13,049.27		12,860.70	0,505.5	-
	ELECTRIC OPERATIONS ENGINEER/ASSOC/SR/EXP/PRN	112,464.68	13,013.27		30,305.35	_	
	ELECTRIC OPERATIONS ESTIMATOR/SR/EXP/PRN	117,605.70		_	100,772.97	_	
	GENERATION ANALYST/SPECIALIST, SR/EXP/PRN	160,776.01	14,141.18		39,588.28	2,307.43	3
	ELECTRIC OPERATIONS PROGRAM/PROJECT MGR/SR/EXP/PRN	150,716.00	13,039.12	_	37,300.20	1,761.43	
	ELECTRIC OPERATIONS OPERATOR/DISPATCHER/OPERATOR/SR/EXP/PRN	86,855.51		_	44,468.95	1,930.9	
	GAS OPERATIONS LEADER/CREW/FOREMAN	144,434.56		-	48,441.36	-	
	SAFETY, HEALTH, ECAP & DOT SR. MGR/MANAGER/SUPERVISOR	165,034.04	17,108.85	-	2,093.00	3,598.22	2
	ELECTRIC OPERATIONS ANALYST/SPECIALIST, SR/EXP/PRN	139,791.62	18,048,97	_	338.30	6,913.8	
	ELECTRIC OPERATIONS ESTIMATOR/SR/EXP/PRN	54,330.41	,	_	360.60	67.20	
	ELECTRIC OPERATIONS LINEMAN/TROUBLEMAN	111,457.63		_	149,500.27	-	
	ELECTRIC OPERATIONS ENGINEER/ASSOC/SR/EXP/PRN	129,471.82		_	73,389.26		
	SAFETY, HEALTH, ECAP & DOT ASSISTANT/ANALYST/SPECIALIST, SR/EXP/PRN	134,291.96	11,601.56	-	2,100.00		
	ELECTRIC OPERATIONS SR. MGR/MANAGER/SUPERVISOR	100,940.59	19,457.91	-	85,709.26	-	
	POWER GENERATION ANALYST/SPECIALIST, SR/EXP/PRN	150,596.16	13,025.29	-	13,653.05	7,532.24	4
	ELECTRIC OPERATIONS SR. MGR/MANAGER/SUPERVISOR	121,518.50	15,027.63	-	61,730.50	18,094.20	
	ELECTRIC OPERATIONS ENGINEER/SR/EXP/PRN	150,804.00	13,049.27	-	326.25	365.98	
	STRATEGY & POLICY ASST./TRADER/POLICY ANALYST/SPECIALIST, SR/EXP/PRN	127,673.81	12,039.38	-	18,516.76	43.86	
	ELECTRIC OPERATIONS LINEMAN/TROUBLEMAN	129,177.29	-	-	190,111.46	2,568.88	8
	SHARED SERVICES SR. MGR/MANAGER/SUPERVISOR	165,687.68	21,476.47	-	6,028.21	11,725.6	1
	ELECTRIC OPERATIONS ANALYST/SPECIALIST, SR/EXP/PRN	140,443.84	12,133.02	-	3,000.00	1,219.3	1
	GENERATION SR. MGR/MANAGER/SUPER VISOR	173,189.14	17,954.28	-	37,700.29	9,993.4	5
	ELECTRIC OPERATIONS ENGINEER/SR/EXP/PRN	150,804.00	13,049.27	-	6,525.00	-	
	GENERATION SR. MGR/MANAGER/SUPER VISOR	186,628.80	19,350.13	-	53,970.28	3,185.82	2
	ELECTRIC OPERATIONS LINEMAN/TROUBLEMAN	114,263.02	-	-	166,147.61	10,985.42	2
	HUMAN RESOURCES ANALYST/SPECIALIST, SR/EXP/PRN	183,273.96	24,581.34	-	6,081.85	231.08	
	CUSTOMER CARE ADMINISTRATOR/SPECIALIST/SR/EXP/PRN	125,674.00	12,236.22	-	13,655.29	-	
	IT ASSISTANT/ANALYST/SPECIALIST/SR/EXP/PRN	191,133.34	24,781.40	-	50.00	1,202.05	5
	IT ASSISTANT/ANALYST/SPECIALIST/SR/EXP/PRN	179,296.34	23,234.27	3,486.33	8,745.36	-	
	ELECTRIC OPERATIONS/HUMAN RESOURCES INSTRUCTOR/SR/EXP/PRN			-,		0.50	_
	ELECTRIC OPERATIONS/HUMAN RESOURCES INSTRUCTOR/SR/EAP/PRIN	116,672.71	11,008.82		9,213.22	85.36	0

AST NAME	INITIALS	OCCUPATION	BASE COMPENSATION PAYMENTS (1)	INCENTIVE PAYMENTS (2)	LONG TERM INCENTIVE PROGRAM PAYMENTS (3)	OTHER PAYMENTS (4)	EXPENSE REIMBURSEMENTS (5)	NOTES
		ELECTRIC OPERATIONS SR. MGR/MANAGER/SUPERVISOR	194,500.96	19,937.00	-	33,142.97	2,610.92	
		GAS OPERATIONS ANALYST/SPECIALIST, SR/EXP/PRN	110,185.88	15,960.90	-	3,000.00	12,638.70	
		SUPPLY CHAIN/MATERIALS ANALYST/SPECIALIST, SR/EXP/PRN	164,222.67	16,436.51	-	-	-	
		GENERATION INSTRUCTOR/SR/EXP/PRN	180,100.46	18,670.78	-	21,555.76	-	
		ELECTRIC OPERATIONS SR. MGR/MANAGER/SUPERVISOR	170,638.50	17,417.51	-	350.00	3,319.72	
		GENERATION LEAD/FOREMAN	134,413.37		-	68,050.03	-	
		ELECTRIC OPERATIONS ANALYST/SPECIALIST, SR/EXP/PRN	134,008.54	11,578.60	-	52,057.92	11,595.98	
		FINANCE AND RISK ASSISTANT/ANALYST/SPECIALIST, SR/EXP/PRN	124,074.82	10,610.67	-	4,536.70	1,751.46	
		CUSTOMER CARE ADMINISTRATOR/SPECIALIST/SR/EXP/PRN	132,682.98	11,641.13	-	2,592.60	-	
		ELECTRIC OPERATIONS LINEMAN/TROUBLEMAN	103,422.20		-	142,216.26	31.47	
		GAS OPERATIONS ANALYST/SPECIALIST, SR/EXP/PRN	129,246.64	11,161.29	-	1,000.00	-	
		ELECTRIC OPERATIONS LEAD TECHNICIAN/OPERATOR	128,610.34	•	-	46,776.11	-	
		ELECTRIC OPERATIONS LEAD TECHNICIAN/OPERATOR	129,645.73		-	53,095.98	-	
		ELECTRIC OPERATIONS LINEMAN/TROUBLEMAN	111,748.05		-	144,365.98	-	
		GAS OPERATIONS ANALYST/SPECIALIST, SR/EXP/PRN	158,760.46	20,520.75	-	2,000.00	2,246.34	
		ELECTRIC OPERATIONS CREW FOREMAN/LEADER	131,099.24	-	-	189,207.35	-	
		CUSTOMER CARE AND CRE ANALYST/SPECIALIST, SR/EXP/PRN	114,417.63	12,814.26	687.05	-	904.89	
		CUSTOMER CARE AND CRE SR. PROGRAM/PROJECT MGR/MGR/SUPERVISOR	174,832.94	22,599.53	-	27,500.00	6,560.10	
		T ASSISTANT/ANALYST/SPECIALIST/SR/EXP/PRN	138,877.00	14,445.04	-	35,572.10	540.00	
		GENERATION ANALYST/SPECIALIST, SR/EXP/PRN	62,044.57	11,442.65	-	268,743.27	-	
		ELECTRIC OPERATIONS SR. MGR/MANAGER/SUPERVISOR	199,089.46	20,633.89	-	4,517.28	236.00	
		GENERATION ANALYST/SPECIALIST, SR/EXP/PRN	173,796.00	15,239.72	-	19,232.35	1,527.22	
		GAS OPERATIONS DIRECTOR/SR. DIRECTOR/CHIEF	216,334.64	78,360.33	19,123.04	1,500.00	30,771.66	
		T ASSISTANT/ANALYST/SPECIALIST/SR/EXP/PRN	-	-		17,660.70	-	
		CUSTOMER CARE AND CRE SR. PROGRAM/PROJECT MGR/MGR/SUPERVISOR	182,715.66	23,677.37	9,483.12		232.84	
		GENERATION LEAD/FOREMAN	131,051.56	-	_	177,073.15	-	
		SUPPLY CHAIN/MATERIALS ANALYST/SPECIALIST, SR/EXP/PRN	124,839.43	11,681.72	-	4,000.00	306.16	
		SUPPLY CHAIN/MATERIALS ANALYST/SPECIALIST, SR/EXP/PRN	143,259.72	18,530.96	-	8,190.00	-	
		ELECTRIC OPERATIONS SR. MGR/MANAGER/SUPERVISOR	143,974.77	8,307.48	-	19,844.70	2,252.96	
		FINANCE AND RISK ASSISTANT/ANALYST/SPECIALIST, SR/EXP/PRN	153,937.84	19,767.15	-	1,050.00	3,889.76	
		CUSTOMER CARE AND CRE ANALYST/SPECIALIST, SR/EXP/PRN	170,193.49	21,946.32	-	325.00	2,403.26	
		GAS OPERATIONS ANALYST/SPECIALIST, SR/EXP/PRN	136,296.72	11,334.00	-	500.00	2,203.89	
		ELECTRIC OPERATIONS SR. MGR/MANAGER/SUPERVISOR	131,527.30	13,724.10	_	12,732.42	929.71	
		T ASSISTANT/ANALYST/SPECIALIST/SR/EXP/PRN	140,551.34	12,142.31		4,800.00	_	
		FINANCE AND RISK SR. MGR/MANAGER/SUPERVISOR	202,376.34	26,380.79	8,209.98	979.24	53.97	
		ELECTRIC OPERATIONS ANALYST/SPECIALIST, SR/EXP/PRN	168,234.00	14,542.46	-	883.85	5,656.45	
		ELECTRIC OPERATIONS SR. MGR/MANAGER/SUPERVISOR	186,076.70	24,109.72		19,079.20	2,177.45	
		ELECTRIC OPERATIONS CREW FOREMAN/LEADER	131,975.62		_	51,891.32	78.88	
		T ASSISTANT/ANALYST/SPECIALIST/SR/EXP/PRN	166,003.14	21,511.66	1,661.04	11,893.64	2,035.53	
		CUSTOMER CARE AND CRE ANALYST/SPECIALIST, SR/EXP/PRN	124,639.36	10,646.01	-	2,000.00	183.86	
		GAS OPERATIONS ANALYST/SPECIALIST, SR/EXP/PRN	123,251.33	10,488.33		1,462.36	1,460.86	
		GENERAL COUNSEL SR. MGR/MANAGER/SUPER VISOR	81,989.79	19,610.13	-	190,555.71	148.12	
		T CREW FOREMAN/LEADER/CREW/FOREMAN	129,474.58	17,010.13		33,651.90	170.12	
		GENERATION LEAD/FOREMAN	28,623.60		-	74,843.00	-	
		STRATEGY & POLICY SR. MGR/MANAGER/SUPERVISOR	191,684.50	24,833.04	13,008.33	8,300.00	2,019.21	
		GAS OPERATIONS ANALYST/SPECIALIST, SR/EXP/PRN	191,684.50	24,833.04 14,172.61	15,008.33	8,300.00 6,596.90	10,959.99	
		ELECTRIC OPERATIONS ANALYST/SPECIALIST, SR/EXP/PRN	187,812.00	16,251.62	-	4,674.72	3,654.93	
		SAFETY, HEALTH, ECAP & DOT SR. MGR/MANAGER/SUPERVISOR	148,979.78	16,251.62	-	2,750.00	3,654.93 1,577.04	
		STRATEGY & POLICY ASST/TRADER/POLICY ANALYST/SPECIALIST, SR/EXP/PRN	131,108.16	11,344.95	-	5,000.00	1,274.23	
		STRATEGY & POLICY ASST/TRADER/POLICY ANALYST/SPECIALIST, SR/EXP/PRN ELECTRIC OPERATIONS LINEMAN/TROUBLEMAN	131,108.16	11,344.95	-	164,396.25	431.30	
		ELECTRIC OPERATIONS LINEMAN/TROUBLEMAN GAS OPERATIONS SR. MGR/MANAGER/SUPERVISOR	118,283.70	19,885.97	1,773.09	164,396.25 72.11	431.30 84.68	
		SUPPLY CHAIN/MATERIALS ANALYST/SPECIALIST, SR/EXP/PRN	102,489.53	19,885.97	1,7/3.09	10,102.88	1,555.50	
		SUPPLY CHAIN/MATERIALS ANALYST/SPECIALIST, SR/EXP/PRN IT DIRECTOR/SR. DIRECTOR/CHIEF	102,489.53 171,237.80	11,982.82 81,178.97	18,782.74	10,102.88 99,758.86	1,555.50 251.50	
					18,782.74			
		FINANCE AND RISK ASSISTANT/ANALYST/SPECIALIST, SR/EXP/PRN	147,880.86	19,161.23	21 002 20	1,500.00	235.54	
		ELECTRIC OPERATIONS DIRECTOR/SR. DIRECTOR/CHIEF	71,159.00	29,732.89	21,892.30	38,767.29	917.36	
		SHARED SERVICES ANALYST/SPECIALIST, SR/EXP/PRN	114,358.45	9,869.23	-	3,203.52	3,415.65	
		STRATEGY & POLICY DIRECTOR/SR. DIRECTOR/CHIEF	198,461.04	65,513.29	7,924.95	1,750.00	775.41	
		SUPPLY CHAIN/MATERIALS SR. MGR/MANAGER/SUPERVISOR	149,437.67	21,720.08	5,277.33	2,187.50	1,577.89	
		GENERATION CONTROL TECHNICIAN	12,990.60	***********	-	16,940.33	-	
		ELECTRIC OPERATIONS SR. MGR/MANAGER/SUPERVISOR	169,796.04	18,806.60	-	63,913.73	-	
		ELECTRIC OPERATIONS ENGINEER/ASSOC/SR/EXP/PRN	122,032.58	-	-	17,296.05	-	
		GAS OPERATIONS LEADER/FOREMAN	139,023.25	-	-	40,914.13	-	
		ELECTRIC OPERATIONS ANALYST/SPECIALIST, SR/EXP/PRN	111,806.70	9,262.69	-	38,755.86	-	

IAME	INITIALS	OCCUPATION	BASE COMPENSATION PAYMENTS (1)	INCENTIVE PAYMENTS (2)	LONG TERM INCENTIVE PROGRAM PAYMENTS (3)	OTHER PAYMENTS (4)	EXPENSE REIMBURSEMENTS (5)	NOTES
		OFFICE OF PRESIDENT & CEO & COO ASST./ANALYST/SPECIALIST, SR/EXP/PRN	133,034.33	11,915.60	-	9,192.76	99.45	;
		FINANCE AND RISK ASSISTANT/ANALYST/SPECIALIST, SR/EXP/PRN	142,762.50	12,343.24	-	1,550.00	8,991.60)
		ELECTRIC OPERATIONS ENGINEER/SR/EXP/PRN	119,995.82	11,260.02	-	4,974.61	-	
		SAFETY, HEALTH, ECAP & DOT ASSISTANT/ANALYST/SPECIALIST, SR/EXP/PRN	177,016.66	22,951.11	-	-	6,865.68	
		T ASSISTANT/ANALYST/SPECIALIST/SR/EXP/PRN	139,968.71	12,095.20	-	-	-	
		ELECTRIC OPERATIONS ANALYST/SPECIALIST, SR/EXP/PRN	125,784.00	10,884.25	-	2,492.04	1,768.17	
		STRATEGY & POLICY SR. MGR/MANAGER/SUPERVISOR	149,918.28	18,806.82	1,450.71	5,025.00		
		CUSTOMER CARE AND CRE ANALYST/SPECIALIST, SR/EXP/PRN	133,556.50	11,538.02	-	3,000.00	23,479.67	
		ELECTRIC OPERATIONS CREW FOREMAN/LEADER	130,064.59	•	-	137,187.98	-	
		ELECTRIC OPERATIONS CREW FOREMAN/LEADER	131,494.04	-	-	34,700.98	-	
		ELECTRIC OPERATIONS JOURNEYMAN/TECHNICIAN/SR/EXP/PRN	132,137.92	-	-	60,930.64	-	
		ELECTRIC OPERATIONS LINEMAN/TROUBLEMAN	119,274.76	•	-	147,723.70	-	
		GAS OPERATIONS LEADER/CREW/FOREMAN	135,697.36	-	-	50,978.97	-	
		GENERATION SR. MGR/MANAGER/SUPERVISOR	156,482.36	16,226.64	-	43,102.04	-	
		SHARED SERVICES ANALYST/SPECIALIST, SR/EXP/PRN	148,113.50	19,188.35	-	5,963.78	18,169.16	•
		POWER GENERATION LEAD/LEADER/CREW/FOREMAN	124,545.65	•	-	94,986.44	-	
		SHARED SERVICES LAND AGENT/CONSULTANT/SENIOR/EXPERT/PRINCIPAL	111,824.38	-	-	23,769.90	404.61	
		ELECTRIC OPERATIONS CREW FOREMAN/LEADER	130,802.22	14 700 27	-	100,097.08		
		GENERATION ANALYST/SPECIALIST, SR/EXP/PRN	166,260.00	14,709.25	-	51,014.11		
		GAS OPERATIONS LEADER/CREW/FOREMAN	59,160.19	-	-	14,211.45		
		T ADMINISTRATOR/SPECIALIST/SR/EXP/PRN	119,588.75	11,213.11	-	8,441.66	2,397.15	
		ELECTRIC OPERATIONS LEAD TECHNICIAN/OPERATOR	136,366.36	-	-	137,864.49	10,925.80	
		SHARED SERVICES PLANNER/SURVEYOR/SENIOR/PRINCIPAL	159,192.00	13,775.08	-	19,745.74	446.00	
		SHARED SERVICES ANALYST/SPECIALIST, SR/EXP/PRN	140,238.00	12,134.98	-	2,687.76	2,198.71	
		ELECTRIC OPERATIONS LINEMAN/TROUBLEMAN	119,442.06	•	-	58,995.91	2,334.19	'
		ELECTRIC OPERATIONS LINEMAN/TROUBLEMAN	73,461.11	-	-	55,382.56		
		POWER GENERATION LEAD/LEADER/CREW/FOREMAN	128,862.50	-	-	24,428.00	105.43	
		GAS/ELECTRIC OPERATIONS SPECIALIST/SR/EXP/PRN	129,338.89	-	-	80,348.14		
		GAS OPERATIONS SR. MGR/MANAGER/SUPERVISOR	142,789.94	19,649.63	-	10,222.56	4,429.76	
		GAS OPERATIONS ANALYST/SPECIALIST, SR/EXP/PRN	156,427.52	13,610.28	-	-	2,929.34	
		ELECTRIC OPERATIONS SR. MGR/MANAGER/SUPERVISOR GENERATION TECHNICIAN/OPERATOR	127,408.10 26,723.70	13,134.83	-	15,996.42 31,738.79	7.00	,
					-		-	
		GAS OPERATIONS ANALYST/SPECIALIST, SR/EXP/PRN	140,892.68	17,718.81	-	3,000.00	-	
		ELECTRIC OPERATIONS ANALYST/SPECIALIST, SR/EXP/PRN ELECTRIC OPERATIONS ENGINEER/ASSOC/SR/EXP/PRN	145,398.54		-	114,531.19	-	
			120 110 00	-	-	18,069.88	0.555.40	
		ELECTRIC OPERATIONS ANALYST/SPECIALIST, SR/EXP/PRN FINANCE AND RISK DIRECTOR/SR. DIRECTOR/CHIEF	130,119.80 204,000.00	11,244.11 76,701.30	11,584.71		9,565.48	
		ELECTRIC OPERATIONS SR. MGR/MANAGER/SUPERVISOR	151,454.74	19,418.42	11,364./1	36,693.33	2,901.55 16,447.14	
		T ASSISTANT/ANALYST/SPECIALIST/SR/EXP/PRN	160,063.52	20,690.36	-	3,000.00	52,467.57	
		ELECTRIC OPERATIONS LINEMAN/TROUBLEMAN	101,253.58	20,090.30	-	79,052.47	32,407.37	
		SHARED SERVICES SR. MGR/MANAGER/SUPERVISOR	154,977.96	16.066.25	-	2,537.21	9 500 97	
		SHARED SERVICES SR. MGR/MANAGER/SUPERVISOR [T ASSISTANT/ANALYST/SPECIALIST/SR/EXP/PRN	154,977.96 11,203.50	16,066.35	-	2,537.21 12,554.38	8,500.87	
		GAS OPERATIONS DIRECTOR/SR. DIRECTOR/CHIEF	182,822.61	67,659.99	30,153.65	12,554.38 267.75	15,483.13	
		GAS OPERATIONS DIRECTOR/SR. DIRECTOR/CHIEF ELECTRIC OPERATIONS ANALYST/SPECIALIST, SR/EXP/PRN	182,822.61	17,063.63	30,153.65	8,192.27	15,483.13	
		T ASSISTANT/ANALYST/SPECIALIST/SR/EXP/PRN	89,434.11	11,345.61	-	29,234.36	1,749.12	
		ELECTRIC OPERATIONS ANALYST/SPECIALIST, SR/EXP/PRN	161,640.00	14,713.62	-	16,657.83	1,582.02	
		GAS OPERATIONS ANALYST/SPECIALIST, SR/EXP/PRN	168,792.00	14,713.62	-	311.32	1,582.02 5,080.72	
		GAS OPERATIONS ANALYST/SPECIALIST, SR/EXP/PRN GAS OPERATIONS ANALYST/SPECIALIST, SR/EXP/PRN	129,369.60	14,605.78	-	2,392.87	5,080.72	
		T CREW FOREMAN/LEADER/CREW/FOREMAN	129,369.60	11,031.13	-	75,331.79	-	
		ELECTRIC OPERATIONS CREW FOREMAN/LEADER	37,594.40		-	9,457.53	-	
		ELECTRIC OPERATIONS CREW FOREMAN/LEADER ELECTRIC OPERATIONS ESTIMATOR/SR/EXP/PRN	37,394.40 44,924.75		-	11,163.78	-	
		GENERAL COUNSEL ANALYST/SPECIALIST, SR/EXP/PRN	131,973.34	10,908.74	-	1,799.65	230.16	
		GAS OPERATIONS ANALYST/SPECIALIST, SR/EXP/PRN	168,201.28	14,375.49	-	3,500.00	3,642.37	
		CUSTOMER CARE AND CRE SR. MGR./MGR/SUPV/DIR/SR. DIR/CHIEF	187,321.41	68,984.94	7,952.04	26,074.42	13,492.95	
		ELECTRIC OPERATIONS SR. MGR/MANAGER/SUPERVISOR	187,321.41 125,821.96	17,135.25	7,932.04	14,652.81	13,492.95	
		ELECTRIC OPERATIONS SR. MGR/MANAGER/SUPERVISOR [T ASSISTANT/ANALYST/SPECIALIST/SR/EXP/PRN		17,135.25	-			
		I ASSISTANT/ANALYST/SPECIALIST/SR/EXP/PRN ELECTRIC OPERATIONS LINEMAN/TROUBLEMAN	150,411.65	17,395.69	-	7,189.33	2,512.61	
		ELECTRIC OPERATIONS LINEMAN/TROUBLEMAN SUPPLY CHAIN/MATERIALS ANALYST/SPECIALIST, SR/EXP/PRN	122,766.04	10,534.15	-	3,567.68	•	
		SUPPLY CHAIN/MATERIALS ANALYST/SPECIALIST, SR/EXP/PRN CUSTOMER CARE AND CRE SR. PROGRAM/PROJECT MGR/MGR/SUPERVISOR	122,766.04 127,254.16	10,534.15	-		- - 107.05	
		CUSTOMER CARE AND CRESK. PROGRAM/PROJECT MGR/MGR/SUPERVISOR ELECTRIC OPERATIONS SR. MGR/MANAGER/SUPERVISOR	127,254.16 117,978.91	12,902.90	-	10,780.30 4,842.22	5,487.05	
					-		6,397.82	
		GAS OPERATIONS SR. MGR/MANAGER/SUPER VISOR GENERATION PROTECT TECHNICIAN	204,007.86 124,798.25	26,369.25	4,203.41	5,000.00 58,353.13	5,584.56	,

ì	INITIALS	OCCUPATION	BASE COMPENSATION PAYMENTS (1)	INCENTIVE PAYMENTS (2)	LONG TERM INCENTIVE PROGRAM PAYMENTS (3)	OTHER PAYMENTS (4)	EXPENSE REIMBURSEMENTS (5)	NOTES
		ELECTRIC OPERATIONS ESTIMATOR/SR/EXP/PRN	127,310.19	-		2,944.84	-	
		STRATEGY & POLICY ASST/TRADER/POLICY ANALYST/SPECIALIST, SR/EXP/PRN	137,550.28	13,373.32	-	1,283.88	497.44	
		ELECTRIC OPERATIONS ANALYST/SPECIALIST, SR/EXP/PRN	160,883.16	13,799.97	-	500.00	-	
		HUMAN RESOURCES ANALYST/SPECIALIST, SR/EXP/PRN	109,346.41	19,562.45	-	26,543.95	225.07	
		POWER GENERATION ANALYST/SPECIALIST, SR/EXP/PRN	155,266.00	13,402.42	-	5,019.40	3,055.06	
		GAS OPERATIONS ANALYST/SPECIALIST, SR/EXP/PRN	124,041.11	12,477.12	-	29,087.16	8,288.06	
		ELECTRIC OPERATIONS LINEMAN/TROUBLEMAN	129,324.76		-	127,398.08	-	
		SAFETY, HEALTH, ECAP & DOT SR. MGR/MANAGER/SUPERVISOR	162,094.20	20,999.57	-	7,000.00	4,887.65	
		GENERATION PROTECT TECHNICIAN	120,284.40		-	58,667.29	-	
		GENERATION ANALYST/SPECIALIST, SR/EXP/PRN	18,465.21		-	21,767.16	1,824.68	
		STRATEGY & POLICY DIR./SUPPLY CHAIN/MATERIALS DIR./SR. DIR./CHIEF	218,796.66	78,700.64	21,963.64	4,860.00	1,237.05	
		GENERATION ANALYST/SPECIALIST, SR/EXP/PRN	173,796.00	15,038.80	-	23,749.95	1,309.99	
		ELECTRIC OPERATIONS ENGINEER/ASSOC/SR/EXP/PRN	123,509.99		-	11,949.05	-	
		T ASSISTANT/ANALYST/SPECIALIST/SR/EXP/PRN	147,200.17	12,720.08	-	-	-	
		GAS OPERATIONS SR. MGR/MANAGER/SUPERVISOR	158,951.16	20,603.29	-	2,000.00	5,939.42	
		ELECTRIC OPERATIONS ANALYST/SPECIALIST, SR/EXP/PRN	206,012.04	27,987.57	13,511.34	7,210.42	520.30	
		STRATEGY & POLICY DIR/SUPPLY CHAIN/MATERIALS DIR./SR. DIR./CHIEF	193,722.96	27,889.51	6,207.46	15,000.00	704.10	
		ELECTRIC OPERATIONS ANALYST/SPECIALIST, SR/EXP/PRN	177,216.00	15,334.72	-	12,790.32	3,270.17	
		GAS OPERATIONS ANALYST/SPECIALIST, SR/EXP/PRN	129,726.60	11,225.42	-	500.00	•	
		ELECTRIC OPERATIONS ANALYST/SPECIALIST, SR/EXP/PRN	197,196.00	17,063.63	-	5,922.68	203.00	
		ELECTRIC OPERATIONS ENGINEER/SR/EXP/PRN	156,432.00	13,733.60	-	25,707.10	404.56	
		ELECTRIC OPERATIONS ANALYST/SPECIALIST, SR/EXP/PRN	177,216.00	16,101.46	-	14,125.62	11,979.57	
		ELECTRIC OPERATIONS ANALYST/SPECIALIST, SR/EXP/PRN	173,796.00	15,038.80	-	601.30	3,803.65	
		ELECTRIC OPERATIONS ENGINEER/SR/EXP/PRN	136,449.77	12,930.44	-	100.00	275.32	
		GENERATION ANALYST/SPECIALIST, SR/EXP/PRN	173,796.00	15,038.80	-	5,577.08	2,598.90	
		POWER GENERATION ANALYST/SPECIALIST, SR/EXP/PRN	47,756.62	1,327.69	-	31,835.66	-	
		STRATEGY & POLICY ASST./TRADER/POLICY ANALYST/SPECIALIST, SR/EXP/PRN	142,484.54	18,468.89	-	3,000.00	2,628.78	
		ELECTRIC OPERATIONS ANALYST/SPECIALIST, SR/EXP/PRN	127,193.98	10,961.32	-	-	2,725.23	
		CUSTOMER CARE AND CRE ANALYST/SPECIALIST, SR/EXP/PRN	112,364.07	9,071.76	-	1,507.74	2,123.31	
		ELECTRIC OPERATIONS SR. MGR/MANAGER/SUPERVISOR	183,690.94	19,286.20	-	11,060.79	4,084.50	
		ELECTRIC OPERATIONS PROGRAM/PROJECT MGR/SR/EXP/PRN	136,358.00	11,767.79	-	298.24	610.56	
		ELECTRIC OPERATIONS CREW FOREMAN/LEADER	121,546.64		-	296,343.46	-	
		GAS OPERATIONS ANALYST/SPECIALIST, SR/EXP/PRN	58,121.37	6,793.79	-	10,505.33	155.45	
		ELECTRIC OPERATIONS SR. MGR/MANAGER/SUPERVISOR	129,218.66	13,392.39	-	11,245.90	5,432.29	
		CUSTOMER CARE AND CRE SR. PROGRAM/PROJECT MGR/MGR/SUPERVISOR	191,156.42	24,739.01	3,617.82	1,500.00	3,519.16	
		ELECTRIC OPERATIONS CREW FOREMAN/LEADER	129,222.57		-	88,681.97	-	
		ELECTRIC OPERATIONS ANALYST/SPECIALIST, SR/EXP/PRN	187,812.00	16,251.62	-	45,224.63	1,698.97	
		ELECTRIC OPERATIONS LINEMAN/TROUBLEMAN	72,605.24	-	-	212,476.56	2,358.92	
		ELECTRIC OPERATIONS ANALYST/SPECIALIST, SR/EXP/PRN	135,159.34	11,679.60	-	354.60	70.76	
		STRATEGY & POLICY ASST./TRADER/POLICY ANALYST/SPECIALIST, SR/EXP/PRN	138,147.34	18,724.07	-	8,808.88	548.27	
		GAS OPERATIONS ANALYST/SPECIALIST, SR/EXP/PRN	127,675.20	11,047.89	-	1,000.00	2,148.66	
		CUSTOMER CARE AND CRE SR. PROGRAM/PROJECT MGR/MGR/SUPERVISOR	152,715.06	19,774.19	-	5,785.09	7,822.30	
		ELECTRIC OPERATIONS LINEMAN/TROUBLEMAN	115,716.55	-	-	60,026.66	999.48	
		ELECTRIC OPERATIONS CREW FOREMAN/LEADER	109,661.18	-	-	20,269.20		
		CUSTOMER CARE AND CRE ANALYST/SPECIALIST, SR/EXP/PRN	184,197.64	23,856.87	-	600.00	3,219.14	
		ELECTRIC OPERATIONS ANALYST/SPECIALIST, SR/EXP/PRN	119,500.48	9,967.35	-	20,250.00	1,816.43	
		ELECTRIC OPERATIONS ANALYST/SPECIALIST, SR/EXP/PRN	161,992.20	22,106.08	-		2,307.88	
		STRATEGY & POLICY ASST./TRADER/POLICY ANALYST/SPECIALIST, SR/EXP/PRN	166,494.20	21,324.60	626.65	1,525.00	1,258.22	
		GAS OPERATIONS/FINANCE AND RISK ENGINEER/SR/EXP/PRN	131,998.44	11,261.69	-		1,226.64	
		SAFETY, HEALTH, ECAP & DOT ASSISTANT/ANALYST/SPECIALIST, SR/EXP/PRN	137,463.22	11,878.21	-	4,400.00	5,993.12	
		GAS OPERATIONS SR. MGR/MANAGER/SUPERVISOR	187,617.56	25,734.83	-	4,500.00	-	
		GENERAL COUNSEL SR. MGR/MANAGER/SUPERVISOR	156,346.96	21,028.17	4,334.22	2,704.92	99.03	
		ELECTRIC OPERATIONS SR. MGR/MANAGER/SUPERVISOR	159,578.30	16,526.02	-	82,802.07	4,240.29	
		ELECTRIC OPERATIONS SR. MGR/MANAGER/SUPERVISOR	163,694.40	16,952.29	6,386.22	40,081.58	9,714.90	
		ELECTRIC OPERATIONS ANALYST/SPECIALIST, SR/EXP/PRN	136,318.38	15,469.15	-	43,870.26	7,666.53	
		ELECTRIC OPERATIONS ANALYST/SPECIALIST, SR/EXP/PRN	130,619.86	11,287.32	-		107.88	
		FINANCE AND RISK ASSISTANT/ANALYST/SPECIALIST, SR/EXP/PRN	139,017.45	18,030.61	-	300.00	3,297.85	
		ELECTRIC OPERATIONS CREW FOREMAN/LEADER	130,511.06	-	-	96,863.95		
		FINANCE AND RISK DIRECTOR/SR. DIRECTOR/CHIEF	198,628.38	42,038.04	7,952.04	15,000.00	986.58	
		FINANCE AND RISK ASSISTANT/ANALYST/SPECIALIST, SR/EXP/PRN	123,435.97	10,419.42	-	5,000.00	4,723.55	
		CUSTOMER CARE AND CRE SR. PROGRAM/PROJECT MGR/MGR/SUPERVISOR	15,750.00	-	-		6,186.52	
		ELECTRIC OPERATIONS SR. MGR/MANAGER/SUPERVISOR	161,512.65	20,802.86	-	8,500.00	18,433.32	
		ELECTRIC OPERATIONS SR. MGR/MANAGER/SUPERVISOR	142,062.14	14,743.25	-	88,113.45	2,960.00	

ME	INITIALS	OCCUPATION	BASE COMPENSATION PAYMENTS (1)	INCENTIVE PAYMENTS (2)	LONG TERM INCENTIVE PROGRAM PAYMENTS (3)	OTHER PAYMENTS (4)	EXPENSE REIMBURSEMENTS (5)	NOTES
		IT ASSISTANT/ANALYST/SPECIALIST/SR/EXP/PRN	153,432.34	13,251.61	-	100.00	1,032.8	30
		ELECTRIC OPERATIONS SR. MGR/MANAGER/SUPERVISOR	52,965.24	18,189.88	-	52,389.00	131.0	
		GAS OPERATIONS ANALYST/SPECIALIST, SR/EXP/PRN	136,535.57	11,686.58	-	51,467.80	17,724.3	32
		SUPPLY CHAIN/MATERIALS SR. MGR/MANAGER/SUPERVISOR	182,321.64	23,620.07	8,939.87	5,000.00	-	
		ELECTRIC OPERATIONS CREW FOREMAN/LEADER	133,565.41	-	-	84,137.36	-	-
		ELECTRIC OPERATIONS SR. MGR/MANAGER/SUPERVISOR	173,061.70	22,725.71	-	18,587.30	8,984.3	
		IT SR. MGR/MANAGER/SUPERVISOR ELECTRIC OPERATIONS ANALYST/SPECIALIST, SR/EXP/PRN	153,539.96 134,456.54	19,899.25 11,600.71	-	7,500.00	23,502.2	
		ELECTRIC OPERATIONS ANALTST/SPECIALIST, SK/EAP/PRIN ELECTRIC OPERATIONS CREW FOREMAN/LEADER	33,853.44	11,000./1	-	3,000.00 9,695.10	1,521.4	+1
		SUPPLY CHAIN/MATERIALS SR. MGR/MANAGER/SUPERVISOR	159,490.04	16,529.77	-	33,494.64	166.9:	15
		ELECTRIC OPERATIONS ANALYST/SPECIALIST, SR/EXP/PRN	146,965.92	12,713.62	_	400.00	100.5	,5
		SUPPLY CHAIN/MATERIALS ANALYST/SPECIALIST, SNEAP/PRN	135,312.00	11,708.72		7,179.00		
		IT ASSISTANT/ANALYST/SPECIALIST/SR/EXP/PRN	153,374.70	13,246.64		7,175.00	12.0	10
		ELECTRIC OPERATIONS ESTIMATOR/SR/EXP/PRN	108,898.57	13,210.01	_	44,685.81	-	,,,
		ELECTRIC OPERATIONS CREW FOREMAN/LEADER	129,199.18		_	171,955.98	_	
		ELECTRIC OPERATIONS SR. MGR/MANAGER/SUPERVISOR	139,791.65	14,493.93	-	45,632.88	5,944.10	0
		ELECTRIC OPERATIONS ANALYST/SPECIALIST, SR/EXP/PRN	147,225.86	14,862.74	-	30,709.46	34,067.5	
		ELECTRIC OPERATIONS SR. MGR/MANAGER/SUPERVISOR	162,346.98	17,599.27	-	28,757.96	1,110.5	
		ELECTRIC OPERATIONS ANALYST/SPECIALIST, SR/EXP/PRN	136,290.76	11,700.55	-	1,633.57	_	
		ELECTRIC OPERATIONS ANALYST/SPECIALIST, SR/EXP/PRN	131,000.04	11,751.23	-	24,543.35	5,411.7	77
		SUPPLY CHAIN/MATERIALS ANALYST/SPECIALIST, SR/EXP/PRN	139,788.30	14,379.85	-	2,078.72	558.00	00
		GAS OPERATIONS SR. MGR/MANAGER/SUPERVISOR	22,395.34		-	9,992.97	50.0	00
		GAS OPERATIONS SR. MGR/MANAGER/SUPERVISOR	166,166.04	21,525.39	-	3,700.00	7,008.2	21
		GENERATION DIRECTOR/SR. DIRECTOR/CHIEF	216,500.84	78,375.41	12,727.77	11,539.55	9,711.89	39
		IT SR. MGR/MANAGER/SUPERVISOR	166,214.16	21,539.00	-	3,200.00	465.4	14
		CUSTOMER CARE AND CRE SR. PROGRAM/PROJECT MGR/MGR/SUPERVISOR	136,328.66	15,695.53	-	8,300.40	1,792.3	33
		ELECTRIC OPERATIONS SR. MGR/MANAGER/SUPERVISOR	176,029.34	22,804.89	3,322.08	23,373.92	1,293.5	
		IT CREW FOREMAN/LEADER/CREW/FOREMAN	109,948.65	•	-	35,806.03	48.9	98
		ELECTRIC OPERATIONS LINEMAN/TROUBLEMAN	122,129.86		-	140,068.80		
		ELECTRIC OPERATIONS ANALYST/SPECIALIST, SR/EXP/PRN	177,216.00	15,388.56		53,695.06	1,657.0	
		ELECTRIC OPERATIONS SR. MGR/MANAGER/SUPERVISOR	178,813.66	23,488.49	1,823.76	8,523.62	1,985.9	
		GAS OPERATIONS SR. MGR/MANAGER/SUPERVISOR IT DIRECTOR/SR. DIRECTOR/CHIEF	141,776.48	17,489.75	9,744.23	750.00	1,055.2	
			205,374.00	76,801.26		5,376.12	6,291.5	
		GAS OPERATIONS DIRECTOR/SR. DIRECTOR/CHIEF ELECTRIC OPERATIONS LINEMAN/TROUBLEMAN	228,822.64 103,657.43	80,069.86	24,831.55	2,178.50 96,598.11	1,420.1	18
		GENERATION ANALYST/SPECIALIST, SR/EXP/PRN	143,240.00	12,468.26	_	40,056.21		
		FINANCE AND RISK SR. MGR/MANAGER/SUPER VISOR	104,868.75	18,557.91	4,692.42	10,580.24	554.8	88
		GENERATION ANALYST/SPECIALIST, SR/EXP/PRN	156,726.50	13,539.68	1,022.12	43,402.71	331.5	
		GAS OPERATIONS DIRECTOR/SR. DIRECTOR/CHIEF	199,045.35	66,989.96	4,907.34	2,500.00	17,157.9	93
		STRATEGY & POLICY ASST./TRADER/POLICY ANALYST/SPECIALIST, SR/EXP/PRN	147,554.70	19,115.96	-	5,128.72	1,808.9	
		GENERATION PROCEDUE WRITER/PLANNER/SR/EXP/PRN	125,794.84	-	_	65,331.07	200.0	
		FINANCE AND RISK SR. MGR/MANAGER/SUPERVISOR	148,333.18	18,808.44	-	3,600.00	3,485.0	
		STRATEGY & POLICY SR. MGR/MANAGER/SUPERVISOR	201,095.14	26,066.01	3,322.08	2,100.00	965.6	
		SHARED SERVICES SR. MGR/MANAGER/SUPERVISOR	167,362.13	21,772.97	-	8,457.37	193.2	
		ELECTRIC OPERATIONS CREW FOREMAN/LEADER	109,416.68		-	54,772.52		
		SHARED SERVICES ANALYST/SPECIALIST, SR/EXP/PRN	119,706.28	12,064.89	-	29,541.56	2,406.5	59
		HUMAN RESOURCES SR. MGR/MANAGER/SUPERVISOR	161,460.00	16,765.60	-	74,971.86	1,579.9	96
		POWER GENERATION ANALYST/SPECIALIST, SR/EXP/PRN	13,398.00	-	-	40,113.77	2,088.4	
		ELECTRIC OPERATIONS LINEMAN/TROUBLEMAN	117,246.20	-	-	115,798.26	4,021.7	12
		GENERAL COUNSEL SENIOR COUNSEL	206,315.64	76,830.22	18,793.15	2,000.00	392.5	58
		ELECTRIC OPERATIONS LINEMAN/TROUBLEMAN	127,736.22	-	-	80,809.46	-	
		ELECTRIC OPERATIONS SR. MGR/MANAGER/SUPERVISOR	114,615.83	16,319.87	-	92,383.29	19,944.3	35
		ELECTRIC OPERATIONS INSPECTOR/OPERATOR	128,693.91	-	-	92,696.64	-	
		ELECTRIC OPERATIONS LINEMAN/TROUBLEMAN	122,917.69	•	-	198,517.59	1,465.30	80
		ELECTRIC OPERATIONS ENGINEER/ASSOC/SR/EXP/PRN	128,110.19		-	77,360.98		
		ELECTRIC OPERATIONS LINEMAN/TROUBLEMAN	126,050.55	14207.22	-	125,070.15	-	10
		GAS OPERATIONS ANALYST/SPECIALIST, SR/EXP/PRN	107,925.42	14,205.32	7.55.00	18,889.60	2,640.3	
		ELECTRIC OPERATIONS DIRECTOR/SR. DIRECTOR/CHIEF	205,035.66	35,389.36	7,656.30	19,188.54	28,378.9	14
		GAS OPERATIONS CREW FOREMAN/LEADER ELECTRIC OPERATIONS LINEMAN/TROUBLEMAN	125,145.55 99,968.36	•	-	75,306.29 140,887.49	•	
		ELECTRIC OPERATIONS LINEMAN/TROUBLEMAN ELECTRIC OPERATIONS ANALYST/SPECIALIST, SR/EXP/PRN	99,968.36 176,666.66	22.887.46	-	3,500.00	4,628.8	20
						5.500.00		
		ELECTRIC OPERATIONS LINEMAN/TROUBLEMAN	105,190.76		_	147,422.16	-,	

NAME	INITIALS	OCCUPATION	BASE COMPENSATION PAYMENTS (1)	INCENTIVE PAYMENTS (2)	LONG TERM INCENTIVE PROGRAM PAYMENTS (3)	OTHER PAYMENTS (4)	EXPENSE REIMBURSEMENTS (5)	NOTES
		ELECTRIC OPERATIONS LINEMAN/TROUBLEMAN	95,180.19	-	-	213,593.49	-	
		GENERATION INSTRUCTOR/SR/EXP/PRN	131,688.79	2,601.38	-	32,475.38	-	
		ELECTRIC OPERATIONS SR. MGR/MANAGER/SUPERVISOR	140,934.46	14,610.48	-	34,746.68	7,753.01	
		GENERATION PROCEDUE WRITER/PLANNER/SR/EXP/PRN	138,291.52	•	-	71,836.85	-	
		ELECTRIC OPERATIONS CREW FOREMAN/LEADER	111,443.27	-	-	142,175.59	40.37	
		ELECTRIC OPERATIONS ENGINEER/ASSOC/SR/EXP/PRN	109,382.66		-	99,053.49	4,454.40	
		SUPPLY CHAIN/MATERIALS SR. MGR/MANAGER/SUPERVISOR	144,460.00	14,968.11	-	-	8,226.96	
		ELECTRIC OPERATIONS LINEMAN/TROUBLEMAN	119,793.95		-	96,496.12	-	
		SAFETY, HEALTH, ECAP & DOT ASSISTANT/ANALYST/SPECIALIST, SR/EXP/PRN	143,423.58	12,800.45	-	12,575.24	2,111.44	
		GAS OPERATIONS SR. MGR/MANAGER/SUPERVISOR	155,718.30	16,143.09	-	18,780.11	105.94	
		ELECTRIC OPERATIONS JOURNEYMAN/TECHNICIAN/SR/EXP/PRN	102,182.66	-	-	28,055.67	99.37	
		GENERATION SR. MGR/MANAGER/SUPERVISOR	184,081.16	19,080.92	-	78,929.84	-	
		SHARED SERVICES ANALYST/SPECIALIST, SR/EXP/PRN	171,635.00	22,244.42	-	13,968.06	756.38	
		ELECTRIC OPERATIONS ANALYST/SPECIALIST, SR/EXP/PRN	123,187.75		-	90,616.43	223.55	
		ELECTRIC OPERATIONS SR. MGR/MANAGER/SUPERVISOR	185,671.74	22,370.95	-	1,200.00	-	
		GENERATION SR. MGR/MANAGER/SUPERVISOR	120,802.81	13,546.79	-	45,735.29	-	
		FINANCE AND RISK ASSISTANT/ANALYST/SPECIALIST, SR/EXP/PRN	138,609.65	13,649.31	-	3,518.88	201.00	
		GAS OPERATIONS ANALYST/SPECIALIST, SR/EXP/PRN	128,693.30	11,100.64	-	680.00	53.95	
		ELECTRIC OPERATIONS SR. MGR/MANAGER/SUPERVISOR	126,066.54	14,576.48	-	3,250.00	8,662.26	
		GAS OPERATIONS ENGINEER/ASSOC/SR/EXP/PRN	103,754.97	-	-	39,619.57	2,711.05	
		CUSTOMER CARE AND CRE ANALYST/SPECIALIST, SR/EXP/PRN	144,618.66	12,497.00	-	250.00	121.62	
		CUSTOMER CARE AND CRE ANALYST/SPECIALIST, SR/EXP/PRN	150,459.59	12,893.22	-	-	296.12	
		GAS OPERATIONS PROGRAM/PROJECT MGR/SR/EXP/PRN	158,328.00	14,385.34	-	20,841.12	5,868.20	
		STRATEGY & POLICY ASST/TRADER/POLICY ANALYST/SPECIALIST, SR/EXP/PRN	144,951.34	13,148.71	2,158.08	4,319.72	839.88	
		POWER GENERATION TECHNICIAN/SR/EXP/PRN	125,349.82	-	-	10,615.09	-	
		FINANCE AND RISK ASSISTANT/ANALYST/SPECIALIST, SR/EXP/PRN	122,617.99	10,471.68	-	1,850.00	2,467.41	
		ELECTRIC OPERATIONS JOURNEYMAN/TECHNICIAN/SR/EXP/PRN	124,848.58	-	-	41,895.62	-	
		GENERAL COUNSEL MANAGING COUNSEL/ASSISTANT GENERAL COUNSEL	235,825.50	92,461.30	24,964.45	4,000.00	2,778.60	
		ELECTRIC OPERATIONS ANALYST/SPECIALIST, SR/EXP/PRN	142,969.98		-	39,719.90	264.66	
		ELECTRIC OPERATIONS ANALYST/SPECIALIST, SR/EXP/PRN	136,126.41	11,756.92	-	2,500.00	-	
		GAS OPERATIONS SR. MGR/MANAGER/SUPERVISOR	124,466.67	13,833.04	-	32,032.82	8,965.51	
		ELECTRIC OPERATIONS SR. MGR/MANAGER/SUPERVISOR	142,937.46	14,822.08	-	48,645.52	-	
		ELECTRIC OPERATIONS ENGINEER/ASSOC/SR/EXP/PRN	125,894.37	-	-	5,562.84	-	
		GAS/ELECTRIC OPERATIONS SPECIALIST/SR/EXP/PRN	121,481.90	-	-	31,902.36	603.58	
		GAS OPERATIONS ANALYST/SPECIALIST, SR/EXP/PRN	181,480.34	15,681.52	-	-	-	
		SHARED SERVICES ANALYST/SPECIALIST, SR/EXP/PRN	126,606.16	11,261.87	-	2,588.46	889.22	
		ELECTRIC OPERATIONS SR. MGR/MANAGER/SUPERVISOR	144,287.96	14,962.13	-	67,540.78	5,656.65	
		SAFETY, HEALTH, ECAP & DOT ASSISTANT/ANALYST/SPECIALIST, SR/EXP/PRN	142,292.64	18,405.87	-	-	562.71	
		T SR. MGR/MANAGER/SUPERVISOR	204,093.50	26,447.63	5,832.54	11,541.32	780.00	
		CUSTOMER CARE AND CRE ANALYST/SPECIALIST, SR/EXP/PRN	160,776.00	13,912.15	· -	400.00	111.14	
		ELECTRIC OPERATIONS ENGINEER/SR/EXP/PRN	150,804.00	13,049.27	-	12,370.05	164.30	
		STRATEGY & POLICY DIRECTOR/SR. DIRECTOR/CHIEF	224,386.96	81,933.86	20,758.66	5,549.85	2,590.50	
		STRATEGY & POLICY ASST/TRADER/POLICY ANALYST/SPECIALIST, SR/EXP/PRN	24,659.31		· -	14,078.73		
		POWER GENERATION ANALYST/SPECIALIST, SR/EXP/PRN	124,890.51	12,967.92	-	1,200.00	2,116.71	
		ELECTRIC OPERATIONS LINEMAN/TROUBLEMAN	105,268.72		-	146,421.76	2,971.40	
		GAS OPERATIONS SR. MGR/MANAGER/SUPERVISOR	145,501.28	15,083.92	-	1,843.48	988.73	
		ELECTRIC OPERATIONS ENGINEER/ASSOC/SR/EXP/PRN	78,953.73		-	1,610.10		
		STRATEGY & POLICY ASST/TRADER/POLICY ANALYST/SPECIALIST, SR/EXP/PRN	178,468.25	23,324.99	-	4,275.00		
		ELECTRIC OPERATIONS ANALYST/SPECIALIST, SR/EXP/PRN	155,274.00	13,400.24	-	-	2,125.42	
		STRATEGY & POLICY DIRECTOR/SR. DIRECTOR/CHIEF	226,124.34	79,705.27	24,205.33	4,868.76	8,410.89	
		ELECTRIC OPERATIONS ANALYST/SPECIALIST, SR/EXP/PRN	183,504.00	15,878.83	-	3,727.08	1,304.44	
		ELECTRIC OPERATIONS LINEMAN/TROUBLEMAN	123,321.70	-	-	136,264.94	954.29	
		ELECTRIC OPERATIONS CREW FOREMAN/LEADER	127,564.78		-	71,041.25	2,655.24	
		STRATEGY & POLICY ASST./TRADER/POLICY ANALYST/SPECIALIST, SR/EXP/PRN	137,455.80	11,871.75	4,951.84	12,758.88	597.34	
		ELECTRIC OPERATIONS LINEMAN/TROUBLEMAN	115,500.19	-	-	92,443.96	56.23	
		FINANCE AND RISK ASSISTANT/ANALYST/SPECIALIST, SR/EXP/PRN	177,425.58	22,967.88	1,284.75	32,458.60	395.32	
		GENERATION SR. MGR/MANAGER/SUPERVISOR	154,388.91	16,010.07	-	93,686.88	363.69	
		ELECTRIC OPERATIONS LINEMAN/TROUBLEMAN	121,889.51	10,010.07	-	169,346.41	196.40	
		ELECTRIC OPERATIONS ANALYST/SPECIALIST, SR/EXP/PRN	153,019.76	13,370.32	_	25,822.77	4,888.07	
		SUPPLY CHAIN/MATERIALS ANALYST/SPECIALIST, SR/EXP/PRN	128,649.80	11,111.19	-	360.60	1,101.78	
		ELECTRIC OPERATIONS ESTIMATOR/SR/EXP/PRN	113,050.98			3,974.23	1,101.70	
		ELECTRIC OPERATIONS ESTIMATON SINEAT/THIN ELECTRIC OPERATIONS CREW FOREMAN/LEADER	130,398.17	-	-	99,344.92	2,618.00	
		ELECTRIC OPERATIONS PROGRAM/PROJECT MGR/SR/EXP/PRN	118,214.83	12,147.96		9,109.37	3,758.73	
		The state of the s	110,217.03	12,177.70	•	7,107.37	3,736.73	

SHARED SERVICES ANALYSTSPECIALIST, SERZEPPRN 123,400 11,973.25		
ELCTRIC OPERATIONS ALNAYISTREPECLALIST. SREEVPERN	2,351.94 2,69	02.30
ELCTRIC OPERATIONS ANALYSTSPECIALIST, SREXPPRN	12,849.91 1,12	28.67
ELECTRIC OPERATIONS LEAD TECHNICIAN OPERATOR ELECTRIC OPERATIONS SE MERIMANAGER SUPERVISOR 14,083.20 14,709.51 CAS OPERATIONS SE MERIMANAGER SUPERVISOR 140,882.66 15,829.09 - ELECTRIC OPERATIONS OPERATOR DISPATCHER OPERATOR SEXPPRN 138,860.41 - ELECTRIC OPERATIONS OPERATOR DISPATCHER OPERATOR SEXPPRN 134,739.52 12,534.49 - ELECTRIC OPERATIONS OPERATOR DISPATCHER OPERATOR SEXPPRN 134,739.52 12,534.49 - ELECTRIC OPERATIONS INSTANDANTROUBLEMAN 97,539.27 - ELECTRIC OPERATIONS INSTANDANTROUBLEMAN 97,539.27 - ELECTRIC OPERATIONS ESTIMATOR SEXPPRN 121,504.67 - ELECTRIC OPERATIONS ANALYSTSPECIALIST, SEXPPRN 155,000.00 13,835.30 - ELECTRIC OPERATIONS ANALYSTSPECIALIST, SEXPPRN 155,000.00 13,835.30 - ELECTRIC OPERATIONS ANALYSTSPECIALIST, SEXPPRN 168,292.14 21,796.81 749.16 SHARD SERVICES ANALYSTSPECIALIST, SEXPPRN 168,292.14 21,796.81 749.16 SHARD SERVICES ANALYSTSPECIALIST, SEXPPRN 146,392.60 13,860.23 - ELECTRIC OPERATIONS ANALYSTSPECIALIST, SEXPPRN 146,392.60 12,600.71 - ELECTRIC OPERATIONS ANALYSTSPECIALIST, SEXPPRN 146,392.60 12,600.71 - ELECTRIC OPERATIONS ANALYSTSPECIALIST, SEXPPRN 170,103.34 22,025.67 - GAS OPERATIONS DIRECTORS DIRECTOR CHIEF - ELECTRIC OPERATIONS ANALYSTSPECIALIST, SEXPPRN 170,103.34 22,025.67 - ELECTRIC OPERATIONS ANALYSTSPECIALIST, SEXPPRN 170,103.04 12,003.05 12,003.67 - ELECTRIC OPERATIONS ANALYSTSPECIALIST, SEXPPRN 170,103.05 1,303.05 1,303.05 1,303.05 1,303.05 1,303.05	94,937.99	-
ELCTRIC OPERATIONS SR. MGRMANAGERSUPERVISOR	2,000.00	51.48
AS OPERATIONS SR. MIGRAMANAGER-SUPERVISOR	40,920.83	-
ELECTRIC OPERATIONS OPERATOREDISPATCHER OPERATORSR/EXPPRN	28,181.19 55	59.02
ELECTRIC OPERATIONS OPERATOR/SRATCHEROPERATOR/SR-EXPPRN		7.58
ELECTRIC OPERATIONS OPERATOR/DISPATCHER/OPERATOR/SR/EXP/PRN	66,942.44	
ELECTRIC OPERATIONS LINEMANTROUBLEMAN	56,038.27	
ELECTRIC OPERATIONS LINEMANTROUBLEMAN	7,708.08	-
ELECTRIC OPERATIONS ESTIMATOR/SREXEPPRN 121,504,67 - - ELECTRIC OPERATIONS LINEMAN/TROUBLEMAN 114,292,18 - - ELECTRIC OPERATIONS ANALYSTSPECIALIST, SREXPPRN 155,000,00 13,383,50 - IT ENGINEER/SREXP/PRN 78,570,58 9,413,58 - HUMAN RESOURCES ANALYSTSPECIALIST, SREXPPRN 168,292,14 21,796,81 749,16 SHARED SERVICES ANALYSTSPECIALIST, SREXPPRN 146,828,00 13,800,23 - ELECTRIC OPERATIONS ANALYSTSPECIALIST, SREXPPRN 34,793,66 - - GAS OPERATIONS DIRECTORSR. DIRECTOR/CHIEF 238,773,84 81,427.59 25,353,79 T ASSISTANTIANALYSTSPECIALIST, SREXPPRN 170,103,34 22,025,67 - ELECTRIC OPERATIONS ANALYSTSPECIALIST, SREXPPRN 170,103,34 22,025,67 - ELECTRIC OPERATIONS LINEMAN/TROUBLEMAN 87,305,14 - - SHARED SERVICES LAND AGENT/CONSULTANTSENIOREXPERT/PRINCIPAL 120,057,68 - - ELECTRIC OPERATIONS ANALYSTISPECIALIST, SREXPPRN 122,513,28 - - ELECTRIC OPERATIONS ANALYSTISPECIALIST, SREXPPRN 156		9.96
ELECTRIC OPERATIONS LINEMAN/TROUBLEMAN		12.94
ELECTRIC OPERATIONS ANALYST/SPECIALIST, SR/EXP/PRN 155,000.00 13,383.50 - REMGINEER/SR/EXP/PRN 78,570.58 9,415.58 - HUMAN RESOURCES ANALYST/SPECIALIST, SR/EXP/PRN 168,292.14 21,796.81 749.16 SHARED SERVICES ANALYST/SPECIALIST, SR/EXP/PRN 146,828.00 13,860.23 - ELECTRIC OPERATIONS ANALYST/SPECIALIST, SR/EXP/PRN 34,793.66 - - GAS OPERATIONS DIRECTORSE, DIRECTORSE, DIRECTORIET 238,773.84 81,427.59 25,353.79 IT ASSISTANT/ANALYST/SPECIALIST, SR/EXP/PRN 146,302.26 12,600.71 - ELECTRIC OPERATIONS ANALYST/SPECIALIST, SR/EXP/PRN 170,103.34 22,025.67 - ELECTRIC OPERATIONS LINEAN/TROUBLEMAN 87,305.14 - - SHARED SERVICES LAND AGENT/CONSULTANT/SENIOR/EXPERT/PRINCIPAL 120,057.68 - - ELECTRIC OPERATIONS SIMMANI/AROUSE/EXP/PRN 122,160.40 - - ELECTRIC OPERATIONS ESTIMA/TORS/EXP/PRN 122,132.8 - - GAS OPERATIONS ANALYST/SPECIALIST, SR/EXP/PRN 156,936.46 20,336.75 - - ELECTRIC OPERA	149,076.26	-
TENGINEER/SR/EXP/PRN		35.90
HUMAN RESOURCES ANALYST/SPECIALIST, SR/EXP/PRN 168,292.14 21,796.81 749.16 SHARED SERVICES ANALYST/SPECIALIST, SR/EXP/PRN 146,828.00 13,860.23 - ELECTRIC OPERATIONS ANALYST/SPECIALIST, SR/EXP/PRN 34,793.66 - GAS OPERATIONS DIRECTOR/SR. DIRECTOR/CHIEF 238,773.84 81,427.59 25,353.79 IT ASSISTANT/ANALYST/SPECIALIST/SR/EXP/PRN 146,302.26 12,600.71 - ELECTRIC OPERATIONS ANALYST/SPECIALIST/SR/EXP/PRN 170,103.34 22,025.67 - ELECTRIC OPERATIONS LINEMAN/TROUBLEMAN 87,305.14 2.0 - SHARED SERVICES LAND AGENT/CONSULTANT/SENIOR/EXPERT/PRINCIPAL 120,057.68 - IT CREW FOREMAN/LEADER/CREW/FOREMAN 122,015.28 - IT CREW FOREMAN/LEADER/CREW/FOREMAN 122,513.28 - GAS OPERATIONS ANALYST/SPECIALIST, SR/EXP/PRN 122,513.28 - ELECTRIC OPERATIONS SISTEMATOR/SR/EXP/PRN 150,936.46 20,336.75 - ELECTRIC OPERATIONS ANALYST/SPECIALIST, SR/EXP/PRN 150,936.46 20,336.75 - ELECTRIC OPERATIONS ANALYST/SPECIALIST, SR/EXP/PRN 150,936.46 12,983.45 - ELECTRIC OPERATIONS ANALYST/SPECIALIST, SR/EXP/PRN 150,936.46 12,313.84 - IT ASSISTANT/ANALYST/SPECIALIST/SR/EXP/PRN 148,146.36 19,202.78 - SHARED SERVICES ANALYST/SPECIALIST/SR/EXP/PRN 139,680.00 12,489.57 - GAS OPERATIONS ANALYST/SPECIALIST/SR/EXP/PRN 131,003.00 11,305.61 - GAS OPERATIONS ANALYST/SPECIALIST/SR/EXP/PRN 131,003.00 11,305.61 - GAS OPERATIONS LEAD/TECHNICIAN 130,715.50 - GAS OPERATIONS LEAD/TECHNICIAN 130,758.26 15,311.65 - ELECTRIC OPERATIONS LEAD/TECHNICIAN 130,768.70 11,889.62 - ELECTRIC OPERATIONS LEAD/TECHNICIAN 130,768.70 11,889.62 - ELECTRIC OPERATIONS LEAD/TECHNICIAN 130,768.70 11,889.62 - ELECTRIC OPERATIONS LEAD/TECHNICIAN 140,758.24 12,313.84 - ELECTRIC OPERATIONS LEAD/TECHNICIAN 140,758.24		34.32
SHARED SERVICES ANALYST/SPECIALIST, SR/EXP/PRN 146,828.00 13,860.23 - ELECTRIC OPERATIONS ANALYST/SPECIALIST, SR/EXP/PRN 34,793.66 - - GAS OPERATIONS DIRECTOR/SEN, DIRECTOR/CHIEF 238,738.44 81,427.59 25,353.79 IT ASSISTANT/ANALYST/SPECIALIST/SR/EXP/PRN 146,302.26 12,600.71 - ELECTRIC OPERATIONS ANALYST/SPECIALIST, SR/EXP/PRN 170,103.34 22,025.67 - ELECTRIC OPERATIONS LINEMAN/TROUBLEMAN 87,305.14 - - SHARED SERVICES LAND AGENT/CONSULTANT/SENIOR/EXPERT/PRINCIPAL 120,057.68 - - IT CREW FOREMAN/LEADER/CREW/FOREMAN 23,160.40 - - ELECTRIC OPERATIONS ESTIMATO/RS/EXP/PRN 122,513.28 - - GAS OPERATIONS ANALYST/SPECIALIST, SR/EXP/PRN 156,936.46 20,336.75 - ELECTRIC OPERATIONS ANALYST/SPECIALIST, SR/EXP/PRN 157,216.00 15,334.72 - ELECTRIC OPERATIONS ANALYST/SPECIALIST, SR/EXP/PRN 148,146.36 19,202.78 - IT ASSISTANT/ANALYST/SPECIALIST, SR/EXP/PRN 140,758.24 12,313.84 - IT ASSISTANT/ANALYST/SP	-	
ELECTRIC OPERATIONS ANALYST:SPECIALIST, SR/EXP/PRN		37.27
GAS OPERATIONS DIRECTOR/CHIEF 238,773.84 81,427.59 25,353.79 IT ASSISTANT/ANALYST/SPECIALIST/SR/EX/PPRN 146,302.26 12,600.71 - ELECTRIC OPERATIONS ANALYST/SPECIALIST, SR/EX/PPRN 170,103.34 22,025.67 - ELECTRIC OPERATIONS LINEMAN/TROUBLEMAN 87,305.14 - - SHARED SERVICES LAND AGENT/CONSULTANT/SENIOR/EX/PERT/PRINCIPAL 120,057.68 - - IT CREW FOREMAN/LEADER/CREW/FOREMAN 23,160.40 - - ELECTRIC OPERATIONS ESTIMATOR/SRIEA/PPRN 122,513.28 - - GAS OPERATIONS ANALYST/SPECIALIST, SR/EX/PPRN 156,936.46 20,336.75 - ELECTRIC OPERATIONS ANALYST/SPECIALIST, SR/EX/PPRN 150,782.61 12,988.45 - ELECTRIC OPERATIONS ANALYST/SPECIALIST, SR/EX/PPRN 150,782.61 12,988.45 - ELECTRIC OPERATIONS ANALYST/SPECIALIST, SR/EX/PPRN 148,146.36 19,202.78 - ELECTRIC OPERATIONS ANALYST/SPECIALIST/SR/EX/PPRN 140,758.24 12,313.84 - TASSISTANT/ANALYST/SPECIALIST/SR/EX/PPRN 139,680.00 12,489.57 - SHARED SERVICES ANALYST/SP	5,000.00	57.27
T ASSISTANT/ANALYST/SPECIALIST/SR/EXP/PRN 146,302.26 12,600.71 - 1 ELECTRIC OPERATIONS ANALYST/SPECIALIST, SR/EXP/PRN 170,103.34 22,025.67 - 2 ELECTRIC OPERATIONS LINEMAN/TROUBLEMAN 87,305.14 - 1 SHARED SERVICES LAND AGENT/CONSULTANT/SENIOR/EXPERT/PRINCIPAL 120,057.68 - 2 T CREW FOREMAN/LEADER/CREW/FOREMAN 23,160.40 - 2 ELECTRIC OPERATIONS ESTIMATOR/SR/EXP/PRN 122,513.28 - 2 GAS OPERATIONS ANALYST/SPECIALIST, SR/EXP/PRN 156,936.46 20,336.75 - 2 ELECTRIC OPERATIONS ANALYST/SPECIALIST, SR/EXP/PRN 150,936.46 12,934.72 - 3 ELECTRIC OPERATIONS ANALYST/SPECIALIST, SR/EXP/PRN 150,782.61 12,983.45 - 3 ELECTRIC OPERATIONS ANALYST/SPECIALIST, SR/EXP/PRN 150,782.61 12,983.45 - 3 ELECTRIC OPERATIONS ANALYST/SPECIALIST, SR/EXP/PRN 150,782.61 12,983.45 - 3 ELECTRIC OPERATIONS ANALYST/SPECIALIST, SR/EXP/PRN 148,146.36 19,202.78 SHARED SERVICES ANALYST/SPECIALIST/SR/EXP/PRN 149,758.24 12,313.84 - 3 ELECTRIC OPERATIONS ANALYST/SPECIALIST/SR/EXP/PRN 139,680.00 12,489.57 - 3 GAS OPERATIONS ANALYST/SPECIALIST/SR/EXP/PRN 131,003.00 11,305.61 - 3 ELECTRIC OPERATIONS LEAD/TECHNICIAN 130,715.50 - 3 ELECTRIC OPERATIONS LEAD/TECHNICIAN 147,678.36 15,311.65 - 3 ELECTRIC OPERATIONS LEAD/TECHNICIAN 147	- 16,86	2.05
ELECTRIC OPERATIONS ANALYST/SPECIALIST, SR/EXP/PRN	- 16,80	13.73
ELECTRIC OPERATIONS LINEMAN/TROUBLEMAN 87,305.14 -	- 8,301.34 11,81	-
SHARED SERVICES LAND AGENT/CONSULTANT/SENIOR/EXPERT/PRINCIPAL 120,057,68 -		
T CREW FOREMAN/LEADER/CREW/FOREMAN 23,160.40 - - - -		10.42
ELECTRIC OPERATIONS ESTIMATOR/SR/EXP/PRN 122,513.28 -		36.10
GAS OPERATIONS ANALYST/SPECIALIST, SR/EXP/PRN 156,936.46 20,336.75 - ELECTRIC OPERATIONS ANALYST/SPECIALIST, SR/EXP/PRN 177,216.00 15,334.72 - TASSISTANT/ANALYST/SPECIALIST/SR/EXP/PRN 150,782.61 12,983.45 - TASSISTANT/ANALYST/SPECIALIST/SR/EXP/PRN 148,146.36 19,202.78 - SHARED SERVICES ANALYST/SPECIALIST/SR/EXP/PRN 144,0758.24 12,313.84 - TASSISTANT/ANALYST/STSPECIALIST/SR/EXP/PRN 139,680.00 12,489.57 - GAS OPERATIONS ANALYST/SPECIALIST/SR/EXP/PRN 131,003.00 11,305.61 - GAS OPERATIONS LEAD/TECHNICIAN 130,715.50 - TSR. MGR/MANAGER/SUPERVISOR 147,678.36 15,311.65 - CUSTOMER CARE AND CRE ANALYST/SPECIALIST, SR/EXP/PRN 137,698.70 11,889.62 -	8,562.59	-
ELECTRIC OPERATIONS ANALYST/SPECIALIST, SR/EXP/PRN 177,216.00 15,334.72 - T ASSISTANT/ANALYST/SPECIALIST/SR/EXP/PRN 150,782.61 12,983.45 - T ASSISTANT/ANALYST/SPECIALIST/SR/EXP/PRN 148,146.36 19,202.78 - SHARED SERVICES ANALYST/SPECIALIST, SR/EXP/PRN 140,758.24 12,313.84 - T ASSISTANT/ANALYST/SPECIALIST/SR/EXP/PRN 139,680.00 12,489.57 - GAS OPERATIONS ANALYST/SPECIALIST, SR/EXP/PRN 131,003.00 11,305.61 - GAS OPERATIONS LEAD/TECHNICIAN 130,715.50 - - T SR. MGR/MANAGER/SUPERVISOR 147,678.36 15,311.65 - CUSTOMER CARE AND CRE ANALYST/SPECIALIST, SR/EXP/PRN 137,698.70 11,889.62 -	32,574.32	-
TASSISTANT/ANALYST/SPECIALIST/SR/EXP/PRN 150,782.61 12,983.45 - TASSISTANT/ANALYST/SPECIALIST/SR/EXP/PRN 148,146.36 19,202.78 - TASSISTANT/ANALYST/SPECIALIST/SR/EXP/PRN 140,758.24 12,318.44 - TASSISTANT/ANALYST/SPECIALIST/SR/EXP/PRN 139,680.00 12,489.57 - GAS OPERATIONS ANALYST/SPECIALIST/SR/EXP/PRN 131,003.00 11,305.61 - GAS OPERATIONS LEAD/TECHNICIAN 130,715.50 - TS. M. MGR/MANAGER/SUPERVISOR 147,678.36 15,311.65 - CUSTOMER CARE AND CRE ANALYST/SPECIALIST, SR/EXP/PRN 137,698.70 11,889.62 -		16.68
TASSISTANT/ANALYST/SPECIALIST/SR/EXP/PRN		33.65
SHARED SERVICES ANALYST/SPECIALIST, SR/EXP/PRN 140,758.24 12,313.84 - IT ASSISTANT/ANALYST/SPECIALIST/SR/EXP/PRN 139,680.00 12,489.57 - GAS OPERATIONS ANALYST/SPECIALIST, SR/EXP/PRN 131,003.00 11,305.61 - GAS OPERATIONS LEAD/TECHNICIAN 130,715.50 - - IT SR. MGR/MANAGER/SUPERVISOR 147,678.36 15,311.65 - CUSTOMER CARE AND CRE ANALYST/SPECIALIST, SR/EXP/PRN 137,698.70 11,889.62 -	-	-
TASSISTANT/ANALYSTSPECIALIST/SR/EXP/PRN 139,680.00 12,489.57 -	-	-
GAS OPERATIONS ANALYST:SPECIALIST, SR.EXP/PRN 131,003.00 11,305.61	.,	94.35
GAS OPERATIONS LEAD/TECHNICIAN 130,715.50 - - IT SR. MGR/MANAGER/SUPERVISOR 147,678.36 15,311.65 - CUSTOMER CARE AND CRE ANALYST/SPECIALIST, SR/EXP/PRN 137,698.70 11,889.62 -	3,492.00	-
TT SR. MGR/MANAGER/SUPERVISOR 147,678.36 15,311.65 - CUSTOMER CARE AND CRE ANALYST/SPECIALIST, SR/EXP/PRN 137,698.70 11,889.62 -	3,000.00	-
CUSTOMER CARE AND CRE ANALYST/SPECIALIST, SR/EXP/PRN 137,698.70 11,889.62 -	26,634.60	-
	3,000.00	-
IT ASSISTANT/ANALYST/SPECIALIST/SR/EXP/PRN 124,608.70 10,762.18 -	775.00 2,32	22.95
	10,012.67	-
T ASSISTANT/ANALYST/SPECIALIST/SR/EXP/PRN 171,104.16 22,166.82 537.30	6,460.24 32	28.20
ELECTRIC OPERATIONS LINEMAN/TROUBLEMAN 117,887.37	101,960.94	-
GAS OPERATIONS LEADER/FOREMAN 126,253.35	16,655.58	-
GENERATION PROGRAM/PROJECT MGR/SR/EXP/PRN 142,440.01 12,617.43 -	39,538.88 3,04	16.66
ELECTRIC OPERATIONS SR. MGR/MANAGER/SUPERVISOR 142,672.66 14,810.67 -	72,947.88 11,14	17.71
IT ASSISTANT/ANALYST/SPECIALIST/SR/EXP/PRN 180/794.70 23,427.81 3,792.33		55.47
T ASSISTANT/ANALYST/SPECIALIST/SR/EXP/PRN 133,643.20 11,547.96 -	3,700.00 27	70.00
GENERATION SR. MGR/MANAGER/SUPERVISOR 117,230.98 16,175.09 -	47,021.88	
ELECTRIC OPERATIONS DIRECTOR/SR. DIRECTOR/CHIEF 190,663.04 24,576.38 -	7,248.00 4,14	14.47
GAS OPERATIONS DIRECTOR/SR. DIRECTOR/CHIEF 192,802.50 64,723.85 8,647.77	7,200.00 18,20	
ELECTRIC OPERATIONS LEAD TECHNICIAN/OPERATOR 124.557.86	42,542.83	-
ELECTRIC OPERATIONS ENGINEER/ASSOC/SR/EXP/PRN 128,838.29	50,256.17	-
GAS OPERATIONS/FINANCE AND RISK ENGINEER/SR/EXP/PRN 127,914.37 10,876.43 -		i4.14
ELECTRIC OPERATIONS ANALYST/SPECIALIST, SR/EXP/PRN 149,084.00 12,866.06 -		02.23
GAS OPERATIONS ESTIMATOR SIEVEPPRN 123,105.68 -		34.80
GAS/ELECTRIC OPERATIONS SPECIALIST/SR/EXP/PRN 126,368.90		9.26
SUPPLY CHAINMATERIALS SR. MGR/MANAGERSUPERVISOR 167,448.00 23,183.18 4,504.14	8,372.40 10,34	
UTILI CHRIMINIALIRAD SI. MIGH MANAGERS OF EVENOR 107-4500 25,100-15 1,500-17 1 T ASSITANT/ANALYST/SPECIALIST/SR/EXPPRN 159,794.54 13,804.74 -		28.17
	.,	.0.17
	15,386.31	-
	4,264.89	10.62
ELECTRIC OPERATIONS ANALYSTS SPECIALIST, SREXPPRN 160,730.14 13,871.09 -		19.62
POWER GENERATION ANALYSTSPECIALIST, SREXPPEN 145,382.86 12,560.38 -		10.00
CUSTOMER CARE AND CRE ANALYST/SPECIALIST, SR/EXP/PRN 134,053.67 11,559.26 -	4,842.72	-
GAS OPERATIONS ENGINEER/ASSOC/SR/EXP/PRN 123,394.40 -	19,341.83	-
GAS OPERATIONS ANALYST/SPECIALIST, SR.EXP/PRN 141,140,28 12,441,72 -		87.39
FINANCE AND RISK SR. MGR/MANAGER/SUPERVISOR 111,463.42 13,689.11 -		18.72
GAS OPERATIONS ANALYST/SPECIALIST, SR/EXP/PRN 168,501.64 14,427.84 -	1,620.88 97	5.27

AME	INITIALS	OCCUPATION	BASE COMPENSATION PAYMENTS (1)	INCENTIVE PAYMENTS (2)	LONG TERM INCENTIVE PROGRAM PAYMENTS (3)	OTHER PAYMENTS (4)	EXPENSE REIMBURSEMENTS (5)	NOTES
		GAS OPERATIONS LEADER/CREW/FOREMAN	133,234.12		-	55,020.15	-	
		ELECTRIC OPERATIONS/HUMAN RESOURCES INSTRUCTOR/SR/EXP/PRN	19,218.75	-	-	20,010.80	2,539.34	
		ELECTRIC OPERATIONS LINEMAN/TROUBLEMAN	124,143.51		-	155,126.78		
		GENERATION SR. MGR/MANAGER/SUPERVISOR	158,728.20	16,456.89			36.44	
		IT DIRECTOR/SR. DIRECTOR/CHIEF	215,835.00	79,535.15	21,873.67	11,550.25	2,919.62	
		ELECTRIC OPERATIONS ESTIMATOR/SR/EXP/PRN	122,332.98	11 927 22	-	120,123.91	2.612.55	
		SHARED SERVICES ANALYST/SPECIALIST, SR/EXP/PRN T ASSISTANT/ANALYST/SPECIALIST/SR/EXP/PRN	137,048.00 117,966.70	11,827.32 10,004.25	-	3,470.33 1,458.30	2,613.55 3,204.38	
		HUMAN RESOURCES DIRECTOR/SR. DIRECTOR/CHIEF	191,457.42	57,907.98	8,131.14	2,229.90	1,929.82	
		SAFETY, HEALTH, ECAP & DOT ASSISTANT/ANALYST/SPECIALIST, SR/EXP/PRN	142,155.46	12,280.88	0,131.14	2,227.70	5,162.09	
		SAFETY, HEALTH, ECAP & DOT SR. MGR/MANAGER/SUPERVISOR	131,793.42	16,896.98		20,885.38	4,273.27	
		ELECTRIC OPERATIONS LINEMAN/TROUBLEMAN	77,715.52	10,070.70	_	389,546.91	737.01	
		IT ASSISTANT/ANALYST/SPECIALIST/SR/EXP/PRN	132,566.80	11,455.56	_	312.15	-	
		GENERATION OPERATOR/PLANNER/SR	113,584.64	_	-	132,399.92	-	
		GENERATION INSTRUCTOR/TRAINER/TECHNICIAN/SR/EXP/PRN	127,952.73		-	71,346.37	-	
		GENERAL COUNSEL SENIOR COUNSEL	139,998.67	64,057.28	13,105.25	11,601.03	1,046.92	
		IT ASSISTANT/ANALYST/SPECIALIST/SR/EXP/PRN	128,291.40	11,086.12	-	422.94	3,778.72	
		CUSTOMER CARE AND CRE ANALYST/SPECIALIST, SR/EXP/PRN	125,107.66	10,808.13	-	3,893.89	10,942.20	
		GAS OPERATIONS ANALYST/SPECIALIST, SR/EXP/PRN	158,962.50	20,599.28	-	4,300.00	6,900.16	
		ELECTRIC OPERATIONS ANALYST/SPECIALIST, SR/EXP/PRN	142,898.58	-	-	12,316.20	907.48	
		ELECTRIC OPERATIONS ENGINEER/ASSOC/SR/EXP/PRN	123,163.45	-	-	60,639.87	-	
		ELECTRIC OPERATIONS LINEMAN/TROUBLEMAN	126,087.36		-	153,389.87	•	
		ELECTRIC OPERATIONS LINEMAN/TROUBLEMAN	118,917.37	-	-	145,735.36	-	
		ELECTRIC OPERATIONS LINEMAN/TROUBLEMAN	44,708.00	11.020 ***	-	37,144.31	-	
		GAS OPERATIONS ANALYST/SPECIALIST, SR/EXP/PRN	139,621.40	11,820.60	-	2,000.00		
		GENERATION OPERATOR/PLANNER/SR	125,185.05	11 400 00	-	57,772.91	1 242 04	
		GAS OPERATIONS ANALYST/SPECIALIST, SR/EXP/PRN ELECTRIC OPERATIONS ANALYST/SPECIALIST, SR/EXP/PRN	131,969.14 89,752.00	11,400.90 9,693.23	-	4,595.12	1,243.84	
		CUSTOMER CARE AND CRE ANALYST/SPECIALIST, SR/EAP/PRN	87,263.72	6,375.96	-	2,307.75	-	
		IT SR. MGR/MANAGER/SUPERVISOR	180,174.10	23,956.43	6,532.56	9,015.59	8,798.69	
		ELECTRIC OPERATIONS CREW FOREMAN/LEADER	135,221.74	23,730.43	0,332.30	156,933.77	1,287.60	
		GENERATION DIRECTOR/SR. DIRECTOR/CHIEF	205,407.00	76,849.86	5,519.06	100,909.44	-	
		GAS OPERATIONS ANALYST/SPECIALIST, SR/EXP/PRN	159,510.00	13,766.08	-	15,318.25	1,443.38	
		ELECTRIC OPERATIONS ANALYST/SPECIALIST, SR/EXP/PRN	78,255.00	6,197.80	_	3,721.03	241.90	
		FINANCE AND RISK ASSISTANT/ANALYST/SPECIALIST, SR/EXP/PRN	6,123.00	-	_	260.00	-	
		ELECTRIC OPERATIONS ANALYST/SPECIALIST, SR/EXP/PRN	168,338.00	14,554.45	-	3,397.78	2,089.16	i
		FINANCE AND RISK SR. MGR/MANAGER/SUPERVISOR	160,595.46	20,816.43	-	4,350.00	1,204.17	
		CUSTOMER CARE AND CRE ANALYST/SPECIALIST, SR/EXP/PRN	145,279.00	12,554.07	-	1,500.00	841.50	ı
		CUSTOMER CARE AND CRE ANALYST/SPECIALIST, SR/EXP/PRN	138,981.00	12,006.63	-	4,111.08	-	
		ELECTRIC OPERATIONS ANALYST/SPECIALIST, SR/EXP/PRN	197,196.00	17,063.63	-	10,205.92	1,101.60	1
		GENERAL COUNSEL ATTORNEY	126,238.78	10,688.20	-	2,234.93	1,339.66	
		GAS OPERATIONS SR. MGR/MANAGER/SUPERVISOR	170,617.05	17,563.80	-	4,407.67	8,987.93	
		IT ASSISTANT/ANALYST/SPECIALIST/SR/EXP/PRN	144,512.04	12,484.47	-	-	196.30	1
		GENERATION ANALYST/SPECIALIST, SR/EXP/PRN	142,491.46	12,310.56	-	-	•	
		GAS OPERATIONS ESTIMATOR/SR/EXP/PRN	118,657.43	-	-	18,377.86	956.92	
		ELECTRIC OPERATIONS LINEMAN/TROUBLEMAN	124,942.78	20.625.07	-	54,096.80		
		SAFETY, HEALTH, ECAP & DOT SR. MGR/MANAGER/SUPERVISOR	160,219.68	20,636.87	3,934.76	75 220 04	2,600.26	
		ELECTRIC OPERATIONS ENGINEER/ASSOC/SR/EXP/PRN	137,575.36	-	-	75,339.96	8,189.42	
		IT TECHNICIAN/SR/EXP/PRN	124,867.66	15 141 00	-	47,571.85	- 	
		ELECTRIC OPERATIONS SR. MGR/MANAGER/SUPERVISOR IT ASSISTANT/ANALYST/SPECIALIST/SR/EXP/PRN	145,561.93 139,709.74	15,141.08 12,070.24	-	69,911.75	613.69 17,618.59	
		ELECTRIC OPERATIONS ANALYST/SPECIALIST, SR/EXP/PRN	75,640.95	7,529.10	-	7,000.00	17,018.39	
		ELECTRIC OPERATIONS ANALYST/SPECIALIST, SK/EAP/PRN ELECTRIC OPERATIONS OPERATOR/DISPATCHER/OPERATOR/SR/EXP/PRN	117,379.96	1,327.10	-	81,826.42		
		ELECTRIC OPERATIONS LINEMAN/TROUBLEMAN	116,917.39		-	169,250.84	276.08	
		ELECTRIC OPERATIONS LINEMAN/TROUBLEMAN	77,389.08		- -	85,940.79	270.00	
		CUSTOMER CARE AND CRE ANALYST/SPECIALIST, SR/EXP/PRN	136,098.82	11,622.37	-	37,972.31	24,838.33	
		GENERATION SR. MGR/MANAGER/SUPERVISOR	170,402.30	17,663.05	-	98,362.63	819.81	
		GENERATION ANALYST/SPECIALIST, SR/EXP/PRN	160,194.00	13,867.73	-	47,046.26	87.99	
		POWER GENERATION SR. MGR/MANAGER/SUPERVISOR	164,861.28	17,077.54	-	15,529.51	5,631.17	
		ELECTRIC OPERATIONS ENGINEER/ASSOC/SR/EXP/PRN	121,101.95		-	17,593.66	-	
		GAS OPERATIONS SR. MGR/MANAGER/SUPERVISOR	139,266.68	14,329.03	-	75,353.62	-	
		GAS OPERATIONS ANALYST/SPECIALIST, SR/EXP/PRN	98,908.66	10,651.78	-	14,182.61	322.10	
		GENERATION PROCEDUE WRITER/PLANNER/SR/EXP/PRN	123,708.53	-	-	70,531.71	1,452.29	

ME	INITIALS	OCCUPATION	BASE COMPENSATION PAYMENTS (1)	INCENTIVE PAYMENTS (2)	LONG TERM INCENTIVE PROGRAM PAYMENTS (3)	OTHER PAYMENTS (4)	EXPENSE REIMBURSEMENTS (5)	NOTES
		ELECTRIC OPERATIONS LINEMAN/TROUBLEMAN	111,300.52		-	107,344.52		
		GAS OPERATIONS ANALYST/SPECIALIST, SR/EXP/PRN	149,127.54	19,324.82	-	5,805.02	29,559.57	7
		GENERATION ANALYST/SPECIALIST, SR/EXP/PRN	146,854.00	12,694.94	-	10,110.66	18,362.98	8
		ELECTRIC OPERATIONS LINEMAN/TROUBLEMAN	121,112.68		-	122,198.28		
		ELECTRIC OPERATIONS ANALYST/SPECIALIST, SR/EXP/PRN	152,583.32	14,212.58	-	4,555.60	3,106.77	
		GAS OPERATIONS LEADER/FOREMAN	114,072.41	10.004.25	-	77,023.28	1,896.19	
		ELECTRIC OPERATIONS ANALYST/SPECIALIST, SR/EXP/PRN	125,784.00	10,884.25 11,600.74	-	9,508.24	317.57	/
		GENERATION INSTRUCTOR/SR/EXP/PRN	134,422.66	,	-	21,379.01	2.057.40	0
		ELECTRIC OPERATIONS SR. MGR/MANAGER/SUPERVISOR GENERATION ANALYST/SPECIALIST. SR/EXP/PRN	59,770.41 173,796.00	6,461.52 15,038.80	-	26,931.04 64,664.04	3,957.49 159.00	
		ELECTRIC OPERATIONS SR. MGR/MANAGER/SUPERVISOR	175,796.00	14,095.39	-	10,650.25	93.20	
		GAS OPERATIONS ANALYST/SPECIALIST, SR/EXP/PRN	125,826.64	14,093.39	-	2,000.00	93.20	U
		T ADMINISTRATOR/SPECIALIST/SR/EXP/PRN	122,087.20	13,942.38		38,200.15	7,258.94	1
		T SR. MGR/MANAGER/SUPERVISOR	165,037.50	21,395.07		811.52	7,236.5-	•
		CUSTOMER CARE AND CRE ANALYST/SPECIALIST, SR/EXP/PRN	146,889.36	15,786.45	_	80.00	98.80	n
		ELECTRIC OPERATIONS JOURNEYMAN/TECHNICIAN/SR/EXP/PRN	125,180.29	15,766.15	_	43,333.35	-	
		T CREW FOREMAN/LEADER/CREW/FOREMAN	129,716.68		_	187,647.01	21,996.99	9
		T ASSISTANT/ANALYST/SPECIALIST/SR/EXP/PRN	127,210.04	10,986.86	_	500.00	1,756.53	
		GAS OPERATIONS/FINANCE AND RISK ENGINEER/SR/EXP/PRN	142,666.00	12,312.13	_	- 30.00	848.20	
		HUMAN RESOURCES SR. MGR/MANAGER/SUPERVISOR	157,216.70	20,362.35	_	3,000.00	2,392.45	
		ELECTRIC OPERATIONS ENGINEER/ASSOC/SR/EXP/PRN	130,892.66	-	-	2,554.88	-	
		ELECTRIC OPERATIONS CREW FOREMAN/LEADER	139,310.50		_	197,325.10	_	
		GAS OPERATIONS LEADER/FOREMAN	124,333.43		-	77,760.78	_	
		GAS OPERATIONS ANALYST/SPECIALIST, SR/EXP/PRN	128,499.96	11,119.25	-	14,614.64	14,086.40	0
		ELECTRIC OPERATIONS ESTIMATOR/SR/EXP/PRN	130,496.89		-	49,326.35	2,337.85	5
		GAS OPERATIONS ANALYST/SPECIALIST, SR/EXP/PRN	121,416.00		-	44,047.60	119.48	8
		GENERATION INSTRUCTOR/SR/EXP/PRN	150,167.66	12,972.39	-	19,388.70	240.00	
		GAS OPERATIONS ANALYST/SPECIALIST, SR/EXP/PRN	149,771.66	12,932.05	-	-	13,309.29	9
		GENERATION ANALYST/SPECIALIST, SR/EXP/PRN	152,510.15	13,244.61	-	33,156.81	-	
		CUSTOMER CARE AND CRE ANALYST/SPECIALIST, SR/EXP/PRN	144,441.34	12,478.36	-	2,372.52	-	
		SHARED SERVICES ANALYST/SPECIALIST, SR/EXP/PRN	137,200.00	11,855.94	-		2,168.62	2
		ELECTRIC OPERATIONS ANALYST/SPECIALIST, SR/EXP/PRN	125,784.00	11,423.20	-	6,443.63	2,505.17	7
		STRATEGY & POLICY ASST/TRADER/POLICY ANALYST/SPECIALIST, SR/EXP/PRN	126,950.16	10,874.41	-	-	-	
		GAS OPERATIONS ENGINEER/ASSOC/SR/EXP/PRN	132,253.35		-	78,696.63	454.99	9
		ELECTRIC OPERATIONS LINEMAN/TROUBLEMAN	125,378.50		-	74,081.19	-	
		ELECTRIC OPERATIONS CREW FOREMAN/LEADER	127,623.47		-	137,437.48	888.92	2
		ELECTRIC OPERATIONS CREW FOREMAN/LEADER	118,504.91		-	71,301.67	-	
		FINANCE AND RISK ASSISTANT/ANALYST/SPECIALIST, SR/EXP/PRN	130,192.30	11,248.57	-	50.00	623.35	5
		CUSTOMER CARE AND CRE ANALYST/SPECIALIST, SR/EXP/PRN	126,690.00	10,944.83	-	-	-	
		STRATEGY & POLICY ASST./TRADER/POLICY ANALYST/SPECIALIST, SR/EXP/PRN	123,386.72	10,590.23	-	1,299.67	-	
		FINANCE AND RISK ASSISTANT/ANALYST/SPECIALIST, SR/EXP/PRN	135,670.16	11,720.63	-	1,600.00		
		ELECTRIC OPERATIONS ENGINEER/ASSOC/SR/EXP/PRN	131,750.68	•	-	126,554.14		
		GAS OPERATIONS ANALYST/SPECIALIST, SR/EXP/PRN	126,141.15		-	70,060.95	157.00	
		GAS OPERATIONS ANALYST/SPECIALIST, SR/EXP/PRN	126,336.78	10,901.53	-	5,643.84	1,583.90	D
		GAS OPERATIONS ANALYST/SPECIALIST, SR/EXP/PRN	124,810.00	10,771.87	-	1,611.28		_
		GAS OPERATIONS/FINANCE AND RISK ENGINEER/SR/EXP/PRN	134,619.79	11,449.57	-	400.00	882.50	b
		T ASSISTANT/ANALYST/SPECIALIST/SR/EXP/PRN	143,580.00	12,424.17	-	4,694.06		
		IT ASSISTANT/ANALYST/SPECIALIST/SR/EXP/PRN	108,573.11	11,088.43	-	2,750.20		
		GAS OPERATIONS SR. MGR/MANAGER/SUPERVISOR	123,613.32	11,942.25	-	2,000.00	1,721.34	
		ELECTRIC OPERATIONS ANALYST/SPECIALIST, SR/EXP/PRN GAS OPERATIONS/FINANCE AND RISK ENGINEER/SR/EXP/PRN	173,796.00	15,038.80 10,985.92	-	6,844.20 4,698.12	202.00 595.94	
		GAS OPERA HONS/FINANCE AND RISK ENGINEER/SK/EXP/PRN STRATEGY & POLICY ASST./TRADER/POLICY ANALYST/SPECIALIST, SR/EXP/PRN	137,524.20 149,481.46	10,985.92	-	4,698.12 1,664.60	595.94	+
		CUSTOMER CARE AND CRE ANALYST/SPECIALIST, SR/EXP/PRN	140,592.20	12,775.83	-	1,004.00	-	
		ELECTRIC OPERATIONS ANALYST/SPECIALIST, SR/EXP/PRN	168,792.00	14,605.78	-	11,930.25	10,319.83	,
		T ASSISTANT/ANALYST/SPECIALIST/SR/EXP/PRN	156,901.04	13,556.57	-	1,204.84	10,317.8.	3
		HUMAN RESOURCES ANALYST/SPECIALIST, SR/EXP/PRN	147,383.20	19,088.75	-	1,204.84	580.00	n
		HUMAN RESOURCES ANALYS I/SPECIALIS I, SR/EXP/PRN ELECTRIC OPERATIONS ENGINEER/SR/EXP/PRN	147,383.20	13,067.58	-	100.00	142.66	
		ELECTRIC OPERATIONS ENGINEER/SR/EXP/PRN ELECTRIC OPERATIONS CREW FOREMAN/LEADER	150,804.00	13,067.58	-	165,934.25	142.00	U
		ELECTRIC OPERATIONS CREW FOREMAN/LEADER ELECTRIC OPERATIONS LINEMAN/TROUBLEMAN	120,369.79		-	46,539.02		
		ELECTRIC OPERATIONS LINEMAN/TROUBLEMAN ELECTRIC OPERATIONS SR. MGR/MANAGER/SUPERVISOR	149,745.00	16,067.45	-	46,539.02 116,042.54	411.59	Q.
		ELECTRIC OPERATIONS SR. MGR/MANAGER/SUPER VISOR IT ASSISTANT/ANALYST/SPECIALIST/SR/EXP/PRN	149,745.00	10,911.26	-	110,042.34	16,100.06	
					-		10,100.00	o .
		IT ASSISTANT/ANALYST/SPECIALIST/SR/EXP/PRN	132,041.49	11,226.34		3,115.02		

AME	INITIALS	OCCUPATION	BASE COMPENSATION PAYMENTS (1)	INCENTIVE PAYMENTS (2)	LONG TERM INCENTIVE PROGRAM PAYMENTS (3)	OTHER PAYMENTS (4)	EXPENSE REIMBURSEMENTS (5)	NOTES
		ELECTRIC OPERATIONS ANALYST/SPECIALIST, SR/EXP/PRN	3,170.40		-	10,805.66		
		ELECTRIC OPERATIONS SR. MGR/MANAGER/SUPERVISOR	135,663.04	13,875.65	-	10,393.58	10,994.47	
		ELECTRIC OPERATIONS OPERATOR/DISPATCHER/OPERATOR/SR/EXP/PRN	120,042.73	-	-	61,998.05	-	
		SHARED SERVICES ANALYST/SPECIALIST, SR/EXP/PRN	141,999.31	14,539.01	-	6,984.03	12,095.08	
		GAS OPERATIONS LEADER/FOREMAN	132,104.58	-	-	95,402.45	-	
		ELECTRIC OPERATIONS LINEMAN/TROUBLEMAN	107,754.87	-	-	209,097.32	115.48	
		CUSTOMER CARE AND CRE ANALYST/SPECIALIST, SR/EXP/PRN	141,489.96	12,243.30	-	3,338.32	1,249.54	
		ELECTRIC OPERATIONS LINEMAN/TROUBLEMAN	120,583.53		-	65,953.11	7,660.52	
		ELECTRIC OPERATIONS ENGINEER/SR/EXP/PRN	150,804.00	13,049.27		2,809.40	139.36	
		STRATEGY & POLICY DIRECTOR/SR. DIRECTOR/CHIEF	237,395.47	81,262.81	29,822.16	26,868.88	1,916.29	
		ELECTRIC OPERATIONS DIRECTOR/SR. DIRECTOR/CHIEF	227,290.43	98,418.04	16,017.21	14,417.64	35,644.04	
		CUSTOMER CARE AND CRE ANALYST/SPECIALIST, SR/EXP/PRN	38,739.36	4,423.55	-	3,022.24	35.96	
		ELECTRIC OPERATIONS CREW FOREMAN/LEADER	132,648.98	13,220.73	-	95,722.20	340.24	
		IT ASSISTANT/ANALYST/SPECIALIST/SR/EXP/PRN ELECTRIC OPERATIONS SR. MGR/MANAGER/SUPERVISOR	152,911.46 140,600.04	13,220.73	-	7,437.48 6,055.06		
		IT SR. MGR/MANAGER/SUPERVISOR	195,422.34	25,317.28	2,737.17	34,500.00	8,759.44	
		ELECTRIC OPERATIONS OPERATOR/DISPATCHER/OPERATOR/SR/EXP/PRN	108,133.24	23,317.26	2,737.17	64,383.92	1,382.17	
		STRATEGY & POLICY ASST/TRADER/POLICY ANALYST/SPECIALIST, SR/EXP/PRN	39,248.37	4,263.08	-	5,678.37	1,382.17	
		IT ASSISTANT/ANALYST/SPECIALIST/SR/EXP/PRN	159,291.00	13,761.25	-	5,078.57	-	
		GENERATION PROTECT TECHNICIAN	125,333.32	13,701.23	-	103,196.01	442.23	
		STRATEGY & POLICY DIRECTOR/SR. DIRECTOR/CHIEF	193,363.69	44,659.50	9,808.56	2,000.00		
		ELECTRIC OPERATIONS SR. MGR/MANAGER/SUPERVISOR	141,409.36	14,661.65	-	60,311.21	24,959.31	
		ELECTRIC OPERATIONS SR. MGR/MANAGER/SUPERVISOR	143,536.47	9,899.18	-	13,612.84	6,380.06	
		POWER GENERATION ANALYST/SPECIALIST, SR/EXP/PRN	157,084.00	13,556.46	-	3,349.28	1,298.68	
		ELECTRIC OPERATIONS LINEMAN/TROUBLEMAN	22,057.00	-	-	43,904.37	-	
		ELECTRIC OPERATIONS LINEMAN/TROUBLEMAN	126,232.10		-	92,065.01	-	
		ELECTRIC OPERATIONS LINEMAN/TROUBLEMAN	109,864.35	-	-	165,850.24	-	
		GENERATION SR. MGR/MANAGER/SUPERVISOR	138,244.78	14,314.73	-	41,933.17	-	
		ELECTRIC OPERATIONS JOURNEYMAN/TECHNICIAN/SR/EXP/PRN	139,328.22		-	76,947.52	365.40	
		GAS OPERATIONS LEADER/FOREMAN	96,389.05	-	-	67,797.72	-	
		ELECTRIC OPERATIONS ANALYST/SPECIALIST, SR/EXP/PRN	115,172.62	9,633.91	-	1,723.84	216.24	
		ELECTRIC OPERATIONS ANALYST/SPECIALIST, SR/EXP/PRN	177,216.00	15,334.72	-	23,495.92	1,285.78	
		ELECTRIC OPERATIONS ANALYST/SPECIALIST, SR/EXP/PRN	168,756.00	14,602.68	-	12,462.96	6,613.91	
		GAS OPERATIONS SR. MGR/MANAGER/SUPERVISOR	154,264.54	13,709.90	-	7,218.29	97.14	
		ELECTRIC OPERATIONS ANALYST/SPECIALIST, SR/EXP/PRN	156,144.67	16,086.97	-	500.00	1,740.70	
		SHARED SERVICES SR. MGR/MANAGER/SUPERVISOR	177,496.80	24,046.58	-	-	11,742.94	
		ELECTRIC OPERATIONS ANALYST/SPECIALIST, SR/EXP/PRN	168,382.00	14,559.53	-	2,561.14	6,115.83	
		CUSTOMER CARE AND CRE ANALYST/SPECIALIST, SR/EXP/PRN	126,350.04	10,933.23		338.29	152.08	
		SHARED SERVICES ANALYST/SPECIALIST, SR/EXP/PRN	136,147.61	18,053.68	3,453.57		258.35	
		GENERATION OPERATOR/PLANNER/SR	96,256.12		-	120,734.17		
		ELECTRIC OPERATIONS ANALYST/SPECIALIST, SR/EXP/PRN	130,090.00	11,237.06	-	5,000.00	1,684.86	
		GAS OPERATIONS ANALYST/SPECIALIST, SR/EXP/PRN	154,586.82	13,194.17	-	982.38	20,269.21	
		GENERATION ENGINEER/SR/EXP/PRN	142,440.00	12,325.51	-	10,700.00	383.00	
		GENERATION ANALYST/SPECIALIST, SR/EXP/PRN SHARED SERVICES LAND AGENT/CONSULTANT/SENIOR/EXPERT/PRINCIPAL	173,796.01 131,412.00	15,038.80 11,371.26	-	27,823.08 13,478.05	383.00 21,504.75	
		SAFETY, HEALTH, ECAP & DOT SR. MGR/MANAGER/SUPERVISOR	203,648.84	26,569.64	-	5,851.57	21,504.75 2,572.80	
		STRATEGY & POLICY ASST/TRADER/POLICY ANALYST/SPECIALIST, SR/EXP/PRN	173,875.30	22,560.60	-	3,000.00	4,028.26	
		HUMAN RESOURCES SR. MGR/MANAGER/SUPERVISOR	173,875.30	24,365.34	-	620.00	4,629.02	
		GAS OPERATIONS SR. MGR/MANAGER/SUPERVISOR	184,095.96	24,930.53	358.20	11,768.12	6,071.03	
		GAS OPERATIONS ENGINEER/ASSOC/SR/EXP/PRN	124,809.08	24,930.33	336.20	56,859.19	2,935.15	
		ETHICS & COMPLIANCE ASSISTANT/ANALYST/SPECIALIST, SR/EXP/PRN	135,303.64	11,690.51	-	50.00	386.86	
		GENERAL COUNSEL ANALYST/SPECIALIST, SR/EXP/PRN	137,471.86	17,614.17	-	750.00	-	
		GAS OPERATIONS SR. MGR/MANAGER/SUPERVISOR	145,020.68	16,625.31	_	3,606.84		
		FINANCE AND RISK SR. MGR/MANAGER/SUPERVISOR	67,105.42	13,980.08	_	16,169.64		
		FINANCE AND RISK ASSISTANT/ANALYST/SPECIALIST, SR/EXP/PRN	126,629.36	10,939.58	-	1,225.00	1,400.69	
		STRATEGY & POLICY ASST/TRADER/POLICY ANALYST/SPECIALIST, SR/EXP/PRN	79,345.50	6,853.80	-	371.40		
		CUSTOMER CARE AND CRE SR. PROGRAM/PROJECT MGR/MGR/SUPERVISOR	51,857.31	7,027.42	-	4,473.39	315.00	
		IT SR. MGR/MANAGER/SUPERVISOR	148,002.52	15,472.14	-	1,788.85	1,522.50	
		IT ASSISTANT/ANALYST/SPECIALIST/SR/EXP/PRN	155,560.64	13,332.50	-	1,500.00		
		FINANCE AND RISK SR. MGR/MANAGER/SUPERVISOR	173,324.93	22,251.50	3,453.57	1,000.00	8,078.07	
		IT ENGINEER/SR/EXP/PRN	128,596.00	11,097.92	-	997.12	2,372.40	
		ELECTRIC OPERATIONS/HUMAN RESOURCES INSTRUCTOR/SR/EXP/PRN	143,384.41	12,784.28	-	5,653.06	11,603.82	
		ELECTRIC OPERATIONS SR. MGR/MANAGER/SUPERVISOR	162,792.04	16,846.01	-	53,104.58	1,086.02	

1E	INITIALS	OCCUPATION	BASE COMPENSATION PAYMENTS (1)	INCENTIVE PAYMENTS (2)	LONG TERM INCENTIVE PROGRAM PAYMENTS (3)	OTHER PAYMENTS (4)	EXPENSE REIMBURSEMENTS (5)	NOTES
		ELECTRIC OPERATIONS CREW FOREMAN/LEADER	124,119.27	-	-	90,651.46	378.3	6
		ELECTRIC OPERATIONS ENGINEER/ASSOC/SR/EXP/PRN	92,266.96	-	-	37,992.83	1,604.2	9
		FINANCE AND RISK ASSISTANT/ANALYST/SPECIALIST, SR/EXP/PRN	144,679.06	18,462.24	-	1,600.00	491.9	5
		POWER GENERATION SR. MGR/MANAGER/SUPERVISOR	134,110.86	13,903.09	-	50,537.85	-	
		POWER GENERATION TECHNICIAN/OPERATOR/ENGINEER	124,076.18		-	46,557.13	-	
		ELECTRIC OPERATIONS ANALYST/SPECIALIST, SR/EXP/PRN	125,496.84	12,298.46	-	16,337.14	660.13	
		GENERATION SR. MGR/MANAGER/SUPERVISOR	189,190.05	19,625.40	-	75,724.20	1,298.7	5
		ELECTRIC OPERATIONS LINEMAN/TROUBLEMAN	109,444.91	-	-	219,064.13	-	
		CUSTOMER CARE AND CRE SR. PROGRAM/PROJECT MGR/MGR/SUPERVISOR	154,890.50	20,071.62	-	14,750.82	124.3	
		ELECTRIC OPERATIONS ANALYST/SPECIALIST, SR/EXP/PRN	128,334.30		-	2,778.56	1,016.7	4
		ELECTRIC OPERATIONS COORDINATOR/SR/EXP/PRN GAS OPERATIONS ANALYST/SPECIALIST, SR/EXP/PRN	130,528.96 175,282.60	15,140.76	-	71,465.13	-	
		ELECTRIC OPERATIONS ANALYST/SPECIALIST, SR/EXP/PRN	68,070.50	10,050.74	-	5,484.69	772.9	,
		IT ASSISTANT/ANALYST/SPECIALIST/SR/EXP/PRN	164,590.28	21,306.34	2,167.11	3,484.09	112.9.	3
		ELECTRIC OPERATIONS LINEMAN/TROUBLEMAN	126,512.14	21,300.34	2,107.11	55,641.01		
		IT ASSISTANT/ANALYST/SPECIALIST/SR/EXP/PRN	149,824.16	12,943.39	-	1,500.00	540.0	0
		GAS OPERATIONS SR. MGR/MANAGER/SUPERVISOR	118,150.22	11,975.15	-	9,003.07	936.7	
		ELECTRIC OPERATIONS SR. MGR/MANAGER/SUPERVISOR	142,109.96	14,736.26	-	94,371.26		
		GAS OPERATIONS/FINANCE AND RISK ENGINEER/SR/EXP/PRN	142,109.96 150,538.00	13,018.58	-	94,571.26	1,416.3 961.6	
		GAS OPERATIONS LEADER/CREW/FOREMAN	133,830.65	13,016.36	-	42.984.15	901.0.	-
		GAS OPERATIONS LEADER/CREW/FOREMAN GAS OPERATIONS LEADER/FOREMAN	123,356.55		-	42,984.15 57,582.68		
		GAS OPERATIONS ANALYST/SPECIALIST, SR/EXP/PRN	130,045.72	16,299.39	-	72,388.77	15,402.8	1
		GENERAL COUNSEL SENIOR COUNSEL	212,071.32	77,725.56	18,793.15	10,000.00	3,341.6	
		GAS OPERATIONS ANALYST/SPECIALIST, SR/EXP/PRN	181,314.15	15,639.65	1,123.74	10,000.00	115.0	
		ELECTRIC OPERATIONS ENGINEER/ASSOC/SR/EXP/PRN	125,263.20	13,039.03	1,123.74	102,138.65	115.0	U
		FINANCE AND RISK ASSISTANT/ANALYST/SPECIALIST, SR/EXP/PRN	134,131.70	11,587.70	_	2,200.00		
		GENERATION LEAD/FOREMAN	124,479.36	11,507.70	_	178,466.53		
		ELECTRIC OPERATIONS PROGRAM/PROJECT MGR/SR/EXP/PRN	136,161.86	15,294.24	-	8,309.84	7,687.7	4
		ELECTRIC OPERATIONS ANALYST/SPECIALIST, SR/EXP/PRN	119,346.48	13,274.24	_	74,301.25	1,718.8	
		ELECTRIC OPERATIONS LINEMAN/TROUBLEMAN	132,447.32			85,221.98	1,710.0.	,
		ELECTRIC OPERATIONS ANALYST/SPECIALIST, SR/EXP/PRN	154,574.10	13,266.76		1,370.16	2,429.1	4
		ELECTRIC OPERATIONS ENGINEER/ASSOC/SR/EXP/PRN	136,955.82	13,200.70	_	108,176.40	2,12,11	
		ELECTRIC OPERATIONS ENGINEER/ASSOC/SR/EXP/PRN	134,406.56		_	496.46	13.0	0
		ELECTRIC OPERATIONS SR. MGR/MANAGER/SUPERVISOR	170,026.56	22,034.20	_		13.0	
		GAS OPERATIONS SR. MGR/MANAGER/SUPERVISOR	194,197.64	25,165.26	1,988.01	2,400.00	3,368.0	5
		GAS OPERATIONS ANALYST/SPECIALIST, SR/EXP/PRN	181,719.98	15,659.84	-	3,522.48	366.1	
		ELECTRIC OPERATIONS LINEMAN/TROUBLEMAN	129,422.76		-	67,457.86	-	
		IT ASSISTANT/ANALYST/SPECIALIST/SR/EXP/PRN	156,301.08	13,524.93	-	3,807.78	166.9	0
		ELECTRIC OPERATIONS ENGINEER/ASSOC/SR/EXP/PRN	127,812.38	-	_	117,155.45	1,475.2	
		GENERAL COUNSEL ANALYST/SPECIALIST, SR/EXP/PRN	190,903.96	24,731.92	2,558.07	7,672.44	_	
		FINANCE AND RISK ASSISTANT/ANALYST/SPECIALIST, SR/EXP/PRN	146,055.78	18,781.42	· -	9,050.00	176.0	0
		ELECTRIC OPERATIONS LINEMAN/TROUBLEMAN	126,818.57		-	186,527.81	-	
		SUPPLY CHAIN/MATERIALS ANALYST/SPECIALIST, SR/EXP/PRN	125,320.46	10,670.52	-	-		
		GENERATION ANALYST/SPECIALIST, SR/EXP/PRN	41,684.01		-	31,916.86	2,057.6	0
		HUMAN RESOURCES ANALYST/SPECIALIST, SR/EXP/PRN	137,151.16	15,823.82	-	3,900.00	1,861.6	
		IT SR. MGR/MANAGER/SUPERVISOR	161,960.05	26,729.56	-	1,297.53	188.7	0
		ELECTRIC OPERATIONS ANALYST/SPECIALIST, SR/EXP/PRN	105,077.99	11,912.51	_	3,773.15	6,041.1	7
		ELECTRIC OPERATIONS LINEMAN/TROUBLEMAN	122,952.77			72,995.31	82.7	1
		ELECTRIC OPERATIONS ANALYST/SPECIALIST, SR/EXP/PRN	102,710.88	10,467.60		17,363.49	660.4	2
		GAS OPERATIONS SR. MGR/MANAGER/SUPERVISOR	163,522.75	16,806.23	_	5,979.20	1,980.4	5
		CUSTOMER CARE AND CRE ANALYST/SPECIALIST, SR/EXP/PRN	174,483.84	22,610.64		4,523.51	2,311.19	9
		ELECTRIC OPERATIONS ANALYST/SPECIALIST, SR/EXP/PRN	121,881.38	11,438.96		5,500.00	-	
		ELECTRIC OPERATIONS ENGINEER/ASSOC/SR/EXP/PRN	9,663.74		-	65,302.09	-	
		ELECTRIC OPERATIONS CREW FOREMAN/LEADER	129,176.60		-	117,018.41	-	
		GAS OPERATIONS SR. MGR/MANAGER/SUPERVISOR	173,227.80	18,648.11	-	3,391.04	2,414.2	4
		IT DIRECTOR/SR. DIRECTOR/CHIEF	230,649.39	81,171.85	26,425.59	5,720.15	13,564.9	9
		IT ASSISTANT/ANALYST/SPECIALIST/SR/EXP/PRN	178,737.20	23,161.80	-	-	540.0	0
		GENERAL COUNSEL SR. MGR/MANAGER/SUPERVISOR	170,525.35	22,996.45	-	940.68	2,734.5	2
		GAS OPERATIONS ANALYST/SPECIALIST, SR/EXP/PRN	168,015.06	14,351.76	-	1,500.00	1,706.6	0
		ELECTRIC OPERATIONS LINEMAN/TROUBLEMAN	126,024.19		-	62,108.14		
		ELECTRIC OPERATIONS JOURNEYMAN/TECHNICIAN/SR/EXP/PRN	132,996.29	-	-	101,352.77	-	
		POWER GENERATION ANALYST/SPECIALIST, SR/EXP/PRN	129,531.00	11,203.38	-	436.52	2,782.8	3

AME	INITIALS	OCCUPATION	BASE COMPENSATION PAYMENTS (1)	INCENTIVE PAYMENTS (2)	LONG TERM INCENTIVE PROGRAM PAYMENTS (3)	OTHER PAYMENTS (4)	EXPENSE REIMBURSEMENTS (5)	NOTES
		ELECTRIC OPERATIONS CREW FOREMAN/LEADER	135,093.99	-	-	81,419.93		
		CUSTOMER CARE AND CRE ANALYST/SPECIALIST, SR/EXP/PRN	137,391.86	11,857.00	-	1,750.00	6,604.51	
		GAS OPERATIONS/FINANCE AND RISK ENGINEER/SR/EXP/PRN	120,688.36	10,033.52	-	11,130.68	8,738.96	i
		CUSTOMER CARE AND CRE ANALYST/SPECIALIST, SR/EXP/PRN	132,455.90	11,442.95	-	1,778.29	896.71	
		GAS OPERATIONS ANALYST/SPECIALIST, SR/EXP/PRN	126,480.00	10,929.60	-	-	-	
		T ASSISTANT/ANALYST/SPECIALIST/SR/EXP/PRN	148,531.70	12,835.14	-	-	135.00	
		SHARED SERVICES SR. MGR/MANAGER/SUPERVISOR	171,058.89	23,510.60	5,401.17	3,605.06	3,764.90	1
		GENERATION SR. MGR/MANAGER/SUPERVISOR	152,063.61	15,837.08	-	70,679.97	-	
		SAFETY, HEALTH, ECAP & DOT ASSISTANT/ANALYST/SPECIALIST, SR/EXP/PRN	146,136.20	12,624.78	-	3,194.40	91.06	
		ELECTRIC OPERATIONS SR. MGR/MANAGER/SUPERVISOR	152,787.04	18,244.78	-	14,659.35	4,144.48	
		ELECTRIC OPERATIONS ENGINEER/ASSOC/SR/EXP/PRN	129,738.02	-	-	113,918.83	68.44	
		ELECTRIC OPERATIONS ANALYST/SPECIALIST, SR/EXP/PRN	112,581.79	12,063.98	-	16,803.81	958.48	
		ELECTRIC OPERATIONS SR. MGR/MANAGER/SUPERVISOR	139,551.07	16,349.28	-	17,470.94	6,380.28	
		GAS OPERATIONS ANALYST/SPECIALIST, SR/EXP/PRN	80,802.00	13,040.66	-	9,758.15	-	
		GENERATION ANALYST/SPECIALIST, SR/EXP/PRN	172,128.56	14,980.95	-	15,633.94	2,219.38	
		ELECTRIC OPERATIONS OPERATOR/DISPATCHER/OPERATOR/SR/EXP/PRN	124,486.73	-	-	30,175.33	-	
		ELECTRIC OPERATIONS CREW FOREMAN/LEADER	136,859.19	-	-	147,716.90	121.45	
		GENERAL COUNSEL SR. MGR/MANAGER/SUPERVISOR	149,973.16	19,414.12	1,482.62	2,750.00	-	
		ELECTRIC OPERATIONS ANALYST/SPECIALIST, SR/EXP/PRN	168,792.00	14,605.78	-	12,266.75	953.09	
		SHARED SERVICES SPECIALIS/SR/EXP/PRN	138,744.00	12,005.69	-	7,980.01	4,518.47	
		ELECTRIC OPERATIONS ANALYST/SPECIALIST, SR/EXP/PRN	136,328.52	11,638.88	-	14,903.66	799.48	
		SUPPLY CHAIN/MATERIALS SR. MGR/MANAGER/SUPERVISOR	147,422.86	19,103.91	1,498.32	11,480.00	62.84	
		T ASSISTANT/ANALYST/SPECIALIST/SR/EXP/PRN	148,323.00	13,347.96	-	9,949.69	225.00	1
		ELECTRIC OPERATIONS ANALYST/SPECIALIST, SR/EXP/PRN	97,498.80	7,357.79	-	15,250.00	3,391.82	
		GENERAL COUNSEL SENIOR COUNSEL	210,579.58	77,270.25	24,113.75	1,000.00	1,168.12	
		GENERATION SR. MGR/MANAGER/SUPERVISOR	130,364.97	12,531.46	· .	9,521.89	1,070.77	
		GAS OPERATIONS DIRECTOR/SR. DIRECTOR/CHIEF	219,976.86	78,847.80	27,942.28	11,000.00	25,179.36	
		ELECTRIC OPERATIONS CREW FOREMAN/LEADER	142,338.08	-		80,684.83		
		FINANCE AND RISK SR. MGR/MANAGER/SUPERVISOR	156,706.26	20,182.36	7,477.20	1,020.00	240.83	
		HUMAN RESOURCES DIRECTOR/SR. DIRECTOR/CHIEF	208,920.84	77,327.94	12,309.18	9,069.50	8,149.04	
		ELECTRIC OPERATIONS ANALYST/SPECIALIST, SR/EXP/PRN	173,796.00	15,038.80	12,505.10	400.00	183.04	
		GAS OPERATIONS/FINANCE AND RISK ENGINEER/SR/EXP/PRN	148,210.46	12,746.62	_	2,086.53	1,564.80	
		ELECTRIC OPERATIONS ANALYST/SPECIALIST, SR/EXP/PRN	139,169.16	18,024.88	_	4,500.00	715.32	
		GAS OPERATIONS ANALYST/SPECIALIST, SR/EXP/PRN	133,174.52	11,269.20	-	75.00	132.37	
		ELECTRIC OPERATIONS ANALYST/SPECIALIST, SR/EXP/PRN	168,312.65	14,602.68	-	1,741.47	2,831.61	
		· ·	125,772.94		-	57,283.83	2,831.01	
		GAS OPERATIONS LEADER/FOREMAN ELECTRIC OPERATIONS CREW FOREMAN/LEADER	116,242.24	-	-	77,396.08	-	
				- 02.110.40	15 021 52		-	
		GENERAL COUNSEL SENIOR COUNSEL	160,981.31	83,118.68	16,021.52	26,782.38	666.28	
		ELECTRIC OPERATIONS SR. MGR/MANAGER/SUPERVISOR	156,103.56	20,228.82	1,498.32	-	13,119.35	
		ELECTRIC OPERATIONS INSPECTOR/OPERATOR	123,631.29			104,842.99		
		FINANCE AND RISK SR. MGR/MANAGER/SUPERVISOR	190,646.70	24,707.72	2,916.27		711.66	
		ELECTRIC OPERATIONS DIRECTOR/SR. DIRECTOR/CHIEF	192,713.00	64,711.48	8,071.29	11,307.80	6,967.22	
		ELECTRIC OPERATIONS SR. MGR/MANAGER/SUPERVISOR	44,291.25	12,031.17	-	16,472.22	-	
		GAS OPERATIONS ANALYST/SPECIALIST, SR/EXP/PRN	127,918.88	11,048.06	-	-	-	
		ELECTRIC OPERATIONS ANALYST/SPECIALIST, SR/EXP/PRN	128,982.20	12,827.25	-	1,300.00	1,013.86	
		FINANCE AND RISK SR. MGR/MANAGER/SUPERVISOR	167,429.22	21,404.20	5,408.82	4,625.46	3,360.87	
		ELECTRIC OPERATIONS SR. MGR/MANAGER/SUPERVISOR	169,996.30	22,032.04	-	19,725.00	4,324.77	
		ELECTRIC OPERATIONS SR. MGR/MANAGER/SUPERVISOR	129,444.69	12,736.98	-	4,000.00	3,062.68	
		ELECTRIC OPERATIONS LINEMAN/TROUBLEMAN	119,852.61	-	-	131,126.85	285.36	
		GAS OPERATIONS SR. MGR/MANAGER/SUPERVISOR	143,405.83	11,930.93	-	7,332.93	25,811.53	
		ELECTRIC OPERATIONS LINEMAN/TROUBLEMAN	124,929.61	-	-	137,909.35	-	
		ELECTRIC OPERATIONS LINEMAN/TROUBLEMAN	128,480.07	-	-	102,754.78	-	
		ELECTRIC OPERATIONS LINEMAN/TROUBLEMAN	109,406.86	-	-	64,627.29	995.28	
		ELECTRIC OPERATIONS LINEMAN/TROUBLEMAN	121,184.23	-	-	94,063.03	124.12	
		GAS OPERATIONS ANALYST/SPECIALIST, SR/EXP/PRN	147,804.02	12,561.65	-	3,244.40	2,042.55	
		ELECTRIC OPERATIONS ANALYST/SPECIALIST, SR/EXP/PRN	168,804.00	14,606.83	-	18,388.83	1,299.51	
		ELECTRIC OPERATIONS ENGINEER/SR/EXP/PRN	135,089.10	11,609.50	_	2,692.83	2,210.31	
		FINANCE AND RISK SR. MGR/MANAGER/SUPERVISOR	130,281.98	13,248.56	-	8,735.60	-	
		STRATEGY & POLICY ASST/TRADER/POLICY ANALYST/SPECIALIST, SR/EXP/PRN	180,120.00	23,379.03	_	59,482.00		
					_	24,037.15	9,149.73	
		ELECTRIC OPERATIONS SR. MGR/MANAGER/SUPERVISOR	165.438.00	21.578.07				
		ELECTRIC OPERATIONS SR. MGR/MANAGER/SUPERVISOR GAS OPERATIONS ANALYST/SPECIALIST SR/FXP/PRN	165,438.00 112,635.04	21,578.07	-			
		ELECTRIC OPERATIONS SR. MGRMANAGER/SUPERVISOR GAS OPERATIONS ANALYST/SPECIALIST, SR/EXP/PRN IT ASSISTANT/ANALYST/SPECIALIST/SR/EXP/PRN	165,438.00 112,635.04 162,186.96	21,578.07 9,452.14 21,753.06	-	3,000.00 4,054.67	192.82	

NAME	INITIALS	OCCUPATION	BASE COMPENSATION PAYMENTS (1)	INCENTIVE PAYMENTS (2)	LONG TERM INCENTIVE PROGRAM PAYMENTS (3)	OTHER PAYMENTS (4)	EXPENSE REIMBURSEMENTS (5)	NOTES
		IT SR. MGR/MANAGER/SUPERVISOR	151,591.34	15,719.46	-	-	1,147.24	
		IT ASSISTANT/ANALYST/SPECIALIST/SR/EXP/PRN	134,213.34	11,594.77	-	11,370.38	33.20	
		IT ASSISTANT/ANALYST/SPECIALIST/SR/EXP/PRN	149,623.17	12,474.71	-	2,225.00	1,476.24	
		ELECTRIC OPERATIONS ANALYST/SPECIALIST, SR/EXP/PRN	141,931.12	12,192.09	-	400.00	167.20	
		ELECTRIC OPERATIONS ANALYST/SPECIALIST, SR/EXP/PRN	145,440.49	13,623.28	-	1,204.40	3,083.44	
		IT SR. MGR/MANAGER/SUPERVISOR	174,878.96	22,661.85	1,123.74	6,971.70	810.88	
		GAS OPERATIONS SR. MGR/MANAGER/SUPERVISOR	141,839.64	14,694.69	-	1,100.00	-	
		ELECTRIC OPERATIONS ANALYST/SPECIALIST, SR/EXP/PRN	132,433.30	11,886.07	-	138,033.17	2,173.61	
		GAS OPERATIONS ANALYST/SPECIALIST, SR/EXP/PRN	146,212.72	12,513.69	-	100.00	-	
		ELECTRIC OPERATIONS ENGINEER/ASSOC/SR/EXP/PRN	131,552.09	-	-	82,135.05	-	
		GENERATION PROTECT TECHNICIAN	105,242.46	-	-	32,486.25	-	
		FINANCE AND RISK ASSISTANT/ANALYST/SPECIALIST, SR/EXP/PRN	138,646.66	11,977.75	-	750.00	3,045.83	
		GAS/ELECTRIC OPERATIONS SPECIALIST/SR/EXP/PRN	125,864.80	-	-	61,856.82	413.33	
		GENERAL COUNSEL SENIOR COUNSEL	72,351.28	17,572.25	17,853.81	-	440.75	
		SHARED SERVICES PLANNER/SR/EXP/PRN	146,172.00	12,648.46	-	7,432.41	3,152.04	
		ELECTRIC OPERATIONS JOURNEYMAN/TECHNICIAN/SR/EXP/PRN	114,711.20	-	-	14,455.96	-	
		ELECTRIC OPERATIONS ENGINEER/SR/EXP/PRN	122,948.60	11,124.46	-	13,031.44	8,721.99	
		ELECTRIC OPERATIONS ANALYST/SPECIALIST, SR/EXP/PRN	163,481.35	21,163.34	-	2,700.00	1,366.65	
		ELECTRIC OPERATIONS LINEMAN/TROUBLEMAN	126,236.26	•	-	70,201.87	63.92	
		GAS OPERATIONS SR. MGR/MANAGER/SUPERVISOR	157,738.70	16,339.71	-	38,164.67	540.98	
		FINANCE AND RISK SR. MGR/MANAGER/SUPERVISOR	178,607.64	23,145.02	7,656.30	16,350.00	616.59	
		ELECTRIC OPERATIONS ANALYST/SPECIALIST, SR/EXP/PRN	157,367.00	20,387.15	716.40	4,000.00		
		ETHICS & COMPLIANCE SR. MGR/MANAGER/SUPERVISOR	158,154.03	22,281.64	-	485.97	503.20	
		ELECTRIC OPERATIONS ANALYST/SPECIALIST, SR/EXP/PRN	187,812.00	16,251.62	-	2,708.71	19,939.83	
		ELECTRIC OPERATIONS ANALYST/SPECIALIST, SR/EXP/PRN	144,140.75	12,326.61	-	2,565.52	136.88	
		ELECTRIC OPERATIONS ESTIMATOR/SR/EXP/PRN	118,403.93	-	-	5,942.25	497.32	
		GAS OPERATIONS SR. MGR/MANAGER/SUPERVISOR	156,986.64	14,095.26	-	12,650.00	2,737.08	
		ELECTRIC OPERATIONS ESTIMATOR/SR/EXP/PRN	114,420.48	-	-	81,316.07	708.18	
		CUSTOMER CARE AND CRE ANALYST/SPECIALIST, SR/EXP/PRN	126,260.20	10,906.25	-		1,398.62	
		GAS OPERATIONS ANALYST/SPECIALIST, SR/EXP/PRN	124,448.30	11,841.08	-	2,030.16	2,229.79	
		GAS OPERATIONS ANALYST/SPECIALIST, SR/EXP/PRN	155,362.25	13,409.37	-	200.00	1,740.70	
		STRATEGY & POLICY ASST./TRADER/POLICY ANALYST/SPECIALIST, SR/EXP/PRN	155,195.20	20,095.32	1,898.46	1,175.00	2,148.96	
		ELECTRIC OPERATIONS ANALYST/SPECIALIST, SR/EXP/PRN	111,358.34	-	-	43,969.12	30.00	
		STRATEGY & POLICY SR. MGR/MANAGER/SUPERVISOR	159,910.54	20,519.60	2,525.31	542.76	517.69	
		CUSTOMER CARE AND CRE ANALYST/SPECIALIST, SR/EXP/PRN	149,471.84	19,369.42	749.16	2,523.96	-	
		CUSTOMER CARE AND CRE ANALYST/SPECIALIST, SR/EXP/PRN	66,327.32	2,748.96	-	10,000.00	312.48	
		GAS OPERATIONS SR. MGR/MANAGER/SUPERVISOR	157,649.00	16,343.27	-	42,746.80	-	
		GENERATION ANALYST/SPECIALIST, SR/EXP/PRN	186,492.00	24,206.07	-	13,106.01	3,648.08	
		SUPPLY CHAIN/MATERIALS ANALYST/SPECIALIST, SR/EXP/PRN	150,000.00	19,469.53	-	2,000.00	2,076.76	
		CUSTOMER CARE AND CRE ANALYST/SPECIALIST, SR/EXP/PRN	127,081.59	10,770.19	-	25.00	141.04	
		GAS OPERATIONS SR. MGR/MANAGER/SUPERVISOR	171,093.57	15,651.05	-	1,000.00	757.01	
		ELECTRIC OPERATIONS ANALYST/SPECIALIST, SR/EXP/PRN	154,834.24	13,881.62	-	-	3,420.35	
		ELECTRIC OPERATIONS ANALYST/SPECIALIST, SR/EXP/PRN	168,014.00	14,517.07	-	47,403.66	2,762.53	
		GAS OPERATIONS SR. MGR/MANAGER/SUPERVISOR	148,310.56	16,119.08	-	41,364.74	4,339.50	
		ELECTRIC OPERATIONS CREW FOREMAN/LEADER	111,410.88		-	12,536.29	1,251.59	
		POWER GENERATION SR. MGR/MANAGER/SUPERVISOR	157,438.63	19,523.81	-	2,500.00	7,871.52	
		GAS OPERATIONS CREW FOREMAN/LEADER	53,907.96	-	-	-		
		SUPPLY CHAIN/MATERIALS ANALYST/SR/EXP/PRN	135,312.00	11,726.60	-	20,146.01		
		GAS OPERATIONS SR. MGR/MANAGER/SUPERVISOR	150,970.22	15,316.19	-	6,451.16	4,449.96	
		POWER GENERATION SR. MGR/MANAGER/SUPERVISOR	162,392.64	16,495.30	-	31,338.90	1,157.15	
		POWER GENERATION SR. MGR/MANAGER/SUPERVISOR	149,351.50	15,486.36	-	5,013.42	1,988.09	
		GAS OPERATIONS LEADER/FOREMAN	21,048.55		-	41,580.98		
		ELECTRIC OPERATIONS SR. MGR/MANAGER/SUPERVISOR	204,084.96	27,549.17	16,945.36	16,122.55		
		CUSTOMER CARE AND CRE SR. PROGRAM/PROJECT MGR/MGR/SUPERVISOR	169,595.70	21,977.19	6,907.14	1,800.00	1,989.65	
		ELECTRIC OPERATIONS CREW FOREMAN/LEADER	136,071.17	-	-	102,089.08	-	
		ELECTRIC OPERATIONS CREW FOREMAN/LEADER	133,313.24		-	50,743.40		
		GAS OPERATIONS SR. MGR/MANAGER/SUPERVISOR	171,171.70	17,726.65	-	42,881.13	3,905.28	
		POWER GENERATION SR. MGR/MANAGER/SUPERVISOR	136,800.86	14,184.98	-	20,975.28	610.18	
		ELECTRIC OPERATIONS ENGINEER/ASSOC/SR/EXP/PRN	104,234.03	- 1,101.50	_	10,277.54	-	
		ELECTRIC OPERATIONS ESTIMATOR/SR/EXP/PRN	120,400.43		-	92,682.82	97.64	
		POWER GENERATION LEAD TECHNICIAN/OPERATOR	142,778.80	-		51,848.29	52.20	
		STRATEGY & POLICY ASST/TRADER/POLICY ANALYST/SPECIALIST, SR/EXP/PRN	32,627.19	4,325.38	-	398.01	32.20	
		ELECTRIC OPERATIONS SR. MGR/MANAGER/SUPERVISOR	137,240.66	14,137.07	_	107,558.29	97.38	
		The state of the s	157,240.00	17,137.07	•	107,550.25	91.38	

ME	INITIALS	OCCUPATION	BASE COMPENSATION PAYMENTS (1)	INCENTIVE PAYMENTS (2)	LONG TERM INCENTIVE PROGRAM PAYMENTS (3)	OTHER PAYMENTS (4)	EXPENSE REIMBURSEMENTS (5)	NOTES
		SHARED SERVICES PLANNER/SR/EXP/PRN	145,786.00	13,234.11	-	18,858.59	9,892.04	1
		IT ASSISTANT/ANALYST/SPECIALIST/SR/EXP/PRN	155,221.54	20,119.87	-	1,000.00	1,398.01	1
		ELECTRIC OPERATIONS ANALYST/SPECIALIST, SR/EXP/PRN	128,618.66	11,109.97	-	4,834.04	2,995.84	
		ELECTRIC OPERATIONS ANALYST/SPECIALIST, SR/EXP/PRN	159,386.04	14,113.68	-	64,275.00	29,548.99	
		SHARED SERVICES PLANNER/SURVEYOR/SENIOR/PRINCIPAL	159,192.00	13,775.08	-	10,274.62	18,332.32	
		GENERATION ANALYST/SPECIALIST, SR/EXP/PRN	156,469.00	13,556.00	-	47,252.51	2,798.49	
		ELECTRIC OPERATIONS ANALYST/SPECIALIST, SR/EXP/PRN	122,196.30	13,734.07	-	85,386.43	33,580.22	
		CUSTOMER CARE AND CRE ANALYST/SPECIALIST, SR/EXP/PRN	128,700.00	11,136.59	-	5,920.16	72.10)
		GAS OPERATIONS ANALYST/SPECIALIST, SR/EXP/PRN	120,314.29	-	-	14,811.87	-	
		CUSTOMER CARE AND CRE SR. PROGRAM/PROJECT MGR/MGR/SUPERVISOR	128,166.68	13,485.69	-	5,203.36	457.82	2
		FINANCE AND RISK ASSISTANT/ANALYST/SPECIALIST, SR/EXP/PRN FINANCE AND RISK ASSISTANT/ANALYST/SPECIALIST, SR/EXP/PRN	140,911.27 189,581.04	14,694.14 26,247.49	-	8,596.00	425.00	
		GAS OPERATIONS ANALYST/SPECIALIST, SR/EXP/PRN	122,310.10	10,449.94	-	12,479.05 2,387.41	423.00 69.14	
		ELECTRIC OPERATIONS ENGINEER/SR/EXP/PRN	113,389.19	10,449.94	-	12,379.40	1,106.12	
		CUSTOMER CARE AND CRE SR. PROGRAM/PROJECT MGR/MGR/SUPERVISOR	143,991.96	14,951.77	-	7,806.14	5,108.11	
		ELECTRIC OPERATIONS ENGINEER/ASSOC/SR/EXP/PRN	118,119.06	14,931.77	-	105,405.98	864.23	
		ELECTRIC OPERATIONS ENGINEER/ASSOC/SR/EAP/PRN ELECTRIC OPERATIONS ENGINEER/SR/EXP/PRN	137,180.00	11,846.37	-	7,589.29	9,127.74	
				11,640.37	-			
		ELECTRIC OPERATIONS ESTIMATOR/SR/EXP/PRN	120,685.90	•	-	76,142.88	58.78	
		ELECTRIC OPERATIONS OPERATOR/DISPATCHER/OPERATOR/SR/EXP/PRN	122,248.30	-	-	92,198.25 21,345.83		
		ELECTRIC OPERATIONS ENGINEER/ASSOC/SR/EXP/PRN GAS OPERATIONS ANALYST/SPECIALIST, SR/EXP/PRN	123,946.97 141,385.22	11,871.37	-	21,345.83	524.93	2
		IT ASSISTANT/ANALYST/SPECIALIST/SR/EXP/PRN	135,675.00	17,610.20	-	5,200.00	9,463.10	
		IT ASSISTANT/ANALYST/SPECIALIST/SK/EXP/PKN GENERATION SR. MGR/MANAGER/SUPERVISOR	135,675.00	18,937.59	-	29,876.80	9,463.10 8,054.42	
			86,828.00		-	135,775.07		
		ELECTRIC OPERATIONS/HUMAN RESOURCES INSTRUCTOR/SR/EXP/PRN CUSTOMER CARE AND CRE SR. PROGRAM/PROJECT MGR/MGR/SUPERVISOR	184,788.34	7,429.28 23,801.86	3,632.67	450.00	129.90 11,218.73	
					3,032.07			
		IT SR. MGR/MANAGER/SUPERVISOR	149,631.64	15,424.18	-	3,432.36	595.06	
		GAS OPERATIONS/FINANCE AND RISK ENGINEER/SR/EXP/PRN ELECTRIC OPERATIONS OPERATOR/DISPATCHER/OPERATOR/SR/EXP/PRN	8,762.65 99,248.53		-	17,173.75	287.15	,
					-	336,354.58	405.00	
		IT ASSISTANT/ANALYST/SPECIALIST/SR/EXP/PRN ELECTRIC OPERATIONS ANALYST/SPECIALIST, SR/EXP/PRN	126,097.34 182,484.00	10,896.52 15,790.58	-	2,875.24 6,073.59	405.00	
		FINANCE AND RISK ASSISTANT/ANALYST/SPECIALIST, SR/EXP/PRN	123,956.28	11,061.80	-	14,563.30	2,705.85 3,492.36	
		ELECTRIC OPERATIONS ANALYST/SPECIALIST, SR/EXP/PRN	11,621.00	11,001.80	-	3,992.00	3,492.30	
		GAS OPERATIONS ANALYST/SPECIALIST, SR/EXP/PRN	133,499.34	11,530.04	-	4,550.00	10,070.65	
					-			
		IT ASSISTANT/ANALYST/SPECIALIST/SR/EXP/PRN GENERATION ANALYST/SPECIALIST, SR/EXP/PRN	143,805.40 151,116.00	12,348.67 13,067.27	-	7,000.00 20,606.40	18.18 2,431.05	
		FINANCE AND RISK SR. MGR/MANAGER/SUPERVISOR	186,503.48	24,139.92	6,907.14			
		FINANCE AND RISK SK. MGR/MANAGER/SUPER VISOR ELECTRIC OPERATIONS LINEMAN/TROUBLEMAN	186,503.48 126,730.99	24,139.92	6,907.14	5,025.00 144,746.70	237.88 42.90	
					-			
		ELECTRIC OPERATIONS ANALYST/SPECIALIST, SR/EXP/PRN ELECTRIC OPERATIONS ANALYST/SPECIALIST, SR/EXP/PRN	101,055.51 148,212.36	12,865.88 12,802.44	-	28,584.76 14,185.86	247.91 1,103.39	
			122,221.14	12,802.44	-		1,103.35	,
		GAS OPERATIONS ENGINEER/ASSOC/SR/EXP/PRN ELECTRIC OPERATIONS CREW FOREMAN/LEADER	136.623.42		-	38,382.58 78,539.10	60.00	
		GENERATION ANALYST/SPECIALIST, SR/EXP/PRN	173,796.00	15,038.80	•	78,539.10 55,246.39	60.00	,
		SHARED SERVICES SR. MGR/MANAGER/SUPERVISOR	175,796.00	13,038.80	-	3,797.34	2.748.08	2
		POWER GENERATION SR. MGR/MANAGER/SUPERVISOR	175,618.14	22,763.67	•	3,797.34	13,844.27	
		HUMAN RESOURCES SR. MGR/MANAGER/SUPERVISOR	136,206.15	13,732.70	-	18,423.66	2,813.08	
		OFFICE OF PRESIDENT & COO SR. MGR/MGR/SUPV/DIR/SR. DIR/CHIEF	152,833.36	19,826.36	•	18,423.00	2,813.08	
		GAS OPERATIONS LEADER/CREW/FOREMAN	36,956.80	19,820.30	-	54,474.63	2,211.34	
		GAS OPERATIONS LEADER/CREW/FOREMAN GAS OPERATIONS SR. MGR/MANAGER/SUPERVISOR	127,256.04	12,919.32		69,674.54	10.66	5
		ELECTRIC OPERATIONS SR. MGR/MANAGER/SUPERVISOR	145,000.58	14,914.57	-	56,981.37	692.72	
		ELECTRIC OPERATIONS SR. MGR/MANAGER/SUPERVISOR ELECTRIC OPERATIONS SR. MGR/MANAGER/SUPERVISOR	132,446.06	13,305.55	-	27,946.53	14,680.51	
		GENERATION INSTRUCTOR/TRAINER/TECHNICIAN/SR/EXP/PRN	127,952.70	15,505.55		51,825.73	180.16	
		ELECTRIC OPERATIONS ANALYST/SPECIALIST, SR/EXP/PRN	128,558.92	11,025.16		6,500.00	30,735.83	
		FINANCE AND RISK SR. MGR/MANAGER/SUPER VISOR	214,230.70	27,768.65	9,107.01	2,100.00	981.17	
		CUSTOMER CARE AND CRE ANALYST/SPECIALIST, SR/EXP/PRN	128,314.46	11,062.40	2,107.01	8,915.79	2,320.57	
		GAS OPERATIONS ANALYST/SPECIALIST, SR/EXP/PRN	175,307.04	22,754.31	-	2,174.24	2,320.37	
		ELECTRIC OPERATIONS JOURNEYMAN/TECHNICIAN/SR/EXP/PRN	129,622.14	22,734.31		49,397.70		
		STRATEGY & POLICY ASST/TRADER/POLICY ANALYST/SPECIALIST, SR/EXP/PRN	136,820.00	17,732.28	-	6,557.45	4,129.75	5
		GAS OPERATIONS ANALYST/SPECIALIST, SR/EXP/PRN	163,529.21	14,318.16		د4. <i>ا د</i> د, ₀	+,129.73	
		ELECTRIC OPERATIONS LINEMAN/TROUBLEMAN	121,226.10	14,318.10	-	116,532.00		
		ELECTRIC OPERATIONS LINEMAN/TROUBLEMAN ELECTRIC OPERATIONS LINEMAN/TROUBLEMAN	128,251.56	•	-	150,534.82		
		IT ASSISTANT/ANALYST/SPECIALIST/SR/EXP/PRN	152,570.86	13,360.87	-	1,500.70	2,989.94	1
		II ASSISTANT/ANAL IST/SPECIALIST/SR/EAF/PRIN	132,370.86	13,300.87	-		2,989.94	
		ELECTRIC OPERATIONS LINEMAN/TROUBLEMAN	121,554.73			135,694.91	1,208.87	7

NAME	INITIALS	OCCUPATION	BASE COMPENSATION PAYMENTS (1)	INCENTIVE PAYMENTS (2)	LONG TERM INCENTIVE PROGRAM PAYMENTS (3)	OTHER PAYMENTS (4)	EXPENSE REIMBURSEMENTS (5)	NOTES
		STRATEGY & POLICY ASST./TRADER/POLICY ANALYST/SPECIALIST, SR/EXP/PRN	142,914.06	18,553.42	-	-	21.76	
		ELECTRIC OPERATIONS LINEMAN/TROUBLEMAN	126,326.10		-	140,354.55	-	
		IT DIRECTOR/SR. DIRECTOR/CHIEF	236,045.04	82,445.15	21,307.79	11,941.35	5,641.18	
		IT SR. MGR/MANAGER/SUPERVISOR	175,087.32	22,553.95	-	8,398.00	675.00	
		GAS/ELECTRIC OPERATIONS SPECIALIST/SR/EXP/PRN	126,710.81		-	59,772.99	4,847.64	
		GAS OPERATIONS CREW FOREMAN/LEADER	102,541.91		-	56,773.97	138.31	
		ELECTRIC OPERATIONS SR. MGR/MANAGER/SUPERVISOR	160,294.20	16,604.44	-	33,816.78	1,045.62	
		IT SR. MGR/MANAGER/SUPERVISOR	159,535.66	16,521.61	-	14,979.30	10,720.64	
		GENERATION ANALYST/SPECIALIST, SR/EXP/PRN	134,123.12	•	-	32,349.85	-	
		GAS OPERATIONS LEADER/CREW/FOREMAN	129,473.72		-	104,594.17	230.82	
		GENERATION SR. MGR/MANAGER/SUPERVISOR	155,250.00	16,077.78	-	3,573.20	4,962.36	
		GENERATION SR. MGR/MANAGER/SUPERVISOR	158,319.90	16,409.10	-	15,206.88	2,204.99	
		ELECTRIC OPERATIONS SR. MGR/MGR./SUPV.	20,737.20		-	-	-	
		GENERATION COORDINATOR/ASSISTANT/ANALYST/AUDITOR/SR/EXP/PRN	120,507.32	11,190.18	-	17,400.13	-	
		IT SR. MGR/MANAGER/SUPERVISOR	180,649.04	23,403.37	-	6,500.00	422.62	
		CUSTOMER CARE AND CRE ANALYST/SPECIALIST, SR/EXP/PRN	141,968.80	18,391.23	-	5,185.24	-	
		FINANCE AND RISK ASSISTANT/ANALYST/SPECIALIST, SR/EXP/PRN	140,572.34	18,216.19	-	550.00		
		ELECTRIC OPERATIONS LINEMAN/TROUBLEMAN	120,129.96		-	119,354.59	86.06	
		ELECTRIC OPERATIONS LINEMAN/TROUBLEMAN	119,847.00		-	148,699.25	3,223.19	
		GAS/ELECTRIC OPERATIONS SPECIALIST/SR/EXP/PRN	101,260.82	-	-	26,420.62	397.10	
		ELECTRIC OPERATIONS ANALYST/SPECIALIST, SR/EXP/PRN	155,507.86	20,153.75	-	3,500.00	-	
		ELECTRIC OPERATIONS SR. MGR/MANAGER/SUPERVISOR	128,000.04	13,291.20	-	16,438.90	381.64	
		GAS OPERATIONS SR. MGR/MANAGER/SUPERVISOR	113,448.49	13,592.85	-	2,337.36	-	
		STRATEGY & POLICY ASST./TRADER/POLICY ANALYST/SPECIALIST, SR/EXP/PRN	117,026.96	11,942.04	-	1,208.88	-	
		ELECTRIC OPERATIONS ESTIMATOR/SR/EXP/PRN	122,509.93	-	-	100,120.39	234.54	
		GAS OPERATIONS/FINANCE AND RISK ENGINEER/SR/EXP/PRN	120,192.23	10,259.09	-	1,111.31	22,926.10	
		ELECTRIC OPERATIONS LINEMAN/TROUBLEMAN	111,383.81		-	181,416.57	-	
		ELECTRIC OPERATIONS OPERATOR/DISPATCHER/OPERATOR/SR/EXP/PRN	129,123.02	-	-	49,952.95	-	
		SUPPLY CHAIN/MATERIALS SR. MGR/MANAGER/SUPERVISOR	150,107.54	15,553.27	-	23,408.50	1,438.76	
		ELECTRIC OPERATIONS ESTIMATOR/SR/EXP/PRN	112,377.04	-	-	7,978.38	-	
		GAS OPERATIONS SR. MGR/MANAGER/SUPERVISOR	151,030.74	15,472.88	-	751.04	1,231.26	
		ELECTRIC OPERATIONS LINEMAN/TROUBLEMAN	31,188.75		-	39,290.65	-	
		ELECTRIC OPERATIONS ENGINEER/SR/EXP/PRN	150,804.00	13,049.27	-	1,527.50	-	
		ELECTRIC OPERATIONS ENGINEER/ASSOC/SR/EXP/PRN	122,979.26		-	46,785.59	4,738.20	
		ELECTRIC OPERATIONS SR. MGR/MANAGER/SUPERVISOR	166,062.16	17,189.87	-	1,800.00	1,222.56	
		ELECTRIC OPERATIONS DIRECTOR/SR. DIRECTOR/CHIEF	195,576.55	36,714.77	11,647.17	30,826.04	3,744.98	
		ELECTRIC OPERATIONS ENGINEER/ASSOC/SR/EXP/PRN	120,200.49		-	302,116.29	-	
		SHARED SERVICES SR. MGR/MANAGER/SUPERVISOR	79,270.63	15,263.30	4,381.83	14,602.49	494.02	
		GAS OPERATIONS ANALYST/SPECIALIST, SR/EXP/PRN	131,038.14	12,592.12	-	7,211.61	2,041.76	
		ELECTRIC OPERATIONS ENGINEER/SR/EXP/PRN	143,033.50	12,325.51	-	2,396.80	1,168.91	
		STRATEGY & POLICY SR. MGR/MANAGER/SUPERVISOR	172,787.00	22,445.38	1,808.91	33.88	1,587.25	
		GAS OPERATIONS ANALYST/SPECIALIST, SR/EXP/PRN	140,683.43	12,492.84	-	3,895.86	4,031.94	
		HUMAN RESOURCES SR. MGR/MANAGER/SUPERVISOR	122,246.94	12,547.98	-	-	2,747.15	
		GENERATION SR. MGR/MANAGER/SUPER VISOR	159,448.20	16,529.79	-	62,921.60		
		CUSTOMER CARE AND CRE ANALYST/SPECIALIST, SR/EXP/PRN	124,214.36	10,717.03	-	2,407.20	-	
		SUPPLY CHAIN/MATERIALS ANALYST/SPECIALIST, SR/EXP/PRN	122,263.61	10,494.34	-	7,500.00	5,143.15	
		ELECTRIC OPERATIONS SR. MGR/MANAGER/SUPERVISOR	164,665.50	17,068.40	-	4,400.00	9,918.73	
		ELECTRIC OPERATIONS SR. MGR/MANAGER/SUPERVISOR	153,977.27	19,858.94	-	5,680.00	300.84	
		GAS/ELECTRIC OPERATIONS SPECIALIST/SR/EXP/PRN	122,647.54	-	-	63,197.93	1,696.85	
		GAS OPERATIONS/FINANCE AND RISK ENGINEER/SR/EXP/PRN	127,346.00	10,478.36	-	9,665.68	1,175.24	
		ELECTRIC OPERATIONS ANALYST/SPECIALIST, SR/EXP/PRN	146,039.53	21,492.42	-	400.00	4,931.83	
		IT ASSISTANT/ANALYST/SPECIALIST/SR/EXP/PRN	98,568.98	10,432.66	-	17,882.38	4,864.49	
		SAFETY, HEALTH, ECAP & DOT SR. MGR/MANAGER/SUPERVISOR	183,213.36	23,675.53	1,498.32	8,000.00	6,047.88	
		GENERATION LEAD/FOREMAN	126,952.54		-,,,,,,,,	135,704.11	-	
		ELECTRIC OPERATIONS LINEMAN/TROUBLEMAN	116,984.84		-	135,647.07		
		ELECTRIC OPERATIONS SR. MGR/MANAGER/SUPERVISOR	170,399.20	22,075.50	4,692.42	6,700.00	9,171.05	
		ELECTRIC OPERATIONS SIC MORNIMAVAGENSON ER VISOR ELECTRIC OPERATIONS ENGINEER/SR/EXP/PRN	128.960.42	11,152.39	+,072.42	13,541.60	645.04	
		STRATEGY & POLICY ASST/TRADER/POLICY ANALYST/SPECIALIST, SR/EXP/PRN	145,333.93	12,510.05	-	750.00	043.04	
		ELECTRIC OPERATIONS ANALYST/SPECIALIST, SR/EXP/PRN	148,027.84	12,791.61		69.71	897.76	
		ELECTRIC OPERATIONS ANALYST/SPECIALIST, SWEAT/FRIV	134,735.49	12,771.01	-	29,851.46		
		ELECTRIC OPERATIONS CREW FOREMAN/LEADER ELECTRIC OPERATIONS ESTIMATOR/SR/EXP/PRN	129,977.76	=	-	26,167.82		
		GENERATION CONTROL TECHNICIAN	38,415.06		-	35,058.57	1,915.16	
		SHARED SERVICES ANALYST/SPECIALIST, SR/EXP/PRN	104,988.64	17,008.15	_	8,466.63	2,067.70	
		JANUARY SERVICES AND ADDITION OF CONTROL OF	10-1,700.04	17,000.13	-	0,400.03	2,007.70	

ST NAME	INITIALS	OCCUPATION	BASE COMPENSATION PAYMENTS (1)	INCENTIVE PAYMENTS (2)	LONG TERM INCENTIVE PROGRAM PAYMENTS (3)	OTHER PAYMENTS (4)	EXPENSE REIMBURSEMENTS (5) NO	OTES
		STRATEGY & POLICY ASST./TRADER/POLICY ANALYST/SPECIALIST, SR/EXP/PRN	135,332.12	11,503.75	-	-	-	
		FINANCE AND RISK ASSISTANT/ANALYST/SPECIALIST, SR/EXP/PRN	37,569.24	9,675.42	1,808.91	11,296.50	50.00	
		ELECTRIC OPERATIONS LINEMAN/TROUBLEMAN	89,893.00	-	-	239,137.47	-	
		CUSTOMER CARE AND CRE ANALYST/SPECIALIST, SR/EXP/PRN	112,775.33	9,120.43	-	1,966.97	587.74	
		ELECTRIC OPERATIONS OPERATOR/DISPATCHER/OPERATOR/SR/EXP/PRN	120,011.50	•	-	100,828.92	-	
		ELECTRIC OPERATIONS ENGINEER/ASSOC/SR/EXP/PRN	138,340.90	•	-	48,010.92	-	
		ELECTRIC OPERATIONS SR. MGR/MANAGER/SUPERVISOR	139,151.14	14,423.71	-	15,261.29	379.93	
		ELECTRIC OPERATIONS ANALYST/SPECIALIST, SR/EXP/PRN	156,154.00	13,476.16	-	32,305.26	6,035.41	
		ELECTRIC OPERATIONS CREW FOREMAN/LEADER	123,960.39	-	-	42,869.87	-	
		GAS OPERATIONS ANALYST/SPECIALIST, SR/EXP/PRN	152,438.00	13,044.66	-	2,142.38	5,594.47	
		ELECTRIC OPERATIONS SR. MGR/MANAGER/SUPERVISOR	147,237.73	1,656.79	-	111,861.81	-	
		GENERATION ANALYST/SPECIALIST, SR/EXP/PRN	158,577.56	13,821.22	-	1,970.98	2,140.64	
		SHARED SERVICES ANALYST/SPECIALIST, SR/EXP/PRN	136,633.91	11,774.43	-	600.00	8,406.74	
		GENERAL COUNSEL CHIEF COUNSEL	221,723.20	79,093.05	9,116.19	3,835.50	4,059.95	
		T ASSISTANT/ANALYST/SPECIALIST/SR/EXP/PRN	157,413.17	13,599.02	-	-	-	
		STRATEGY & POLICY SR. MGR/MANAGER/SUPERVISOR	175,770.66	22,681.47	3,134.25	1,558.88	1,743.74	
		GENERATION PROTECT TECHNICIAN	125,382.36	-	-	49,226.43	37.91	
		GAS OPERATIONS SR. MGR/MANAGER/SUPERVISOR	133,835.34	13,811.30	-	28,932.70	6,005.39	
		GAS OPERATIONS SR. MGR/MANAGER/SUPERVISOR	181,595.70	23,335.82	-	1,000.00	11,898.45	
		T CREW FOREMAN/LEADER/CREW/FOREMAN	126,064.92	-	-	300,884.84	400.00	
		FINANCE AND RISK ASSISTANT/ANALYST/SPECIALIST, SR/EXP/PRN	133,330.52	17,277.75	-	5,037.21	120.00	
		GAS OPERATIONS ESTIMATOR/SR/EXP/PRN	122,397.15	-	-	25,459.70	-	
		ELECTRIC OPERATIONS LINEMAN/TROUBLEMAN	114,785.89	-	-	126,894.78	-	
		ELECTRIC OPERATIONS SR. MGR/MANAGER/SUPERVISOR	128,499.08	13,100.80	-	37,448.20	1,729.60	
		SHARED SERVICES LAND AGENT/CONSULTANT/SENIOR/EXPERT/PRINCIPAL	120,781.60	-	-	20,788.80	1,968.58	
		FINANCE AND RISK SR. MGR/MANAGER/SUPER VISOR	178,362.14	22,873.31	-	300.00	2,139.44	
		ELECTRIC OPERATIONS LINEMAN/TROUBLEMAN	83,428.43	-	-	263,548.06	-	
		GENERATION INSTRUCTOR/SR/EXP/PRN	148,952.34	12,868.08	-	27,019.98	-	
		CUSTOMER CARE AND CRE SR. PROGRAM/PROJECT MGR/MGR/SUPERVISOR	-	-	-	-	-	
		FINANCE AND RISK SR. MGR/MANAGER/SUPERVISOR	125,028.34	13,228.40	-	4,543.74	377.85	
		SHARED SERVICES DIRECTOR/SR. DIRECTOR/CHIEF	210,710.14	77,582.88	17,796.90	4,100.00	8,801.99	
		TT DIRECTOR/SR. DIRECTOR/CHIEF	223,676.00	79,383.31	18,251.30	1,500.00	463.84	
		GAS OPERATIONS ANALYST/SPECIALIST, SR/EXP/PRN	134,063.22	13,819.14	-	30,162.52	348.74	
		GENERAL COUNSEL DIRECTOR/SR. DIRECTOR/CHIEF	230,566.74	80,302.54	25,471.08	52,632.12	2,305.90	
		ELECTRIC OPERATIONS LINEMAN/TROUBLEMAN	124,683.18	-	-	119,494.02	-	
		ELECTRIC OPERATIONS ANALYST/SPECIALIST, SR/EXP/PRN	143,461.96	14,892.62	-	1,479.54	186.76	
		ELECTRIC OPERATIONS ESTIMATOR/SR/EXP/PRN	118,757.04	-	-	12,373.21	-	
		GENERATION PROCEDUE WRITER/PLANNER/SR/EXP/PRN	108,695.70	-	-	66,869.70	1,510.30	
		GAS OPERATIONS LEADER/FOREMAN	127,305.69	-	-	77,674.01	-	
		CUSTOMER CARE AND CRE ANALYST/SPECIALIST, SR/EXP/PRN	27,074.29	-	-	6,980.59	-	
		T ASSISTANT/ANALYST/SPECIALIST/SR/EXP/PRN	145,438.50	12,564.52	-	-	-	
		GENERATION ANALYST/SPECIALIST, SR/EXP/PRN	168,960.84	14,596.62	-	5,601.87	-	
		STRATEGY & POLICY ASST./TRADER/POLICY ANALYST/SPECIALIST, SR/EXP/PRN	145,086.72	18,831.80	-	17.76	649.10	
		HUMAN RESOURCES ANALYST/SPECIALIST, SR/EXP/PRN	173,825.34	22,529.25	-	3,400.00	181.10	
		GAS OPERATIONS ANALYST/SPECIALIST, SR/EXP/PRN	52,306.32	4,712.37	-	24,188.63	3,033.80	
		FINANCE AND RISK ASSISTANT/ANALYST/SPECIALIST, SR/EXP/PRN	141,581.30	14,001.28	-	1,350.00	332.21	
		ELECTRIC OPERATIONS ANALYST/SPECIALIST, SR/EXP/PRN	148,428.00	13,449.87	-	9,460.88	8,907.96	
		GAS OPERATIONS SR. MGR/MANAGER/SUPERVISOR	148,319.50	15,376.08	-	41,043.12	2,727.95	
		ELECTRIC OPERATIONS CREW FOREMAN/LEADER	132,384.52	-	-	423,400.67	· -	
		FINANCE AND RISK ASSISTANT/ANALYST/SPECIALIST, SR/EXP/PRN	165,619.96	21,439.64	-	2,150.00	993.10	
		T SR. MGR/MANAGER/SUPERVISOR	140,691.58	13,711.59	-	-	3,169.03	
		ELECTRIC OPERATIONS SR. MGR/MANAGER/SUPERVISOR	152,224.20	15,225.48	-	3,131.04	2,282.28	
		ELECTRIC OPERATIONS LINEMAN/TROUBLEMAN	130,960.01	15,225.10	-	117,756.65		
		HUMAN RESOURCES SR. MGR/MANAGER/SUPERVISOR	152,454.98	19,740.51	-	-	638.54	
		T ASSISTANT/ANALYST/SPECIALIST/SR/EXP/PRN	38,369.98		5,784.93	9,279.32	-	
		POWER GENERATION SR. MGR/MANAGER/SUPERVISOR	164,864.98	17.092.23	-	1,800.00	2,079.26	
		GAS OPERATIONS ANALYST/SPECIALIST, SR/EXP/PRN	163,973.84	14,306.59	-	2,000.00	5,394.28	
		ELECTRIC OPERATIONS ENGINEER/ASSOC/SR/EXP/PRN	131,552.08	14,300.39	-	28,569.63	5,574.20	
		ELECTRIC OPERATIONS DIRECTOR/SR. DIRECTOR/CHIEF	194,832.02	24,772.12	716.40	8,000.00		
		GAS OPERATIONS ANALYST/SPECIALIST, SR/EXP/PRN	144,384.75	15,331.21	710.40	4,876.13	13,820.68	
		POWER GENERATION SR. MGR/MANAGER/SUPERVISOR	165,754.00	17,277.00	-	7,524.52	12,847.28	
		GAS OPERATIONS SR. MGR/MANAGER/SUPERVISOR	191,413.70	24,771.69	1,808.91	1,351.80	20.13	
		ELECTRIC OPERATIONS CREW FOREMAN/LEADER	134,879.43	24,771.09	1,008.91	67,415.90	20.13	
		ELECTRIC OF ERATIONS CREW FOREMAN/LEADER	134,879.43	-	-	67,415.90	-	

E I	INITIALS	OCCUPATION	BASE COMPENSATION PAYMENTS (1)	INCENTIVE PAYMENTS (2)	LONG TERM INCENTIVE PROGRAM PAYMENTS (3)	OTHER PAYMENTS (4)	EXPENSE REIMBURSEMENTS (5)	NOTES
		GENERATION INSTRUCTOR/SR/EXP/PRN	186,562.04	16,117.20	-	33,168.39	-	
		GENERATION ANALYST/SPECIALIST, SR/EXP/PRN	142,133.50	12,221.67	-	2,871.40	2,175.71	
		ELECTRIC OPERATIONS INSPECTOR/OPERATOR	122,109.08		-	155,928.59	24,571.03	
		ELECTRIC OPERATIONS ESTIMATOR/SR/EXP/PRN	118,025.88	-	-	105,049.52	-	
		GAS OPERATIONS SR. MGR/MANAGER/SUPERVISOR	128,650.10	20,379.42	-	24,571.91	3,006.48	
		FINANCE AND RISK ASSISTANT/ANALYST/SPECIALIST, SR/EXP/PRN	141,980.12	20,696.28	-	250.00	995.04	
		ELECTRIC OPERATIONS LINEMAN/TROUBLEMAN	126,769.96		-	101,992.54		
		ELECTRIC OPERATIONS ANALYST/SPECIALIST, SR/EXP/PRN	117,787.16	1,207.59	-	26,214.49	135.00	
		FINANCE AND RISK ASSISTANT/ANALYST/SPECIALIST, SR/EXP/PRN	123,647.66	10,750.01	-	5,230.61	421.22	
		SHARED SERVICES ANALYST/SPECIALIST, SR/EXP/PRN	53,043.26	4,601.13	-	18,586.08	341.31	
		FINANCE AND RISK ASSISTANT/ANALYST/SPECIALIST, SR/EXP/PRN ELECTRIC OPERATIONS ANALYST/SPECIALIST, SR/EXP/PRN	140,451.28 56,358.58	12,440.30 4,428.53	-	25.00 26,448.90	13.09	
		GAS OPERATIONS ANALYST/SPECIALIST, SR/EAP/PRN	138,845.36	11,864.94	-	553.92	4,603.83	
		GAS OPERATIONS ANALYST/SPECIALIST, SR/EXP/PRN	163,988.00	14,152.26	-	9,536.40	7,787.08	
		IT ASSISTANT/ANALYST/SPECIALIST/SR/EXP/PRN	28,079.72	14,132.20	-	9,530.40	7,767.06	
		ELECTRIC OPERATIONS ANALYST/SPECIALIST, SR/EXP/PRN	125,322.00	10,830.94	-	3,804.91	418.77	
		FINANCE AND RISK SR. MGR/MANAGER/SUPERVISOR	126,115.36	13,067.34	-	3,525.00	416.77	
		GAS OPERATIONS DIRECTOR/SR. DIRECTOR/CHIEF	123,170.82	65,051.14	21,099.79	35,758.76	42,843.34	
		CUSTOMER CARE AND CRE ANALYST/SPECIALIST, SR/EXP/PRN	123,170.82	11,124.74	21,099.79	6,735.99	42,843.34 3,076.29	
		GAS OPERATIONS CREW FOREMAN/LEADER	93,225.00	11,124./4	-	12,272.21	3,070.29	
		GAS OPERATIONS CREW FOREMAN/LEADER GAS OPERATIONS SR. MGR/MANAGER/SUPERVISOR	93,225.00 174,422.66	22,590.82	-	9,500.00	12,321.70	1
		GAS OPERATIONS SR. MGR/MANAGER/SUPERVISOR	144,204.30	14,953.45	-	32,964.28	17,292.02	
		ELECTRIC OPERATIONS LINEMAN/TROUBLEMAN	134,967.52	14,933.43	-	101,835.74	17,292.02	
		GAS/ELECTRIC OPERATIONS SPECIALIST/SR/EXP/PRN	127,326.75			41,754.33		
		SHARED SERVICES LAND AGENT/CONSULTANT/SENIOR/EXPERT/PRINCIPAL	122,288.80		-	5,192.16	159.50	1
		OFFICE OF PRESIDENT & CEO & COO ASST./ANALYST/SPECIALIST, SR/EXP/PRN	121,757.20	12,171.57		1,666.00	137.50	(6)
		GENERATION INSTRUCTOR/TRAINER/TECHNICIAN/SR/EXP/PRN	128,673.50	12,171.57		92,450.94	55.00	
		ELECTRIC OPERATIONS LINEMAN/TROUBLEMAN	30,081.78			74,799.68	33.00	
		STRATEGY & POLICY ASST/TRADER/POLICY ANALYST/SPECIALIST, SR/EXP/PRN	158,395.50	20,531.27		611.68		
		GAS/ELECTRIC OPERATIONS SPECIALIST/SR/EXP/PRN	129,492.17	20,331.27		53,103.93	2,950.36	
		GAS OPERATIONS/FINANCE AND RISK ENGINEER/SR/EXP/PRN	147,178.00	13,253.33		35,716.39	3,582.32	
		GAS/ELECTRIC OPERATIONS SPECIALIST/SR/EXP/PRN	125,397.57	10,200.00	_	13,091.59	5,502.52	
		GAS OPERATIONS LEADER/FOREMAN	123,443.15			57,487.47		
		ELECTRIC OPERATIONS CREW FOREMAN/LEADER	139,479.21			76,407.00		
		ELECTRIC OPERATIONS LINEMAN/TROUBLEMAN	108,131.94		_	114,274.54	_	
		ELECTRIC OPERATIONS ANALYST/SPECIALIST, SR/EXP/PRN	144,549.96	13,008.42		4,836.50	3,211.33	
		GAS OPERATIONS SR. MGR/MANAGER/SUPERVISOR	-	,	-	716.85	-	
		ELECTRIC OPERATIONS SR. MGR/MANAGER/SUPER VISOR	139,382.26	16,780.84	_	10,900.00	_	
		ELECTRIC OPERATIONS ANALYST/SPECIALIST, SR/EXP/PRN	140,936.80	19,942.00	-	20,390.11	3,540.85	
		ELECTRIC OPERATIONS LEAD TECHNICIAN/OPERATOR	146,536.96		-	65,219.72	-	
		SHARED SERVICES SR. MGR/MANAGER/SUPERVISOR	164,383.86	21,327.30	8,748.81	5,970.16	105.30)
		ELECTRIC OPERATIONS LEAD TECHNICIAN/OPERATOR	133,163.33		-	231,022.61	487.25	
		ELECTRIC OPERATIONS LINEMAN/TROUBLEMAN	124,420.97		-	83,093.91	658.53	
		GAS OPERATIONS SR. MGR/MANAGER/SUPERVISOR	163,884.21	22,580.24	2,883.51	5,700.00	3,096.81	
		IT TECHNICIAN/SR/EXP/PRN	124,956.39		· -	37,712.09		
		IT SR. MGR/MANAGER/SUPERVISOR	147,168.80	18,885.51		2,500.00	1,292.87	
		ELECTRIC OPERATIONS ANALYST/SPECIALIST, SR/EXP/PRN	148,013.78	15,457.55	-	16,490.36	2,197.16	,
		ELECTRIC OPERATIONS LINEMAN/TROUBLEMAN	123,465.93		-	126,458.55	-	
		ELECTRIC OPERATIONS ANALYST/SPECIALIST, SR/EXP/PRN	132,655.92	18,796.69	-	62,117.21	2,778.42	
		ELECTRIC OPERATIONS ENGINEER/ASSOC/SR/EXP/PRN	119,414.66	-	-	95,567.60	323.78	
		ELECTRIC OPERATIONS ENGINEER/SR/EXP/PRN	150,804.00	13,049.27	-	-	6,493.76	5
		ELECTRIC OPERATIONS CREW FOREMAN/LEADER	143,822.80		-	115,918.77	-	
		GENERAL COUNSEL ANALYST/SPECIALIST, SR/EXP/PRN	135,550.94	17,444.40	-	12,132.12	1,751.49)
		GENERATION ANALYST/SPECIALIST, SR/EXP/PRN	154,024.00	13,292.35	-	30,649.23	-	
		IT ASSISTANT/ANALYST/SPECIALIST/SR/EXP/PRN	148,509.00	15,479.34	-	3,000.00	244.01	
		ELECTRIC OPERATIONS CREW FOREMAN/LEADER	139,377.51			99,623.05		
		STRATEGY & POLICY ASST./TRADER/POLICY ANALYST/SPECIALIST, SR/EXP/PRN	124,732.98	10,693.43		1,067.76	-	
		GENERATION ANALYST/SPECIALIST, SR/EXP/PRN	161,445.90	13,912.15		6,107.98	1,123.14	
		ELECTRIC OPERATIONS ANALYST/SPECIALIST, SR/EXP/PRN	123,487.83	12,203.32		135.52	-	
		POWER GENERATION ANALYST/SPECIALIST, SR/EXP/PRN	153,002.06	13,200.69		1,750.00	7,334.48	
		GAS OPERATIONS SR. MGR/MANAGER/SUPERVISOR	153,297.16	15,724.18	-	1,000.00		
		GAS OPERATIONS SR. MGR/MANAGER/SUPERVISOR					40.005.48	
		UAS OPERATIONS SR. MUR/MANAGER/SUPERVISOR	183,963.00	23,802.02	-	-	10,685.17	

NAME	INITIALS	OCCUPATION	BASE COMPENSATION PAYMENTS (1)	INCENTIVE PAYMENTS (2)	LONG TERM INCENTIVE PROGRAM PAYMENTS (3)	OTHER PAYMENTS (4)	EXPENSE REIMBURSEMENTS (5)	NOTES
		GAS OPERATIONS ENGINEER/ASSOC/SR/EXP/PRN	130,383.50	-	-	7,148.97	514.46	
		POWER GENERATION DIRECTOR/SR. DIRECTOR/CHIEF	229,678.10	80,034.21	22,225.75	11,437.99	11,188.59	
		ELECTRIC OPERATIONS SR. MGR/MANAGER/SUPERVISOR	155,345.97	16,654.91	-	11,529.24	280.14	
		CUSTOMER CARE AND CRE ANALYST/SPECIALIST, SR/EXP/PRN	34,352.08	4,802.39	-	2,029.71	-	
		ELECTRIC OPERATIONS SR. MGR/MANAGER/SUPERVISOR	141,738.02	20,205.50	-	18,074.63	294.12	
		ELECTRIC OPERATIONS SR. MGR/MANAGER/SUPERVISOR	157,172.36	21,308.26	-	37,977.28	6,043.16	
		SHARED SERVICES PLANNER/SR/EXP/PRN	146,172.00	12,648.46	-	2,100.00	2,518.37	
		GAS OPERATIONS ANALYST/SPECIALIST, SR/EXP/PRN	80,856.50	9,524.10	-	5,190.56	-	
		STRATEGY & POLICY ASST./TRADER/POLICY ANALYST/SPECIALIST, SR/EXP/PRN	99,230.43	19,197.49	-	33,026.15		
		ELECTRIC OPERATIONS ANALYST/SPECIALIST, SR/EXP/PRN	99,177.97	11,224.12		18,409.19	9,090.14	
		HUMAN RESOURCES ANALYST/SPECIALIST, SR/EXP/PRN	168,703.70	21,844.45	5,832.54	14,488.11	1,236.70	
		ELECTRIC OPERATIONS CREW FOREMAN/LEADER	133,358.85	-	-	121,987.83	10,798.44	
		ELECTRIC OPERATIONS SR. MGR/MANAGER/SUPERVISOR	147,924.14	15,539.79	-	66,373.86	3,524.11	
		IT ASSISTANT/ANALYST/SPECIALIST/SR/EXP/PRN	136,428.20	11,789.24	-	-	540.00	
		ELECTRIC OPERATIONS CREW FOREMAN/LEADER	132,596.44	- 11 416 20	-	39,567.89	27 224 20	
		SUPPLY CHAIN/MATERIALS ANALYST/SPECIALIST, SR/EXP/PRN	132,286.26	11,416.38	-	071.52	37,334.29	
		IT ASSISTANT/ANALYST/SPECIALIST/SR/EXP/PRN	142,925.80	12,347.44	-	871.52	•	
		GENERATION PROCEDUE WRITER/PLANNER/SR/EXP/PRN CAS OPED ATIONS SP. MCD/MANA/CED/SUDED VISOR	130,942.50	25,875.75	2,883.51	45,426.82	500.00	
		GAS OPERATIONS SR. MGR/MANAGER/SUPERVISOR	199,706.72		2,883.51	3,500.00	508.02	
		ELECTRIC OPERATIONS CREW FOREMAN/LEADER	71,058.56	10.902.10	-	50,529.33	•	
		ELECTRIC OPERATIONS SR. MGR/MGR/SUPV.	(25,980.70)	10,802.19	-	126,662.15	2.250.41	
		ELECTRIC OPERATIONS SR. MGR/MANAGER/SUPERVISOR IT ASSISTANT/ANALYST/SPECIALIST/SR/EXP/PRN	170,102.36 182,054.35	27,266.66 23,594.79	-	17,423.14 3,500.00	3,258.41	
				23,394.79	-		289.48	
		ELECTRIC OPERATIONS LINEMAN/TROUBLEMAN CUSTOMER CARE OPERATIONS/ADMINISTRATOR	125,056.35	12,260.44	-	112,120.32 1,500.00	15,545.43	
			141,948.84		-		15,545.43	
		CUSTOMER CARE AND CRE ANALYST/SPECIALIST, SR/EXP/PRN	130,374.00	11,281.43	-	500.00	2.005.45	
		SAFETY, HEALTH, ECAP & DOT SR. MGR/MANAGER/SUPERVISOR	136,247.30 130,085.79	14,124.58	-	2,250.00 1,000.00	2,985.47	
		GAS OPERATIONS ANALYST/SPECIALIST, SR/EXP/PRN ELECTRIC OPERATIONS ENGINEER/ASSOC/SR/EXP/PRN	130,085.79	15,371.68	-	1,000.00 46,025.13	-	
		ELECTRIC OPERATIONS ENGINEER/ASSOC/SR/EXP/PRN CUSTOMER CARE AND CRE ANALYST/SPECIALIST, SR/EXP/PRN	117,244.78	13,247.69	-	46,025.13 5,000.00	364.77	
		SUPPLY CHAIN/MATERIALS INSPECTOR/SR/EXP/PRN	123,472.17	13,247.09	-	4,178.77	104.07	
		ELECTRIC OPERATIONS SR. MGR/MANAGER/SUPERVISOR	123,472.17	13,597.58	-	43,739.40	35.90	
		ELECTRIC OPERATIONS SN. MOR/MANAGER/SUPERVISOR ELECTRIC OPERATIONS INSPECTOR/OPERATOR	125,890.87	13,397.36	-	90,051.14	286.64	
		IT SR. MGR/MANAGER/SUPERVISOR	181,336.34	23,474.12	- 895.50	8,345.46	344.38	
		IT SR. MGR/MANAGER/SUPERVISOR	155,825.80	20,192.82				
		LI SK. MGR/MANAGER/SUPERVISOR ELECTRIC OPERATIONS ENGINEER/SR/EXP/PRN	155,825.80	20,192.82	1,661.04	6,651.19 932.84	110.92	
		POWER GENERATION TECHNICIAN/OPERATOR/ENGINEER	118,453.28	-	-	932.84 41,590.12	485.15	
		FINANCE AND RISK DIRECTOR/SR, DIRECTOR/CHIEF	165,494.54	27,260.69	6,322.23	1,500.00	2,774.70	
		ELECTRIC OPERATIONS ENGINEER/ASSOC/SR/EXP/PRN	131,783.74	27,200.09	0,322.23	81,838.76	2,774.70	
		ELECTRIC OPERATIONS ENGINEER/ASSOC/SR/EAP/PRN ELECTRIC OPERATIONS ANALYST/SPECIALIST, SR/EXP/PRN	124,435.30	11.536.84	-	13,060.08	8,574.16	
		STRATEGY & POLICY SR. MGR/MANAGER/SUPERVISOR	188,318.30	24,690.69	6,817.59	1,882.44	5,412.48	
		ELECTRIC OPERATIONS ANALYST/SPECIALIST, SR/EXP/PRN	132,782.00	11,481.89	0,817.39	707.02	5,820.66	
		CUSTOMER CARE AND CRE ANALYST/SPECIALIST, SR/EXP/PRN	92,338.43	12,236.12	-	9,058.13	4,082.96	
		T ASSISTANT/ANALYST/SPECIALIST/SR/EXP/PRN	92,338.43 128,002.14	12,236.12	-	9,058.13 674.41	4,082.96	
		IT SR. MGR/MANAGER/SUPERVISOR	156,174.22	16,255.47	-	3,000.00	235.12	
		IT ASSISTANT/ANALYST/SPECIALIST/SR/EXP/PRN	139,745.50	12,027.31		1,958.22	645.78	
		ELECTRIC OPERATIONS ASSISTANT/ANALYST/SR/EXP/PRN	129,446.32	16,564.85	-	53,659.46	043.76	
		ELECTRIC OPERATIONS ASSISTANT/ANALTST/SR/EAP/PRN ELECTRIC OPERATIONS ANALYST/SPECIALIST, SR/EXP/PRN	129,440.32	9,108.00	-	33,039.40		
		ELECTRIC OPERATIONS ANALYST/SPECIALIST, SN/EAT/FRN ELECTRIC OPERATIONS ANALYST/SPECIALIST, SR/EXP/PRN	114,437.90	14,908.53	-	51,386.89	1,002.28	
		CUSTOMER CARE AND CRE SR. PROGRAM/PROJECT MGR/MGR/SUPERVISOR	173,349.00	22,500.15	8,489.34	1,190.00	4,838.60	
		SHARED SERVICES DIRECTOR/SR, DIRECTOR/CHIEF	241,331.08	98,468.15	26,959.83	11,840.32	3,268.37	
		ELECTRIC OPERATIONS SR. MGR/MANAGER/SUPERVISOR	180,496.20	18,709.33	20,737.83	206.00	11,807.79	
		ELECTRIC OPERATIONS SR. MORMAUAGENSOFERVISOR ELECTRIC OPERATIONS LEAD TECHNICIAN/OPERATOR	131,948.12	10,709.33	-	44,431.01	986.57	
		ELECTRIC OPERATIONS LINEMAN/TROUBLEMAN	115,770.94	-	-	47,689.47	780.37	
		ELECTRIC OPERATIONS LINEMAN/TROUBLEMAN	71,760.57		-	127,746.57	787.62	
		SHARED SERVICES SR. MGR/MANAGER/SUPERVISOR	139,027.57	20,075.79	_	100.00	7,773.35	
		SHARED SERVICES ANALYST/SPECIALIST, SR/EXP/PRN	148,625.32	19.004.00	-	13,348.79	1,119.63	
		ELECTRIC OPERATIONS SR. MGR/MANAGER/SUPERVISOR	159,967.30	16,566.31	-	3,000.00	1,119.03	
		ELECTRIC OPERATIONS SR. MGR/MANAGER/SUPERVISOR ELECTRIC OPERATIONS SR. MGR/MANAGER/SUPERVISOR	149,888.46	15,536.68	-	4,200.00	393.53	
		IT ASSISTANT/ANALYST/SPECIALIST/SR/EXP/PRN	148,027.80	12,774.86	-	4,200.00		
		IT ASSISTANT/ANALTST/SPECIALIST/SR/EXP/PRN	130,531.21	11,223.81	-	-	763.54	
		GAS OPERATIONS ESTIMATOR/SR/EXP/PRN	120,054.85	11,223.01	-	1,004.51	703.34	
		GAS OPERATIONS LEADER/FOREMAN	121,804.00		-	26,898.10	111.67	
			121,001.00			20,070.10	111.07	

INITIALS	OCCUPATION	BASE COMPENSATION PAYMENTS (1)	INCENTIVE PAYMENTS (2)	LONG TERM INCENTIVE PROGRAM PAYMENTS (3)	OTHER PAYMENTS (4)	EXPENSE REIMBURSEMENTS (5)	NOTES
	GAS OPERATIONS/FINANCE AND RISK ENGINEER/SR/EXP/PRN	135,082.69	11,677.68	-	-	185.3	34
	ELECTRIC OPERATIONS SR. MGR/MANAGER/SUPERVISOR	99,610.94	20,049.98	6,190.74	21,609.74	1,130.3	35
	GENERATION TECHNICIAN/OPERATOR	12,372.00		-	13,810.34	632.1	10
	ELECTRIC OPERATIONS ANALYST/SPECIALIST, SR/EXP/PRN	127,311.66	10,992.75	-	-	3,676.3	37
	GENERATION INSTRUCTOR/TRAINER/TECHNICIAN/SR/EXP/PRN	120,770.40		-	103,975.37	-	
	T ASSISTANT/ANALYST/SPECIALIST/SR/EXP/PRN	144,274.65	12,650.33	-	-	-	
	ELECTRIC OPERATIONS LINEMAN/TROUBLEMAN	128,155.32		-	20,678.22	-	
	STRATEGY & POLICY SR. MGR/MANAGER/SUPERVISOR	143,551.09	22,031.27	-	14,164.82	1,122.4	
	CUSTOMER CARE AND CRE SR. PROGRAM/PROJECT MGR/MGR/SUPERVISOR	144,783.89	16,262.58	-	1,000.00	777.1	
	T SR. MGR/MANAGER/SUPERVISOR	152,835.36	13,189.76	-	3,000.00	1,148.7	75
	T ASSISTANT/ANALYST/SPECIALIST/SR/EXP/PRN	94,870.49	18,477.01	1,450.71	11,540.42	-	
	GAS OPERATIONS ANALYST/SPECIALIST, SR/EXP/PRN	151,035.86	12,952.10	-	6,819.74	7,424.4	
	SUPPLY CHAIN/MATERIALS ANALYST/SPECIALIST, SR/EXP/PRN	137,051.72	12,244.19	-	8.80	12,418.9	
	T ASSISTANT/ANALYST/SPECIALIST/SR/EXP/PRN	135,067.80	11,880.35	-	19,673.32	778.9	
	ELECTRIC OPERATIONS DIRECTOR/SR. DIRECTOR/CHIEF	192,150.00	33,148.39	9,107.01	45,471.23	2,954.4	
	CUSTOMER CARE AND CRE ANALYST/SPECIALIST, SR/EXP/PRN	130,488.46	11,272.98	-	4,915.44	5,355.0	
	POWER GENERATION ANALYST/SPECIALIST, SR/EXP/PRN	147,468.00	12,760.60	-	6,781.00	19,113.9	97
	ELECTRIC OPERATIONS ANALYST/SPECIALIST, SR/EXP/PRN	136,664.52	12,298.79	-	8,436.14	721.5	
	CUSTOMER CARE AND CRE ANALYST/SPECIALIST, SR/EXP/PRN	144,332.29	12,425.43	-	550.00	635.5	50
	SUPPLY CHAIN/MATERIALS INSPECTOR/SR/EXP/PRN	11,935.85		-	14,620.04	-	
	GAS/ELECTRIC OPERATIONS SPECIALIST/SR/EXP/PRN	120,328.48	-	-	82,028.74	-	
	GENERATION ANALYST/SPECIALIST, SR/EXP/PRN	155,868.69	13,528.51	-	60,937.23		
	HUMAN RESOURCES ANALYST/SPECIALIST, SR/EXP/PRN	131,145.20	11,092.76	-	5,000.00	6,555.3	33
	ELECTRIC OPERATIONS SR. MGR/MANAGER/SUPERVISOR	131,420.02	18,370.01	-	3,500.00	10,427.5	53
	ELECTRIC OPERATIONS LINEMAN/TROUBLEMAN	114,195.15		-	142,340.42	285.0	00
	ELECTRIC OPERATIONS LINEMAN/TROUBLEMAN	86,760.81		-	90,676.73	-	
	ELECTRIC OPERATIONS SR. MGR/MANAGER/SUPERVISOR	144,952.00	17,829.58	-	98,351.09	3,032.3	35
	GAS OPERATIONS OPERATOR/DISPATCHER	14,721.35		-	903.20	_	
	ELECTRIC OPERATIONS ANALYST/SPECIALIST, SR/EXP/PRN	177,216.00	15,334.72	-	6,687.73	3,518.2	24
	ELECTRIC OPERATIONS SR. MGR/MANAGER/SUPERVISOR	159,601.30	20,665.83	-	8,000.00	2,073.7	76
	T ASSISTANT/ANALYST/SPECIALIST/SR/EXP/PRN	137,774.80	11,890.05	-		_	
	GAS OPERATIONS ANALYST/SPECIALIST, SR/EXP/PRN	146,234.46	12,501.51	-		4,990.5	59
	T ASSISTANT/ANALYST/SPECIALIST/SR/EXP/PRN	170,779.00	14,849.81	_		748.8	
	POWER GENERATION ANALYST/SPECIALIST, SR/EXP/PRN	160,776.00	13,912.15	-	307.50	301.7	
	ELECTRIC OPERATIONS ANALYST/SPECIALIST, SR/EXP/PRN	59,717.41	3,024.84	-	1,500.00	330.9	
	ELECTRIC OPERATIONS ANALYST/SPECIALIST, SR/EXP/PRN	182,484.00	15,790.58	_	981.94	747.3	
	ELECTRIC OPERATIONS ANALYST/SPECIALIST, SR/EXP/PRN	33,630.25	4,241.93	_	1,204.83	-	
	ELECTRIC OPERATIONS ANALYST/SPECIALIST, SR/EXP/PRN	50,060.10	8,320.49		2,112.50		
	ELECTRIC OPERATIONS SR. MGR/MANAGER/SUPERVISOR	192,391.46	24,931.20	_	2,112.50	1,250.1	17
	GENERATION OPERATOR/PLANNER/SR	16,356.44	21,001.20		68,176.71	1,250.1	,
	GENERATION SR. MGR/MANAGER/SUPERVISOR	119.969.84	10.202.15	_	16,303.66	8.492.3	26
	ELECTRIC OPERATIONS ANALYST/SPECIALIST, SR/EXP/PRN	125,279.62	10,690.15	-	42,645.30	3,470.7	
	SUPPLY CHAIN/MATERIALS ANALYST/SPECIALIST, SR/EXP/PRN	163,999.98	21.252.08	-	2,693.82	3,470.7	' '
	SUPPLY CHAIN/MATERIALS ANALYST/SPECIALIST, SR/EXP/PRN SHARED SERVICES ANALYST/SPECIALIST, SR/EXP/PRN	159,192.00	13,775.08	-	2,693.82	446.3	27
	SUPPLY CHAIN/MATERIALS SR. MGR/MANAGER/SUPERVISOR	139,192.00	13,775.08	-	3,240.00	4,991.0	
	T CREW FOREMAN/LEADER/CREW/FOREMAN	128,471.20	19,014.03	-	8,993.50	4,991.0)3
	ELECTRIC OPERATIONS ANALYST/SPECIALIST, SR/EXP/PRN	143,072.06	13,205.55	-	39,408.86	12164	10
	FINANCE AND RISK DIRECTOR/SR. DIRECTOR/CHIEF		13,203.33	26 227 21		1,316.4	+2
	SHARED SERVICES ANALYST/SPECIALIST, SR/EXP/PRN	20,550.17	-	26,237.31	23,402.96	-	
		31,424.38		5,757.84	2,419.77	-	
	IT CREW FOREMAN/LEADER/CREW/FOREMAN	123,963.94	-	-	28,301.28	-	
	FINANCE AND RISK ASSISTANT/ANALYST/SPECIALIST, SR/EXP/PRN	26,357.14	-	-	1,000.00		
	SHARED SERVICES LAND AGENT/CONSULTANT/SENIOR/EXPERT/PRINCIPAL	115,381.80	-	-	3,651.51	5,422.6	03
	ELECTRIC OPERATIONS JOURNEYMAN/TECHNICIAN/SR/EXP/PRN	125,270.74	•	-	7,891.37	-	
	SHARED SERVICES PROGRAM/PROJECT MGR/SR/EXP/PRN	121,792.42	-	-	34,633.80	7,503.2	29
	GENERATION PROTECT TECHNICIAN	122,608.22	•	-	97,421.68	•	
	GENERATION OPERATOR/PLANNER/SR	124,561.14		-	57,980.75	-	
	ELECTRIC OPERATIONS CREW FOREMAN/LEADER	126,091.79	-	-	97,815.40	266.8	SU
	ELECTRIC OPERATIONS LINEMAN/TROUBLEMAN	30,769.36	-	-	58,128.15	-	
	GAS/ELECTRIC OPERATIONS SPECIALIST/SR/EXP/PRN	125,998.03		-	61,755.86	-	
	ELECTRIC OPERATIONS SR. MGR/MANAGER/SUPERVISOR	131,960.96	13,676.62	-	7,669.22	7,109.1	18
	FINANCE AND RISK DIRECTOR/SR. DIRECTOR/CHIEF	212,783.04	77,869.40	19,789.43	798.40	-	
	ELECTRIC OPERATIONS ENGINEER/ASSOC/SR/EXP/PRN	122,718.81			68,527.83		
	ELECTRIC OPERATIONS/HUMAN RESOURCES INSTRUCTOR/SR/EXP/PRN	135,155.04	13,432.82		21,223.24	270.2	

NAME	INITIALS	OCCUPATION	BASE COMPENSATION PAYMENTS (1)	INCENTIVE PAYMENTS (2)	LONG TERM INCENTIVE PROGRAM PAYMENTS (3)	OTHER PAYMENTS (4)	EXPENSE REIMBURSEMENTS (5) NOTES	
		SHARED SERVICES PLANNER/SR/EXP/PRN	134,231.73	12,648.46	-	16,496.31	129.69	
		FINANCE AND RISK ASSISTANT/ANALYST/SPECIALIST, SR/EXP/PRN	143,640.00	12,429.35	-	13,863.44	2,158.79	
		POWER GENERATION LEAD TECHNICIAN/OPERATOR	137,794.15	-	-	99,907.77	-	
		ELECTRIC OPERATIONS LINEMAN/TROUBLEMAN	135,750.90		-	83,501.09	-	
		ELECTRIC OPERATIONS ESTIMATOR/SR/EXP/PRN	83,223.52	-	-	30,230.78	-	
		ELECTRIC OPERATIONS CREW FOREMAN/LEADER	138,236.63	-	-	97,772.66	-	
		POWER GENERATION TECHNICIAN/OPERATOR/ENGINEER	129,275.63	-	-	14,341.62	-	
		ELECTRIC OPERATIONS CREW FOREMAN/LEADER	138,441.78	-	-	98,408.05	-	
		CUSTOMER CARE AND CRE SR. PROGRAM/PROJECT MGR/MGR/SUPERVISOR	147,387.62	18,801.10	-	-	9,843.94	
		ELECTRIC OPERATIONS OPERATOR/DISPATCHER/OPERATOR/SR/EXP/PRN	119,696.64	-	-	215,378.71	-	
		ELECTRIC OPERATIONS ANALYST/SPECIALIST, SR/EXP/PRN	121,886.50	10,168.76	-	3,000.00	2,074.48	
		GAS OPERATIONS SR. MGR/MANAGER/SUPERVISOR	152,155.71	16,170.63	-	9,266.04	-	
		ELECTRIC OPERATIONS ANALYST/SPECIALIST, SR/EXP/PRN	178,514.14	22,980.66	-	7,400.00	4,701.71	
		ELECTRIC OPERATIONS DIRECTOR/SR. DIRECTOR/CHIEF	167,875.11	34,560.18	1,450.71	7,550.00	1,488.85	
		ELECTRIC OPERATIONS ANALYST/SPECIALIST, SR/EXP/PRN	155,096.40	13,384.93	-	300.00	588.91	
		ELECTRIC OPERATIONS OPERATOR/DISPATCHER/OPERATOR/SR/EXP/PRN	113,057.57	-	-	165,284.05	-	
		GAS OPERATIONS ANALYST/SPECIALIST, SR/EXP/PRN	170,187.66	22,077.64	-	6,543.84	11,064.53	
		ELECTRIC OPERATIONS ANALYST/SPECIALIST, SR/EXP/PRN	163,197.24	13,898.71	-	4,279.08	633.06	
		ELECTRIC OPERATIONS SR. MGR/MANAGER/SUPERVISOR	164,750.50	17,084.00	-	82,023.85	-	
		SHARED SERVICES SPECIALIS/SR/EXP/PRN	138,744.00	12,005.69	-	2,876.56	6,139.00	
		GENERATION SR. MGR/MANAGER/SUPERVISOR	180,488.46	18,711.00	-	55,285.14	3,404.82	
		GAS/ELECTRIC OPERATIONS SPECIALIST/SR/EXP/PRN	51,884.37	-	-	46,016.43	-	
		SUPPLY CHAIN/MATERIALS SR. MGR/MANAGER/SUPERVISOR	136,276.84	14,116.56	-	2,200.00	22,404.59	
		ELECTRIC OPERATIONS LINEMAN/TROUBLEMAN	88,383.92	-	-	15,247.01	-	
		HUMAN RESOURCES ANALYST/SPECIALIST, SR/EXP/PRN	166,382.30	21,560.79	-	2,400.00	1,566.93	
		ELECTRIC OPERATIONS CREW FOREMAN/LEADER	130,184.38	-	-	143,512.37	-	
		ELECTRIC OPERATIONS SR. MGR/MANAGER/SUPERVISOR	146,934.86	15,374.12	-	22,768.57	5,152.01	
		GAS OPERATIONS ANALYST/SPECIALIST, SR/EXP/PRN	130,863.66	13,445.39	-	1,500.00	9,080.05	
		ELECTRIC OPERATIONS CREW FOREMAN/LEADER	128,773.94	-	-	24,399.10	-	
		ELECTRIC OPERATIONS LINEMAN/TROUBLEMAN	129,109.04	-	-	86,485.27	-	
		GAS OPERATIONS ANALYST/SPECIALIST, SR/EXP/PRN	141,775.30	12,244.81	-	36,965.22	7,090.37	
		ELECTRIC OPERATIONS SR. MGR/MANAGER/SUPERVISOR	63,409.11	3,414.06	-	50,911.48	25.00	
		SUPPLY CHAIN/MATERIALS ANALYST/SPECIALIST, SR/EXP/PRN	142,025.00	12,266.38	-	343.35	-	
		FINANCE AND RISK ASSISTANT/ANALYST/SPECIALIST, SR/EXP/PRN	10,917.00	-	-	2,500.00	-	
		GAS OPERATIONS ENGINEER/ASSOC/SR/EXP/PRN	135,728.28	-	-	13,025.08	-	
		GENERATION ENGINEER/SR/EXP/PRN	141,416.71	12,357.81	-	51,839.22	2,821.29	
		GAS OPERATIONS OPERATOR/SR/EXP/PRN	133,164.16	-	-	50,171.47	-	
		ELECTRIC OPERATIONS ENGINEER/SR/EXP/PRN	152,522.59	13,558.45	-	28,463.70	1,124.93	
		ELECTRIC OPERATIONS ANALYST/SPECIALIST, SR/EXP/PRN	180,976.00	23,587.39	-	24,054.68	3,918.30	
		FINANCE AND RISK ASSISTANT/ANALYST/SPECIALIST, SR/EXP/PRN	121,373.44	10,356.37	-	7,867.60	90.72	
		FINANCE AND RISK ASSISTANT/ANALYST/SPECIALIST, SR/EXP/PRN	100,728.49	8,383.36	-	6,033.87	2,800.98	
		ELECTRIC OPERATIONS ESTIMATOR/SR/EXP/PRN	125,943.69		-	24,524.46	997.02	
		ELECTRIC OPERATIONS JOURNEYMAN/TECHNICIAN/SR/EXP/PRN	133,813.42	-	-	52,555.63	-	
		ELECTRIC OPERATIONS OPERATOR/DISPATCHER/OPERATOR/SR/EXP/PRN	103,877.37		-	159,153.73	286.35	
		ELECTRIC OPERATIONS ENGINEER/SR/EXP/PRN	133,190.00	11,494.35	-	13,593.62	12.00	
		GAS OPERATIONS OPERATOR/SR/EXP/PRN	120,996.30	•	-	46,069.69	1,119.88	
		GAS OPERATIONS LEAD TECHNICIAN	129,084.66	-	-	110,662.96	272.55	
		ELECTRIC OPERATIONS LINEMAN/TROUBLEMAN	117,959.78	-	-	103,527.06	-	
		GENERATION PROCEDUE WRITER/PLANNER/SR/EXP/PRN	140,331.44	-	-	101,737.75	-	
		ELECTRIC OPERATIONS LINEMAN/TROUBLEMAN	111,853.32		-	128,398.62	-	
		ELECTRIC OPERATIONS ANALYST/SPECIALIST, SR/EXP/PRN	130,382.46		-	37,918.52	-	
		GAS OPERATIONS SR. MGR/MANAGER/SUPERVISOR	138,368.04	14,344.42	-	19,438.77	581.39	
		STRATEGY & POLICY ASST/TRADER/POLICY ANALYST/SPECIALIST, SR/EXP/PRN	171,009.34	22,172.21	-	12,446.82	3,270.62	
		HUMAN RESOURCES ANALYST/SPECIALIST, SR/EXP/PRN	178,853.50	23,165.02	1,498.32	6,000.00	3,913.43	
		CUSTOMER CARE AND CRE ANALYST/SPECIALIST, SR/EXP/PRN	102,946.90	18,475.29	-	158,573.15	948.38	
		GAS OPERATIONS SR. MGR/MANAGER/SUPERVISOR	131,005.80	13,574.06	-	10,050.95	5,976.93	
		GAS OPERATIONS ENGINEER/ASSOC/SR/EXP/PRN	134,223.50		-	38,596.34	461.48	
		CUSTOMER CARE AND CRE ANALYST/SPECIALIST, SR/EXP/PRN	126,580.46	10,935.36	-	5,601.10	775.01	
		T ASSISTANT/ANALYST/SPECIALIST/SR/EXP/PRN	129,556.00	11,192.43	-	23,250.92	-	
		GAS OPERATIONS ANALYST/SPECIALIST, SR/EXP/PRN	135,360.20	11,691.36	-	400.00	25,663.15	
		GAS OPERATIONS SR. MGR/MANAGER/SUPERVISOR	142,334.32	15,156.77	-	11,278.31	63.37	
		GAS OPERATIONS ENGINEER/ASSOC/SR/EXP/PRN	126,544.28		-	73,746.22	73.73	
		SAFETY, HEALTH, ECAP & DOT ASSISTANT/ANALYST/SPECIALIST, SR/EXP/PRN	131,890.54	11,391.09	-	-	4,547.08	
۰								

AME	INITIALS	OCCUPATION	BASE COMPENSATION PAYMENTS (1)	INCENTIVE PAYMENTS (2)	LONG TERM INCENTIVE PROGRAM PAYMENTS (3)	OTHER PAYMENTS (4)	EXPENSE REIMBURSEMENTS (5)	NOTES
		ELECTRIC OPERATIONS INSPECTOR/OPERATOR	117,789.40	-	-	64,442.73		
		ELECTRIC OPERATIONS LINEMAN/TROUBLEMAN	104,279.96		-	202,065.28	119.96	
		CUSTOMER CARE AND CRE ANALYST/SPECIALIST, SR/EXP/PRN	156,146.96	15,645.32	-	-	5,341.12	
		STRATEGY & POLICY ASST/TRADER/POLICY ANALYST/SPECIALIST, SR/EXP/PRN	135,972.48	11,570.66	-	1,250.00	-	
		IT ASSISTANT/ANALYST/SPECIALIST/SR/EXP/PRN	157,708.20	13,630.32	-	-	-	
		IT ASSISTANT/ANALYST/SPECIALIST/SR/EXP/PRN	32,281.36	-	-	3,038.85	-	
		ELECTRIC OPERATIONS ANALYST/SPECIALIST, SR/EXP/PRN	169,495.30	14,605.78	-	-	9,194.07	
		GAS OPERATIONS SR. MGR/MANAGER/SUPERVISOR	151,496.20	15,681.04	-	36,918.15	9,530.11	
		IT ASSISTANT/ANALYST/SPECIALIST/SR/EXP/PRN	13,398.00		-	1,416.56	-	
		CUSTOMER CARE AND CRE SR. MGR./MGR/SUPV/DIR/SR. DIR/CHIEF	99,125.29	18,760.99	4,334.22	87,133.52	5,244.87	
		GAS OPERATIONS OPERATOR/DISPATCHER	125,422.36	-	-	108,478.11	-	
		ELECTRIC OPERATIONS LINEMAN/TROUBLEMAN	119,579.89		-	98,111.96	-	
		ELECTRIC OPERATIONS LINEMAN/TROUBLEMAN	117,840.61	•	-	167,999.75	-	
		ELECTRIC OPERATIONS LINEMAN/TROUBLEMAN	80,035.62		-	216,806.79	-	
		CUSTOMER CARE AND CRE SR. PROGRAM/PROJECT MGR/MGR/SUPERVISOR	161,589.41	23,470.80	-	8,680.27	19,682.59	
		ELECTRIC OPERATIONS SR. MGR/MANAGER/SUPERVISOR	155,712.28	16,233.70	-	78,128.94	1,664.27	
		IT ASSISTANT/ANALYST/SPECIALIST/SR/EXP/PRN	139,074.84	12,016.34	-	-	-	
		GAS OPERATIONS SR. MGR/MANAGER/SUPERVISOR	154,751.66	16,045.04	-	4,373.65	2,618.99	
		ELECTRIC OPERATIONS ANALYST/SPECIALIST, SR/EXP/PRN	173,796.00	15,038.80	-	500.00	149.58	
		GAS OPERATIONS ANALYST/SPECIALIST, SR/EXP/PRN	136,823.74	11,604.44	-	9,689.26	591.27	
		GAS OPERATIONS/FINANCE AND RISK ENGINEER/SR/EXP/PRN	129,352.21	11,165.09	-	3,472.68	-	
		SHARED SERVICES ANALYST/SPECIALIST, SR/EXP/PRN	166,364.00	21,552.73	-	6,561.16	8,294.46	
		GENERAL COUNSEL SENIOR COUNSEL	184,244.63	58,418.82	17,181.25	3,086.00	736.69	
		ELECTRIC OPERATIONS SR. MGR/MANAGER/SUPERVISOR	185,823.46	19,264.06	-	14,852.12	565.29	
		POWER GENERATION ANALYST/SPECIALIST, SR/EXP/PRN	175,008.00	15,143.66	-	18,237.43	5,447.03	
		ELECTRIC OPERATIONS SR. MGR/MANAGER/SUPERVISOR	205,374.04	26,583.10	6,923.52	14,300.00	4,923.09	
		CUSTOMER CARE AND CRE ANALYST/SPECIALIST, SR/EXP/PRN	175,510.66	22,731.75	-		9,444.58	
		ELECTRIC OPERATIONS ANALYST/SPECIALIST, SR/EXP/PRN	146,068.81	18,820.53	-	14,542.80	7,876.18	
		GAS OPERATIONS SR. MGR/MANAGER/SUPERVISOR	183,379.84	23,760.29	-	1,300.00	1,817.99	
		ELECTRIC OPERATIONS ENGINEER/ASSOC/SR/EXP/PRN	118,236.41		-	101,435.51	-	
		HUMAN RESOURCES SR. MGR/MANAGER/SUPERVISOR	178,959.52	23,130.93	-	1,000.00	-	
		GENERATION ANALYST/SPECIALIST, SR/EXP/PRN	140,890.31	12,078.24	-	25,573.50	4,560.50	
		ELECTRIC OPERATIONS CREW FOREMAN/LEADER	134,481.77		-	161,112.67	382.22	
		GENERATION PROTECT TECHNICIAN	123,627.09		-	58,225.25	-	
		POWER GENERATION ANALYST/SPECIALIST, SR/EXP/PRN	136,866.36	11,923.48	-	807.74	2,309.02	
		POWER GENERATION TECHNICIAN/SR/EXP/PRN	97,750.70		-	32,504.29	2,459.57	
		ELECTRIC OPERATIONS ESTIMATOR/SR/EXP/PRN	119,254.73	-	-	35,637.19	529.68	
		ELECTRIC OPERATIONS LEADER/CREW/FOREMAN	126,375.26		-	18,925.76	-	
		IT ASSISTANT/ANALYST/SPECIALIST/SR/EXP/PRN	138,606.86	11,987.22	-		•	
		CUSTOMER CARE AND CRE SR. PROGRAM/PROJECT MGR/MGR/SUPERVISOR	163,028.86	21,120.66	3,223.80	1,000.00	1,158.30	
		ELECTRIC OPERATIONS SR. MGR/MANAGER/SUPERVISOR	153,373.82	16,003.66	-	104,122.50	28,248.25	
		GENERATION SR. MGR/MANAGER/SUPERVISOR	156,145.30	20,234.21	-	2,000.00	3,203.69	
		ELECTRIC OPERATIONS LINEMAN/TROUBLEMAN	124,872.83	-	-	248,229.22	3,997.35	
		GENERATION SR. MGR/MANAGER/SUPERVISOR	169,589.80	17,576.51	-	35,424.31	495.00	
		GAS OPERATIONS ANALYST/SPECIALIST, SR/EXP/PRN	85,392.74	10,806.95	-	26,313.68	551.53	
		FINANCE AND RISK ASSISTANT/ANALYST/SPECIALIST, SR/EXP/PRN	126,071.66	10,657.36	-	100.00	1,867.80	
		FINANCE AND RISK ASSISTANT/ANALYST/SPECIALIST, SR/EXP/PRN	152,678.52	19,830.88	6,532.56	-	3,437.31	
		IT ASSISTANT/ANALYST/SPECIALIST/SR/EXP/PRN	131,197.50	11,337.25	-	1,326.61	474.60	
		ELECTRIC OPERATIONS LINEMAN/TROUBLEMAN	129,432.17	-	-	66,867.06	-	
		GAS OPERATIONS SR. MGR/MANAGER/SUPERVISOR	201,762.84	26,148.39	5,050.62		7,607.72	
		CUSTOMER CARE AND CRE SR. PROGRAM/PROJECT MGR/MGR/SUPERVISOR	126,611.16	13,129.09	-	14,793.79	8,996.94	
		ELECTRIC OPERATIONS LINEMAN/TROUBLEMAN	60,159.66	-	-	59,210.17	-	
		IT ENGINEER/SR/EXP/PRN	123,232.65	10,603.74	-	14,733.50	2,333.61	
		ELECTRIC OPERATIONS CREW FOREMAN/LEADER	130,215.58		-	65,266.06		
		ELECTRIC OPERATIONS LINEMAN/TROUBLEMAN	115,257.96		-	127,958.69	5,599.94	
		ELECTRIC OPERATIONS OPERATOR/DISPATCHER/OPERATOR/SR/EXP/PRN	131,626.00		-	77,539.59	272.61	
		GENERATION SR. MGR/MANAGER/SUPERVISOR	188,244.64	24,393.83	1,823.76	200.00		
		GAS OPERATIONS SR. MGR/MANAGER/SUPERVISOR	118,850.07	13,315.82	-	11,805.52	1,118.42	
		GENERATION SR. MGR/MANAGER/SUPERVISOR	136,353.56	16,995.31	-	6,450.00	23,292.89	
		IT ASSISTANT/ANALYST/SPECIALIST/SR/EXP/PRN	190,946.66	24,724.56	1,661.04	1,525.00	540.00	
		ELECTRIC OPERATIONS LINEMAN/TROUBLEMAN	110,171.82	-	-	148,121.54		
		ELECTRIC OPERATIONS COORDINATOR/SR/EXP/PRN	132,479.44		-	90,376.69	-	
		ELECTRIC OPERATIONS LINEMAN/TROUBLEMAN	106,111.41		-	166,748.97	1,998.26	
_								

NAME	INITIALS	OCCUPATION	BASE COMPENSATION PAYMENTS (1)	INCENTIVE PAYMENTS (2)	LONG TERM INCENTIVE PROGRAM PAYMENTS (3)	OTHER PAYMENTS (4)	EXPENSE REIMBURSEMENTS (5)	NOTE
		AATION SR. MGR/MANAGER/SUPERVISOR	158,239.00	16,403.56		46,005.36		
		RIC OPERATIONS ENGINEER/ASSOC/SR/EXP/PRN	132,895.88		-	24,606.27	1,238.30	
		Y, HEALTH, ECAP & DOT SR. MGR/MANAGER/SUPERVISOR	176,366.70	18,283.69	-	1,278.00	2,600.26	5
		ISTANT/ANALYST/SPECIALIST/SR/EXP/PRN	136,603.75	11,717.49	-	2,500.00	-	
		RAL COUNSEL ANALYST/SPECIALIST, SR/EXP/PRN	135,236.30	11,672.29	-	250.00	465.48	
		RIC OPERATIONS SR. MGR/MANAGER/SUPERVISOR	190,696.50	24,685.82	-	12,902.79	3,792.65	i
		RIC OPERATIONS ANALYST/SPECIALIST, SR/EXP/PRN	131,233.84	11,337.36	-	-	-	
		RIC OPERATIONS JOURNEYMAN/TECHNICIAN/SR/EXP/PRN	133,229.29	-	-	65,936.91	171.68	;
		ED SERVICES ANALYST/SPECIALIST, SR/EXP/PRN	56,033.27	8,101.24	895.50	6,586.90	-	
		DMER CARE AND CRE SR. PROGRAM/PROJECT MGR/MGR/SUPERVISOR	153,182.04	19,882.56	-	7,745.01	45.00	
		RIC OPERATIONS SR. MGR/MANAGER/SUPERVISOR	146,500.80	15,606.20	-	18,536.46	8,526.54	
		RIC OPERATIONS LINEMAN/TROUBLEMAN	104,091.09	-	-	91,673.23	1,107.12	
		RATION TECHNICIAN/SR/EXP/PRN	125,395.95		-	48,783.62	2,744.61	
		RATION SR. MGR/MANAGER/SUPERVISOR	185,250.00	19,199.55	-	96,191.86	-	
		RIC OPERATIONS LINEMAN/TROUBLEMAN	117,988.79	-	-	108,376.79	33.06	,
		RIC OPERATIONS JOURNEYMAN/TECHNICIAN/SR/EXP/PRN	96,894.89	-	-	12,404.15	-	
		DMER CARE AND CRE ANALYST/SPECIALIST, SR/EXP/PRN	143,811.14	15,286.24	-	6,007.48	859.51	
		RIC OPERATIONS ANALYST/SPECIALIST, SR/EXP/PRN	161,445.90	13,912.15	-	-	1,643.12	
	CUSTO	OMER CARE AND CRE ANALYST/SPECIALIST, SR/EXP/PRN	118,166.83	9,934.29	-	2,070.30	566.96	i
	SHARI	ED SERVICES ANALYST/SPECIALIST, SR/EXP/PRN	147,804.16	12,767.55	-	7,619.56	2,907.26	,
	ELECT	RIC OPERATIONS LINEMAN/TROUBLEMAN	132,661.81		-	123,903.05	-	
	ELECT	RIC OPERATIONS ESTIMATOR/SR/EXP/PRN	120,710.28		-	109,198.00	654.82	!
	ELECT	RIC OPERATIONS SR. MGR/MANAGER/SUPERVISOR	153,400.00	16,955.76	-	102,143.73	13,168.39)
	ELECT	RIC OPERATIONS CREW FOREMAN/LEADER	138,493.61			118,036.25	-	
	SAFET	Y, HEALTH, ECAP & DOT SR. MGR/MANAGER/SUPERVISOR	21,700.00			5,766.17	180.00)
	GAS O	PERATIONS PROGRAM/PROJECT MGR/SR/EXP/PRN	150,804.00	13,049.27	_	6,545.00	520.90)
	ELECT	RIC OPERATIONS ANALYST/SPECIALIST, SR/EXP/PRN	145,157.46	18,815.36	_	2,511.78	_	
		RIC OPERATIONS LINEMAN/TROUBLEMAN	116,682.64	-	_	168,728.60	117.74	ļ.
		RIC OPERATIONS ANALYST/SPECIALIST, SR/EXP/PRN	148,851.96	19,320.53	-	24,075.24	18,534.06	
		EGY & POLICY ASST./TRADER/POLICY ANALYST/SPECIALIST, SR/EXP/PRN	157,065.57	13,379.88	-	220.00	5,367.00	
		PERATIONS ANALYST/SPECIALIST, SR/EXP/PRN	155,566.40	13,347.89	_	4,877.71	1,214.28	
		PERATIONS ANALYST/SPECIALIST, SR/EXP/PRN	157,031.84	13,564.29	_	45,812.00	6,169.66	
		N RESOURCES ANALYST/SPECIALIST, SR/EXP/PRN	125,873.67	10,858.07		845.74	905.05	
		CE AND RISK ASSISTANT/ANALYST/SPECIALIST, SR/EXP/PRN	136,382.70	17,673.27		75.00	540.00	
		RIC OPERATIONS LINEMAN/TROUBLEMAN	126,815.46	17,073.27		90,781.39	5 10.00	
		R GENERATION ANALYST/SPECIALIST, SR/EXP/PRN	176,911.78	22,810.64	2,932.65	5,058.88	1,848.16	
		RIC OPERATIONS ESTIMATOR/SR/EXP/PRN	118,714.04	22,010.04	2,732.03	62,455.06	1,040.10	,
		MER CARE AND CRE SR. PROGRAM/PROJECT MGR/MGR/SUPERVISOR	181,839.34	23,521.33	3,259.62	10,611.64	15,299.11	
		RIC OPERATIONS ESTIMATOR/SR/EXP/PRN	127,494.23	23,321.33	3,237.02	88,548.09	13,299.11	
		RIC OPERATIONS ESTIMATOR/SR/EXP/PRN	116,824.99	-	-	6,538.65	-	
				-	-		-	
		RIC OPERATIONS CREW FOREMAN/LEADER	134,392.65	-	-	89,946.06	402.51	
		PERATIONS ESTIMATOR/SR/EXP/PRN	117,004.68	-	-	4,462.45	492.61	
		RIC OPERATIONS LEAD TECHNICIAN/OPERATOR	134,583.04	-	-	31,299.48	692.52	
		RIC OPERATIONS LEAD/FOREMAN	138,065.84		-	122,954.25		
		PERATIONS ANALYST/SPECIALIST, SR/EXP/PRN	143,228.24	15,655.27	-	39,567.21	16,122.82	
		MER CARE AND CRE ANALYST/SPECIALIST, SR/EXP/PRN	161,510.83	22,472.34	-	16,307.41	8,053.84	
		RIC OPERATIONS SR. MGR/MANAGER/SUPERVISOR	135,044.01	15,413.56	-	128,885.34	2,274.44	
		RIC OPERATIONS ANALYST/SPECIALIST, SR/EXP/PRN	133,731.52	11,545.35	-	4,500.00	5,289.07	,
		DMER CARE AND CRE SR. MGR./MGR/SUPV/DIR/SR. DIR/CHIEF	58,531.12	51,887.05	27,413.10	369,985.96	-	
		RIC OPERATIONS LEAD TECHNICIAN/OPERATOR	153,882.80	-	-	88,427.23	179.80	
		ED SERVICES ANALYST/SPECIALIST, SR/EXP/PRN	132,755.04	11,365.02	-	1,150.00	20.84	ļ
		RATION ANALYST/SPECIALIST, SR/EXP/PRN	28,455.60	-	-	32,782.26	-	
	ELECT	RIC OPERATIONS SR. MGR/MANAGER/SUPERVISOR	63,911.87	3,884.75	-	122,979.12	108.44	1
	GAS O	PERATIONS OPERATOR/DISPATCHER	127,109.12		-	124,956.55	-	
	GENE	RATION LEAD/FOREMAN	114,615.57	-	-	148,488.60	-	
	GAS O	PERATIONS ANALYST/SPECIALIST, SR/EXP/PRN	124,924.26	12,003.85	-	3,416.94	1,288.93	;
	ELECT	RIC OPERATIONS ENGINEER/ASSOC/SR/EXP/PRN	120,024.73		-	17,256.91	629.44	ļ
	SHARI	ED SERVICES ANALYST/SPECIALIST, SR/EXP/PRN	141,876.00	12,276.72	-	1,354.94	3,988.22	!
	GENER	RATION ENGINEER/SR/EXP/PRN	142,440.00	12,325.51	-	55,830.34	-	
		DMER CARE AND CRE SR. PROGRAM/PROJECT MGR/MGR/SUPERVISOR	131,927.38	12,914.89	-	3,459.00	3,619.28	;
		RIC OPERATIONS LINEMAN/TROUBLEMAN	115,644.27		-	195,465.35		
	IT SR.	MGR/MANAGER/SUPERVISOR	73,227.34	18,679.06	14,169.59	3,549.18	-	

AME	INITIALS	OCCUPATION	BASE COMPENSATION PAYMENTS (1)	INCENTIVE PAYMENTS (2)	LONG TERM INCENTIVE PROGRAM PAYMENTS (3)	OTHER PAYMENTS (4)	EXPENSE REIMBURSEMENTS (5)	NOTES
		ELECTRIC OPERATIONS SR. MGR/MANAGER/SUPERVISOR	189,102.20	24,491.45	358.20	14,250.00		
		CUSTOMER CARE AND CRE SR. PROGRAM/PROJECT MGR/MGR/SUPERVISOR	140,275.27	17,310.63	-	2,050.00	3,193.29	
		IT ASSISTANT/ANALYST/SPECIALIST/SR/EXP/PRN	138,627.16	11,953.64	-	-	2,773.65	
		ELECTRIC OPERATIONS LINEMAN/TROUBLEMAN	130,019.91	•	-	52,101.37	-	
		ELECTRIC OPERATIONS LINEMAN/TROUBLEMAN	117,520.40	•	-	136,281.95	476.06	
		GAS OPERATIONS COORDINATOR/SR/EXP/PRN	119,483.44	11,728.36	-	16,549.28		
		ELECTRIC OPERATIONS ENGINEER/SR/EXP/PRN	141,892.00	12,262.29	-	400.00	5,555.81	
		GENERATION ANALYST/SPECIALIST, SR/EXP/PRN	151,207.96	19,589.25	-	3,000.00	7,569.20	
		ELECTRIC OPERATIONS ANALYST/SPECIALIST, SR/EXP/PRN	105,744.05	8,522.65	-	-	2,250.16	
		SHARED SERVICES SR. MGR/MANAGER/SUPERVISOR	169,304.66	21,927.96	-	8,099.94	44,852.42	
		SHARED SERVICES PLANNER/SURVEYOR/SENIOR/PRINCIPAL HUMAN RESOURCES ANALYST/SPECIALIST, SR/EXP/PRN	156,448.20 135,833.20	13,514.22 21,144.22	-	2,668.08	10,074.53	
		CUSTOMER CARE AND CRE SR. PROGRAM/PROJECT MGR/MGR/SUPERVISOR	140,976.66	14,618.75	-	4,044.78 7,624.00	174.63	
		ELECTRIC OPERATIONS SR. MGR/MANAGER/SUPERVISOR	168,225.36	21,799.62	-	15,572.60	22,359.39	
		GAS OPERATIONS SK. MOR/MANAGER/SUPER VISOR	32,874.70	21,799.02	-	4,913.22	355.48	
		POWER GENERATION ANALYST/SPECIALIST, SR/EXP/PRN	160,776.00	13,912.15	-	2,705.15	1,466.26	
		ELECTRIC OPERATIONS COORDINATOR/SR/EXP/PRN	77,968.60	13,512.13	-	97,124.13	1,400.20	
		STRATEGY & POLICY ASST/TRADER/POLICY ANALYST/SPECIALIST, SR/EXP/PRN	131,552.08	16,897.16	-	10,557.45	1,733.32	
		HUMAN RESOURCES SR. MGR/MANAGER/SUPERVISOR	147,805.04	15,322.76	-	7,500.00	830.23	
		ELECTRIC OPERATIONS SR. MGR/MANAGER/SUPERVISOR	78,142.68	23,017.17	_	29,164.66	557.62	
		ELECTRIC OPERATIONS 3R. MONMANAGEN SOFER VISOR ELECTRIC OPERATIONS ANALYST/SPECIALIST, SR/EXP/PRN	126,451.25	10,840.39	-	29,104.00	2,434.53	
		ELECTRIC OPERATIONS CREW FOREMAN/LEADER	129,252.57	10,010.59	-	114,078.05	2,734.33	
		ELECTRIC OPERATIONS CREW FOREMAN/LEADER	130,901.99	_	_	72,550.12	_	
		ELECTRIC OPERATIONS SR. MGR/MANAGER/SUPERVISOR	141,794.34	14,719.50	_	65,533.63	4,794.34	
		FINANCE AND RISK SR. MGR/MANAGER/SUPERVISOR	205,989.16	26,693.27	-	-	-	
		GAS OPERATIONS SR. MGR/MANAGER/SUPERVISOR	145,570.52	15,075.37	-	17,835.38	22,140.67	
		SUPPLY CHAIN/MATERIALS SR. MGR/MANAGER/SUPERVISOR	124,381.84	12,877.77	-	4,442.54	370.62	
		POWER GENERATION LEAD TECHNICIAN/OPERATOR	132,204.46	· -	-	39,290.00	-	
		IT ASSISTANT/ANALYST/SPECIALIST/SR/EXP/PRN	22,777.78	-	-		-	
		POWER GENERATION SR. MGR/MANAGER/SUPERVISOR	153,750.00	15,939.06	-	-	9,666.06	
		POWER GENERATION ENGINEER/ASSOC/SR/EXP/PRN	131,452.01	11,344.36	-	19,116.60	1,118.84	
		GAS OPERATIONS SR. MGR/MANAGER/SUPERVISOR	125,020.36	12,957.28	-	16,516.20	2,471.74	
		ELECTRIC OPERATIONS ANALYST/SPECIALIST, SR/EXP/PRN	119,160.65	17,840.43	-	5,009.10	2,339.99	
		SHARED SERVICES PLANNER/SR/EXP/PRN	146,172.00	12,648.46	-	516.47	375.85	
		IT DIRECTOR/SR. DIRECTOR/CHIEF	198,019.70	32,679.94	6,671.25	10,349.18	5,354.65	
		IT ASSISTANT/ANALYST/SPECIALIST/SR/EXP/PRN	157,454.46	13,598.98	-	6,827.82	869.71	
		IT SR. MGR/MANAGER/SUPERVISOR	173,701.12	22,195.80	8,927.91	11,957.37	14,145.25	
		SUPPLY CHAIN/MATERIALS ANALYST/SPECIALIST, SR/EXP/PRN	152,846.24	19,811.98	-	8,380.00	574.10	
		ELECTRIC OPERATIONS ANALYST/SPECIALIST, SR/EXP/PRN	48,613.85	7,809.68	-	5,612.03	104.40	
		ELECTRIC OPERATIONS LINEMAN/TROUBLEMAN	108,366.82		-	202,871.01	-	
		GAS/ELECTRIC OPERATIONS SPECIALIST/SR/EXP/PRN	127,498.68		-	15,529.23	3,433.60	
		ELECTRIC OPERATIONS ENGINEER/ASSOC/SR/EXP/PRN	117,903.20	-	-	25,304.69	-	
		GAS OPERATIONS LEADER/FOREMAN	14,131.28	11.707.55	-	21,703.74	-	
		ELECTRIC OPERATIONS ANALYST/SPECIALIST, SR/EXP/PRN	94,566.99	11,797.55	-	130,160.38	400.00	
		ELECTRIC OPERATIONS LINEMAN/TROUBLEMAN ELECTRIC OPERATIONS LINEMAN/TROUBLEMAN	120,216.72		-	153,405.82	68.44	
		ELECTRIC OPERATIONS LINEMAN/TROUBLEMAN ELECTRIC OPERATIONS SR. MGR/MANAGER/SUPERVISOR	120,984.06 137,550.00	14,282.86	-	49,760.03 93,437.80	6,327.30	
		ELECTRIC OPERATIONS SR. MGR/MANAGER/SUPERVISOR IT ASSISTANT/ANALYST/SPECIALIST/SR/EXP/PRN	137,550.00	14,282.86 12,655.42	-	93,437.80 10,057.16	6,327.30 4,340.55	
		HUMAN RESOURCES ANALYST/SPECIALIST, SR/EXP/PRN	137,394.28	12,655.42	-	10,057.16	4,340.55 978.44	
		GAS/ELECTRIC OPERATIONS SPECIALIST/SR/EXP/PRN	126,286.15	14,233.34	-	29,546.64	363.88	
		ELECTRIC OPERATIONS ANALYST/SPECIALIST, SR/EXP/PRN	117,934.48	12,070.18	-	11,715.50	628.14	
		ELECTRIC OPERATIONS CREW FOREMAN/LEADER	125,885.87	12,070.10	_	90,973.09	248.24	
		GAS OPERATIONS ANALYST/SPECIALIST, SR/EXP/PRN	151,464.46	13,081.64	-	1,000.00	253.56	
		ELECTRIC OPERATIONS COORDINATOR/SR/EXP/PRN	125,796.16	13,001.04	-	60,456.43	233.30	
		GENERATION PROCEDUE WRITER/PLANNER/SR/EXP/PRN	125,017.44		-	60,926.37		
		ELECTRIC OPERATIONS LINEMAN/TROUBLEMAN	93,780.86		-	65,766.83	530.21	
		GAS OPERATIONS SR. MGR/MANAGER/SUPERVISOR	152,246.14	19,726.34	-	3,000.00	11,968.55	
		GAS OPERATIONS ANALYST/SPECIALIST, SR/EXP/PRN	67,813.84	10,680.53	-	10,017.49	802.95	
		ELECTRIC OPERATIONS OPERATOR/DISPATCHER/OPERATOR/SR/EXP/PRN	132,581.20	4,668.15	-	62,596.84	2,170.00	
		HUMAN RESOURCES ANALYST/SPECIALIST, SR/EXP/PRN	149,311.68	19,094.75	1,498.32	3,000.00	259.97	
		CUSTOMER CARE AND CRE ANALYST/SPECIALIST, SR/EXP/PRN	130,764.86	13,057.15	· -	2,000.00		
		IT CREW FOREMAN/LEADER/CREW/FOREMAN	111,894.50		-	12,815.09		
		ELECTRIC OPERATIONS SR. MGR/MANAGER/SUPERVISOR	147,449.70	15,285.91	-	54,040.67	390.00	
_		-						

T NAME	INITIALS	OCCUPATION	BASE COMPENSATION PAYMENTS (1)	INCENTIVE PAYMENTS (2)	LONG TERM INCENTIVE PROGRAM PAYMENTS (3)	OTHER PAYMENTS (4)	EXPENSE REIMBURSEMENTS (5)	NOTES
		ELECTRIC OPERATIONS LINEMAN/TROUBLEMAN	132,382.70	-	-	93,234.60	125.25	
		POWER GENERATION ANALYST/SPECIALIST, SR/EXP/PRN	196,467.80	25,460.80	2,525.31	1,043.90	14,065.77	
		POWER GENERATION TECHNICIAN/OPERATOR/ENGINEER	119,878.68	•	-	62,282.42	476.04	
		ELECTRIC OPERATIONS LINEMAN/TROUBLEMAN	109,986.72	•	-	159,888.74	-	
		ELECTRIC OPERATIONS ENGINEER/ASSOC/SR/EXP/PRN	133,328.84	-	-	13,825.69	-	
		ELECTRIC OPERATIONS ENGINEER/ASSOC/SR/EXP/PRN	134,487.19	-	-	52,437.06	-	
		SAFETY, HEALTH, ECAP & DOT ASSISTANT/ANALYST/SPECIALIST, SR/EXP/PRN	149,096.64	19,320.82	-	8,944.68	1,414.86	
		STRATEGY & POLICY ASST./TRADER/POLICY ANALYST/SPECIALIST, SR/EXP/PRN	55,464.46	6,950.21		80,524.68	852.60	
		STRATEGY & POLICY DIRECTOR/SR. DIRECTOR/CHIEF	209,120.84	77,363.20	7,802.64	77.00	104.98	
		IT ASSISTANT/ANALYST/SPECIALIST/SR/EXP/PRN	160,120.82	20,591.10	1,450.71	500.00	736.32	
		IT ASSISTANT/ANALYST/SPECIALIST/SR/EXP/PRN	187,500.00	24,272.03	3,990.87	5,000.00	2,593.65	
		GENERATION SR. MGR/MANAGER/SUPERVISOR	136,797.04	14,152.47	-	53,170.99		
		ELECTRIC OPERATIONS LINEMAN/TROUBLEMAN	123,219.15	-	-	155,989.43	687.30	
		ELECTRIC OPERATIONS ENGINEER/ASSOC/SR/EXP/PRN POWER GENERATION ANALYST/SPECIALIST, SR/EXP/PRN	107,224.49 135,289.32	11,706.75	-	80,869.50 11,414.56	221.39 13,993.60	
		GAS OPERATIONS ANALYST/SPECIALIST, SR/EXP/PRN	133,289.32	12,587.60	-	7,150.26	292.88	
		FINANCE AND RISK ASSISTANT/ANALYST/SPECIALIST, SR/EXP/PRN	135,927.96	11,742.90	-	1,500.00	4,590.79	
		ELECTRIC OPERATIONS SR. MGR/MGR/SUPV.	39,588.00	12,737.39	-	24,742.25	3,762.98	
		GENERATION SR. MGR/MANAGER/SUPERVISOR	165,570.04	17,166.25	-	38,461.07	3,762.98	
		GAS OPERATIONS DIRECTOR/SR. DIRECTOR/CHIEF	221,168.86	79,044.86	24,151.02	5,400.00	13,633.56	
		IT ASSISTANT/ANALYST/SPECIALIST/SR/EXP/PRN	161,663.20	21,093.27	24,131.02	4,000.00	194.30	
		GENERATION ANALYST/SPECIALIST, SR/EXP/PRN	173,796.00	15,058.79	_	23,844.06	4,271.36	
		SUPPLY CHAIN/MATERIALS ANALYST/SPECIALIST, SR/EXP/PRN	125,241.03	10,819.65	_	3,757.93	981.36	
		ELECTRIC OPERATIONS ANALYST/SPECIALIST, SR/EXP/PRN	172,833.36	17,284.61	_	1,500.00	-	
		GENERATION LEAD/FOREMAN	131,490.00	-	-	135,738.02	1,469.40	
		ELECTRIC OPERATIONS DIRECTOR/SR. DIRECTOR/CHIEF	169,785.30	40,468.61	4,723.65	29,503.12	14,713.68	
		POWER GENERATION ANALYST/SPECIALIST, SR/EXP/PRN	173,796.00	15,038.80	-	6,803.81	2,922.29	
		SHARED SERVICES SR. MGR/MANAGER/SUPERVISOR	163,017.00	21,119.11	-	12,165.98	4,646.65	
		STRATEGY & POLICY SR. MGR/MANAGER/SUPERVISOR	177,911.86	23,057.92	1,498.32	19,299.36	4,693.28	
		ELECTRIC OPERATIONS CREW FOREMAN/LEADER	37,774.97	•	-	12,682.37	-	
		ELECTRIC OPERATIONS DIRECTOR/SR. DIRECTOR/CHIEF	201,283.34	34,611.51	7,965.64	5,980.65	3,602.80	ı
		ELECTRIC OPERATIONS LINEMAN/TROUBLEMAN	91,678.13	-	-	265,491.10	-	
		IT SR. MGR/MANAGER/SUPERVISOR	153,028.70	15,860.09	-	8,871.66	2,493.38	
		IT CREW FOREMAN/LEADER/CREW/FOREMAN	128,773.41		-	100,672.50	-	
		GENERATION ANALYST/SPECIALIST, SR/EXP/PRN	151,116.00	13,067.27	-	10,964.46	-	
		CUSTOMER CARE AND CRE SR. PROGRAM/PROJECT MGR/MGR/SUPERVISOR	187,722.70	24,294.64	5,408.82		1,121.74	
		GAS OPERATIONS ANALYST/SPECIALIST, SR/EXP/PRN	148,712.90	12,696.18	-	9,218.97	782.96	
		SHARED SERVICES SR. MGR/MANAGER/SUPERVISOR	145,359.20	17,593.12	-	1,891.47	9,579.61	
		ELECTRIC OPERATIONS LINEMAN/TROUBLEMAN	121,424.34	-	-	95,951.44	-	
		CUSTOMER CARE AND CRE SR. MGR./MGR/SUPV/DIR/SR. DIR/CHIEF	102,893.70	30,015.64	21,404.95	7,860.80	8,848.24	
		ELECTRIC OPERATIONS LINEMAN/TROUBLEMAN GAS OPERATIONS SR. MGR/MANAGER/SUPERVISOR	115,613.42 181,014.78	23,317.42	1,498.32	148,274.36	1 750 00	
					1,498.32	2.526.40	1,750.02	
		ELECTRIC OPERATIONS ANALYST/SPECIALIST, SR/EXP/PRN GENERATION SR. MGR/MANAGER/SUPERVISOR	177,227.16 179,240.66	15,335.69 18,579.19	-	3,526.40 116,835.01	1,186.68 1,798.47	
		STRATEGY & POLICY ASST/TRADER/POLICY ANALYST/SPECIALIST, SR/EXP/PRN	179,240.66	9,756.61	-	2,000.00	1,798.47	
		CUSTOMER CARE AND CRE SR. PROGRAM/PROJECT MGR/MGR/SUPERVISOR	158,159.66	20,484.48	4,871.52	2,875.00	9,766.75	
		GAS OPERATIONS ANALYST/SPECIALIST, SR/EXP/PRN	127,676.90	11,033.02	4,8/1.32	8,313.65	495.00	
		CUSTOMER CARE AND CRE SR. PROGRAM/PROJECT MGR/MGR/SUPERVISOR	167,417.34	21,440.03	8,131.14	15,750.00	10,206.83	
		GAS OPERATIONS ANALYST/SPECIALIST, SR/EXP/PRN	193,450.00	24,998.66	5,131.14	1,020.00	8,836.20	
		POWER GENERATION ENGINEER/ASSOC/SR/EXP/PRN	45,510.15	5,050.99	_	23,581.99	6,178.07	
		POWER GENERATION TECHNICIAN/OPERATOR/ENGINEER	126,338.26	-	-	7,816.48	-	
		IT ASSISTANT/ANALYST/SPECIALIST/SR/EXP/PRN	140,975.70	12,182.21	-	939.44	2,006.69	1
		ELECTRIC OPERATIONS LINEMAN/TROUBLEMAN	138,844.38		-	112,789.02	-	
		IT ASSISTANT/ANALYST/SPECIALIST/SR/EXP/PRN	167,451.47	21,752.21	1,123.74	273.53	-	
		ELECTRIC OPERATIONS SR. MGR/MANAGER/SUPERVISOR	137,694.88	14,180.04		38,029.62	447.80	ı
		ELECTRIC OPERATIONS ANALYST/SPECIALIST, SR/EXP/PRN	130,641.44		-	57,390.29	4,233.99	
		CUSTOMER CARE AND CRE ANALYST/SPECIALIST, SR/EXP/PRN	173,748.04	22,503.46	6,157.98	1,700.00	3,589.45	
		ELECTRIC OPERATIONS SR. MGR/MANAGER/SUPERVISOR	187,803.18	24,274.00	5,784.93	11,600.00	960.71	
		SHARED SERVICES SR. MGR/MANAGER/SUPERVISOR	139,277.54	14,491.21	-	845.74	2,530.61	
		ELECTRIC OPERATIONS JOURNEYMAN/TECHNICIAN/SR/EXP/PRN	125,361.21	-	-	12,454.68	109.84	
		STRATEGY & POLICY ASST/TRADER/POLICY ANALYST/SPECIALIST, SR/EXP/PRN	145,664.20	12,486.13	-	50.00	-	
		CUSTOMER CARE AND CRE ANALYST/SPECIALIST, SR/EXP/PRN	122,668.39	10,528.50	-	50.00	405.00	
		GAS OPERATIONS ANALYST/SPECIALIST, SR/EXP/PRN	136,605.03	-	-	36,194.56	1,844.80	1

ME	INITIALS	OCCUPATION	BASE COMPENSATION PAYMENTS (1)	INCENTIVE PAYMENTS (2)	LONG TERM INCENTIVE PROGRAM PAYMENTS (3)	OTHER PAYMENTS (4)	EXPENSE REIMBURSEMENTS (5)	NOTES
		GAS OPERATIONS/FINANCE AND RISK ENGINEER/SR/EXP/PRN	126,121.92	10,765.58	-	3,761.81	4,785.4	6
		IT ASSISTANT/ANALYST/SPECIALIST/SR/EXP/PRN	124,138.86	10,941.34	-	2,973.06	238.5	8
		ELECTRIC OPERATIONS LINEMAN/TROUBLEMAN	110,967.69	-	-	180,452.70	-	
		GAS OPERATIONS SR. MGR/MANAGER/SUPERVISOR	63,279.60	4,954.61	-	9,557.34	-	
		ELECTRIC OPERATIONS SR. MGR/MANAGER/SUPERVISOR	142,191.70	14,744.74	-	34,304.40	2,799.0	
		IT ASSISTANT/ANALYST/SPECIALIST/SR/EXP/PRN	143,160.00	12,368.00	-	8,382.93	1,912.3	
		ELECTRIC OPERATIONS SR. MGR/MANAGER/SUPERVISOR IT ASSISTANT/ANALYST/SPECIALIST/SR/EXP/PRN	161,217.24 162,131.04	20,925.50 14,590.59	-	2,480.32 6,026.51	13,068.7: 866.3	
		ELECTRIC OPERATIONS LINEMAN/TROUBLEMAN	132,284.42	14,390.39	-	29,237.34	800.3	
		IT ASSISTANT/ANALYST/SPECIALIST/SR/EXP/PRN	132,240.96	11,424.38		200.00	32,183.3	12
		ELECTRIC OPERATIONS PROGRAM/PROJECT MGR/SR/EXP/PRN	83,465.70	11,121.50		13,560.63	2,988.0	
		GENERATION SR. MGR/MANAGER/SUPERVISOR	141,351.77	14,500.81	_	38,258.58	2,136.4	
		GAS/ELECTRIC OPERATIONS SPECIALIST/SR/EXP/PRN	126,780.12		_	18,527.87	_,	-
		ELECTRIC OPERATIONS ENGINEER/ASSOC/SR/EXP/PRN	125,905.40		-	25,259.70	_	
		GAS OPERATIONS ENGINEER/ASSOC/SR/EXP/PRN	67,649.95		-	17,010.34	_	
		ELECTRIC OPERATIONS LEAD TECHNICIAN/OPERATOR	131,618.04		_	38,546.05	_	
		GAS OPERATIONS ANALYST/SPECIALIST, SR/EXP/PRN	115,320.90	11,910.24	_	9,815.84	571.7	5
		GENERATION OPERATOR/PLANNER/SR	125,403.94		-	18,968.37	243.0	18
		ELECTRIC OPERATIONS SR. MGR/MANAGER/SUPERVISOR	148,258.86	15,369.81	-	34,198.99	2,208.3	5
		GAS OPERATIONS ANALYST/SPECIALIST, SR/EXP/PRN	131,917.50	11,396.42	-	11,627.44	22,721.5	2
		FINANCE AND RISK SR. MGR/MANAGER/SUPERVISOR	146,873.34	19,030.18	-	1,000.00		
		ELECTRIC OPERATIONS/HUMAN RESOURCES INSTRUCTOR/SR/EXP/PRN	158,337.44	17,940.28	-	57,152.70	4,705.5	3
		GENERATION ANALYST/SPECIALIST, SR/EXP/PRN	136,734.00	11,823.63	-	17,126.57	6,003.6	i4
		ELECTRIC OPERATIONS SR. MGR/MANAGER/SUPERVISOR	147,535.96	15,294.05	-	40,191.21	5,527.5	
		GAS/ELECTRIC OPERATIONS SPECIALIST/SR/EXP/PRN	130,300.16		-	60,494.31	223.1:	5
		GAS OPERATIONS ANALYST/SPECIALIST, SR/EXP/PRN	156,730.36	13,543.61	-	885.72	-	
		ELECTRIC OPERATIONS ANALYST/SPECIALIST, SR/EXP/PRN	132,975.20	11,489.34	-	1,442.10	268.6	i4
		ELECTRIC OPERATIONS ANALYST/SPECIALIST, SR/EXP/PRN	135,416.88		-	5,047.57		
		STRATEGY & POLICY ASST./TRADER/POLICY ANALYST/SPECIALIST, SR/EXP/PRN	84,966.35	12,638.41	-	15,197.39	311.4	-2
		ELECTRIC OPERATIONS LINEMAN/TROUBLEMAN	116,124.79	2.461.25	-	107,323.85	-	
		ELECTRIC OPERATIONS SR. MGR/MANAGER/SUPERVISOR STRATEGY & POLICY ASST/TRADER/POLICY ANALYST/SPECIALIST, SR/EXP/PRN	154,046.94 101,007.96	3,461.25	-	77,430.60 9,967.80	280.4	-0
		ELECTRIC OPERATIONS LINEMAN/TROUBLEMAN	122,191.48	•	-	139,097.54	-	
		ELECTRIC OPERATIONS ENTENDATOR/SR/EXP/PRN	117,510.22	•	-	21,310.86	-	
		ELECTRIC OPERATIONS ESTIMATOR/SN/EAF/FRN ELECTRIC OPERATIONS CREW FOREMAN/LEADER	127,563.92		-	93,197.58		
		ELECTRIC OPERATIONS CREW FOREMAN/LEADER	126,510.99			159,293.39		
		GAS OPERATIONS DIRECTOR/SR. DIRECTOR/CHIEF	157,437.48	22,526.97	_	9,500.00	11,955.5	3
		GENERATION ANALYST/SPECIALIST, SR/EXP/PRN	129,767.36	11,168.26	_	17,331.39	-	-
		CUSTOMER CARE AND CRE SR. MGR./MGR/SUPV/DIR/SR. DIR/CHIEF	201,259.14	81,241.75	17,038.85	17,860.00	3,754.2	15
		ELECTRIC OPERATIONS CREW FOREMAN/LEADER	135,820.17	· ·	· -	120,115.06	· -	
		STRATEGY & POLICY ASST./TRADER/POLICY ANALYST/SPECIALIST, SR/EXP/PRN	120,564.31	11,960.82	_	11,250.00	7,113.0	12
		ELECTRIC OPERATIONS JOURNEYMAN/TECHNICIAN/SR/EXP/PRN	120,168.95		-	37,289.56	-	
		STRATEGY & POLICY ASST./TRADER/POLICY ANALYST/SPECIALIST, SR/EXP/PRN	46,632.89	8,868.24	-	27,560.45	-	
		GENERATION PROTECT TECHNICIAN	126,335.07		-	55,441.67	297.8	2
		ELECTRIC OPERATIONS SR. MGR/MANAGER/SUPERVISOR	174,671.99	22,369.98	2,167.11	12,196.37	5,774.9	12
		IT ASSISTANT/ANALYST/SPECIALIST/SR/EXP/PRN	141,620.16	12,223.67	-	1,500.00	-	
		ELECTRIC OPERATIONS ANALYST/SPECIALIST, SR/EXP/PRN	179,300.04	23,272.59	-	3,500.00	2,587.3	8
		SHARED SERVICES DIRECTOR/SR. DIRECTOR/CHIEF	202,986.54	76,507.89	16,688.61	8,951.92	3,422.8	
		SAFETY, HEALTH, ECAP & DOT DIRECTOR/SR. DIRECTOR/CHIEF	100,109.33	53,932.34	-	5,531.21	18,615.69	19
		CUSTOMER CARE AND CRE ANALYST/SPECIALIST, SR/EXP/PRN	147,174.80	12,711.16	-	3,569.28	3,673.2	
		GAS OPERATIONS ANALYST/SPECIALIST, SR/EXP/PRN	131,876.72	6,555.22	-	25.00	1,370.9	
		POWER GENERATION SR. MGR/MANAGER/SUPERVISOR	136,753.66	14,296.38	-	36,121.22	1,444.3	5
		GENERATION SR. MGR/MANAGER/SUPERVISOR	182,482.80	18,917.75	-	71,517.05	-	
		STRATEGY & POLICY ASST./TRADER/POLICY ANALYST/SPECIALIST, SR/EXP/PRN	146,802.84	19,023.56	-	1,000.00	3,234.5	8
		ELECTRIC OPERATIONS CREW FOREMAN/LEADER	132,684.61	- 11 766 97	-	138,650.76	44.505.4	0
		ELECTRIC OPERATIONS ANALYST/SPECIALIST, SR/EXP/PRN	129,715.85	11,766.87	-	12,136.49	14,507.1	
		CUSTOMER CARE AND CRE ANALYST/SPECIALIST, SR/EXP/PRN	4,934.38	21 010 22	-	15,713.45	25.0	
		ELECTRIC OPERATIONS SR. MGR/MANAGER/SUPERVISOR	162,378.96	21,919.33	-	16,396.37	2,705.0	12
		OFFICE OF PRESIDENT & CEO & COO ASST./ANALYST/SPECIALIST, SR/EXP/PRN IT SR. MGR/MANAGER/SUPERVISOR	146,244.94 165,435.99	17,006.99 21,275.60	1,123.74	29,000.00	4,323.9	10
		II SK. MGR/MANAGER/SUPERVISOR ELECTRIC OPERATIONS LINEMAN/TROUBLEMAN	165,435.99	21,2/5.60	1,123.74	182,573.93	4,323.9	7
		ELECTRIC OF EXATIONS LINEWAY/TROUBLEWAY	143,323.03	-	-	182,373.93	-	
		CUSTOMER CARE AND CRE SR. PROGRAM/PROJECT MGR/MGR/SUPERVISOR	158,875.04	20,587.96	537.30	9,838.77	16,565.3	:1

ST NAME INITIALS	OCCUPATION	BASE COMPENSATION PAYMENTS (1)	INCENTIVE PAYMENTS (2)	LONG TERM INCENTIVE PROGRAM PAYMENTS (3)	OTHER PAYMENTS (4)	EXPENSE REIMBURSEMENTS (5)	NOTES
FINANCE AND	RISK ASSISTANT/ANALYST/SPECIALIST, SR/EXP/PRN	157,348.54	20,392.31	-	1,050.00	278.06	5
ELECTRIC OPER	RATIONS SR. MGR/MANAGER/SUPERVISOR	146,390.52	15,364.27	-	88,846.98	-	
ELECTRIC OPER	RATIONS SR. MGR/MANAGER/SUPERVISOR	144,712.28	15,006.12	-	134,545.60	4,056.78	3
	OPERATIONS SPECIALIST/SR/EXP/PRN	129,345.12		-	11,206.46	700.87	
IT ASSISTANT/A	NALYST/SPECIALIST/SR/EXP/PRN	152,374.93	20,967.09	-	7,284.74	1,538.11	1
	ATION OPERATOR/DISPATCHER	127,564.86	-	-	70,642.38	607.84	
GAS/ELECTRIC	OPERATIONS SPECIALIST/SR/EXP/PRN	117,331.20	-	-	25,189.82	104.72	2
	RATIONS LINEMAN/TROUBLEMAN	124,690.41	-	-	30,266.14	-	
	R. MGR/MANAGER/SUPERVISOR	154,511.42	16,019.69	-	93,750.21	-	
	RATIONS JOURNEYMAN/TECHNICIAN/SR/EXP/PRN	131,390.39	-	-	50,921.04	1,780.57	
	RATIONS SR. MGR/MANAGER/SUPERVISOR	136,664.54	14,186.98	-	71,234.94	552.12	
	RATIONS ENGINEER/ASSOC/SR/EXP/PRN	127,382.11	-	-	137,916.28	580.58	
	RATIONS LINEMAN/TROUBLEMAN	127,393.26	-	-	121,550.58	135.72	
	RE AND CRE ANALYST/SPECIALIST, SR/EXP/PRN	124,853.12	10,836.99	-		54.34	1
CUSTOMER CA	RE AND CRE ANALYST/SPECIALIST, SR/EXP/PRN	142,544.70	12,314.51	-	1,778.72	3,189.94	1
	RATIONS ANALYST/SPECIALIST, SR/EXP/PRN	137,450.40	-	-	527.63	161.90)
GAS OPERATIO	NS PROGRAM/PROJECT MGR/SR/EXP/PRN	142,666.00	12,927.73	-	13,555.75	799.02	2
	RE AND CRE ANALYST/SPECIALIST, SR/EXP/PRN	65,054.35	3,611.74	-	-	206.97	7
GAS OPERATIO	NS ENGINEER/ASSOC/SR/EXP/PRN	133,941.23	-	-	25,086.40		
	RATIONS LINEMAN/TROUBLEMAN	102,164.72		-	51,153.01	-	
POWER GENER	ATION TECHNICIAN/SR/EXP/PRN	126,923.65	-	-	78,178.01	4,756.05	5
ELECTRIC OPER	RATIONS ANALYST/SPECIALIST, SR/EXP/PRN	153,024.00	13,206.05	-	74,096.53	1,550.44	1
ELECTRIC OPER	RATIONS OPERATOR/DISPATCHER/OPERATOR/SR/EXP/PRN	134,799.22	-	-	26,987.82	-	
ELECTRIC OPER	RATIONS ESTIMATOR/SR/EXP/PRN	100,637.47	-	-	14,760.83	-	
GENERATION A	NALYST/SPECIALIST, SR/EXP/PRN	128,616.00	11,284.27	-	54,083.98	2,927.30)
ELECTRIC OPER	RATIONS SR. MGR/MANAGER/SUPERVISOR	156,803.20	16,255.58	-	45,235.63	27,158.58	3
ELECTRIC OPER	RATIONS LINEMAN/TROUBLEMAN	103,772.89	-	-	143,511.78	-	
GAS OPERATIO	NS ANALYST/SPECIALIST, SR/EXP/PRN	144,728.30	12,508.16	-	700.00	187.92	2
ELECTRIC OPER	RATIONS ANALYST/SPECIALIST, SR/EXP/PRN	129,082.14	11,150.00	-	25,264.18	-	
ELECTRIC OPER	RATIONS SR. MGR/MANAGER/SUPERVISOR	161,192.28	19,630.69	-	19,356.67	25,120.28	3
ELECTRIC OPER	RATIONS ANALYST/SPECIALIST, SR/EXP/PRN	131,049.44	-	-	41,817.55	61.31	l
GENERATION A	NALYST/SPECIALIST, SR/EXP/PRN	158,543.00	13,664.18	-	48,899.45	7,202.20)
IT SR. MGR/MA	NAGER/SUPERVISOR	167,904.16	21,653.01	-		2,204.27	7
ELECTRIC OPER	RATIONS LINEMAN/TROUBLEMAN	105,323.51	-	-	73,019.44	-	
ELECTRIC OPER	RATIONS ANALYST/SPECIALIST, SR/EXP/PRN	103,211.40	8,659.27	-	3,500.00	498.52	2
GENERATION A	NALYST/SPECIALIST, SR/EXP/PRN	186,492.00	24,206.07	_	7,944.00	1,465.60)
GENERATION S	R. MGR/MANAGER/SUPERVISOR	166,304.86	21,533.83	-	7,000.00	16,104.98	3
ELECTRIC OPER	RATIONS ANALYST/SPECIALIST, SR/EXP/PRN	148,591.72	-	-	110,374.68	6,315.08	3
SHARED SERVI	CES LAND AGENT/CONSULTANT/SENIOR/EXPERT/PRINCIPAL	121,711.18	-	-	4,758.40	3,162.42	2
GENERATION P	ROCEDUE WRITER/PLANNER/SR/EXP/PRN	144,783.10	-	-	42,863.52	-	
ELECTRIC OPEI	RATIONS ANALYST/SPECIALIST, SR/EXP/PRN	135,693.36	11,721.07	-	3,900.00	506.00)
	RATIONS SR. MGR/MANAGER/SUPERVISOR	123,891.67	12,872.39	-		3,754.37	
	RATIONS LINEMAN/TROUBLEMAN	117,214.76	-	_	151,232.96	396.14	
	RATIONS LINEMAN/TROUBLEMAN	133,673.59		_	112,126.12	-	
	RE AND CRE ANALYST/SPECIALIST, SR/EXP/PRN	78,292.10	9,643.42	_	11,722.13	1,507.17	,
	NS PROGRAM/PROJECT MGR/SR/EXP/PRN	134,250.00	12,165.14	_	7,327.29	2,080.40	
	R. MGR/MANAGER/SUPERVISOR	162,577.66	16,847.55	_	20,401.55	2,832.17	
	RE AND CRE ANALYST/SPECIALIST, SR/EXP/PRN	74,363.72	5,029.49	_	7,000.00	1,500.98	
	NALYST/SPECIALIST/SR/EXP/PRN	159,497.60	13,927.01	_	1,500.00	-	
	NS ANALYST/SPECIALIST, SR/EXP/PRN	126,770.84	10,940.38	_	5,926.82	10,270.90)
	RATIONS ANALYST/SPECIALIST, SR/EXP/PRN	124,874.28	-	_	14,256.90	352.42	
	NS SR. MGR/MANAGER/SUPERVISOR	125,136.64	12,965.93	_	67,145.98	10,358.21	
	RATIONS INSPECTOR/OPERATOR	126,609.68	12,703.73	-	155,238.00	481.40	
	DLICY DIRECTOR/SR. DIRECTOR/CHIEF	225.611.54	79.642.62	22,354.18	22.163.05	22,551.13	
	RATIONS COORDINATOR/SR/EXP/PRN	58,053.94	79,042.02	22,334.10	87,680.90		-
	RATIONS ANALYST/SPECIALIST, SR/EXP/PRN	127,197.16	=	-	35,637.20	5,392.78	
	NALYST/SPECIALIST, SR/EAP/PRN	181,758.58	26,067.74	6,021.90	1,000.00	5,392.76	,
	NS SR. MGR/MANAGER/SUPERVISOR	131,358.54	13,527.52	6,021.90	47,499.94	1,708.47	,
	RE AND CRE SR. MGR/MGR/SUPV/DIR/SR. DIR/CHIEF	167,510.96	78,330.39	17,534.81	338,481.40	20,347.71	
	R. MGR/MANAGER/SUPERVISOR	197,197.98	20,382.40	17,334.61	83,541.19	20,347.71	
	R. MGR/MANAGER/SUPER VISOR RATIONS ESTIMATOR/SR/EXP/PRN	197,197.98	20,362.40	-	83,541.19 15,390.42	463.20	,
	RATIONS ESTIMATOR/SR/EXP/PRN RATIONS SR. MGR/MANAGER/SUPERVISOR	122,379.59 140,241.20	14,530.98	-	15,390.42 17,254.01	47,867.28	,
	NS ANALYST/SPECIALIST, SR/EXP/PRN	78,821.66	10,798.95	-	2,174.25	2,092.66	
GAS OPERATIO	NO AMAL IOT/OFECIALIOT, SK/EXP/PKIN	/8,821.66	10,798.95	-	2,1 /4.25	2,092.66)

AME	INITIALS	OCCUPATION	BASE COMPENSATION PAYMENTS (1)	INCENTIVE PAYMENTS (2)	LONG TERM INCENTIVE PROGRAM PAYMENTS (3)	OTHER PAYMENTS (4)	EXPENSE REIMBURSEMENTS (5)	NOTES
		POWER GENERATION OPERATOR/DISPATCHER	113,179.17		-	49,785.61	242.44	
		CUSTOMER CARE AND CRE ANALYST/SPECIALIST, SR/EXP/PRN	166,363.40	14,372.23	-	-	4,890.07	
		ELECTRIC OPERATIONS SR. MGR/MANAGER/SUPERVISOR	133,467.53	15,604.76	-	62,353.63	801.47	
		GAS OPERATIONS ANALYST/SPECIALIST, SR/EXP/PRN	153,999.64	13,305.53	-	-	369.22	
		SHARED SERVICES LAND AGENT/CONSULTANT/SENIOR/EXPERT/PRINCIPAL	131,412.00	11,371.26	-	2,920.40	4,854.02	
		ELECTRIC OPERATIONS ANALYST/SPECIALIST, SR/EXP/PRN	147,538.32	13,584.58	-	-	5,651.24	
		GAS OPERATIONS ENGINEER/ASSOC/SR/EXP/PRN	133,570.94	-	-	15,085.73	1,482.82	
		ELECTRIC OPERATIONS LINEMAN/TROUBLEMAN	115,705.59		-	163,614.14		
		GAS OPERATIONS CREW FOREMAN/LEADER	130,971.04		-	39,335.43	4.79	
		POWER GENERATION SR. MGR/MANAGER/SUPER VISOR	173,932.30	22,543.94	-	-	11,788.77	
		IT ENGINEER/SR/EXP/PRN	123,405.27	10,732.68	-	788.12	1,238.30	
		IT ASSISTANT/ANALYST/SPECIALIST/SR/EXP/PRN	151,967.70	13,132.07	-	-	2,983.39	
		ELECTRIC OPERATIONS ANALYST/SPECIALIST, SR/EXP/PRN	135,215.88	11,679.83	-	31,917.65	3,394.91	
		POWER GENERATION SR. MGR/MANAGER/SUPERVISOR	129,827.16	13,455.46	-	13,947.54	4,143.34	
		IT ASSISTANT/ANALYST/SPECIALIST/SR/EXP/PRN	124,728.50	10,775.36	-	1.526.70	- 500 72	
		SHARED SERVICES ANALYST/SPECIALIST, SR/EXP/PRN	159,192.00	13,775.08	5 400 02	1,536.78	590.72	
		ELECTRIC OPERATIONS DIRECTOR/SR. DIRECTOR/CHIEF	172,778.65	22,296.49	5,408.82	8,800.00	985.01	
		GAS OPERATIONS ANALYST/SPECIALIST, SR/EXP/PRN CUSTOMER CARE AND CRE SR. PROGRAM/PROJECT MGR/MGR/SUPERVISOR	144,866.46 130,107.00	12,517.09 13,491.62	-	17,622.36	7,900.15	
				15,491.62	-	125 010 02	1,068.81	
		ELECTRIC OPERATIONS LEAD/FOREMAN SHARED SERVICES SPECIALIS/SR/EXP/PRN	137,864.33 11,562.00	•	-	135,818.02 15,360.08	148.63	
		SHARED SERVICES SPECIALIS/SR/EXP/PRN ELECTRIC OPERATIONS COORDINATOR/SR/EXP/PRN	11,562.00	-	-	15,360.08 50,909.13	-	
		ELECTRIC OPERATIONS COORDINATOR/SR/EXP/PRN CUSTOMER CARE AND CRE ANALYST/SPECIALIST, SR/EXP/PRN	130,729.92	12,065.62	-	1,300.00	540.00	
		ELECTRIC OPERATIONS ANALYST/SPECIALIST, SR/EXP/PRN	176,395.55			28,874.91	4,046.59	
		GENERATION PROCEDUE WRITER/PLANNER/SR/EXP/PRN	84,390.25	15,240.06		47,118.96	1,040.52	
		ELECTRIC OPERATIONS LINEMAN/TROUBLEMAN	111,319.25	•	-	146,477.71	1,040.32	
		ELECTRIC OPERATIONS LINEMAN/TROUBLEMAN ELECTRIC OPERATIONS LINEMAN/TROUBLEMAN	121,328.92	-		98,683.10	23.79	
		GAS OPERATIONS SR. MGR/MANAGER/SUPERVISOR	132,686.94	13,776.88		50,535.74	13,433.83	
		ELECTRIC OPERATIONS LINEMAN/TROUBLEMAN	115,177.76	13,770.86	-	197,109.49	1,538.16	
		HUMAN RESOURCES ANALYST/SPECIALIST, SR/EXP/PRN	127,015.34	10,972.92	-	197,109.49	805.04	
		ELECTRIC OPERATIONS ANALYST/SPECIALIST, SR/EXP/PRN	119,926.57	13,668.32		34,246.51	3,731.74	
		ELECTRIC OPERATIONS ANALYST/SPECIALIST, SR/EXP/PRN	124,515.74	10,759.84		117.28	319.11	
		ELECTRIC OPERATIONS SR. MGR/MANAGER/SUPERVISOR	143,367.80	16,246.49		126,886.87	866.91	
		ELECTRIC OPERATIONS DIRECTOR/SR. DIRECTOR/CHIEF	193,364.54	41,390.91	5,408.82	12,170.16	32,711.60	
		FINANCE AND RISK SR. MGR/MANAGER/SUPERVISOR	154,442.84	19,729.70	3,400.02	50.00	32,711.00	
		ELECTRIC OPERATIONS ANALYST/SPECIALIST, SR/EXP/PRN	123,554.83	10.704.53	_	10,556.14	1,069.82	
		STRATEGY & POLICY ASST./TRADER/POLICY ANALYST/SPECIALIST, SR/EXP/PRN	138,613.78	17,799.38	_	9,290.72	1,005.02	
		GAS OPERATIONS SR. MGR/MANAGER/SUPERVISOR	138.045.70	14.311.00	_		536.54	
		IT ASSISTANT/ANALYST/SPECIALIST/SR/EXP/PRN	117,203.21	9,934.91	-		-	
		GENERATION ANALYST/SPECIALIST, SR/EXP/PRN	173,796.00	15,063.37	_	32,779.45	3,565.27	
		ELECTRIC OPERATIONS SR. MGR/MANAGER/SUPERVISOR	180,480.32	23,102.60	9,480.06	1,500.00	364.10	
		IT CREW FOREMAN/LEADER/CREW/FOREMAN	132,944.68		-,	21,019.34	-	
		HUMAN RESOURCES SR. MGR/MANAGER/SUPERVISOR	182,574.16	23,652.78	2,978.73	2,964.00	-	
		ELECTRIC OPERATIONS LINEMAN/TROUBLEMAN	64,180.27	-	-	110,546.02	_	
		IT CREW FOREMAN/LEADER/CREW/FOREMAN	118,580.08	-	-	26,881.17	_	
		POWER GENERATION SR. MGR/MANAGER/SUPERVISOR	178,684.02	25,851.39	-	7,300.00	4,658.91	
		IT ASSISTANT/ANALYST/SPECIALIST/SR/EXP/PRN	151,139.51	13,407.03	-	2,973.24	_	
		FINANCE AND RISK ASSISTANT/ANALYST/SPECIALIST, SR/EXP/PRN	145,505.41	12,357.35	-	8,964.51	948.51	
		ELECTRIC OPERATIONS LINEMAN/TROUBLEMAN	107,642.24	-	-	183,904.84	-	
		CUSTOMER CARE AND CRE ANALYST/SPECIALIST, SR/EXP/PRN	154,819.80	20,062.46	1,107.36	-	802.66	
		ELECTRIC OPERATIONS ANALYST/SPECIALIST, SR/EXP/PRN	112,766.68	9,633.20	-	-	141.96	
		ELECTRIC OPERATIONS SR. MGR/MANAGER/SUPERVISOR	128,688.59	11,940.00	-	662.55	2,402.35	
		IT SR. MGR/MANAGER/SUPERVISOR	185,573.14	24,041.32	6,907.14	14,949.56	2,587.12	
		FINANCE AND RISK SR. MGR/MANAGER/SUPERVISOR	167,382.43	22,226.99	-	5,550.95	2,038.48	
		ELECTRIC OPERATIONS JOURNEYMAN/TECHNICIAN/SR/EXP/PRN	108,715.64	-	-	71,014.81		
		GAS OPERATIONS SR. MGR/MANAGER/SUPERVISOR	126,709.86	13,134.81	-	244.92	562.74	
		FINANCE AND RISK SR. MGR/MANAGER/SUPERVISOR	69,451.36	11,475.67	-	6,259.36	476.38	
		SHARED SERVICES ANALYST/SPECIALIST, SR/EXP/PRN	35,823.01	4,485.62	-	9,666.76		
		GAS/ELECTRIC OPERATIONS SPECIALIST/SR/EXP/PRN	117,044.78	-	-	27,067.19	175.00	
		ELECTRIC OPERATIONS ANALYST/SPECIALIST, SR/EXP/PRN	105,628.15	10,728.51	-	82,067.08	14,328.84	
		ELECTRIC OPERATIONS SR. MGR/MANAGER/SUPERVISOR	160,031.97	20,584.34	-	4,300.00	31,153.25	
		ELECTRIC OPERATIONS ENGINEER/ASSOC/SR/EXP/PRN	112,473.68		-	90,096.14		
		IT ASSISTANT/ANALYST/SPECIALIST/SR/EXP/PRN	157,311.26	20,172.38	-	4,400.00	5,160.34	

NAME INITIALS	OCCUPATION	BASE COMPENSATION PAYMENTS (1)	INCENTIVE PAYMENTS (2)	LONG TERM INCENTIVE PROGRAM PAYMENTS (3)	OTHER PAYMENTS (4)	EXPENSE REIMBURSEMENTS (5)	NOTES
ELECTR	IC OPERATIONS SR. MGR/MANAGER/SUPERVISOR	147,999.96	15,367.95	-	40,702.30	1,568.97	
ELECTR	IC OPERATIONS LEAD TECHNICIAN/OPERATOR	134,414.21	-	-	124,971.70	593.19	
	SERVICES ANALYST/SPECIALIST, SR/EXP/PRN	158,685.21	13,716.61	-	3,322.01	5,168.15	
	SERVICES ANALYST/SPECIALIST, SR/EXP/PRN	115,445.22	19,886.93	-	23,132.11	609.40	
	ERATIONS SR. MGR/MANAGER/SUPERVISOR	120,394.36	12,372.22	-	8,367.02	4,496.81	
	ERATIONS ANALYST/SPECIALIST, SR/EXP/PRN	151,921.68	12,984.14	-	1,000.00	319.74	
	IC OPERATIONS ESTIMATOR/SR/EXP/PRN	115,842.18	-	-	60,251.36	25.85	
	AL COUNSEL ANALYST/SPECIALIST, SR/EXP/PRN	144,580.54	18,730.65	-	2,200.00	1,689.37	
	D SERVICES SR. MGR/MANAGER/SUPERVISOR	76,031.50	17,708.82	716.40	8,490.98	10,099.88	
	MER CARE AND CRE SR. PROGRAM/PROJECT MGR/MGR/SUPERVISOR	175,102.88	23,674.04	7,656.30	10,028.08	8,961.95	
	IC OPERATIONS SR. MGR/MANAGER/SUPERVISOR	165,060.96	20,281.76	358.20	36,307.93	2,016.57	
	MER CARE AND CRE SR. PROGRAM/PROJECT MGR/MGR/SUPERVISOR ATION CONTROL TECHNICIAN	146,388.42 27,218.40	19,032.61		848.40 28,729.84	7,365.42	
	IC OPERATIONS LINEMAN/TROUBLEMAN	120,665.70			83,992.13	306.82	
	& COMPLIANCE SR. MGR/MANAGER/SUPERVISOR	172,115.50	22,292.01	3,274.47	15,333.12	547.93	
	ERATIONS LEAD/INSPECTOR	123,249.24	22,292.01	3,274.47	32,477.74	45.24	
	CHAIN/MATERIALS SR. MGR/MANAGER/SUPERVISOR	167,004.20	21,684.27		4,085.00	2,255.53	
	CHAIN/MATERIALS ANALYST/SPECIALIST, SR/EXP/PRN	115,361.37	11,352.82		7,042.16	155.00	
	MER CARE AND CRE ANALYST/SPECIALIST, SR/EXP/PRN	118,871.88	11,293.45	-	1,500.00	133.00	
	IC OPERATIONS ANALYST/SPECIALIST, SR/EXP/PRN	137,894.34	11,912.77	-	8,564.95		
	IC OPERATIONS ESTIMATOR/SR/EXP/PRN	113,308.53	-	-	30,727.93		
	IC OPERATIONS CREW FOREMAN/LEADER	116,007.98		-	136,575.18	558.61	
	ERATIONS ANALYST/SPECIALIST, SR/EXP/PRN	132,058.30	-	-	82,901.22	477.53	
) SERVICES ANALYST/SPECIALIST, SR/EXP/PRN	67,892.91	11,015.31	-	4,810.49	1,040.00	
	GY & POLICY SR. MGR/MANAGER/SUPERVISOR	145,710.52	20,221.89	-	5,797.76	2,050.15	
GAS OPI	ERATIONS ANALYST/SPECIALIST, SR/EXP/PRN	121,012.40	10,298.66	-	48,615.13	8,303.20	
GENER A	ATION PROCEDUE WRITER/PLANNER/SR/EXP/PRN	138,635.97		-	34,982.82		
ELECTR	IC OPERATIONS ESTIMATOR/SR/EXP/PRN	120,225.52		-	14,129.84	2,657.13	
FINANC	E AND RISK SR. MGR/MANAGER/SUPERVISOR	171,727.95	21,984.90	8,014.50	4,162.46	3,907.00	
POWER	GENERATION ENGINEER/ASSOC/SR/EXP/PRN	118,788.58	9,224.70	-	909.36	149.85	
	ECTRIC OPERATIONS SPECIALIST/SR/EXP/PRN	124,457.12	-	-	28,186.72	3,142.42	
	IC OPERATIONS SR. MGR/MANAGER/SUPERVISOR	155,281.70	16,243.02	-	126,829.93	8,073.78	
	AL COUNSEL ANALYST/SPECIALIST, SR/EXP/PRN	176,412.54	22,863.59	2,558.07	1,860.00	128.39	
	IC OPERATIONS CREW FOREMAN/LEADER	130,492.83		-	60,229.18	2,731.72	
	ATION ANALYST/SPECIALIST, SR/EXP/PRN	170,565.20	14,777.04	-	49,508.05	241.00	
	IC OPERATIONS LINEMAN/TROUBLEMAN	109,129.13	-	-	106,579.00	2,591.35	
	RESOURCES ANALYST/SPECIALIST, SR/EXP/PRN	173,039.19	22,576.29	-	4,028.00	1,024.02	
	IC OPERATIONS LINEMAN/TROUBLEMAN	123,130.19	-	-	121,051.64	835.45	
	ATION ENGINEER/SR/EXP/PRN	56,397.30	- 00.541.25	-	8,242.20	-	
	IC OPERATIONS DIRECTOR/SR. DIRECTOR/CHIEF	223,381.36	80,541.27	23,311.63	12,037.99	8,514.47	
	IC OPERATIONS CREW FOREMAN/LEADER	131,598.19		-	58,001.50		
	IC OPERATIONS ANALYST/SPECIALIST, SR/EXP/PRN	1,318.80	9.100.53	- - 720.04	188.40	•	
	MER CARE AND CRE SR. PROGRAM/PROJECT MGR/MGR/SUPERVISOR IC OPERATIONS LINEMAN/TROUBLEMAN	51,004.30 126,429.69	8,198.63	6,728.04	1,477.03 69,589.21	-	
	IC OPERATIONS LINEMAN/TROUBLEMAN STANT/ANALYST/SPECIALIST/SR/EXP/PRN	158,527.50	13,691.66	-	69,589.21 888.60	-	
	IC OPERATIONS CREW FOREMAN/LEADER	132,656.88	13,071.00	-	13,224.37	106.46	
	IC OPERATIONS CREW POREMAN/LEADER IC OPERATIONS ESTIMATOR/SR/EXP/PRN	19,412.30	•	-	13,224.37	100.40	
	IC OPERATIONS ESTIMATOR/SR/EAP/PRN IC OPERATIONS CREW FOREMAN/LEADER	132,495.41		-	55,832.87		
	IC OPERATIONS LINEMAN/TROUBLEMAN	122,516.99		-	98,280.56		
	IC OPERATIONS ENGINEER/SR/EXP/PRN	67,531.30		-	1,289.88		
	IC OPERATIONS SR. MGR/MANAGER/SUPERVISOR	148,407.00	16,129.35	-	5,194.25	31,205.53	
	IC OPERATIONS LINEMAN/TROUBLEMAN	103,668.71		-	168,918.44	1,085.70	
	IC OPERATIONS LINEMAN/TROUBLEMAN	22,517.92	-	-	74,703.63	-	
	GENERATION SR. MGR/MANAGER/SUPERVISOR	210,305.36	27,859.45	10,196.46	3,337.07	6,696.09	
	IC OPERATIONS OPERATOR/DISPATCHER/OPERATOR/SR/EXP/PRN	129,536.44	-	-	59,626.75	5,776.75	
ELECTR	IC OPERATIONS ANALYST/SPECIALIST, SR/EXP/PRN	145,632.66	12,581.29	-	-	-	
GAS OPI	ERATIONS ANALYST/SPECIALIST, SR/EXP/PRN	99,393.37	13,035.79	-	20,597.95	3,304.34	
ELECTR	IC OPERATIONS SR. MGR/MANAGER/SUPERVISOR	140,004.00	14,537.67	-	111,871.03		
ELECTR	IC OPERATIONS ESTIMATOR/SR/EXP/PRN	120,169.38		-	93,196.40	302.68	
	IC OPERATIONS ANALYST/SPECIALIST, SR/EXP/PRN	184,035.70	23,848.49	-	7,500.00	3,373.91	
	ERATIONS ESTIMATOR/SR/EXP/PRN	117,848.16		-	158.40	127.02	
	IC OPERATIONS LINEMAN/TROUBLEMAN	103,050.18		-	125,327.39	-	
GAS OP	ERATIONS SR. MGR/MANAGER/SUPERVISOR	150,658.57	13,715.39	-	2,000.00	5,358.01	

ME	INITIALS	OCCUPATION	BASE COMPENSATION PAYMENTS (1)	INCENTIVE PAYMENTS (2)	LONG TERM INCENTIVE PROGRAM PAYMENTS (3)	OTHER PAYMENTS (4)	EXPENSE REIMBURSEMENTS (5)	NOTES
		ELECTRIC OPERATIONS COORDINATOR/SR/EXP/PRN	129,574.40	-	-	56,623.38	-	
		ELECTRIC OPERATIONS CREW FOREMAN/LEADER	129,558.51		-	36,882.28	1,213.93	
		IT ASSISTANT/ANALYST/SPECIALIST/SR/EXP/PRN	160,776.00	13,912.15	-	20,476.69	1,070.23	
		GAS OPERATIONS ANALYST/SPECIALIST, SR/EXP/PRN	151,232.67	12,981.52	-	1,500.00	470.38	
		IT PROGRAM/PROJECT MGR/SR/EXP/PRN	130,361.20	11,261.98	-	3,382.93	1,111.52	
		ELECTRIC OPERATIONS ANALYST/SPECIALIST, SR/EXP/PRN	137,665.98	11,891.46	-	100.00	101.09	
		IT DIRECTOR/SR. DIRECTOR/CHIEF	204,133.40	77,176.39	16,080.31	12,295.64	1,525.09	
		ELECTRIC OPERATIONS ANALYST/SPECIALIST, SR/EXP/PRN	116,691.86	6,016.23	-	5,417.11	621.85	
		ELECTRIC OPERATIONS SR. MGR/MANAGER/SUPERVISOR	135,194.00	17,439.49	-		1,974.81	
		ELECTRIC OPERATIONS ENGINEER/ASSOC/SR/EXP/PRN	126,208.68	-	-	17,632.41	95.58	
		ELECTRIC OPERATIONS CREW FOREMAN/LEADER	138,339.87	-	-	77,545.87	2,048.50	
		HUMAN RESOURCES ANALYST/SPECIALIST, SR/EXP/PRN	126,618.64	10,940.11	-	2,918.50	-	
		IT SR. MGR/MANAGER/SUPERVISOR	159,563.14	16,773.73	2247.40	14,133.46	360.00	
		GAS OPERATIONS SR. MGR/MANAGER/SUPERVISOR IT ASSISTANT/ANALYST/SPECIALIST/SR/EXP/PRN	193,133.20 136,103.31	25,047.45 11,598.17	2,247.48	32,710.02	2,998.88 395.00	
		SHARED SERVICES ANALYST/SPECIALIST, SR/EXP/PRN	169,788.00	22,007.98		2,749.46	3,693.23	
		ELECTRIC OPERATIONS SR. MGR/MANAGER/SUPERVISOR	144,425.44	22,100.57	8,387.55	51,082.06	2,407.80	
		GENERATION LEAD/FOREMAN	136,826.87	22,100.57	6,367.33	91,803.55	2,407.80	
		STRATEGY & POLICY DIR/SUPPLY CHAIN/MATERIALS DIR/SR. DIR/CHIEF	203,577.36	78,033.27	11,984.57	7,538.73	3,261.36	
		ELECTRIC OPERATIONS ANALYST/SPECIALIST, SR/EXP/PRN	33,578.95	76,033.27	11,704.37	7,550.75	357.50	
		ELECTRIC OPERATIONS AIVALTST/SFECIALIST, SIVEAT/FRIV	223,663.96	79,373.43	25,281.43	4,233.40	1,820.67	
		ELECTRIC OPERATIONS CREW FOREMAN/LEADER	129,231.56	-		115,208.78	1,381.83	
		GENERATION ANALYST/SPECIALIST, SR/EXP/PRN	131,062.75	11,273.42	_	45,114.06	4,854.71	
		IT ENGINEER/SR/EXP/PRN	142,440.00	12,325.51	_	479.36	2,865.51	
		ELECTRIC OPERATIONS SR. MGR/MANAGER/SUPERVISOR	15,399.00	-	-	18,287.87	3,695.27	
		GAS OPERATIONS SR. MGR/MANAGER/SUPERVISOR	135,174.34	4,932.28	-	43,073.86	254.60	
		GAS OPERATIONS SR. MGR/MANAGER/SUPERVISOR	121,695.00	12,498.40	-	6,250.00	13,972.62	
		ELECTRIC OPERATIONS LINEMAN/TROUBLEMAN	125,490.66	-	-	113,778.27	187.34	
		STRATEGY & POLICY ASST./TRADER/POLICY ANALYST/SPECIALIST, SR/EXP/PRN	141,255.04	18,304.66	-	16,351.18	4,748.33	
		ELECTRIC OPERATIONS SR. MGR/MANAGER/SUPERVISOR	166,446.80	17,241.77	-	7,795.60	-	
		ELECTRIC OPERATIONS ENGINEER/ASSOC/SR/EXP/PRN	121,251.36	-	-	10,223.98	175.15	
		ELECTRIC OPERATIONS OPERATOR/DISPATCHER/OPERATOR/SR/EXP/PRN	83,391.12	-	-	366,745.42	436.30	
		CUSTOMER CARE AND CRE SR. PROGRAM/PROJECT MGR/MGR/SUPERVISOR	132,150.03	12,992.77	-	8,925.00	880.15	
		ELECTRIC OPERATIONS SR. MGR/MANAGER/SUPERVISOR	136,983.50	14,197.15	-	1,400.00	14,819.79	
		IT ASSISTANT/ANALYST/SPECIALIST/SR/EXP/PRN	67,212.40	11,788.74	-	14,653.84	-	
		ELECTRIC OPERATIONS SR. MGR/MGR./SUPV.	64,361.40	-	-	-	-	
		ELECTRIC OPERATIONS LINEMAN/TROUBLEMAN	119,457.30	•	-	188,512.24	-	
		ELECTRIC OPERATIONS SR. MGR/MANAGER/SUPERVISOR	171,879.50	22,870.21	-	6,781.24	10,836.62	
		GENERATION PROTECT TECHNICIAN	88,971.90		-	29,349.78	-	
		GAS/ELECTRIC OPERATIONS ADMINISTRATOR/SPECIALIST/SR/EXP/PRN	146,842.64	19,028.73	-	4,150.00		
		SHARED SERVICES ANALYST/SPECIALIST, SR/EXP/PRN	139,428.00	12,064.89	-	6,281.40	8,099.02	
		ELECTRIC OPERATIONS ANALYST/SPECIALIST, SR/EXP/PRN	160,261.16	14,566.60	-	15,975.11	2,112.71	
		SHARED SERVICES LAND AGENT/CONSULTANT/SENIOR/EXPERT/PRINCIPAL SHARED SERVICES LAND AGENT/CONSULTANT/SENIOR/EXPERT/PRINCIPAL	55,154.56	•	-	12,449.60	243.60	
		SHARED SERVICES LAND AGENT/CONSULTANT/SENIOR/EXPERT/PRINCIPAL SHARED SERVICES SPECIALIS/SR/EXP/PRN	113,504.00 138,290.00	11,953.31	-	6,402.00 7,981.64	744.01 19,842.92	
		SHARED SERVICES SPECIALIS/SR/EXP/PRN ELECTRIC OPERATIONS ANALYST/SPECIALIST, SR/EXP/PRN	158,290.00	14,516.61	-	40,631.03	5,853.71	
		GAS OPERATIONS ANALYST/SPECIALIST, SR/EXP/PRN	144,309.82	14,516.61	-	40,031.03	3,033./1	
		GAS OPERATIONS ANALYST/SPECIALIST, SK/EAP/PRN CUSTOMER CARE AND CRE ANALYST/SPECIALIST, SR/EXP/PRN	72,022.28	7,217.20	-	5,388.70	349.56	
		ELECTRIC OPERATIONS ESTIMATOR/SR/EXP/PRN	122,879.46	7,217.20		52,624.40	349.30	
		GENERATION INSTRUCTOR/SR/EXP/PRN	144,961.04	12,524.59	-	8,703.73		
		GENERATION INSTRUCTOR/TRAINER/TECHNICIAN/SR/EXP/PRN	123,546.34	12,32437	-	98,986.38	672.18	
		ELECTRIC OPERATIONS OPERATOR/DISPATCHER/OPERATOR/SR/EXP/PRN	109,938.20		-	142,576.06	-	
		ELECTRIC OPERATIONS COORDINATOR/SR/EXP/PRN	130,026.56		-	61,810.21	125.25	
		POWER GENERATION SR. MGR/MANAGER/SUPER VISOR	133,817.14	13,872.63	-	17,076.20	640.93	
		GENERATION SR. MGR/MANAGER/SUPERVISOR	175,613.16	18,186.62	-	15,798.60	-	
		CUSTOMER CARE AND CRE ANALYST/SPECIALIST, SR/EXP/PRN	143,568.52	15,798.96	-	4,225.53	2,233.70	
		SUPPLY CHAIN/MATERIALS ANALYST/SPECIALIST, SR/EXP/PRN	161,409.62	13,947.18	-	-	38,395.34	
		ETHICS & COMPLIANCE ASSISTANT/ANALYST/SPECIALIST, SR/EXP/PRN	118,653.05	11,282.63	-	-	497.93	
		GAS OPERATIONS ANALYST/SPECIALIST, SR/EXP/PRN	149,328.30	13,109.10	-	30,713.04	75.00	
		SAFETY, HEALTH, ECAP & DOT ASSISTANT/ANALYST/SPECIALIST, SR/EXP/PRN	141,754.94	12,874.24	-	27,174.85	-	
		GAS OPERATIONS SR. MGR/MANAGER/SUPERVISOR	135,000.00	14,018.06	-	8,464.20	5,489.27	
		ELECTRIC OPERATIONS LINEMAN/TROUBLEMAN	120,258.34		-	86,324.16		
		ELECTRIC OPERATIONS SR. MGR/MANAGER/SUPERVISOR	144,668.96	14,995.66	-	64,729.99	-	

NAME I	INITIALS	OCCUPATION	BASE COMPENSATION PAYMENTS (1)	INCENTIVE PAYMENTS (2)	LONG TERM INCENTIVE PROGRAM PAYMENTS (3)	OTHER PAYMENTS (4)	EXPENSE REIMBURSEMENTS (5)	NOTES
		CUSTOMER CARE ADMINISTRATOR/SPECIALIST/SR/EXP/PRN	121,533.79	10,267.97	-	-	669.96	6
		ELECTRIC OPERATIONS ENGINEER/ASSOC/SR/EXP/PRN	136,052.99	-	-	41,155.90	1,439.25	5
		STRATEGY & POLICY ASST./TRADER/POLICY ANALYST/SPECIALIST, SR/EXP/PRN	138,651.84	11,976.63	-	1,283.88	603.51	1
		T ASSISTANT/ANALYST/SPECIALIST/SR/EXP/PRN	151,116.00	13,067.27	-	582.40	377.04	
		GENERATION ANALYST/SPECIALIST, SR/EXP/PRN	154,794.00	13,371.17	-	1,000.00	748.47	7
		GAS OPERATIONS SR. MGR/MANAGER/SUPERVISOR	156,060.00	22,138.04	-	15,955.34	219.25	
		ELECTRIC OPERATIONS ANALYST/SPECIALIST, SR/EXP/PRN	135,109.80	11,657.07	-	2,200.00	1,825.39	•
		CUSTOMER CARE AND CRE SR. PROGRAM/PROJECT MGR/MGR/SUPERVISOR	180,336.30	23,369.03	7,314.48	6,446.96	6,203.82	
		GAS OPERATIONS/FINANCE AND RISK ENGINEER/SR/EXP/PRN	134,798.00	11,829.11	-	3,565.11	3,608.32	
		GAS OPERATIONS ANALYST/SPECIALIST, SR/EXP/PRN	175,570.00	15,165.58	-	18,229.12	74.30	
		POWER GENERATION ANALYST/SPECIALIST, SR/EXP/PRN	94,295.99	12,096.04	-	30,642.35	5,769.98	
		SHARED SERVICES ANALYST/SPECIALIST, SR/EXP/PRN	145,260.00	12,432.82	-	1,553.18	1,507.44	4
		GENERATION ANALYST/SPECIALIST, SR/EXP/PRN	160,776.00	13,928.42	-	16,359.95	-	
		GAS OPERATIONS SR. MGR/MANAGER/SUPERVISOR	178,080.00	23,114.23	6,671.25	8,780.50	1,123.24	
		GAS OPERATIONS ESTIMATOR/SR/EXP/PRN	119,149.04		-	30,019.42	3,236.67	
		CUSTOMER CARE AND CRE SR. MGR./MGR/SUPV/DIR/SR. DIR/CHIEF	203,055.14	76,502.74	11,819.84	1,000.00	1,808.05	5
		ELECTRIC OPERATIONS CREW FOREMAN/LEADER	135,603.64		-	72,904.93	-	
		ELECTRIC OPERATIONS ANALYST/SPECIALIST, SR/EXP/PRN	140,917.64	-	-	21,095.49	-	
		SUPPLY CHAIN/MATERIALS INSPECTOR/SR/EXP/PRN	121,355.67	-	-	1,073.87	278.42	2
		STRATEGY & POLICY ASST/TRADER/POLICY ANALYST/SPECIALIST, SR/EXP/PRN	119,817.28	10,208.85	-	50.00		
		SHARED SERVICES ANALYST/SPECIALIST, SR/EXP/PRN	119,679.48	12,344.20	-	2,759.33	1,516.43	3
		GENERATION INSTRUCTOR/TRAINER/TECHNICIAN/SR/EXP/PRN	119,385.09		-	133,925.05	-	
		GENERATION OPERATOR/PLANNER/SR	98,257.36		-	119,442.19	8.71	1
		SHARED SERVICES LAND AGENT/CONSULTANT/SENIOR/EXPERT/PRINCIPAL	105,864.70	-	-	4,342.20	994.81	1
		ELECTRIC OPERATIONS ANALYST/SPECIALIST, SR/EXP/PRN	132,690.06		-	763.59	2,580.31	1
		ELECTRIC OPERATIONS ENGINEER/ASSOC/SR/EXP/PRN	128,424.66		-	69,268.68	-	
		CUSTOMER CARE AND CRE ANALYST/SPECIALIST, SR/EXP/PRN	120,670.42	10,168.41	-	1,407.84	562.25	5
		GAS/ELECTRIC OPERATIONS SPECIALIST/SR/EXP/PRN	129,281.44		-	24,594.35	1,174.85	5
		ELECTRIC OPERATIONS ENGINEER/ASSOC/SR/EXP/PRN	127,253.26		-	59,798.59	-	
		ELECTRIC OPERATIONS ANALYST/SPECIALIST, SR/EXP/PRN	124,192.27		-	120,188.30	4,016.38	8
		STRATEGY & POLICY ASST./TRADER/POLICY ANALYST/SPECIALIST, SR/EXP/PRN	6,363.82		-		-	
		T CREW FOREMAN/LEADER/CREW/FOREMAN	131,495.86		-	60,377.17	-	
		ELECTRIC OPERATIONS SR. MGR/MANAGER/SUPERVISOR	159,052.46	16,605.85	-	62,058.30	439.90	ð.
		ELECTRIC OPERATIONS ESTIMATOR/SR/EXP/PRN	122,344.44		-	63,328.97	-	
		GAS OPERATIONS ANALYST/SPECIALIST, SR/EXP/PRN	143,882.54	12,435.74	-	1,000.00	96.86	5
		GENERATION OPERATOR/PLANNER/SR	116,404.62		-	48,461.08	-	
		ELECTRIC OPERATIONS DIRECTOR/SR. DIRECTOR/CHIEF	213,941.94	44,509.47	8,208.45	8,000.00	20,371.25	5
		GAS OPERATIONS ESTIMATOR/SR/EXP/PRN	118,179.46	-	-	32,176.98	5,478.40	ð.
		T ASSISTANT/ANALYST/SPECIALIST/SR/EXP/PRN	160,155.60	18,383.46	-		1,987.12	2
		ELECTRIC OPERATIONS LINEMAN/TROUBLEMAN	130,035.65		-	80,519.81	-	
		GAS OPERATIONS ANALYST/SPECIALIST, SR/EXP/PRN	123,467.09	10,469.42	-	12,564.13	8,637.32	2
		GENERATION SR. MGR/MANAGER/SUPERVISOR	172,946.34	17,929.13	-	31,724.62		
		ELECTRIC OPERATIONS ENGINEER/SR/EXP/PRN	128,812.72	11,169.15	-	5,292.23	2,214.93	3
		ELECTRIC OPERATIONS ANALYST/SPECIALIST, SR/EXP/PRN	146,262.94	18,935.93	-	750.00	609.10	
		CUSTOMER CARE AND CRE SR. PROGRAM/PROJECT MGR/MGR/SUPERVISOR	125,153.46	12,974.49	-	13,169.60	1,677.88	8
		ELECTRIC OPERATIONS ANALYST/SPECIALIST, SR/EXP/PRN	153,403.80	13,256.17	-	2,500.00	225.20	ð
		GAS OPERATIONS ENGINEER/ASSOC/SR/EXP/PRN	131,502.54	-	_	105,061.79	25.00	0
		STRATEGY & POLICY SR. MGR/MANAGER/SUPERVISOR	152,269.54	19,737.23	1,123.74	1,208.88	87.03	3
		GAS OPERATIONS ANALYST/SPECIALIST, SR/EXP/PRN	154,528.02	13,323.27	_	10,556.00	-	
		ELECTRIC OPERATIONS ENGINEER/SR/EXP/PRN	132,692.30	11,466.40	-	-	-	
		ELECTRIC OPERATIONS ANALYST/SPECIALIST, SR/EXP/PRN	156,551.30	20,286.83	-		3,229.84	4
		CUSTOMER CARE AND CRE SR. MGR./MGR/SUPV/DIR/SR. DIR/CHIEF	218,805.36	78,934.69	17,214.01	1,684.98	4,961.29	9
		SUPPLY CHAIN/MATERIALS ANALYST/SPECIALIST, SR/EXP/PRN	157,792.00	13,633.54	_	250.00	46,409.06	6
				· ·	-	99,999.14		
		ELECTRIC OPERATIONS LINEMAN/TROUBLEMAN	112,018.05					
		ELECTRIC OPERATIONS LINEMAN/TROUBLEMAN CUSTOMER CARE AND CRE SR. PROGRAM/PROJECT MGR/MGR/SUPER VISOR	112,018.05 141,457.86	14,642.00	-	800.00	4,532.71	1
				14,642.00 7,766.47		800.00 51,624.62	4,532.71 1,920.20	
		CUSTOMER CARE AND CRE SR. PROGRAM/PROJECT MGR/MGR/SUPERVISOR	141,457.86		- - -			0
		CUSTOMER CARE AND CRE SR. PROGRAM/PROJECT MGR/MGR/SUPERVISOR ELECTRIC OPERATIONS OPERATOR/DISPATCHER/OPERATOR/SR/EXP/PRN	141,457.86 98,611.65	7,766.47	- - -	51,624.62	1,920.20	0
		CUSTOMER CARE AND CRE SR. PROGRAM/PROJECT MGR/MGR/SUPERVISOR ELECTRIC OPERATIONS OPERATOR/DISPATCHER/OPERATOR/SR/EXP/PRN GAS OPERATIONS ANALYST/SPECIALIST, SR/EXP/PRN FINANCE AND RISK ASSISTANT/ANALYST/SPECIALIST, SR/EXP/PRN	141,457.86 98,611.65 156,765.34 24,892.86	7,766.47 13,543.04	- - -	51,624.62 8,823.60	1,920.20 4,845.58	0
		CUSTOMER CARE AND CRE SR. PROGRAM/PROJECT MGR/MGR/SUPERVISOR ELECTRIC OPERATIONS OPERATOR/DISPATCHER/OPERATOR/SR/EXP/PRN GAS OPERATIONS ANALYST/SPECIALIST, SR/EXP/PRN FINANCE AND RISK ASSISTANT/ANALYST/SPECIALIST, SR/EXP/PRN ELECTRIC OPERATIONS ANALYST/SPECIALIST, SR/EXP/PRN	141,457.86 98,611.65 156,765.34 24,892.86 123,495.19	7,766.47 13,543.04 - -	:	51,624.62 8,823.60 - 60,642.62	1,920.20 4,845.58 - 486.98	0 8 8
		CUSTOMER CARE AND CRE SR. PROGRAM/PROJECT MGR/MGR/SUPERVISOR ELECTRIC OPERATIONS OPERATOR/DISPATCHER/OPERATOR/SR/EXP/PRN GAS OPERATIONS ANALYST/SPECIALIST, SR/EXP/PRN FINANCE AND RISK ASSISTANT/ANALYST/SPECIALIST, SR/EXP/PRN ELECTRIC OPERATIONS ANALYST/SPECIALIST, SR/EXP/PRN STRATEGY & POLICY ASST/TRADER/POLICY ANALYST/SPECIALIST, SR/EXP/PRN	141,457.86 98,611.65 156,765.34 24,892.86 123,495.19 177,339.96	7,766.47 13,543.04		51,624.62 8,823.60 - 60,642.62 5,321.80	1,920.20 4,845.58 - 486.98 90.00	0 8 8 0
		CUSTOMER CARE AND CRE SR. PROGRAM/PROJECT MGR/MGR/SUPERVISOR ELECTRIC OPERATIONS OPERATOR/DISPATCHER/OPERATOR/SR/EXP/PRN GAS OPERATIONS ANALYST/SPECIALIST, SR/EXP/PRN FINANCE AND RISK ASSISTANT/ANALYST/SPECIALIST, SR/EXP/PRN ELECTRIC OPERATIONS ANALYST/SPECIALIST, SR/EXP/PRN	141,457.86 98,611.65 156,765.34 24,892.86 123,495.19	7,766.47 13,543.04 - -		51,624.62 8,823.60 - 60,642.62	1,920.20 4,845.58 - 486.98	0 8 8 0 3

T NAME	INITIALS	OCCUPATION	BASE COMPENSATION PAYMENTS (1)	INCENTIVE PAYMENTS (2)	LONG TERM INCENTIVE PROGRAM PAYMENTS (3)	OTHER PAYMENTS (4)	EXPENSE REIMBURSEMENTS (5)	NOTES
		CUSTOMER CARE AND CRE SR. PROGRAM/PROJECT MGR/MGR/SUPERVISOR	139,475.46	17,348.12	2,883.51	6,850.00	6,108.54	
		ELECTRIC OPERATIONS ANALYST/SPECIALIST, SR/EXP/PRN	154,497.08	13,668.78	-	2,460.82	4,197.69	
		SHARED SERVICES LAND AGENT/CONSULTANT/SENIOR/EXPERT/PRINCIPAL	125,986.18		-	1,990.50	6,875.63	
		FINANCE AND RISK ASSISTANT/ANALYST/SPECIALIST, SR/EXP/PRN	167,920.66	22,050.61	1,498.32	5,794.94	10,144.30	
		GAS OPERATIONS SR. MGR/MANAGER/SUPERVISOR	133,722.70	13,862.84	-	21,228.95	250.64	
		GENERATION SR. MGR/MANAGER/SUPERVISOR	161,809.96	16,748.60	-	87,457.40		
		STRATEGY & POLICY ASST./TRADER/POLICY ANALYST/SPECIALIST, SR/EXP/PRN	151,775.88	19,358.90		3,075.00	447.50	
		ETHICS & COMPLIANCE SR. MGR/MANAGER/SUPERVISOR	131,956.92	19,457.81	1,107.36	2,069.84	117.13	
		ELECTRIC OPERATIONS ANALYST/SPECIALIST, SR/EXP/PRN	137,398.14	11,873.07	-	444.13	51.66	
		ELECTRIC OPERATIONS CREW FOREMAN/LEADER	128,705.87		-	96,940.21	-	
		ELECTRIC OPERATIONS LINEMAN/TROUBLEMAN	135,728.74	12,540.16	-	201,781.02	1,576.84	
		SUPPLY CHAIN/MATERIALS ANALYST/SPECIALIST, SR/EXP/PRN	145,195.04 29,468.37		-	4,670.24 81,943.47	-	
		ELECTRIC OPERATIONS SR. MGR/MANAGER/SUPERVISOR ELECTRIC OPERATIONS LINEMAN/TROUBLEMAN	29,468.37 130,470.44	14,279.62	-	111,833.50	104.40	
		GAS OPERATIONS SR. MGR/MANAGER/SUPERVISOR	111,546.09	14,018.06		21,319.68	9,226.70	
		ELECTRIC OPERATIONS SR. MGR/MANAGER/SUPERVISOR	161,406.84	16,730.63		69,585.83	31,854.10	
		GENERATION CONTROL TECHNICIAN	27,837.00	10,730.03	-	28,397.21	31,634.10	
		ELECTRIC OPERATIONS SR. MGR/MANAGER/SUPERVISOR	128,871.50		-	26,253.10	4,245.35	
		ELECTRIC OPERATIONS SR. MGR/MANAGER/SUPERVISOR CUSTOMER CARE AND CRE SR. MGR/MGR/SUPV/DIR/SR. DIR/CHIEF	216,734.44	78,142.10	20,973.16	26,253.10 30,805.84	4,245.35 1,335.59	
		GAS OPERATIONS SR. MGR/MANAGER/SUPERVISOR	167,557.44	21,682.68	537.30	1,250.00	1,333.39	
		ELECTRIC OPERATIONS SR. MGR/MANAGER/SUPERVISOR	143,868.84	14,918.66	337.30	102,642.64	3,875.69	
		ELECTRIC OPERATIONS SR. MOR/MANAGEN/SOPERVISOR ELECTRIC OPERATIONS ANALYST/SPECIALIST, SR/EXP/PRN	142,956.70	18,525.15	-	102,042.04	3,673.09	
		ELECTRIC OPERATIONS ANALTS ITS FECIALIST, SINEAPPEN ELECTRIC OPERATIONS SR. MGR/MANAGER/SUPERVISOR	159,039.36	16,485.22		45,301.20	7,385.71	
		ELECTRIC OPERATIONS ANALYST/SPECIALIST, SR/EXP/PRN	143,924.94	10,103.22		43,013.29	12,184.06	
		ELECTRIC OPERATIONS ESTIMATOR/SR/EXP/PRN	126,021.01		_	20,366.71	12,104.00	
		CUSTOMER CARE AND CRE SR. MGR./MGR/SUPV/DIR/SR. DIR/CHIEF	216,751.28	78,425.89	10,874.15	4,100.00	3,322.37	
		POWER GENERATION SR. MGR/MANAGER/SUPERVISOR	155,221.54	16,516.92	10,071.13	27,618.62	9,325.92	
		ELECTRIC OPERATIONS CREW FOREMAN/LEADER	130,404.34	10,010.02	_	121,588.24	179.80	
		POWER GENERATION ANALYST/SPECIALIST, SR/EXP/PRN	160,776.00	13,912.15	_	1,082.06	50.56	
		ELECTRIC OPERATIONS ANALYST/SPECIALIST, SR/EXP/PRN	144,738.68	-	_	26,128.13	-	
		GENERATION DIRECTOR/SR, DIRECTOR/CHIEF	241,692.16	81,805.15	25,801.63	15,551.10	20,787.08	
		GAS OPERATIONS SR. MGR/MANAGER/SUPERVISOR	203,903.96	26,402.32	1,808.91	4,639.92	6,260.23	
		GAS OPERATIONS SR. MGR/MANAGER/SUPERVISOR	180,473.64	23,386.84	1,498.32		10,482.42	
		ELECTRIC OPERATIONS OPERATOR/DISPATCHER/OPERATOR/SR/EXP/PRN	130,917.62	_	· -	83,828.12		
		ELECTRIC OPERATIONS SR. MGR/MANAGER/SUPERVISOR	124,323.44	12,865.22	-	5,864.32	7,865.69	
		T ASSISTANT/ANALYST/SPECIALIST/SR/EXP/PRN	126,835.52	12,712.11	-	10,000.00	5,161.44	
		SHARED SERVICES SR. MGR/MANAGER/SUPERVISOR	159,524.82	16,533.38	-	2,979.19	2,421.95	
		GAS OPERATIONS ANALYST/SPECIALIST, SR/EXP/PRN	110,511.98	20,813.59	749.16	14,979.77	-	
		T ASSISTANT/ANALYST/SPECIALIST/SR/EXP/PRN	182,457.30	23,650.17	1,988.01	-	-	
		T DIRECTOR/SR. DIRECTOR/CHIEF	215,415.00	78,225.36	18,477.96	12,994.50	3,373.38	
		GAS OPERATIONS CREW FOREMAN/LEADER	130,841.05	-	-	46,541.53	-	
		ELECTRIC OPERATIONS ANALYST/SPECIALIST, SR/EXP/PRN	160,590.00	13,890.69	-	6,547.62	1,465.90	
		ELECTRIC OPERATIONS CREW FOREMAN/LEADER	26,765.82	-	-	66,733.70	-	
		ELECTRIC OPERATIONS LINEMAN/TROUBLEMAN	125,543.34	-	-	93,296.28	293.48	
		ELECTRIC OPERATIONS JOURNEYMAN/TECHNICIAN/SR/EXP/PRN	147,011.84		-	17,388.20	-	
		ELECTRIC OPERATIONS OPERATOR/DISPATCHER/OPERATOR/SR/EXP/PRN	124,124.86		-	83,481.34	24.62	
		GAS OPERATIONS LEAD TECHNICIAN	128,618.40	-	-	67,800.25	492.48	
		STRATEGY & POLICY SR. MGR/MANAGER/SUPERVISOR	187,269.44	23,890.24	-	5,564.44	136.30	
		GAS OPERATIONS SR. MGR/MANAGER/SUPERVISOR	97,341.47	19,626.08	5,799.78	15,661.32	36.26	
		GENERATION COORDINATOR/ASSISTANT/ANALYST/AUDITOR/SR/EXP/PRN	89,476.44	-	-	1,750.32	-	
		ELECTRIC OPERATIONS ENGINEER/ASSOC/SR/EXP/PRN	118,537.00	-	-	21,636.70	-	
		ELECTRIC OPERATIONS COORDINATOR/SR/EXP/PRN	130,528.96	-	-	50,776.36	-	
		ELECTRIC OPERATIONS LINEMAN/TROUBLEMAN	115,470.30	-	-	129,165.66	-	
		ELECTRIC OPERATIONS ANALYST/SPECIALIST, SR/EXP/PRN	168,792.00	14,605.78	-	993.76	2,069.16	
		GAS OPERATIONS ANALYST/SPECIALIST, SR/EXP/PRN	126,149.70	10,886.79		1,900.00	1,995.00	
		SAFETY, HEALTH, ECAP & DOT SR. MGR/MANAGER/SUPERVISOR	166,375.30	21,562.17	2,883.51	2,188.48	3,734.31	
		T ASSISTANT/ANALYST/SPECIALIST/SR/EXP/PRN	157,090.42	18,101.76	-	7,406.18	3,872.78	
		GAS OPERATIONS ANALYST/SPECIALIST, SR/EXP/PRN	127,497.46	11,012.26	- 	2 500 62	1,604.09	
		ELECTRIC OPERATIONS SR. MGR/MANAGER/SUPERVISOR	198,702.20	25,747.62	7,605.63	2,500.00	3,726.86	
		ELECTRIC OPERATIONS ANALYST/SPECIALIST, SR/EXP/PRN	10,516.04	12.21621	-	10,756.95	20-7-11	
		GAS OPERATIONS SR. MGR/MANAGER/SUPER VISOR GAS OPERATIONS SR. MGR/MANAGER/SUPER VISOR	127,513.36 137,827.52	13,216.34 1,522.95	-	2,000.00 7,227.35	3,967.14	
		GAS OPERATIONS SR. MGR/MANAGER/SUPER VISOR IT ASSISTANT/ANALYST/SPECIALIST/SR/EXP/PRN	137,827.52	1,522.95	-	1,221.33	186.00	
		II ASSISTANT/ANALTST/SPECIALIST/SR/EAP/PRIN	141,304.86	12,209.02	-	-	186.00	

ME	INITIALS	OCCUPATION	BASE COMPENSATION PAYMENTS (1)	INCENTIVE PAYMENTS (2)	LONG TERM INCENTIVE PROGRAM PAYMENTS (3)	OTHER PAYMENTS (4)	EXPENSE REIMBURSEMENTS (5)	NOTES
		IT SR. MGR/MANAGER/SUPERVISOR	183,488.04	24,423.84	2,167.11	3,624.46	826.34	
		ELECTRIC OPERATIONS ENGINEER/SR/EXP/PRN	103,915.36	10,117.93	-	700.00	748.72	
		ELECTRIC OPERATIONS LINEMAN/TROUBLEMAN	120,914.34		-	106,082.83	509.82	
		STRATEGY & POLICY DIRECTOR/SR. DIRECTOR/CHIEF	167,150.05	32,269.34	10,364.84	13,820.00	1,988.95	
		ELECTRIC OPERATIONS ANALYST/SPECIALIST, SR/EXP/PRN	124,824.28	10,715.37	-	3,750.00	2,292.93	
		IT ASSISTANT/ANALYST/SPECIALIST/SR/EXP/PRN	145,590.64	12,581.00	-	4,645.44	-	
		ELECTRIC OPERATIONS ANALYST/SPECIALIST, SR/EXP/PRN	136,467.23		-	60,685.32	230.00	
		IT ASSISTANT/ANALYST/SPECIALIST/SR/EXP/PRN	132,875.34	11,491.53	-	1,013.60	-	
		ELECTRIC OPERATIONS LINEMAN/TROUBLEMAN	131,798.80		-	61,099.72	696.00	
		ELECTRIC OPERATIONS JOURNEYMAN/TECHNICIAN/SR/EXP/PRN	124,471.84		-	70,632.04	109.85	
		ELECTRIC OPERATIONS JOURNEYMAN/TECHNICIAN/SR/EXP/PRN	125,361.20		-	18,004.36	-	
		ELECTRIC OPERATIONS ANALYST/SPECIALIST, SR/EXP/PRN	73,912.68	16,637.86	-	6,957.71	-	
		GAS OPERATIONS LEADER/FOREMAN	125,461.00		-	39,741.37	216.73	
		FINANCE AND RISK ASSISTANT/ANALYST/SPECIALIST, SR/EXP/PRN	133,364.28	11,313.76	-	5,736.58	-	
		ELECTRIC OPERATIONS SR. MGR/MANAGER/SUPERVISOR	123,323.82	12,377.40	-	56,973.36	308.56	
		IT ASSISTANT/ANALYST/SPECIALIST/SR/EXP/PRN	127,661.34	11,025.82	-	-	540.00	
		ELECTRIC OPERATIONS INSPECTOR/OPERATOR	125,429.32		-	32,676.08	-	
		GAS OPERATIONS LEADER/FOREMAN	121,485.92	•	-	39,802.98		
		ELECTRIC OPERATIONS LEAD TECHNICIAN/OPERATOR	140,330.16	•	-	65,498.92	3,946.90	
		ELECTRIC OPERATIONS ANALYST/SPECIALIST, SR/EXP/PRN	88,805.36	6,333.85	-	500.00	165.30	
		ELECTRIC OPERATIONS ANALYST/SPECIALIST, SR/EXP/PRN	126,698.12	10,936.93	-	338.30	531.12	
		IT ASSISTANT/ANALYST/SPECIALIST/SR/EXP/PRN	149,023.31	12,881.08	-	-	1,468.06	
		GENERATION CONTROL TECHNICIAN	27,218.40		-	34,890.97	-	
		ELECTRIC OPERATIONS ANALYST/SPECIALIST, SR/EXP/PRN	96,849.18	12,511.32	-	181,436.63	-	
		STRATEGY & POLICY SR. MGR/MANAGER/SUPERVISOR	182,129.22	23,380.96	9,402.75	28,936.17	5,699.95	
		GAS OPERATIONS/FINANCE AND RISK ENGINEER/SR/EXP/PRN	126,927.48	2,542.40	-	1,503.34	1,021.86	
		GAS OPERATIONS SR. MGR/MANAGER/SUPERVISOR	131,354.02	13,619.09	-	16,556.30	1,092.30	
		ELECTRIC OPERATIONS SR. MGR/MANAGER/SUPERVISOR	152,395.98	17,163.70	-	63,593.17	1,626.62	
		CUSTOMER CARE AND CRE ANALYST/SPECIALIST, SR/EXP/PRN	127,367.88	10,849.75	-	7,274.48	997.66	
		POWER GENERATION ANALYST/SPECIALIST, SR/EXP/PRN	154,262.00	13,312.89	-	19,288.08	3,031.68	
		GAS OPERATIONS ANALYST/SPECIALIST, SR/EXP/PRN	127,099.96	10,980.24	-	25,708.64	29.90	
		ELECTRIC OPERATIONS ANALYST/SPECIALIST, SR/EXP/PRN	128,733.18	11,000.26	-	13,698.76	233.80	
		IT PROGRAM/PROJECT MGR/SR/EXP/PRN	128,968.56	11,144.63	-	-	159.00	
		GENERATION ANALYST/SPECIALIST, SR/EXP/PRN	186,492.00	24,206.07	-	41,960.92	1,837.72	
		CUSTOMER CARE AND CRE SR. PROGRAM/PROJECT MGR/MGR/SUPERVISOR	166,829.40	23,115.20	1,481.94	5,228.69	1,190.86	
		GENERATION TECHNICIAN/SR/EXP/PRN	97,641.30		-	54,010.77	-	
		GENERATION OPERATOR/DISPATCHER	93,444.29	-	-	91,201.78	-	
		ELECTRIC OPERATIONS LINEMAN/TROUBLEMAN	134,372.91	-	-	156,050.53		
		IT ASSISTANT/ANALYST/SPECIALIST/SR/EXP/PRN	137,762.64	11,920.77	-		12.77	
		ELECTRIC OPERATIONS ANALYST/SPECIALIST, SR/EXP/PRN	187,812.00	16,251.62	-	78,913.79	25,828.79	
		ELECTRIC OPERATIONS ANALYST/SPECIALIST, SR/EXP/PRN	121,968.84	12.261.42	-	84,278.07	3,760.32	
		CUSTOMER CARE AND CRE ANALYST/SPECIALIST, SR/EXP/PRN	153,666.00	13,261.43	-	625.00	1,940.75	
		ELECTRIC OPERATIONS LINEMAN/TROUBLEMAN	120,292.81	-	-	103,693.59		
		GENERATION ANALYST/SPECIALIST, SR/EXP/PRN	160,776.00	13,916.98	-	7,353.01	4,614.69	
		ELECTRIC OPERATIONS SR. MGR/MANAGER/SUPERVISOR	154,494.30	16,014.11	-	200.00	999.68	
		GAS OPERATIONS ANALYST/SPECIALIST, SR/EXP/PRN	125,970.86	10,880.39	-	1,000.00		
		IT ASSISTANT/ANALYST/SPECIALIST/SR/EXP/PRN	154,673.34	13,730.66	-	3,067.90		
		ELECTRIC OPERATIONS LEAD TECHNICIAN/OPERATOR	131,333.10		-	24,952.33		
		ELECTRIC OPERATIONS LINEMAN/TROUBLEMAN	119,627.28	-	-	136,910.49	-	
		ELECTRIC OPERATIONS CREW FOREMAN/LEADER	24,639.76		-	92,659.85	323.89	
		GAS OPERATIONS SR. MGR/MANAGER/SUPERVISOR	31,626.34	5,408.49	-	7,541.38		
		SAFETY, HEALTH, ECAP & DOT DIRECTOR/SR. DIRECTOR/CHIEF	229,546.50	80,166.57	21,924.34	3,310.60	8,712.73	
		ELECTRIC OPERATIONS ANALYST/SPECIALIST, SR/EXP/PRN	121,001.25	11,592.38	-	6,995.63	2,082.80	
		GENERATION ANALYST/SPECIALIST, SR/EXP/PRN	13,958.00	-	-	12,539.38	-	
		ELECTRIC OPERATIONS LEAD/FOREMAN	141,797.08	-	-	170,859.41	100.00	
		GAS OPERATIONS ANALYST/SPECIALIST, SR/EXP/PRN	150,278.90	12,847.26	-	2,886.49	4,708.51	
			139,428.00	12,064.89	-	6,669.56	6,298.59	
		SHARED SERVICES ANALYST/SPECIALIST, SR/EXP/PRN						
		ELECTRIC OPERATIONS CREW FOREMAN/LEADER	137,267.18	-	-	21,628.72	-	
		ELECTRIC OPERATIONS CREW FOREMAN/LEADER ELECTRIC OPERATIONS ANALYST/SPECIALIST, SR/EXP/PRN	137,267.18 124,087.60	-	-	8,712.96	3,412.66	
		ELECTRIC OPERATIONS CREW FOREMAN/LEADER ELECTRIC OPERATIONS ANALYST/SPECIALIST, SR/EXP/PRN ELECTRIC OPERATIONS ANALYST/SPECIALIST, SR/EXP/PRN	137,267.18 124,087.60 127,300.95	13,045.49		8,712.96 24,773.08	614.86	
		ELECTRIC OPERATIONS CREW FOREMAN/LEADER ELECTRIC OPERATIONS ANALYST/SPECIALIST, SR/EXP/PRN ELECTRIC OPERATIONS ANALYST/SPECIALIST, SR/EXP/PRN GAS OPERATIONS ANALYST/SPECIALIST, SR/EXP/PRN	137,267.18 124,087.60 127,300.95 21,272.00		- - -	8,712.96 24,773.08 14,526.37	614.86 89.03	
		ELECTRIC OPERATIONS CREW FOREMAN/LEADER ELECTRIC OPERATIONS ANALYST/SPECIALIST, SR/EXP/PRN ELECTRIC OPERATIONS ANALYST/SPECIALIST, SR/EXP/PRN	137,267.18 124,087.60 127,300.95		- - - -	8,712.96 24,773.08	614.86	

ME	INITIALS	OCCUPATION	BASE COMPENSATION PAYMENTS (1)	INCENTIVE PAYMENTS (2)	LONG TERM INCENTIVE PROGRAM PAYMENTS (3)	OTHER PAYMENTS (4)	EXPENSE REIMBURSEMENTS (5)	NOTES
	GAS OP	ERATIONS ANALYST/SPECIALIST, SR/EXP/PRN	131,861.80	11,192.80		5,284.46	8,208.25	
		ERATIONS ESTIMATOR/SR/EXP/PRN	107,601.38	-	-	59,036.33	622.83	
		C OPERATIONS SR. MGR/MANAGER/SUPERVISOR	144,579.00	14,595.69	-	69,564.95	1,948.49	
		GY & POLICY ASST./TRADER/POLICY ANALYST/SPECIALIST, SR/EXP/PRN	88,812.42	11,416.93	-	-	495.00	
		IC OPERATIONS ANALYST/SPECIALIST, SR/EXP/PRN	88,661.68	12,163.96	•	148,348.70	2,852.28	
		SERVICES ANALYST/SPECIALIST, SR/EXP/PRN	148,769.16	15,430.94	•	-	201.08	
		ERATIONS/FINANCE AND RISK ENGINEER/SR/EXP/PRN	110,855.47	11,208.25	-	2,185.67	5,738.22	
		RESOURCES SR. MGR/MANAGER/SUPERVISOR	126,282.14	10,901.02	-		4,432.16	
		IC OPERATIONS ANALYST/SPECIALIST, SR/EXP/PRN	165,016.66	21,386.66	-	2,155.12	3,551.90	
		GENERATION ANALYST/SPECIALIST, SR/EXP/PRN	160,776.00	13,912.15	-	1,545.80	5,119.73	
		IER CARE AND CRE ANALYST/SPECIALIST, SR/EXP/PRN	143,465.34	20,210.22	1,450.71	78,357.48	498.26	
		ERATIONS ENGINEER/ASSOC/SR/EXP/PRN	130,898.50		-	72,088.79	-	
		OF PRESIDENT & CEO DIRECTOR/SR. DIRECTOR/CHIEF	209,004.56	77,331.95	15,576.83	77.00	5,918.19	
		IC OPERATIONS SR. MGR/MANAGER/SUPERVISOR	81,713.39	14,226.98	-	54,669.01	-	
		TION OPERATOR/PLANNER/SR	123,798.28		-	207,582.28	-	
		IC OPERATIONS LINEMAN/TROUBLEMAN	42,187.42		-	27,949.50	-	
		IC OPERATIONS SR. MGR/MANAGER/SUPERVISOR	116,855.76	12,964.18		3,939.54	9,701.53	
		TION ENGINEER/SR/EXP/PRN	142,440.00	12,325.51		10,819.84	1,967.67	
		ERATIONS ANALYST/SPECIALIST, SR/EXP/PRN	143,866.92	12,189.31		•	495.00	
		GY & POLICY ASST./TRADER/POLICY ANALYST/SPECIALIST, SR/EXP/PRN	118,113.99	17,762.61	2,525.31	750.00	360.00	
		CTRIC OPERATIONS SPECIALIST/SR/EXP/PRN	118,855.56	-	-	49,324.27	1,619.78	
		IER CARE AND CRE ANALYST/SPECIALIST, SR/EXP/PRN	167,370.16	21,677.39	1,498.32	7,169.46	3,975.12	
		C OPERATIONS ANALYST/SPECIALIST, SR/EXP/PRN	148,686.00	12,857.16	-	4,534.90	245.03	
		C OPERATIONS ESTIMATOR/SR/EXP/PRN	106,577.34		-	2,011.19	1,555.15	
	ELECTR	C OPERATIONS SR. MGR/MANAGER/SUPERVISOR	79,288.09	16,989.74	-	53,127.77	3,785.05	
		GR/MANAGER/SUPERVISOR	153,519.20	16,941.43	-	15,650.99	6,302.19	
	GENER/	TION SR. MGR/MANAGER/SUPERVISOR	171,872.64	17,817.80	-	87,803.71	-	
	GAS OP	RATIONS ANALYST/SPECIALIST, SR/EXP/PRN	136,947.04	11,703.04	-	7,239.40	4,108.96	
	CUSTON	IER CARE AND CRE ANALYST/SPECIALIST, SR/EXP/PRN	170,373.86	22,066.44	2,410.20	3,000.00	-	
	STRATE	GY & POLICY SR. MGR/MANAGER/SUPERVISOR	156,208.84	19,879.00	2,167.11	19,105.16	-	
		CTRIC OPERATIONS SPECIALIST/SR/EXP/PRN	115,382.36		-	71,915.38	-	
	GAS OP	RATIONS ANALYST/SPECIALIST, SR/EXP/PRN	145,016.80	12,392.31	-	10,250.10	4,312.46	
		RATIONS ANALYST/SPECIALIST, SR/EXP/PRN	168,792.00	15,336.08	-	8,439.60	3,001.76	
	ELECTR	C OPERATIONS ESTIMATOR/SR/EXP/PRN	119,558.93		-	67,756.17	-	
	CUSTON	IER CARE AND CRE ANALYST/SPECIALIST, SR/EXP/PRN	159,792.20	13,993.25	-	11,923.45	3,304.18	
	CUSTON	IER CARE AND CRE ANALYST/SPECIALIST, SR/EXP/PRN	197,598.14	26,606.80	-	5,833.37	2,421.01	
	IT ASSIS	TANT/ANALYST/SPECIALIST/SR/EXP/PRN	148,794.90	12,882.85	-	215.37	-	
	IT ASSIS	TANT/ANALYST/SPECIALIST/SR/EXP/PRN	187,444.96	24,267.52	-	-	392.60	
	ELECTR	C OPERATIONS SR. MGR/MANAGER/SUPERVISOR	120,216.64	10,722.14	-	3,000.00	86.52	
	GAS OP	RATIONS/FINANCE AND RISK ENGINEER/SR/EXP/PRN	142,961.72	12,211.71	-	6,416.04	3,980.47	
	ELECTR	C OPERATIONS ANALYST/SPECIALIST, SR/EXP/PRN	133,033.37	11,494.05	-	9,700.00	1,619.78	
		C OPERATIONS ANALYST/SPECIALIST, SR/EXP/PRN	127,358.36	10,996.79	-	3,844.00	960.75	
	IT ASSIS	TANT/ANALYST/SPECIALIST/SR/EXP/PRN	133,239.46	11,506.09	-	750.00	207.00	
		ERATIONS/FINANCE AND RISK ENGINEER/SR/EXP/PRN	127,385.83	10,826.60	-	3,731.05	6,913.44	
	GAS OP	ERATIONS/FINANCE AND RISK ENGINEER/SR/EXP/PRN	129,457.44	11,061.18	-	-	221.42	
	IT SR. M	GR/MANAGER/SUPERVISOR	170,693.84	18,652.14	-	7,771.32	-	
		C OPERATIONS ENGINEER/SR/EXP/PRN	150,804.00	13,049.27	-	3,385.33	-	
	CUSTON	IER CARE AND CRE SR. PROGRAM/PROJECT MGR/MGR/SUPERVISOR	182,845.13	26,550.29	716.40	8,642.56	3,584.10	
	FINANC	E AND RISK SR. MGR/MANAGER/SUPERVISOR	119,301.48	12,036.38	-	8,286.40	2,091.06	
	ELECTR	C OPERATIONS ESTIMATOR/SR/EXP/PRN	118,833.30	4,018.61	-	8,974.17	673.96	
	SUPPLY	CHAIN/MATERIALS ANALYST/SPECIALIST, SR/EXP/PRN	135,350.31	11,853.97	-	-	7,249.16	
	GAS OP	ERATIONS/FINANCE AND RISK ENGINEER/SR/EXP/PRN	126,474.48	10,684.04	-	250.00	-	
	ELECTR	C OPERATIONS CREW FOREMAN/LEADER	133,418.33		-	150,187.13	237.16	
	CUSTON	IER CARE AND CRE ANALYST/SPECIALIST, SR/EXP/PRN	173,796.00	15,038.80	-	559.20	61.48	
	ELECTR	C OPERATIONS ENGINEER/SR/EXP/PRN	150,804.00	13,049.27	-	2,275.00	-	
	IT ASSIS	TANT/ANALYST/SPECIALIST/SR/EXP/PRN	137,353.05	11,781.76			265.76	
	ELECTR	IC OPERATIONS PROGRAM/PROJECT MGR/SR/EXP/PRN	146,367.15	9,800.14	-	13,292.70	2,764.98	
	IT ASSIS	TANT/ANALYST/SPECIALIST/SR/EXP/PRN	132,708.02	12,652.30	-	13,735.68	2,131.00	
	IT SR. M	GR/MANAGER/SUPERVISOR	155,298.82	19,985.05		700.00	665.47	
		ERATIONS SR. MGR/MANAGER/SUPERVISOR	117,654.77	11,906.56		16,968.29	2,479.63	
		IC OPERATIONS LINEMAN/TROUBLEMAN	122,986.73	-	-	197,005.81	26.45	
	ELECTR	IC OPERATIONS LINEMAN/TROUBLEMAN IC OPERATIONS ANALYST/SPECIALIST, SR/EXP/PRN	122,986.73 126,156.04	10,850.53		197,005.81 5,147.85	26.45 2,714.91	

IAME	INITIALS	OCCUPATION	BASE COMPENSATION PAYMENTS (1)	INCENTIVE PAYMENTS (2)	LONG TERM INCENTIVE PROGRAM PAYMENTS (3)	OTHER PAYMENTS (4)	EXPENSE REIMBURSEMENTS (5)	NOTES
		T ASSISTANT/ANALYST/SPECIALIST/SR/EXP/PRN	151,286.04	13,614.61	-	16,793.21		
		T ASSISTANT/ANALYST/SPECIALIST/SR/EXP/PRN	144,241.66	12,462.77	-	-	1,902.07	
		ELECTRIC OPERATIONS ANALYST/SPECIALIST, SR/EXP/PRN	130,181.49	3,893.91	-	4,853.51	8,619.49	
		SUPPLY CHAIN/MATERIALS ANALYST/SPECIALIST, SR/EXP/PRN	129,568.16	11,187.60	-	12,120.30	16,956.53	
		ELECTRIC OPERATIONS SR. MGR/MANAGER/SUPERVISOR	137,249.50	14,391.82	-	15,796.93	201.03	
		GAS OPERATIONS/FINANCE AND RISK ENGINEER/SR/EXP/PRN	138,863.08	11,868.06	-	2,117.95	2,727.38	
		CUSTOMER CARE AND CRE SR. PROGRAM/PROJECT MGR/MGR/SUPERVISOR	168,771.16	17,487.08	•	250.00	2,520.24	
		T ASSISTANT/ANALYST/SPECIALIST/SR/EXP/PRN	153,109.06	13,253.00	-	3,615.30	1,245.38	
		T ASSISTANT/ANALYST/SPECIALIST/SR/EXP/PRN	120,033.94	10,558.01	•	-	-	
		GAS OPERATIONS OPERATOR/DISPATCHER	77,309.66		•	23,513.25	-	
		GAS OPERATIONS ANALYST/SPECIALIST, SR/EXP/PRN	94,338.00	11,084.41	•	1,884.88	-	
		ELECTRIC OPERATIONS SR. MGR/MANAGER/SUPERVISOR	110,879.95	11,024.76	•	45,578.54	3,269.91	
		T DIRECTOR/SR. DIRECTOR/CHIEF	75,638.16	30,402.06	25,976.86	38,523.55	69.60	
		ELECTRIC OPERATIONS LINEMAN/TROUBLEMAN	80,683.26		•	42,606.24	33.00	
		SHARED SERVICES LAND AGENT/CONSULTANT/SENIOR/EXPERT/PRINCIPAL	131,412.00	11,913.22	-	7,284.88	13,749.87	
		FINANCE AND RISK SR. MGR/MANAGER/SUPERVISOR	17,170.42		•	1,852.42	142.04	
		STRATEGY & POLICY ASST./TRADER/POLICY ANALYST/SPECIALIST, SR/EXP/PRN	158,233.85	20,476.52	-	3,058.88	830.41	
		ELECTRIC OPERATIONS CREW FOREMAN/LEADER	125,382.22	-	-	141,502.93	358.24	
		ELECTRIC OPERATIONS LINEMAN/TROUBLEMAN	106,361.77	-	-	84,163.81	782.86	
		GAS OPERATIONS SR. MGR/MANAGER/SUPERVISOR	130,464.16	13,451.78	-	9,484.81	6,634.13	,
		SAFETY, HEALTH, ECAP & DOT ASSISTANT/ANALYST/SPECIALIST, SR/EXP/PRN	175,730.54	22,772.05	716.40	-	4,031.06	,
		ELECTRIC OPERATIONS ANALYST/SPECIALIST, SR/EXP/PRN	163,165.30	14,605.78	-	400.00	462.28	i
		SHARED SERVICES ANALYST/SPECIALIST, SR/EXP/PRN	131,840.22	16,940.32	6,907.14	5,174.42	341.60)
		GAS OPERATIONS LEADER/FOREMAN	136,568.20	-	-	84,311.52	-	
		GAS OPERATIONS LEADER/CREW/FOREMAN	39,827.56		-	18,653.65	163.56	,
		T ENGINEER/SR/EXP/PRN	130,202.00	11,236.50	-	1,005.46	1,454.98	į
		ELECTRIC OPERATIONS CREW FOREMAN/LEADER	114,960.80	-	-	176,051.48	-	
		T DIRECTOR/SR. DIRECTOR/CHIEF	209,003.54	77,150.48	18,914.92	5,400.00	7,416.87	
		ELECTRIC OPERATIONS CREW FOREMAN/LEADER	144,983.61		-	37,307.13	-	
		GAS OPERATIONS SR. MGR/MANAGER/SUPERVISOR	150,513.50	15,579.33	-	53,903.93	5,976.00)
		STRATEGY & POLICY ASST./TRADER/POLICY ANALYST/SPECIALIST, SR/EXP/PRN	158,690.48	20,491.10	-	2,800.00	72.77	
		SHARED SERVICES LAND AGENT/CONSULTANT/SENIOR/EXPERT/PRINCIPAL	131,412.00	11,371.26	-	126.36	484.59	,
		CUSTOMER CARE AND CRE SR. MGR./MGR/SUPV/DIR/SR. DIR/CHIEF	159,827.90	34,214.22	7,103.14	11,366.68	2,798.94	
		FINANCE AND RISK ASSISTANT/ANALYST/SPECIALIST, SR/EXP/PRN	124,855.48	10,711.98	-	200.00	-	
		GENERAL COUNSEL SR. MGR/MANAGER/SUPERVISOR	193,914.86	25,121.98	2,214.72		348.89	,
		GAS OPERATIONS SR. MGR/MANAGER/SUPERVISOR	151,454.32	15,616.03	-	1,344.80	622.20	j
		ELECTRIC OPERATIONS ESTIMATOR/SR/EXP/PRN	117,876.13		-	23,183.78	-	
		T ASSISTANT/ANALYST/SPECIALIST/SR/EXP/PRN	62,608.70	3,329.57	-	-	-	
		ELECTRIC OPERATIONS LINEMAN/TROUBLEMAN	123,950.66	-	-	112,458.69	-	
		POWER GENERATION ANALYST/SPECIALIST, SR/EXP/PRN	195,281.34	25,307.04	4,772.79	350.00	4,995.29	,
		GENERATION OPERATOR/PLANNER/SR	104,471.73	-	-	117,576.14	_	
		TT ASSISTANT/ANALYST/SPECIALIST/SR/EXP/PRN	137,145.48	11,778.61	-	5,756.32	222.28	j
		ELECTRIC OPERATIONS SR. MGR/MANAGER/SUPERVISOR	146,449.58	15,182.22	_	116,074.98	765.06	j
		T ASSISTANT/ANALYST/SPECIALIST/SR/EXP/PRN	153,204.28	17,673.42	_	52,137.08	1,085.18	
		ELECTRIC OPERATIONS ANALYST/SPECIALIST, SR/EXP/PRN	173,576.00	15,013.42	_	3,273.02	469.29	,
		GAS OPERATIONS ANALYST/SPECIALIST, SR/EXP/PRN	131,810.79	16,853.87	-	500.00	580.92	3
		ELECTRIC OPERATIONS ESTIMATOR/SR/EXP/PRN	114,962.66		_	56,875.19	117.00	
		ELECTRIC OPERATIONS SR. MGR/MANAGER/SUPERVISOR	145,820.42	15,113.02	_	110,480.30	4,869.41	
		GENERATION ANALYST/SPECIALIST, SR/EXP/PRN	157,952.88	14,355.39	_	41,633.20	· _	
		SAFETY, HEALTH, ECAP & DOT ASSISTANT/ANALYST/SPECIALIST, SR/EXP/PRN	131,755.90	16,360.20	-	5,000.00	7,533.81	
		T ASSISTANT/ANALYST/SPECIALIST/SR/EXP/PRN	125,663.00	10,856.10	-	-	229.12	
		GENERATION INSTRUCTOR/SR/EXP/PRN	131,574.02	11,367.96	-	8,200.47	5,881.28	í
		ELECTRIC OPERATIONS ENGINEER/ASSOC/SR/EXP/PRN	133,888.66	-	-	86,736.42	491.49	
		ELECTRIC OPERATIONS ESTIMATOR/SR/EXP/PRN	119,213.45	-	-	86,895.56	73.08	
		STRATEGY & POLICY ASST/TRADER/POLICY ANALYST/SPECIALIST, SR/EXP/PRN	99,015.11	10,763.74	-	7,514.56	-	
		CUSTOMER CARE AND CRE ANALYST/SPECIALIST, SR/EXP/PRN	140,788.30	12,172.56	-	-	1,109.57	/
				19,052.23	_	8,320.18	1,105.57	
		FINANCE AND RISK ASSISTANT/ANALYST/SPECIALIST, SR/EXP/PRN	118,575 18			0,020.10		
		FINANCE AND RISK ASSISTANT/ANALYST/SPECIALIST, SR/EXP/PRN FLECTRIC OPERATIONS LINEMAN/TROUBLEMAN	118,575.18 106.013.37	19,032.23		55.638.27	85 84	
		ELECTRIC OPERATIONS LINEMAN/TROUBLEMAN	106,013.37	-		55,638.27 22,561.71	85.84 8.003.51	
		ELECTRIC OPERATIONS LINEMAN/TROUBLEMAN STRATEGY & POLICY ASST/TRADER/POLICY ANALYST/SPECIALIST, SR/EXP/PRN	106,013.37 113,348.59	14,189.93	-	22,561.71	85.84 8,003.51	
		ELECTRIC OPERATIONS LINEMAN/TROUBLEMAN STRATEGY & POLICY ASST/TRADER/POLICY ANALYST/SPECIALIST, SR/EXP/PRN ELECTRIC OPERATIONS LINEMAN/TROUBLEMAN	106,013.37 113,348.59 91,047.61	- 14,189.93 -		22,561.71 196,042.56	8,003.51	l
		ELECTRIC OPERATIONS LINEMAN/TROUBLEMAN STRATEGY & POLICY ASST/TRADER/POLICY ANALYST/SPECIALIST, SR/EXP/PRN	106,013.37 113,348.59	-	:	22,561.71		! }

1E	INITIALS	OCCUPATION	BASE COMPENSATION PAYMENTS (1)	INCENTIVE PAYMENTS (2)	LONG TERM INCENTIVE PROGRAM PAYMENTS (3)	OTHER PAYMENTS (4)	EXPENSE REIMBURSEMENTS (5)	NOTES
		ELECTRIC OPERATIONS SR. MGR/MANAGER/SUPERVISOR	161,291.66	20,879.32	-	2,720.80	4,738.1	5
		GAS OPERATIONS LEADER/FOREMAN	86,192.20		-	41,782.23		
		ELECTRIC OPERATIONS COORDINATOR/SR/EXP/PRN	129,021.76		-	41,644.25	-	
		GAS OPERATIONS SR. MGR/MANAGER/SUPERVISOR	159,279.30	16,011.97	-	1,787.27	602.8	
		GAS/ELECTRIC OPERATIONS SPECIALIST/SR/EXP/PRN	124,863.25		-	126,684.12	10,071.8	
		ELECTRIC OPERATIONS ENGINEER/ASSOC/SR/EXP/PRN	143,033.50	12,941.78		9,651.68	3,777.5	
		CUSTOMER CARE AND CRE ANALYST/SPECIALIST, SR/EXP/PRN	185,554.53	24,145.49	10,196.46	1,575.00	2,542.2	9
		IT ASSISTANT/ANALYST/SPECIALIST/SR/EXP/PRN	54,871.19	18,405.25	-	86,929.19	1.740.0	10
		GENERATION ANALYST/SPECIALIST, SR/EXP/PRN ELECTRIC OPERATIONS LINEMAN/TROUBLEMAN	40,827.60	-	-	33,967.56	1,740.0	0
			113,820.71		-	172,747.41	-	
		ELECTRIC OPERATIONS CREW FOREMAN/LEADER ELECTRIC OPERATIONS SR. MGR/MANAGER/SUPERVISOR	117,857.59 145,575.34	15,195.88	-	100,265.44 5,895.70	-	
		ELECTRIC OPERATIONS SR. MOR/MANAGER/SUPER VISOR ELECTRIC OPERATIONS ANALYST/SPECIALIST, SR/EXP/PRN	160,609.18	20,735.34	-	5,000.00	4,450.8	,7
		ELECTRIC OPERATIONS ANALTST/SPECIALIST, SK/EAF/PRIN ELECTRIC OPERATIONS LINEMAN/TROUBLEMAN	122,750.16	20,733.34	-	93,045.39	4,430.8	
		ELECTRIC OPERATIONS LINEWAY PROUBLEMAN ELECTRIC OPERATIONS/HUMAN RESOURCES INSTRUCTOR/SR/EXP/PRN	122,730.10	8,535.29		67,195.80	607.8	
		ELECTRIC OPERATIONS LINEMAN/TROUBLEMAN	32,140.20	0,033.27		69,351.78	007.0	*
		IT ASSISTANT/ANALYST/SPECIALIST/SR/EXP/PRN	137,971.05	11,880.28		11,989.47		
		ELECTRIC OPERATIONS LINEMAN/TROUBLEMAN	124,740.78	11,000.20		68,351.88		
		ELECTRIC OPERATIONS ENGINEER/SR/EXP/PRN	147,797.20	12,867.00	_	5,565.54	6,115.5	at .
		ELECTRIC OPERATIONS ENGINEER/SR/EXP/PRN	142,440.00	12,325.51		3,849.97	5,219.2	
		ELECTRIC OPERATIONS ENGINEER/SN/EAF/FRIV ELECTRIC OPERATIONS SR. MGR/MANAGER/SUPERVISOR	182,820.86	23,687.85	-	6,600.00	888.1	
		ELECTRIC OPERATIONS JOURNEYMAN/TECHNICIAN/SR/EXP/PRN	126,645.42	,	_	102,797.44	_	
		ELECTRIC OPERATIONS SR. MGR/MANAGER/SUPERVISOR	114,979.75	21,238.74	7,656.30	57,280.25	2,486.1	.3
		GENERATION TECHNICIAN/SR/EXP/PRN	124,478.10		-	52,985.16	-,	
		GENERATION ANALYST/SPECIALIST, SR/EXP/PRN	46,395.00		-	43,203.24	_	
		GENERAL COUNSEL ANALYST/SPECIALIST, SR/EXP/PRN	159,359.20	20,648.52	-		_	
		GAS OPERATIONS SR. MGR/MANAGER/SUPERVISOR	146,398.32	19,658.78	-	2,500.00	237.1	.4
		ELECTRIC OPERATIONS ANALYST/SPECIALIST, SR/EXP/PRN	174,386.30	22,602.79	-	20,816.64	34,297.1	0
		GENERATION DIRECTOR/SR. DIRECTOR/CHIEF	214,329.03	78,585.00	23,618.11	12,845.84	6,439.3	0
		ELECTRIC OPERATIONS ENGINEER/ASSOC/SR/EXP/PRN	125,810.22	-	-	9,409.19	73.6	.6
		ELECTRIC OPERATIONS ENGINEER/ASSOC/SR/EXP/PRN	125,199.23	-	-	57,088.18	-	
		CUSTOMER CARE AND CRE ANALYST/SPECIALIST, SR/EXP/PRN	134,377.42	11,608.93	-	200.00	-	
		ELECTRIC OPERATIONS INSPECTOR/OPERATOR	129,740.61	-	-	203,220.82	-	
		ELECTRIC OPERATIONS LINEMAN/TROUBLEMAN	131,427.02		-	75,391.23	-	
		GAS OPERATIONS SR. MGR/MANAGER/SUPERVISOR	125,412.19	12,983.35	-	8,357.40	-	
		GAS OPERATIONS ANALYST/SPECIALIST, SR/EXP/PRN	147,808.60	13,406.75	-	23,329.28	4,962.9	
		ELECTRIC OPERATIONS ENGINEER/SR/EXP/PRN	131,536.15	11,351.65	-	3,505.70	747.7	6
		ELECTRIC OPERATIONS ANALYST/SPECIALIST, SR/EXP/PRN	134,512.47	-	-	1,397.11	183.3	
		ELECTRIC OPERATIONS ENGINEER/SR/EXP/PRN	150,804.00	13,052.57	-	5,501.25	90.9	
		POWER GENERATION SR. MGR/MANAGER/SUPERVISOR	185,224.50	23,959.22	-	22,579.96	8,312.0	
		POWER GENERATION OPERATOR/DISPATCHER	128,188.81		-	86,400.14	2,529.2	
		ELECTRIC OPERATIONS ANALYST/SPECIALIST, SR/EXP/PRN	138,209.84	11,943.20	-	8,982.42	142.4	
		STRATEGY & POLICY ASST./TRADER/POLICY ANALYST/SPECIALIST, SR/EXP/PRN	160,869.76	20,770.60	-	3,000.00	2,200.6	6
		ELECTRIC OPERATIONS ESTIMATOR/SR/EXP/PRN	123,172.67	-	-	48,171.41	-	
		ELECTRIC OPERATIONS SR. MGR/MANAGER/SUPERVISOR	150,078.90	15,575.23	-	18,198.45	3,343.7	6
		ELECTRIC OPERATIONS LINEMAN/TROUBLEMAN	126,341.45	- 12.152.12	-	62,690.93	2 270 0	10
		CUSTOMER CARE AND CRE ANALYST/SPECIALIST, SR/EXP/PRN HUMAN RESOURCES ANALYST/SPECIALIST, SR/EXP/PRN	150,293.80 136,942.00	13,153.13 11,830.49	-	1,666.28	3,378.0	
		ELECTRIC OPERATIONS LINEMAN/TROUBLEMAN	76,800.82	11,830.49	-	2,010.00 105,311.94	3,623.0 755.6	
		T ASSISTANT/ANALYST/SPECIALIST/SR/EXP/PRN	152,293.70	13,143.02	-	103,311.94	703.0	
		IT ASSISTANT/ANALTST/SPECIALIST/SR/EXP/PRN IT ASSISTANT/ANALYST/SPECIALIST/SR/EXP/PRN	176,227.34	15,145.02	-		95.0	
		ELECTRIC OPERATIONS LINEMAN/TROUBLEMAN	114,790.93	13,224.36	-	72,381.64	95.0	U
		SHARED SERVICES ANALYST/SPECIALIST, SR/EXP/PRN	91,869.94	9,661.75		18.081.43	7,833.4	2
		GAS OPERATIONS LEADER/CREW/FOREMAN	131,008.98	7,001.73		96,530.20	7,033.4	-
		GAS OPERATIONS PROGRAM/PROJECT MGR/SR/EXP/PRN	128,380.00	11,079.23	-	648.84	7,679.0	12.
		GAS OPERATIONS SR. MGR/MANAGER/SUPERVISOR	161,502.51	21,872.97	-	040.04	49.8	
		SAFETY, HEALTH, ECAP & DOT SR. MGR/MANAGER/SUPERVISOR	145,101.02	15,957.65	-	-	3,195.1	
		ELECTRIC OPERATIONS LINEMAN/TROUBLEMAN	119,674.04	15,957.05	-	164,309.28	3,193.1	
		T ENGINEER/SR/EXP/PRN	117,785.44		-	21,254.23	243.5	
		GAS OPERATIONS ANALYST/SPECIALIST, SR/EXP/PRN	143,976.70	12,426.66	-	21,234.23	692.5	
		T ASSISTANT/ANALYST/SPECIALIST/SR/EXP/PRN	128,738.90	13,337.76	-	11,981.31	2,771.7	
				13,37.70	-		4,771.7	-
		ELECTRIC OPERATIONS CREW FOREMAN/LEADER	132,489.64			12,786.90		

ME	INITIALS	OCCUPATION	BASE COMPENSATION PAYMENTS (1)	INCENTIVE PAYMENTS (2)	LONG TERM INCENTIVE PROGRAM PAYMENTS (3)	OTHER PAYMENTS (4)	EXPENSE REIMBURSEMENTS (5)	NOTES
		FINANCE AND RISK ASSISTANT/ANALYST/SPECIALIST, SR/EXP/PRN	27,173.91		-	15,000.00	-	
		POWER GENERATION OPERATOR/DISPATCHER	127,267.33	-	-	73,220.04	-	
		STRATEGY & POLICY ASST./TRADER/POLICY ANALYST/SPECIALIST, SR/EXP/PRN	157,569.86	20,279.96	-	10,586.17	703.0	
		HUMAN RESOURCES DIRECTOR/SR. DIRECTOR/CHIEF	106,291.00	31,187.06	-	14,639.73	347.7	7
		IT ASSISTANT/ANALYST/SPECIALIST/SR/EXP/PRN	162,454.63	20,661.64	•	2,000.00	-	
		SHARED SERVICES ANALYST/SPECIALIST, SR/EXP/PRN	142,655.50	12,064.89	-	4,546.35	2,126.6	
		GENERATION SR. MGR/MANAGER/SUPERVISOR	178,257.03	18,445.77	-	38,418.93	1,996.3	
		HUMAN RESOURCES ANALYST/SPECIALIST, SR/EXP/PRN	43,494.82	7,994.35	-	12,267.36	97.19	
		ELECTRIC OPERATIONS ANALYST/SPECIALIST, SR/EXP/PRN	177,124.34	22,955.86	-	5,500.00	6,404.2	
		CUSTOMER CARE AND CRE ANALYST/SPECIALIST, SR/EXP/PRN	151,440.00	13,069.35	-	657.56	1,782.2	
		CUSTOMER CARE AND CRE ANALYST/SPECIALIST, SR/EXP/PRN	135,805.46	11,732.30	-	4,325.86	2,632.2	
		SHARED SERVICES LAND AGENT/CONSULTANT/SENIOR/EXPERT/PRINCIPAL	123,630.48		-	13,674.60	511.6	0
		GENERATION PROTECT TECHNICIAN	124,600.01		-	51,292.37	-	
		GAS OPERATIONS SR. MGR/MANAGER/SUPERVISOR	125,219.91	14,064.79	-	43,936.87	2,535.1	8
		ELECTRIC OPERATIONS OPERATOR/DISPATCHER/OPERATOR/SR/EXP/PRN	95,298.87		-	174,916.82	-	
		CUSTOMER CARE AND CRE ANALYST/SPECIALIST, SR/EXP/PRN	181,166.30	23,782.47	-	1,767.48	4,291.0	9
		ELECTRIC OPERATIONS LINEMAN/TROUBLEMAN	125,193.91		-	106,835.96		_
		CUSTOMER CARE AND CRESS. PROGRAM/PROJECT MGR/MGR/SUPERVISOR	148,828.50	19,291.19	-		3,069.3	
		ELECTRIC OPERATIONS DIRECTOR/SR. DIRECTOR/CHIEF	158,963.35	35,129.59	11,095.02	13,500.00	1,286.1	
		GENERATION ANALYST/SPECIALIST, SR/EXP/PRN	155,728.00	13,475.47	-	23,697.24	1,188.1	7
		GENERATION SR. MGR/MANAGER/SUPERVISOR	165,118.50	17,117.62	-	41,472.42		_
		GAS OPERATIONS SR. MGR/MANAGER/SUPERVISOR	126,989.52	13,516.13	-	26,307.57	126.1	
		GAS OPERATIONS ANALYST/SPECIALIST, SR/EXP/PRN	82,803.51	9,823.92	-	1,794.19	1,190.9	7
		ELECTRIC OPERATIONS LINEMAN/TROUBLEMAN	56,118.56		-	43,723.13	-	
		ELECTRIC OPERATIONS ENGINEER/ASSOC/SR/EXP/PRN	131,078.35		-	10,011.67		
		ELECTRIC OPERATIONS ANALYST/SPECIALIST, SR/EXP/PRN	167,715.17	14,482.59		2,054.69	4,788.4	
		ELECTRIC OPERATIONS DIRECTOR/SR. DIRECTOR/CHIEF	202,223.07	76,069.06	10,363.17	1,800.00	5,443.3	
		GAS OPERATIONS SR. MGR/MANAGER/SUPERVISOR	153,881.34	15,952.67	-	2,676.24	3,599.7	8
		ELECTRIC OPERATIONS ESTIMATOR/SR/EXP/PRN	130,695.94		-	106,114.08	-	
		ELECTRIC OPERATIONS LINEMAN/TROUBLEMAN	102,572.42	-	-	168,386.90	-	
		SUPPLY CHAIN/MATERIALS ANALYST/SPECIALIST, SR/EXP/PRN	125,202.74	10,805.08	- 2247.40		41,337.3	3
		GENERATION SR. MGR/MANAGER/SUPERVISOR	196,262.46	25,431.49	2,247.48	-	1 <00.0	
		ELECTRIC OPERATIONS SR. MGR/MANAGER/SUPERVISOR	167,976.36	21,773.14	-	17,063.07	1,699.0	-1
		STRATEGY & POLICY ASST./TRADER/POLICY ANALYST/SPECIALIST, SR/EXP/PRN	11,887.68	-	-	1,607.93	- 10.7	
		ELECTRIC OPERATIONS LINEMAN/TROUBLEMAN	112,811.91	-	-	101,987.05	19.7	
		STRATEGY & POLICY ASST./TRADER/POLICY ANALYST/SPECIALIST, SR/EXP/PRN IT SR. MGR/MANAGER/SUPERVISOR	149,547.16 168,783.34	19,198.21 21,866.16	-	19,171.20 1,000.00	2,180.7 3,615.2	
				21,800.10	-			
		ELECTRIC OPERATIONS OPERATOR/DISPATCHER/OPERATOR/SR/EXP/PRN ELECTRIC OPERATIONS SR. MGR/MANAGER/SUPERVISOR	124,457.12 110,691.41	10,142.28	-	78,613.37 23,940.76	298.9 4,851.0	
				25,294.61	3,322.08			
		STRATEGY & POLICY ASST./TRADER/POLICY ANALYST/SPECIALIST, SR/EXP/PRN ELECTRIC OPERATIONS CREW FOREMAN/LEADER	188,592.00 134,814.58		3,322.08	7,214.80	133.5	4
		ELECTRIC OPERATIONS CREW FOREMAN/LEADER ELECTRIC OPERATIONS CREW FOREMAN/LEADER	134,814.58 127,971.08	-	-	14,457.04	228.5	:2
		ELECTRIC OPERATIONS CREW FOREMAN/LEADER ELECTRIC OPERATIONS INSPECTOR/OPERATOR	127,971.08		-	178,240.87	9,608,9	
		ELECTRIC OPERATIONS INSPECTOR/OPERATOR GAS OPERATIONS ANALYST/SPECIALIST, SR/EXP/PRN	126,324.37 127,135.50	- 16,472.79	-	226,951.49	.,	
		GAS OPERATIONS ANALYST/SPECIALIST, SR/EXP/PRN GENERATION SR. MGR/MANAGER/SUPERVISOR	127,135.50 163,255.28	16,472.79	-	28,692.32	14,179.7 275.6	
		ELECTRIC OPERATIONS ANALYST/SPECIALIST, SR/EXP/PRN	36,822.15	4,807.11	-	32,291.19	275.6 784.7	
		GENERATION INSTRUCTOR/TRAINER/TECHNICIAN/SR/EXP/PRN	127,678.66	4,607.11	-	133,352.40	764.7	0
		STRATEGY & POLICY SR. MGR/MANAGER/SUPERVISOR	160,590.00	20,844.09	-	4,761.77		
		CUSTOMER CARE AND CRE ANALYST/SPECIALIST, SR/EXP/PRN	141,518.01	19,318.86	8,119.05	10,285.72		
		ELECTRIC OPERATIONS ENGINEER/ASSOC/SR/EXP/PRN	128,728.63	17,316.60	6,117.05	350.00	440.2	14
		ELECTRIC OPERATIONS ENGINEER/ASSOC/SNEAT/FRIN ELECTRIC OPERATIONS OPERATOR/DISPATCHER/OPERATOR/SR/EXP/PRN	110,190.88	-	-	111,436.11	440.2	4
		ELECTRIC OPERATIONS OPERATOR DISPATCHER OPERATOR SR/EAP/FRN ELECTRIC OPERATIONS LINEMAN/TROUBLEMAN	110,711.47	•	-	122,554.49	25.13	10
		IT DIRECTOR/SR. DIRECTOR/CHIEF	82,716.33	28,865.99	5,749.11	28,788.93	849.9	
		ELECTRIC OPERATIONS COORDINATOR/SR/EXP/PRN	93,367.06	20,003.99	3,749.11	46,361.48	049.9.	2
		IT ASSISTANT/ANALYST/SPECIALIST/SR/EXP/PRN	168,217.50	14,532.41	-	1,500.00	1,220.8	เว
		HUMAN RESOURCES ANALYST/SPECIALIST, SR/EXP/PRN	140,408.07	13,934.62	-	2,600.00	276.4	
		GAS OPERATIONS ANALYST/SPECIALIST, SR/EXP/PRN	111,533.52	10,854.05	-	3,147.40	270.4	
		GAS/ELECTRIC OPERATIONS SPECIALIST, SR/EXP/PRN GAS/ELECTRIC OPERATIONS SPECIALIST/SR/EXP/PRN	111,533.52	10,854.05	-	58,237.18	138.0	м
		ELECTRIC OPERATIONS SPECIALIST/SR/EXP/PRN ELECTRIC OPERATIONS JOURNEYMAN/TECHNICIAN/SR/EXP/PRN	124,758.14		-	51,464.58	136.0	7
		ELECTRIC OPERATIONS JOURNEY MAN/ TECHNICIAN/SR/EXP/PRN CUSTOMER CARE AND CRE SR. MGR./MGR/SUPV/DIR/SR. DIR/CHIEF	124,758.14 202,889.92	32,170.00	7,298.10	4,258.24	2,925.1	12
		SHARED SERVICES SR. MGR/MANAGER/SUPERVISOR	171,231.00	22,186.18	2,963.88	4,328.69	2,020.6	
								40
		GENERATION ANALYST/SPECIALIST, SR/EXP/PRN	160,776.00	13,912.16	_,	19,952.85	2,931.2	

ME	INITIALS	OCCUPATION	BASE COMPENSATION PAYMENTS (1)	INCENTIVE PAYMENTS (2)	LONG TERM INCENTIVE PROGRAM PAYMENTS (3)	OTHER PAYMENTS (4)	EXPENSE REIMBURSEMENTS (5)	NOTES
		ELECTRIC OPERATIONS ENGINEER/SR/EXP/PRN	150,804.00	13,049.27	-	1,776.25		
		GENERATION ANALYST/SPECIALIST, SR/EXP/PRN	165,744.84	14,194.12	-	40,164.01	18,379.24	
		FINANCE AND RISK DIRECTOR/SR. DIRECTOR/CHIEF	187,194.96	63,471.47	7,477.20	578.91	6,461.83	
		GAS OPERATIONS ANALYST/SPECIALIST, SR/EXP/PRN	137,371.58	11,811.12	-	1,500.00	254.00	
		FINANCE AND RISK ASSISTANT/ANALYST/SPECIALIST, SR/EXP/PRN	43,336.32	6,957.69	-	14,453.23	667.36	
		ELECTRIC OPERATIONS ENGINEER/ASSOC/SR/EXP/PRN	128,730.86	-	-	76,801.28	159.12	
		FINANCE AND RISK ASSISTANT/ANALYST/SPECIALIST, SR/EXP/PRN ELECTRIC OPERATIONS LINEMAN/TROUBLEMAN	123,873.11	-	-	182,077.27	175.60	
		GAS OPERATIONS ANALYST/SPECIALIST, SR/EXP/PRN	160,402.00	13,869.00	-	5,121.69	10,085.51	
		STRATEGY & POLICY ASST./TRADER/POLICY ANALYST/SPECIALIST, SR/EXP/PRN	181,014.84	23,432.50	1,450.71	1,018.32	339.77	
		ELECTRIC OPERATIONS LINEMAN/TROUBLEMAN	107,307.96	23,432.30	1,450.71	53,312.81	337.11	
		ELECTRIC OPERATIONS LEAD TECHNICIAN/OPERATOR	153,118.50			32,676.63		
		GAS OPERATIONS/FINANCE AND RISK ENGINEER/SR/EXP/PRN	142,214.00	12,273.13	_		112.52	
		FINANCE AND RISK ASSISTANT/ANALYST/SPECIALIST, SR/EXP/PRN	102,756.87	8,178.00	-	2,350.00	320.00	
		GAS OPERATIONS ANALYST/SPECIALIST, SR/EXP/PRN	142,557.34	18,463.71	-	5,051.84	280.01	
		ELECTRIC OPERATIONS ANALYST/SPECIALIST, SR/EXP/PRN	138,006.68	-	-	101,630.85	3,611.72	
		ELECTRIC OPERATIONS LINEMAN/TROUBLEMAN	125,266.40	-	-	129,705.85	-	
		GAS OPERATIONS SR. MGR/MANAGER/SUPER VISOR	131,406.36	15,898.26	-	62,733.10	27,978.21	
		STRATEGY & POLICY ASST./TRADER/POLICY ANALYST/SPECIALIST, SR/EXP/PRN	108,402.51	9,192.66	-	2,592.76	-	
		STRATEGY & POLICY ASST./TRADER/POLICY ANALYST/SPECIALIST, SR/EXP/PRN	138,898.22	11,534.24	-	6,520.00	1,032.71	
		ELECTRIC OPERATIONS SR. MGR/MANAGER/SUPERVISOR	139,856.16	14,451.29	-	28,389.20	8,778.53	
		ELECTRIC OPERATIONS LINEMAN/TROUBLEMAN	118,798.82	-	-	113,881.87	-	
		GENERATION ANALYST/SPECIALIST, SR/EXP/PRN	135,596.00	11,725.23	-	22,316.43	-	
		ELECTRIC OPERATIONS SR. MGR/MANAGER/SUPERVISOR	151,065.88	15,658.55	-	132,550.22	-	
		ELECTRIC OPERATIONS SR. MGR/MANAGER/SUPERVISOR	151,817.46	15,730.45	-	8,537.55	13,645.34	
		GAS OPERATIONS ANALYST/SPECIALIST, SR/EXP/PRN	139,721.12	15,995.43	-	46,019.08	-	
		ELECTRIC OPERATIONS OPERATOR/DISPATCHER/OPERATOR/SR/EXP/PRN	105,751.03	•	-	165,291.20		
		ELECTRIC OPERATIONS ENGINEER/ASSOC/SR/EXP/PRN	131,767.34		-	50,078.56	79.46	
		ELECTRIC OPERATIONS ENGINEER/ASSOC/SR/EXP/PRN	122,926.36		-	48,260.27	-	
		IT ENGINEER/SR/EXP/PRN	106,733.66	12.024.51	-	- c 000 72	2 (72 1 (
		POWER GENERATION SR. MGR/MANAGER/SUPERVISOR GAS OPERATIONS ANALYST/SPECIALIST, SR/EXP/PRN	132,461.12 138,084.34	13,024.51	-	6,800.72 1,723.02	3,672.16 8,226.14	
		GAS OPERATIONS ANALYST/SPECIALIST, SR/EAP/PRN GAS OPERATIONS ANALYST/SPECIALIST, SR/EXP/PRN	180,868.86	11,930.45 23,444.27	-	500.00	91.26	
		CUSTOMER CARE AND CRE SR. PROGRAM/PROJECT MGR/MGR/SUPERVISOR	191,850.96	24,867.78	2,396.03	3,950.00	422.04	
		ELECTRIC OPERATIONS PROGRAM/PROJECT MGR/SR/EXP/PRN	151,590.59	13,900.59	2,396.03	14,432.02	1,141.29	
		ELECTRIC OPERATIONS ENGINEER/SR/EXP/PRN	150,804.00	13,059.99		2,035.00	1,141.27	
		GENERATION INSTRUCTOR/TRAINER/TECHNICIAN/SR/EXP/PRN	124,863.60	13,037.77		91,580.42		
		GAS OPERATIONS/FINANCE AND RISK ENGINEER/SR/EXP/PRN	128,102.22	10.944.20	_	456.68	303.62	
		IT ASSISTANT/ANALYST/SPECIALIST/SR/EXP/PRN	159,706.48	16,519.12	-	5,346.23	-	
		ELECTRIC OPERATIONS CREW FOREMAN/LEADER	58,495.85	-	-	94,060.35	_	
		IT SR. MGR/MANAGER/SUPERVISOR	159,072.04	16,488.59	-	2,500.00	-	
		GAS OPERATIONS ANALYST/SPECIALIST, SR/EXP/PRN	157,801.55	15,917.66	-	1,500.00	418.03	
		ELECTRIC OPERATIONS CREW FOREMAN/LEADER	129,583.10		-	124,745.52	-	
		IT SR. MGR/MANAGER/SUPERVISOR	185,524.96	24,041.40	716.40	6,000.00	403.06	
		ELECTRIC OPERATIONS CREW FOREMAN/LEADER	129,569.24	-	-	61,146.01	153.12	
		POWER GENERATION TECHNICIAN/OPERATOR/ENGINEER	114,721.28	-	-	112,997.96	-	
		ELECTRIC OPERATIONS SR. MGR/MANAGER/SUPERVISOR	143,000.04	14,848.76	-	100,432.33	226.57	
		IT ASSISTANT/ANALYST/SPECIALIST/SR/EXP/PRN	171,519.94	19,748.94	-	-	3,516.62	
		GENERATION SR. MGR/MANAGER/SUPERVISOR	178,467.46	18,501.48	-	77,822.57	14,207.45	
		FINANCE AND RISK ASSISTANT/ANALYST/SPECIALIST, SR/EXP/PRN	25,131.33	-	-	100.00	2,378.05	
		ELECTRIC OPERATIONS LINEMAN/TROUBLEMAN	123,992.31			99,854.16	3,320.04	
		CUSTOMER CARE AND CRESR. PROGRAM/PROJECT MGR/MGR/SUPERVISOR	125,391.90	16,955.04	3,564.09	13,475.00	179.82	
		ELECTRIC OPERATIONS ENGINEER/ASSOC/SR/EXP/PRN	67,817.35		-	34,146.48		
		CUSTOMER CARE ENGINEER/ASSOC/SR/EXP/PRN	111,267.91	4,259.38	-	11,178.91	1,394.20	
		ELECTRIC OPERATIONS CREW FOREMAN/LEADER	132,620.04	26 600 81	11 400.00	161,578.40	1.074.47	
		FINANCE AND RISK SR. MGR/MANAGER/SUPERVISOR	206,206.39	26,600.81	11,468.07	25.00	1,074.47	
		GENERATION INSTRUCTOR/SR/EXP/PRN	155,687.47	13,449.93 12,634.17	-	49,207.81	14 001 70	
		SHARED SERVICES ANALYST/SPECIALIST, SR/EXP/PRN ELECTRIC OPERATIONS ANALYST/SPECIALIST, SR/EXP/PRN	146,260.20 185,556.96	12,634.17 25,048.10	740.16	4,599.76 8 566.71	14,821.73	
		ELECTRIC OPERATIONS ANALYST/SPECIALIST, SR/EXP/PRN ELECTRIC OPERATIONS LINEMAN/TROUBLEMAN	185,556.96 129,031.50	25,048.10	749.16	8,566.71 140,734.46	6,774.80 496.80	
		ELECTRIC OPERATIONS LINEMAN/TROUBLEMAN ELECTRIC OPERATIONS ENGINEER/ASSOC/SR/EXP/PRN	129,031.50		-	33,013.95	490.80	
		HUMAN RESOURCES ANALYST/SPECIALIST, SR/EXP/PRN	164,703.46	21,337.60	2,883.51	4,000.88		
		ELECTRIC OPERATIONS COORDINATOR/SR/EXP/PRN	136,046.26	21,557.00	2,003.31	40,940.26		
		The state of the s	130,040.20	-	-	70,770.20	-	

NAME	INITIALS	OCCUPATION	BASE COMPENSATION PAYMENTS (1)	INCENTIVE PAYMENTS (2)	LONG TERM INCENTIVE PROGRAM PAYMENTS (3)	OTHER PAYMENTS (4)	EXPENSE REIMBURSEMENTS (5)	NOT
		GENERATION ANALYST/SPECIALIST, SR/EXP/PRN	140,076.00	12,120.97	-	4,112.37	-	
		ELECTRIC OPERATIONS LINEMAN/TROUBLEMAN	129,570.82		-	24,240.06	-	
		ELECTRIC OPERATIONS JOURNEYMAN/TECHNICIAN/SR/EXP/PRN	124,946.01	-	-	126,645.54	181.16	5
		GENERATION OPERATOR/PLANNER/SR	126,464.35		-	110,666.23	-	
		GAS OPERATIONS LEADER/FOREMAN	127,420.67		-	49,290.00	-	
		POWER GENERATION ANALYST/SPECIALIST, SR/EXP/PRN	148,421.54	12,824.96	-	-	4,104.26	5
		GENERATION PROCEDUE WRITER/PLANNER/SR/EXP/PRN	125,543.07	-	-	52,625.56	237.80)
		SUPPLY CHAIN/MATERIALS SR. MGR/MANAGER/SUPERVISOR	179,798.64	23,275.07	2,346.21	3,082.56	1,147.98	3
		ELECTRIC OPERATIONS ASSISTANT/ANALYST/SR/EXP/PRN	118,722.19	-	-	8,784.54	8,413.54	ļ
		GAS OPERATIONS SR. MGR/MANAGER/SUPERVISOR	147,716.30	15,212.06	-	5,553.46	1,824.24	Į.
		GAS OPERATIONS SR. MGR/MANAGER/SUPERVISOR	170,305.80	17,660.07	-	3,847.76	2,250.32	2
		GAS OPERATIONS ANALYST/SPECIALIST, SR/EXP/PRN	155,636.90	14,652.17	-	4,845.64	2,213.51	
		SHARED SERVICES SR. MGR/MANAGER/SUPERVISOR	148,922.76	15,440.66	-	6,377.62	14,959.63	3
		ELECTRIC OPERATIONS LINEMAN/TROUBLEMAN	132,085.89	-	-	87,659.55	_	
		ELECTRIC OPERATIONS ESTIMATOR/SR/EXP/PRN	101,288.53	-	_	53,627.63	_	
		GAS OPERATIONS ANALYST/SPECIALIST, SR/EXP/PRN	24,818.85	-	_		13.99)
		ELECTRIC OPERATIONS COORDINATOR/SR/EXP/PRN	130,028.80	_	-	13,964.83	_	
		ELECTRIC OPERATIONS SR. MGR/MANAGER/SUPERVISOR	155,359.16	22,751.01	_	41,212.79	9,934.52	
		ELECTRIC OPERATIONS COORDINATOR/SR/EXP/PRN	130,593.33	,	-	45,743.14	734.34	
		IT ASSISTANT/ANALYST/SPECIALIST/SR/EXP/PRN	124,165.93	13,050.35	_	9,362.77	738.58	
		CUSTOMER CARE AND CRE ANALYST/SPECIALIST, SR/EXP/PRN	173,796.00	15,038.80	-	608.14	3,630.34	
		ELECTRIC OPERATIONS ANALYST/SPECIALIST, SR/EXP/PRN	118,140.14	19,091.91	_	15,533.42	633.98	
		ELECTRIC OPERATIONS LINEMAN/TROUBLEMAN	109,950.07			113,433.80	033.70	,
		ELECTRIC OPERATIONS LINEMAN/TROUBLEMAN	113,170.36			171,497.33	99.76	
		IT PROGRAM/PROJECT MGR/SR/EXP/PRN	145,706.20	12,587.63		171,477.33	919.60	
		ELECTRIC OPERATIONS ANALYST/SPECIALIST, SR/EXP/PRN	120,667.51	10,519.60	_	21,566.18	35,774.19	
		ELECTRIC OPERATIONS ANALYST/SPECIALIST, SR/EXP/PRN ELECTRIC OPERATIONS ANALYST/SPECIALIST, SR/EXP/PRN	121,523.37	10,519.00	-	82,295.52	21,204.29	
		POWER GENERATION ANALYST/SPECIALIST, SR/EXP/PRN	189,293.30	24,536.25	358.20	3,566.00	6,233.22	
		SHARED SERVICES DIRECTOR/SR. DIRECTOR/CHIEF	225,279.54	79,580.37	21,443.83	3,482.95	4,510.18	
		GAS OPERATIONS ANALYST/SPECIALIST, SR/EXP/PRN			21,443.83	1,000.00		
			148,580.45	14,951.71	-	1,000.00	7,911.10	
		IT ASSISTANT/ANALYST/SPECIALIST/SR/EXP/PRN	140,412.35	12,130.93	-	13,135.25	2,853.16	
		IT SR. MGR/MANAGER/SUPERVISOR	146,492.35	19,159.13	-		2,535.24	
		ELECTRIC OPERATIONS SR. MGR/MANAGER/SUPERVISOR	156,300.66	16,186.59		43,709.25	153.43	
		ELECTRIC OPERATIONS SR. MGR/MANAGER/SUPERVISOR	182,615.20	23,664.34	4,334.22	24,200.00	5,098.35	
		GAS OPERATIONS ANALYST/SPECIALIST, SR/EXP/PRN	160,362.96	14,338.95	-	4,509.07	3,190.54	
		ELECTRIC OPERATIONS ENGINEER/ASSOC/SR/EXP/PRN	131,684.46		-	86,884.86	619.44	
		IT ASSISTANT/ANALYST/SPECIALIST/SR/EXP/PRN	152,612.70	13,364.52	-	2,701.11	540.00)
		ELECTRIC OPERATIONS LINEMAN/TROUBLEMAN	125,700.76	-	-	85,378.76	-	
		GAS OPERATIONS/FINANCE AND RISK ENGINEER/SR/EXP/PRN	140,976.00	12,166.29	-	819.84	347.40)
		ELECTRIC OPERATIONS SR. MGR/MANAGER/SUPERVISOR	144,975.84	15,029.45	•	10,797.57	-	
		ELECTRIC OPERATIONS ANALYST/SPECIALIST, SR/EXP/PRN	164,358.00	14,184.20	-	10,955.39	4,043.76	5
		ELECTRIC OPERATIONS LINEMAN/TROUBLEMAN	122,274.15	-	-	74,720.86	-	
		ELECTRIC OPERATIONS SR. MGR/MANAGER/SUPERVISOR	6,132.00		-		-	
		POWER GENERATION ANALYST/SPECIALIST, SR/EXP/PRN	153,041.28	13,684.28	-	5,326.03	6,920.32	2
		ELECTRIC OPERATIONS JOURNEYMAN/TECHNICIAN/SR/EXP/PRN	133,647.04	-	-	39,236.29		
		ELECTRIC OPERATIONS LINEMAN/TROUBLEMAN	137,358.49	-	-	123,726.66		
		ELECTRIC OPERATIONS ESTIMATOR/SR/EXP/PRN	123,496.42		-	7,656.61		
		STRATEGY & POLICY SR. MGR/MANAGER/SUPERVISOR	169,675.00	21,982.82	4,692.42	3,008.88		
		SHARED SERVICES ANALYST/SPECIALIST, SR/EXP/PRN	112,708.79	9,198.89	-	1,129.28	877.18	3
		IT ASSISTANT/ANALYST/SPECIALIST/SR/EXP/PRN	60,833.33	1,442.19	-	20,000.00	4,160.32	2
		SHARED SERVICES SR. MGR/MANAGER/SUPERVISOR	160,331.30	21,994.46	5,408.82	-	-	
		CUSTOMER CARE AND CRE ANALYST/SPECIALIST, SR/EXP/PRN	140,453.94	18,177.22	-	5,500.00	1,436.92	2
		CUSTOMER CARE AND CRE ANALYST/SPECIALIST, SR/EXP/PRN	158,176.50	20,102.38	-	3,998.09	150.00)
		IT ASSISTANT/ANALYST/SPECIALIST/SR/EXP/PRN	90,289.84	10,990.34	-	17,815.56	976.64	1
		GAS/ELECTRIC OPERATIONS SPECIALIST/SR/EXP/PRN	124,215.01			63,703.44	1,657.62	2
		GAS OPERATIONS ANALYST/SPECIALIST, SR/EXP/PRN	137,286.26	11,860.23	-	48,498.32	44,997.68	3
		ELECTRIC OPERATIONS ANALYST/SPECIALIST, SR/EXP/PRN	168,756.00	15,332.81	-	15,908.57	1,413.77	
		ELECTRIC OPERATIONS ANALYST/SPECIALIST, SR/EXP/PRN	146,700.00	19,041.19	_	5,000.00	2,309.33	
		SHARED SERVICES ANALYST/SPECIALIST, SR/EXP/PRN	140,574.86	12,134.81	-	845.74	17,359.12	
		ELECTRIC OPERATIONS ANALYST/SPECIALIST, SR/EXP/PRN	177,216.00	15,334.72	-	868.60	3,829.50	
		ELECTRIC OPERATIONS ANALYST/SPECIALIST, SR/EXP/PRN	126,613.34	10,926.51		4,000.00	5,027.50	
		SHARED SERVICES ANALYST/SPECIALIST, SR/EXP/PRN	139,428.00	12,064.89	-	400.00	5,366.81	
		STRATEGY & POLICY ASST/TRADER/POLICY ANALYST/SPECIALIST, SR/EXP/PRN	167,430.96	21,922.02	-	2.244.02	5,500.61	

ME	INITIALS	OCCUPATION	BASE COMPENSATION PAYMENTS (1)	INCENTIVE PAYMENTS (2)	LONG TERM INCENTIVE PROGRAM PAYMENTS (3)	OTHER PAYMENTS (4)	EXPENSE REIMBURSEMENTS (5)	NOTES
	GA	S OPERATIONS ANALYST/SPECIALIST, SR/EXP/PRN	152,319.30	12,885.44	-	4,919.31	3,473.13	
	ELE	ECTRIC OPERATIONS ANALYST/SPECIALIST, SR/EXP/PRN	174,709.86	22,639.93	-	-	-	
		ECTRIC OPERATIONS LINEMAN/TROUBLEMAN	106,710.05		-	60,375.49	450.23	
		ECTRIC OPERATIONS ANALYST/SPECIALIST, SR/EXP/PRN	116,278.93	9,661.67	-	4,229.00	-	
		S OPERATIONS ANALYST/SPECIALIST, SR/EXP/PRN	141,694.74	14,232.80	-	-	5,808.04	
		SR. MGR/MANAGER/SUPERVISOR	189,568.96	24,200.36	-	3,455.75	3,559.63	
		RATEGY & POLICY ASST./TRADER/POLICY ANALYST/SPECIALIST, SR/EXP/PRN	139,590.00	12,059.25	-	1,683.88	2,335.38	
		IANCE AND RISK DIRECTOR/SR. DIRECTOR/CHIEF	192,449.88	64,427.24	8,402.68	57.28	1,768.68	
		S OPERATIONS/FINANCE AND RISK ENGINEER/SR/EXP/PRN	132,312.00	11,423.51	-	512.32	1,119.98	
		S/ELECTRIC OPERATIONS SPECIALIST/SR/EXP/PRN	106,117.10	-	-	18,630.90	287.68	
		S OPERATIONS ANALYST/SPECIALIST, SR/EXP/PRN	140,992.80	12,200.30	-	24,977.42	1,963.20	
		STOMER CARE AND CRE SR. MGR./MGR/SUPV/DIR/SR. DIR/CHIEF	210,627.08	77,159.80	9,808.56	17,394.80	-	
		ECTRIC OPERATIONS ENGINEER/ASSOC/SR/EXP/PRN	132,346.35		-	119,545.28	-	
		NERATION INSTRUCTOR/TRAINER/TECHNICIAN/SR/EXP/PRN	107,700.30	-	-	74,077.29	-	
		ECTRIC OPERATIONS OPERATOR/DISPATCHER/OPERATOR/SR/EXP/PRN	95,269.66		-	29,961.15	933.40	
		NERAL COUNSEL ANALYST/SPECIALIST, SR/EXP/PRN	159,327.70	20,632.55	-		2,060.37	
		STOMER CARE AND CRE ANALYST/SPECIALIST, SR/EXP/PRN	129,726.96	11,201.29	-	14,545.09	4,947.99	
		NERATION SR. MGR/MANAGER/SUPERVISOR	167,566.66	17,371.41	-			
		ARED SERVICES ANALYST/SPECIALIST, SR/EXP/PRN	139,428.00	12,064.89	-	4,281.22	2,412.38	
		ASSISTANT/ANALYST/SPECIALIST/SR/EXP/PRN	133,496.36	11,618.15	-	2,659.24	11,899.49	
	ELE	ECTRIC OPERATIONS SR. MGR/MANAGER/SUPERVISOR	154,435.51	21,106.54	-	8,000.00	15,520.84	
		ECTRIC OPERATIONS INSPECTOR/OPERATOR	125,531.82	-	-	117,057.12		
	ELE	ECTRIC OPERATIONS SR. MGR/MANAGER/SUPERVISOR	149,702.20	15,511.27	-	16,448.18	2,286.67	
	GA	S OPERATIONS SR. MGR/MANAGER/SUPERVISOR	130,931.08	13,031.83	-	3,000.00	-	
	SH	ARED SERVICES SR. MGR/MANAGER/SUPERVISOR	128,914.84	13,367.98	-	2,302.52	1,861.68	
	ELE	ECTRIC OPERATIONS LINEMAN/TROUBLEMAN	126,856.32		-	75,499.04	1,085.76	
	ELE	ECTRIC OPERATIONS SR. MGR/MANAGER/SUPERVISOR	171,391.70	22,158.87	-	6,693.15	3,640.62	
	CU	STOMER CARE AND CRE SR. MGR./MGR/SUPV/DIR/SR. DIR/CHIEF	190,320.00	64,423.55	10,019.06		15,721.68	
	IT I	DIRECTOR/SR. DIRECTOR/CHIEF	247,263.30	84,030.28	31,340.13	20,239.85	2,965.82	
	IT A	ASSISTANT/ANALYST/SPECIALIST/SR/EXP/PRN	151,029.00	13,504.36	-	8,275.73	1,705.50	
	ELE	ECTRIC OPERATIONS CREW FOREMAN/LEADER	124,754.99		-	135,946.41	316.44	
	GA	S OPERATIONS ANALYST/SPECIALIST, SR/EXP/PRN	112,142.42	11,710.59	-	500.00	1,360.10	
	ELE	ECTRIC OPERATIONS ANALYST/SPECIALIST, SR/EXP/PRN	126,848.54	10,962.01	-	1,050.98	-	
	GE	NERAL COUNSEL SENIOR COUNSEL	203,928.26	76,208.48	_	1,969.43	566.13	
	ELE	ECTRIC OPERATIONS SR. MGR/MANAGER/SUPERVISOR	43,763.89	5,187.71		18,260.46	150.71	
	SH	ARED SERVICES PROGRAM/PROJECT MGR/SR/EXP/PRN	125,875.00		_	554.40	17,461.55	
	ELE	ECTRIC OPERATIONS LINEMAN/TROUBLEMAN	131,298.64		_	89,922.99	_	
		ECTRIC OPERATIONS LINEMAN/TROUBLEMAN	118,246.22		_	106,841.99	98.60	
	ELE	ECTRIC OPERATIONS CREW FOREMAN/LEADER	119,103.12	-	_	6,685.67	1,325.62	
	SHA	ARED SERVICES PLANNER/SR/EXP/PRN	129,360.50	11,213.89	_	5,424.37	1,151.74	
		ASSISTANT/ANALYST/SPECIALIST/SR/EXP/PRN	171,506.04	22,251.73	-	655.52	823.64	
		S OPERATIONS SR. MGR/MANAGER/SUPERVISOR	144,053.60	13,963.80	-	25,625.67	1,219.23	
		ECTRIC OPERATIONS COORDINATOR/SR/EXP/PRN	117,374.16		_	189,829.50	1,443.24	
		ECTRIC OPERATIONS LINEMAN/TROUBLEMAN	128,936.80		-	135,207.63		
		ECTRIC OPERATIONS LINEMAN/TROUBLEMAN	109,015.53		-	225,096.19		
		ECTRIC OPERATIONS CREW FOREMAN/LEADER	117,446.44		-	89,745.22	46.00	
		ECTRIC OPERATIONS ANALYST/SPECIALIST, SR/EXP/PRN	126,120.64	11,893.96	_	17,066.80	1,569.21	
		ECTRIC OPERATIONS ESTIMATOR/SR/EXP/PRN	101,718.68	11,075.70	-	24,137.84	51.74	
		ECTRIC OPERATIONS ANALYST/SPECIALIST, SR/EXP/PRN	167,870.00	15,170.56	_	57,732.30	474.44	
		ECTRIC OPERATIONS ANALYST/SPECIALIST, SR/EXP/PRN	151,724.86	13,105.87		12,148.50	20,489.18	
		S OPERATIONS ANALYST/SPECIALIST, SR/EXP/PRN	115,677.23	15,105.57	_	28,222.02	20,103.10	
		S OPERATIONS LEADER/FOREMAN	123,346.95			82,745.70		
		NERATION INSTRUCTOR/SR/EXP/PRN	177,867.96	18,459.18		99,522.66		
		MAN RESOURCES DIRECTOR/SR. DIRECTOR/CHIEF	215,013.86	78,162.15	23,431.23	9,100.00	573.26	
		S OPERATIONS LEAD/INSPECTOR	122,919.13	76,102.13	23,431.23	28,860.21	58.00	
		RATEGY & POLICY SR. MGR/MANAGER/SUPERVISOR	187,162.14	23,871.75	10,556.19	5,517.76	540.00	
		STOMER CARE AND CRE SR. MGR./MGR/SUPV/DIR/SR. DIR/CHIEF	194,749.96	64,993.05	7,298.10	11,545.76	5,477.26	
		STOMER CARE AND CRESK, MGR/MGR/SUPV/DIR/SR, DIR/CHIEF WER GENERATION ANALYST/SPECIALIST, SR/EXP/PRN	158,061.96	21,199.81	7,298.10	5,951.55	2,259.50	
					/16.40			
		S OPERATIONS ANALYST/SPECIALIST, SR/EXP/PRN	154,376.55	13,175.70	-	8,973.47	3,841.42	
		ECTRIC OPERATIONS ANALYST/SPECIALIST, SR/EXP/PRN	126,931.53	10,822.53	-	6.93	2,080.82	
		RATEGY & POLICY SR. MGR/MANAGER/SUPERVISOR	43,355.33	7,965.06	2,883.51	13,687.63	-	
		PPLY CHAIN/MATERIALS ANALYST/SPECIALIST, SR/EXP/PRN	141,813.96	18,386.90	-	- 	-	
	CU	STOMER CARE AND CRE ANALYST/SPECIALIST, SR/EXP/PRN	163,638.34	21,194.07	1,481.94	500.00	12,168.85	

T NAME	INITIALS	OCCUPATION	BASE COMPENSATION PAYMENTS (1)	INCENTIVE PAYMENTS (2)	LONG TERM INCENTIVE PROGRAM PAYMENTS (3)	OTHER PAYMENTS (4)	EXPENSE REIMBURSEMENTS (5)	NOTES
		T DIRECTOR/SR. DIRECTOR/CHIEF	191,170.70	27,534.83	-	4,500.00	3,174.80	
		IT SR. MGR/MANAGER/SUPERVISOR	174,018.30	22,538.45	3,111.75	500.00	2,144.19	
		ELECTRIC OPERATIONS ANALYST/SPECIALIST, SR/EXP/PRN	129,285.36	11,169.03	-	4,382.93		
		ELECTRIC OPERATIONS ANALYST/SPECIALIST, SR/EXP/PRN	2,009.60	-	-	-		
		GAS OPERATIONS ANALYST/SPECIALIST, SR/EXP/PRN	144,468.36	12,364.42	-	2,250.00	5,475.68	
		ELECTRIC OPERATIONS LINEMAN/TROUBLEMAN	105,696.79		-	42,261.17	-	
		ELECTRIC OPERATIONS LINEMAN/TROUBLEMAN ELECTRIC OPERATIONS SR. MGR/MANAGER/SUPERVISOR	122,434.76 146,475.04	4,906.33	-	85,143.38 95,019.30	-	
		ELECTRIC OPERATIONS SR. MGR/MANAGER/SUPERVISOR ELECTRIC OPERATIONS LINEMAN/TROUBLEMAN	146,475.04	4,906.33	-	138,593.28	689.62	
		ELECTRIC OPERATIONS LINEMAN/TROUBLEMAN ELECTRIC OPERATIONS JOURNEYMAN/TECHNICIAN/SR/EXP/PRN	133,132.65	•	-	6,927.45	089.02	
		ELECTRIC OPERATIONS JOURNE I MAIN TECHNICIAN/SK/EAF/FRN ELECTRIC OPERATIONS LINEMAN/TROUBLEMAN	122,964.64	•	-	211,724.96	1,852.49	
		FINANCE AND RISK DIRECTOR/SR. DIRECTOR/CHIEF	200,130.80	76,120.55	-	3,000.00	1,632.49	
		T ADMINISTRATOR/SPECIALIST/SR/EXP/PRN	121,445.17	11,155.41		3,763.86		
		GAS OPERATIONS PROGRAM/PROJECT MGR/SR/EXP/PRN	142,702.00	12,931.00		7,535.10		
		T ASSISTANT/ANALYST/SPECIALIST/SR/EXP/PRN	144,794.64	12,508.90	_	271.64	659.97	
		ELECTRIC OPERATIONS ENGINEER/ASSOC/SR/EXP/PRN	123,633.84	12,500.50	_	35,797.83	332.92	
		ELECTRIC OPERATIONS JOURNEYMAN/TECHNICIAN/SR/EXP/PRN	132,618.25		_	15,027.17	-	
		CUSTOMER CARE AND CRE ANALYST/SPECIALIST, SR/EXP/PRN	134,691.64	11,635.47	-	1,000.00	2,539.77	
		GAS OPERATIONS CREW FOREMAN/LEADER	117,899.08		-	73,172.91	2,00,000	
		ELECTRIC OPERATIONS CREW FOREMAN/LEADER	126,516.51		-	131,125.13	296.96	
		ELECTRIC OPERATIONS ANALYST/SPECIALIST, SR/EXP/PRN	131,936.83	12,026.52	-	4,208.90	12,518.86	
		ELECTRIC OPERATIONS COORDINATOR/SR/EXP/PRN	79,284.16	· ·	-	24,520.56		
		IT ASSISTANT/ANALYST/SPECIALIST/SR/EXP/PRN	136,895.12	11,826.44	-	3,382.93	1,139.94	
		ELECTRIC OPERATIONS SR. MGR/MANAGER/SUPERVISOR	151,827.36	15,743.92	-	302,216.35	9,982.29	
		ELECTRIC OPERATIONS SR. MGR/MANAGER/SUPERVISOR	179,830.76	25,309.26	-	390.96	1,187.64	
		GENERATION ANALYST/SPECIALIST, SR/EXP/PRN	201,634.71	26,157.13	4,334.22	3,896.00	5,789.90	
		ELECTRIC OPERATIONS ANALYST/SPECIALIST, SR/EXP/PRN	159,770.00	13,796.08	-	863.74	17.20	
		ELECTRIC OPERATIONS LINEMAN/TROUBLEMAN	10,335.28		-	15,775.44	-	
		GENERAL COUNSEL SENIOR COUNSEL	198,058.59	78,347.77	14,795.31	26,896.50	-	
		ELECTRIC OPERATIONS ANALYST/SPECIALIST, SR/EXP/PRN	112,190.35	12,767.84	-	22,435.79	3,385.09	
		ELECTRIC OPERATIONS LINEMAN/TROUBLEMAN	113,992.29	-	-	133,172.05	401.44	
		GENERAL COUNSEL ANALYST/SPECIALIST, SR/EXP/PRN	132,171.24	17,042.19	-	500.00	1,103.77	
		GAS/ELECTRIC OPERATIONS SPECIALIST/SR/EXP/PRN	117,120.50		-	17,070.86	227.36	
		ELECTRIC OPERATIONS ENGINEER/ASSOC/SR/EXP/PRN	125,429.67		-	31,577.82	-	
		GENERATION TECHNICIAN/OPERATOR	41,105.97		-	40,562.77	-	
		ELECTRIC OPERATIONS LINEMAN/TROUBLEMAN	100,981.68		-	77,783.10		
		GENERATION SR. MGR/MANAGER/SUPERVISOR	133,886.51	10,037.63	-	19,615.26	122.00	
		SHARED SERVICES LAND AGENT/CONSULTANT/SENIOR/EXPERT/PRINCIPAL	124,375.39	-	-	2,864.40	2,538.66	
		STRATEGY & POLICY DIRECTOR/SR. DIRECTOR/CHIEF	196,638.86	66,096.98	7,836.93	8,719.32	540.00	
		GAS OPERATIONS ANALYST/SPECIALIST, SR/EXP/PRN	187,942.50	24,366.38	749.16	1,250.00	952.50	
		ELECTRIC OPERATIONS LINEMAN/TROUBLEMAN ELECTRIC OPERATIONS SR. MGR/MANAGER/SUPERVISOR	125,522.01	13,931.53	-	129,849.68	465.27	
			138,000.00		-	6,850.00		
		CUSTOMER CARE AND CRE SR. PROGRAM/PROJECT MGR/MGR/SUPERVISOR CUSTOMER CARE AND CRE SR. PROGRAM/PROJECT MGR/MGR/SUPERVISOR	139,242.78 149,704.66	12,029.26 15,519.67	-	2,311.98 1,123.20	893.58 911.60	
		STRATEGY & POLICY ASST/TRADER/POLICY ANALYST/SPECIALIST, SR/EXP/PRN	149,704.66	15,519.67	-	1,123.20	911.00	
		ELECTRIC OPERATIONS JOURNEYMAN/TECHNICIAN/SR/EXP/PRN	124,547.02	11,198.36	-	38,118.02		
		ELECTRIC OPERATIONS JOURNE I MAIN TECHNICIAN/SK/EAF/FRN ELECTRIC OPERATIONS SR. MGR/MANAGER/SUPERVISOR	139,769.84	14,485.94	-	43,078.86	19,129.63	
		ELECTRIC OPERATIONS SR: MODEMANAGEN SOFER VISION ELECTRIC OPERATIONS CREW FOREMAN/LEADER	138,995.07	14,463.74		184,267.32	19,129.03	
		ELECTRIC OPERATIONS LINEMAN/TROUBLEMAN	108,837.45		-	103,096.27		
		ELECTRIC OPERATIONS ANALYST/SPECIALIST, SR/EXP/PRN	146,089.34	12,620.73	-	1,000.00	2,624.65	
		ELECTRIC OPERATIONS CREW FOREMAN/LEADER	136,594.09	-	-	116,620.33	2,02 1100	
		T DIRECTOR/SR. DIRECTOR/CHIEF	180,006.24	25,960.27	3,649.73	9,800.00	402.04	
		ELECTRIC OPERATIONS LINEMAN/TROUBLEMAN	121,127.19	-	-	153,231.91	-	
		ELECTRIC OPERATIONS CREW FOREMAN/LEADER	86,269.97		-	36,108.38		
		ELECTRIC OPERATIONS ESTIMATOR/SR/EXP/PRN	123,056.31		-	55,709.60		
		GAS OPERATIONS ESTIMATOR/SR/EXP/PRN	118,912.98		-	70,092.64		
		T ASSISTANT/ANALYST/SPECIALIST/SR/EXP/PRN	124,885.03	10,154.11	-	737.51		
		FINANCE AND RISK ASSISTANT/ANALYST/SPECIALIST, SR/EXP/PRN	132,635.73	16,853.38	-	3,000.00	3,614.57	
		SUPPLY CHAIN/MATERIALS ANALYST/SPECIALIST, SR/EXP/PRN	142,880.20	12,340.23	-	-	3,236.82	
		GENERATION INSTRUCTOR/TRAINER/TECHNICIAN/SR/EXP/PRN	127,081.02		-	86,919.67	1,366.80	
		ELECTRIC OPERATIONS LINEMAN/TROUBLEMAN	123,451.33		-	100,394.41	386.87	
		GAS OPERATIONS ANALYST/SPECIALIST, SR/EXP/PRN	153,102.80	19,838.90	-	13,882.93	-	
		GAS OPERATIONS PROGRAM/PROJECT MGR/SR/EXP/PRN	150,804.00	13,701.73	-	17,283.56	6,151.23	

ME	INITIALS	OCCUPATION	BASE COMPENSATION PAYMENTS (1)	INCENTIVE PAYMENTS (2)	LONG TERM INCENTIVE PROGRAM PAYMENTS (3)	OTHER PAYMENTS (4)	EXPENSE REIMBURSEMENTS (5)	NOTES
		GENERATION SR. MGR/MANAGER/SUPERVISOR	154,714.31	16,037.32	-	123,235.99	-	
		POWER GENERATION TECHNICIAN/OPERATOR/ENGINEER	120,223.25		-	32,093.76	549.3	2
		ELECTRIC OPERATIONS ANALYST/SPECIALIST, SR/EXP/PRN	168,756.00	15,351.49	-	11,246.10	529.20	
		CUSTOMER CARE AND CRE ANALYST/SPECIALIST, SR/EXP/PRN	149,464.86	19,368.53	-	3,507.80	1,178.1	
		ELECTRIC OPERATIONS OPERATOR/DISPATCHER/OPERATOR/SR/EXP/PRN	105,405.94		•	217,341.31	337.6	
		ELECTRIC OPERATIONS SR. MGR/MANAGER/SUPERVISOR	132,569.24	13,743.28	-	9,087.97	7,564.3	5
		SAFETY, HEALTH, ECAP & DOT ASSISTANT/ANALYST/SPECIALIST, SR/EXP/PRN	132,035.86	11,407.86	-	2,050.00		
		GAS OPERATIONS SR. MGR/MANAGER/SUPERVISOR	115,382.73	9,998.90	-	20,669.74	3,406.8	
		IT ASSISTANT/ANALYST/SPECIALIST/SR/EXP/PRN	150,340.37	13,481.91		3,800.00	587.4	
		ELECTRIC OPERATIONS DIRECTOR/SR. DIRECTOR/CHIEF	203,656.36	76,638.19	20,939.29	3,000.00	8,926.3	
		GENERAL COUNSEL SENIOR COUNSEL	215,708.36	78,258.10	21,190.03	802.88	3,133.0	3
		STRATEGY & POLICY ASST./TRADER/POLICY ANALYST/SPECIALIST, SR/EXP/PRN	146,210.20	12,634.54	-	-	-	
		GAS OPERATIONS ANALYST/SPECIALIST, SR/EXP/PRN	167,988.42	14,318.50				_
		SHARED SERVICES SR. MGR/MANAGER/SUPERVISOR	176,415.50	22,860.95	5,098.23	2,178.75	8,374.5	
		GENERATION SR. MGR/MANAGER/SUPERVISOR	132,904.70	13,778.05	-	10,854.14	1,221.8	
		ELECTRIC OPERATIONS SR. MGR/MANAGER/SUPERVISOR	142,368.84	14,763.12	-	90,567.15	1,697.3	
		POWER GENERATION ENGINEER/ASSOC/SR/EXP/PRN	142,312.00	12,310.74	-	7,229.65	7,690.9	0
		ELECTRIC OPERATIONS ANALYST/SPECIALIST, SR/EXP/PRN	-	•		•		
		ELECTRIC OPERATIONS LINEMAN/TROUBLEMAN	119,762.50	•		107,114.77	1,090.5	
		GAS OPERATIONS SR. MGR/MANAGER/SUPERVISOR	155,732.16	16,131.88	-	15,535.62	31,614.8	0
		GAS OPERATIONS SR. MGR/MANAGER/SUPERVISOR	112,625.78	9,514.72	-	4,500.00		
		POWER GENERATION ANALYST/SPECIALIST, SR/EXP/PRN	128,646.00	10,837.40	-	-	2,089.89	
		ELECTRIC OPERATIONS ANALYST/SPECIALIST, SR/EXP/PRN	121,540.78	15,710.15	-	60,572.70	10,538.2	8
		IT ASSISTANT/ANALYST/SPECIALIST/SR/EXP/PRN	178,645.86	23,156.13	-	1,000.00	-	
		IT ASSISTANT/ANALYST/SPECIALIST/SR/EXP/PRN	127,737.01	11,700.83	-	8,158.10	-	
		GAS/ELECTRIC OPERATIONS SPECIALIST/SR/EXP/PRN	118,684.88		-	50,788.57	3,696.6	2
		ELECTRIC OPERATIONS SR. MGR/MANAGER/SUPERVISOR	131,613.50	13,458.65	-	15,618.12	5,433.9	9
		ELECTRIC OPERATIONS CREW FOREMAN/LEADER	129,414.98		-	105,748.49	-	
		GAS/ELECTRIC OPERATIONS SPECIALIST/SR/EXP/PRN	127,317.67		-	68,670.22	5,079.9	9
		ELECTRIC OPERATIONS LINEMAN/TROUBLEMAN	126,743.69	-	-	87,320.38	-	
		GENERATION TECHNICIAN/OPERATOR	30,311.40		-	33,082.44	-	
		GAS OPERATIONS ANALYST/SPECIALIST, SR/EXP/PRN	131,705.36	11,272.29	-	15,256.55	794.4	5
		ELECTRIC OPERATIONS LINEMAN/TROUBLEMAN	110,079.97		-	131,111.03	-	
		GAS OPERATIONS SR. MGR/MANAGER/SUPERVISOR	130,310.46	13,506.97	-	15,118.82	17,476.8	3
		ELECTRIC OPERATIONS SR. MGR/MANAGER/SUPERVISOR	143,733.34	18,623.83	-	-	11,116.8	5
		ELECTRIC OPERATIONS ANALYST/SPECIALIST, SR/EXP/PRN	125,784.00	10,884.25	-	120.94	-	
		ELECTRIC OPERATIONS SR. MGR/MANAGER/SUPERVISOR	152,881.11	20,316.76	-	10,259.60	2,619.4	5
		ELECTRIC OPERATIONS LINEMAN/TROUBLEMAN	126,356.53		-	82,824.12	135.0	0
		GENERATION ANALYST/SPECIALIST, SR/EXP/PRN	125,464.75	10,782.38	-	20,859.92	-	
		SAFETY, HEALTH, ECAP & DOT SR. MGR/MANAGER/SUPERVISOR	128,389.22	13,289.29	-	3,500.00	7,989.3	2
		SHARED SERVICES LAND AGENT/CONSULTANT/SENIOR/EXPERT/PRINCIPAL	111,646.05	11,371.26	-	1,723.85	4,411.7	8
		FINANCE AND RISK SR. MGR/MANAGER/SUPERVISOR	155,235.86	20,902.67	2,947.50	9,568.50	343.5	
		ELECTRIC OPERATIONS LINEMAN/TROUBLEMAN			· -			
		GENERATION CONTROL TECHNICIAN	13,485.48	-	_	14,718.47	_	
		GENERATION ANALYST/SPECIALIST, SR/EXP/PRN	134,866.00	11,666.17	_	27,561.73	_	
		SHARED SERVICES LAND AGENT/CONSULTANT/SENIOR/EXPERT/PRINCIPAL	110,509.92	-	-	4,527.60	6,065.8	4
		ELECTRIC OPERATIONS SR. MGR/MANAGER/SUPERVISOR	151,698.32	20,988.34	_		1,772.5	
		ELECTRIC OPERATIONS ESTIMATOR/SR/EXP/PRN	118,591.85	· -	_	21,088.27	_	
		GAS OPERATIONS SR. MGR/MANAGER/SUPERVISOR	164,702.82	21,328.15	1,123.74		253.1	7
		ELECTRIC OPERATIONS ENGINEER/ASSOC/SR/EXP/PRN	133,405.39	· -	· ·	76,405.71	_	
		ELECTRIC OPERATIONS ESTIMATOR/SR/EXP/PRN	111,891.04	-	-	22,680.35	101.8	7
		GENERATION LEAD/FOREMAN	128,314.25	-	-	196,854.58	87.9	3
		ELECTRIC OPERATIONS SR. MGR/MANAGER/SUPERVISOR	150,277.20	15,578.22	-	36,693.04	10,966.10	
		GENERATION PROCEDUE WRITER/PLANNER/SR/EXP/PRN	143,984.24	· -	-	43,011.18		
		CUSTOMER CARE AND CRE ANALYST/SPECIALIST, SR/EXP/PRN	142,472.83		-	45,143.56	1,299.20	0
		STRATEGY & POLICY ASST./TRADER/POLICY ANALYST/SPECIALIST, SR/EXP/PRN	36,497.36	8,218.45	-	3,339.58	-	
		ELECTRIC OPERATIONS LINEMAN/TROUBLEMAN	124,512.67	-,0.10	_	120,470.48	270.2	3
		GENERATION ANALYST/SPECIALIST, SR/EXP/PRN	138,376.63	14,191.02		31,556.64	270.2	-
		ELECTRIC OPERATIONS ANALYST/SPECIALIST, SR/EXP/PRN	11,250.00	14,171.02		J1,JJ0.04		
		ELECTRIC OPERATIONS ANALYST/SPECIALIST, SR/EXP/PRN ELECTRIC OPERATIONS ANALYST/SPECIALIST, SR/EXP/PRN	135,134.96	11,611.83	-	8,263.50	714.5	9
				18,512.12	-	37,703.98	112.6	
		GENERATION SR. MGR/MANAGER/SUPERVISOR GENERATION SR. MGR/MANAGER/SUPERVISOR	178,570.04 151,202.04	15,650.61	-	43,833.63	112.0	/

ΙE	INITIALS	OCCUPATION	BASE COMPENSATION PAYMENTS (1)	INCENTIVE PAYMENTS (2)	LONG TERM INCENTIVE PROGRAM PAYMENTS (3)	OTHER PAYMENTS (4)	EXPENSE REIMBURSEMENTS (5)	NOTES
		ELECTRIC OPERATIONS LINEMAN/TROUBLEMAN	103,054.52	-	-	73,910.31	435.04	
		ELECTRIC OPERATIONS SR. MGR/MANAGER/SUPERVISOR	90,661.33	14,486.05	-	20,165.33	8,497.01	
		ELECTRIC OPERATIONS LINEMAN/TROUBLEMAN	130,087.03		-	86,021.13	-	
		STRATEGY & POLICY SR. MGR/MANAGER/SUPERVISOR	174,295.84	22,586.27	1,661.04	4,020.00	1,589.14	
		ELECTRIC OPERATIONS OPERATOR/DISPATCHER/OPERATOR/SR/EXP/PRN	135,576.62		-	81,016.67	720.18	
		ELECTRIC OPERATIONS SR. MGR/MANAGER/SUPERVISOR	125,496.50	13,024.07	-	2,000.00	5,861.37	
		SHARED SERVICES ANALYST/SPECIALIST, SR/EXP/PRN	125,474.34	10,824.72	-	4,155.71	754.30	
		GAS OPERATIONS LEADER/CREW/FOREMAN	130,974.72		-	34,885.15	220.80	
		FINANCE AND RISK DIRECTOR/SR. DIRECTOR/CHIEF	187,687.26	54,703.24	4,334.22		1,499.99	
		CUSTOMER CARE AND CRE SR. PROGRAM/PROJECT MGR/MGR/SUPERVISOR	149,408.32	15,032.75	-	1,025.00	71.42	
		GENERATION LEAD/FOREMAN	125,258.71		-	145,826.81	-	
		ELECTRIC OPERATIONS SR. MGR/MANAGER/SUPERVISOR	153,519.96	17,003.88	•	49,488.32	-	
		GENERATION PROCEDUE WRITER/PLANNER/SR/EXP/PRN	137,585.41		-	51,003.61	-	
		POWER GENERATION ANALYST/SPECIALIST, SR/EXP/PRN	72,981.30	6,574.22	•	2,000.00	111.76	
		ELECTRIC OPERATIONS LINEMAN/TROUBLEMAN	104,641.10		-	218,066.90	30.00	
		ELECTRIC OPERATIONS CREW FOREMAN/LEADER	136,682.28	-	-	12,632.13	-	
		ELECTRIC OPERATIONS ANALYST/SPECIALIST, SR/EXP/PRN	141,272.38	16,240.71	-	1,500.00	671.08	
		STRATEGY & POLICY ASST./TRADER/POLICY ANALYST/SPECIALIST, SR/EXP/PRN	170,911.30	19,718.89	-	7,025.00	1,286.56	
		GAS OPERATIONS ANALYST/SPECIALIST, SR/EXP/PRN	146,632.48	12,506.57	-	1,144.62	2,511.67	
		ELECTRIC OPERATIONS ENGINEER/ASSOC/SR/EXP/PRN	135,837.93	-	-	151,888.08	-	
		ELECTRIC OPERATIONS ESTIMATOR/SR/EXP/PRN	121,439.47	-	-	118,568.19	-	
		IT DIRECTOR/SR. DIRECTOR/CHIEF	233,398.14	82,710.25	28,026.20	1,500.00	1,621.04	
		POWER GENERATION PROGRAM/PROJECT MGR/SR/EXP/PRN	147,228.00	12,881.39	-	26,324.50	10,463.74	
		STRATEGY & POLICY ASST./TRADER/POLICY ANALYST/SPECIALIST, SR/EXP/PRN	121,818.58	16,610.36	2,793.76	4,520.00	5,284.63	
		GAS OPERATIONS ENGINEER/ASSOC/SR/EXP/PRN	125,874.82	-	-	86,608.55	9.99	
		GAS OPERATIONS ENGINEER/ASSOC/SR/EXP/PRN	117,393.69	-	-	62,134.76	102.69	
		IT ASSISTANT/ANALYST/SPECIALIST/SR/EXP/PRN	144,839.44	18,769.14	-	1,154.81	-	
		GAS OPERATIONS SR. MGR/MANAGER/SUPERVISOR	141,014.16	14,611.06	-	17,815.59	3,659.70	
		GENERATION ENGINEER/SR/EXP/PRN	132,100.53	11,482.63	-	34,965.80	8,796.51	
		CUSTOMER CARE AND CRE ANALYST/SPECIALIST, SR/EXP/PRN	193,712.30	25,109.05	3,380.40	-	8,227.65	
		POWER GENERATION OPERATOR/DISPATCHER	122,862.09		-	62,255.76	-	
		ELECTRIC OPERATIONS SR. MGR/MANAGER/SUPERVISOR	173,243.86	17,962.34	-	6,009.80	3,231.14	
		ELECTRIC OPERATIONS LINEMAN/TROUBLEMAN	118,911.95		-	171,461.52	963.90	
		STRATEGY & POLICY ASST./TRADER/POLICY ANALYST/SPECIALIST, SR/EXP/PRN	146,786.92	18,762.87	_	7,475.00	2,718.28	
		FINANCE AND RISK DIRECTOR/SR. DIRECTOR/CHIEF	221,848.80	79,122.53	23,923.46	15,000.00	4,770.10	
		ELECTRIC OPERATIONS ANALYST/SPECIALIST, SR/EXP/PRN	137,955.90	13.620.46	_	69,161.81	28,261.70	
		GENERATION SR. MGR/MANAGER/SUPERVISOR	126,945.00	13,153.30	_	54,853.71	2,938.58	
		ELECTRIC OPERATIONS ESTIMATOR/SR/EXP/PRN	121,797.75			7,527.75	_,	
		CUSTOMER CARE AND CRE ANALYST/SPECIALIST, SR/EXP/PRN	160,776.00	13,912.15	_	225.00	456.79	
		GENERAL COUNSEL ANALYST/SPECIALIST, SR/EXP/PRN	141,170.70	12,208.95	_		-	
		CUSTOMER CARE AND CRE ANALYST/SPECIALIST, SR/EXP/PRN	125,087.64	10,792.37		3,433.76	732.98	
		ELECTRIC OPERATIONS ANALYST/SPECIALIST, SR/EXP/PRN	125,784.00	10,884.25	-	1,380.47	4,318.70	
		ELECTRIC OPERATIONS ANALYST/SPECIALIST, SIVEAF/FRIN	123,784.00	10,942.24	-	8,147.60	9,745.39	
		ELECTRIC OPERATIONS PROGRAM/PROJECT MOR/SR/EAF/PRIN	123,321.00	10,942.24	-	271.08	9,743.39	
		ELECTRIC OPERATIONS SR. MGR/MANAGER/SUPERVISOR	151,200.00	19,562.99	_	5,561.53	4,425.93	
		GAS OPERATIONS SK. MOR/MANAGER/SUPERVISOR GAS OPERATIONS ENGINEER/ASSOC/SR/EXP/PRN	126,056.36	19,302.99	-	38,803.57	4,423.93	
		ELECTRIC OPERATIONS ANALYST/SPECIALIST, SR/EXP/PRN	187,812.00	16,251.62	-	8,316.39	8,226.05	
		FINANCE AND RISK ASSISTANT/ANALYST/SPECIALIST, SK/EXP/PRN	135,553.84	11,710.57	-	2,300.00	8,226.03	
		T SR. MGR/MANAGER/SUPERVISOR	153,595.64	15,923.06	-	2,300.00	-	
		ELECTRIC OPERATIONS LINEMAN/TROUBLEMAN		13,923.00	-	170,132.30	-	
		ELECTRIC OPERATIONS LINEMAN/TROUBLEMAN ELECTRIC OPERATIONS LINEMAN/TROUBLEMAN	83,984.89 84,132.94		-	67,517.35	320.44	
					1 000 01			
		GAS OPERATIONS SR. MGR/MANAGER/SUPERVISOR	192,222.36	25,558.40	1,988.01	3,750.68	5,514.54	
		GAS OPERATIONS SR. MGR/MANAGER/SUPERVISOR	144,054.66	14,926.11	-	67,526.22	23,862.39	
		CUSTOMER CARE AND CRE ANALYST/SPECIALIST, SR/EXP/PRN	146,512.60	18,996.10	-	9,412.96	234.95	
		GENERATION ANALYST/SPECIALIST, SR/EXP/PRN	150,255.64	12,973.85	-	26,015.79	3,733.84	
		ELECTRIC OPERATIONS ANALYST/SPECIALIST, SR/EXP/PRN	165,148.38	15,334.72	-	2,018.80	6,415.90	
		ELECTRIC OPERATIONS/HUMAN RESOURCES INSTRUCTOR/SR/EXP/PRN	130,429.88	13,508.46	-	27,327.66	5,260.87	
		GAS/ELECTRIC OPERATIONS SPECIALIST/SR/EXP/PRN	87,943.72	-	-	12,445.12	-	
		GAS OPERATIONS LEADER/CREW/FOREMAN	101,449.28	•		6,663.22		
		GAS/ELECTRIC OPERATIONS SPECIALIST/SR/EXP/PRN	119,725.47	•		71,472.00	1,475.68	
		SAFETY, HEALTH, ECAP & DOT DIRECTOR/SR. DIRECTOR/CHIEF	202,297.86	76,405.40	11,908.43	-	2,027.68	
		STRATEGY & POLICY SR. MGR/MANAGER/SUPERVISOR	142,007.12	17,748.12	-	12,147.49	540.00	
		GAS OPERATIONS ANALYST/SPECIALIST, SR/EXP/PRN	154,211.70	13,322.43	-	2,449.82	8,503.13	

AME INITIALS	OCCUPATION	BASE COMPENSATION PAYMENTS (1)	INCENTIVE PAYMENTS (2)	LONG TERM INCENTIVE PROGRAM PAYMENTS (3)	OTHER PAYMENTS (4)	EXPENSE REIMBURSEMENTS (5)	NOTES
	ELECTRIC OPERATIONS CREW FOREMAN/LEADER	129,719.11	-	-	192,933.92		
	GAS OPERATIONS ANALYST/SPECIALIST, SR/EXP/PRN	147,524.66	12,746.37	-	1,000.00	939.54	
	SHARED SERVICES SPECIALIS/SR/EXP/PRN	138,744.00	12,005.69	-	15,736.45	15,034.46	
	FINANCE AND RISK ASSISTANT/ANALYST/SPECIALIST, SR/EXP/PRN	156,921.98	19,888.69	2,793.76	2,000.00	14.01	(6)
	CUSTOMER CARE AND CRE ANALYST/SPECIALIST, SR/EXP/PRN	147,004.00	12,680.07	-	2,000.00	231.04	
	GENERATION TECHNICIAN/SR/EXP/PRN	20,934.90	•	-	14,359.56	-	
	SHARED SERVICES ANALYST/SPECIALIST, SR/EXP/PRN	131,828.16	11,387.50	-	2,757.04	2,436.08	
	ELECTRIC/GAS OPERATIONS SPEC./SR/EXP/PRN	77,984.69	9,612.07	-	24,614.20	13,822.03	
	CUSTOMER CARE AND CRE SR. PROGRAM/PROJECT MGR/MGR/SUPERVISOR	145,159.43	14,163.43	-	4,700.00	878.00	
	FINANCE AND RISK SR. MGR/MANAGER/SUPERVISOR	172,751.25	22,630.20	-	3,500.00	-	
	T AND SUPPLY CHAIN CHIEF/SR. MGR/MANAGER/SUPERVISOR	19,419.34	10,541.10	-	181,518.35	-	
	GAS OPERATIONS SR. MGR/MANAGER/SUPERVISOR	141,718.54	21,178.24	-	-	9,367.75	
	ELECTRIC OPERATIONS LINEMAN/TROUBLEMAN	128,398.32			88,095.61	330.60	
	STRATEGY & POLICY DIRECTOR/SR. DIRECTOR/CHIEF	202,962.86	46,874.61	10,391.94	4,312.88	1,426.35	
	GAS OPERATIONS ANALYST/SPECIALIST, SR/EXP/PRN	124,492.18	10,756.37		21,703.32	473.95	
	GENERAL COUNSEL SENIOR COUNSEL	135,855.98	42,992.68	22,031.01	1,332.80	519.75	
	GENERATION ANALYST/SPECIALIST, SR/EXP/PRN	171,408.00	14,832.15	-	4,976.34	-	
	ELECTRIC OPERATIONS SR. MGR/MANAGER/SUPERVISOR	147,203.35	19,073.44	-	1,547.30	10,938.87	
	GAS OPERATIONS SR. MGR/MANAGER/SUPERVISOR	162,483.78	16,226.20	-	15,190.62	15,141.03	
	GAS OPERATIONS OPERATOR/DISPATCHER	120,925.35		-	94,704.88		
	SHARED SERVICES LAND AGENT/CONSULTANT/SENIOR/EXPERT/PRINCIPAL	117,039.28	-	-	1,955.55	31.32	
	ELECTRIC OPERATIONS ENGINEER/ASSOC/SR/EXP/PRN	112,519.22		-	16,510.35	49.88	
	GAS OPERATIONS SR. MGR/MANAGER/SUPERVISOR	117,120.84	13,292.25	-	28,387.47	1,648.62	
	ELECTRIC OPERATIONS ANALYST/SPECIALIST, SR/EXP/PRN	183,802.70	15,876.73	-	3,450.00	1,132.57	
	GAS OPERATIONS/FINANCE AND RISK ENGINEER/SR/EXP/PRN	139,824.36	11,946.97	-	500.00	585.00	
	ELECTRIC OPERATIONS CREW FOREMAN/LEADER	113,148.72		-	161,379.13	35,769.07	
	ELECTRIC OPERATIONS ANALYST/SPECIALIST, SR/EXP/PRN	151,581.36	17,488.71	-	28,320.19	4,757.14	
	ELECTRIC OPERATIONS SR. MGR/MANAGER/SUPERVISOR	171,073.64	23,848.78	2,963.88	21,669.89	14,009.93	
	CUSTOMER CARE AND CRE ANALYST/SPECIALIST, SR/EXP/PRN	134,304.86	11,602.66	-	4,764.90	1,058.81	
	POWER GENERATION TECHNICIAN/OPERATOR/ENGINEER	122,324.30		-	131,022.81	418.38	
	STRATEGY & POLICY SR. MGR/MANAGER/SUPERVISOR	140,672.00	18,089.48	-	1,540.16	1,424.37	
	CUSTOMER CARE AND CRE SR. PROGRAM/PROJECT MGR/MGR/SUPERVISOR	76,760.82	21,184.82	-	45,836.56	501.23	
	T DIRECTOR/SR. DIRECTOR/CHIEF	219,660.66	78,788.42	16,218.58	5,000.00	3,284.34	
	ELECTRIC OPERATIONS LINEMAN/TROUBLEMAN	121,636.59	•	-	124,011.13	713.40	
	ELECTRIC OPERATIONS OPERATOR/DISPATCHER/OPERATOR/SR/EXP/PRN	116,166.90	•	-	176,353.13	-	
	ELECTRIC OPERATIONS COORDINATOR/SR/EXP/PRN	140,955.09		-	123,869.57	-	
	ELECTRIC OPERATIONS ESTIMATOR/SR/EXP/PRN	32,634.30	•	-	924.05	35.00	
	ELECTRIC OPERATIONS CREW FOREMAN/LEADER	125,347.25	•	-	59,190.79	1,351.49	
	ELECTRIC OPERATIONS CREW FOREMAN/LEADER	47,492.32	11.547.00	-	4,103.82	10,000.10	
	T ASSISTANT/ANALYST/SPECIALIST/SR/EXP/PRN	133,706.14	11,547.90	-	17,337.29	19,990.18	
	GAS OPERATIONS SR. MGR/MANAGER/SUPERVISOR	149,588.66	15,611.15	-	79,941.36	24,237.57	
	ELECTRIC OPERATIONS LINEMAN/TROUBLEMAN	130,801.62	22.000.00	-	99,934.18		
	CUSTOMER CARE AND CRE SR. PROGRAM/PROJECT MGR/MGR/SUPERVISOR	146,886.19	22,060.08	-	2,300.00	2,565.16	
	ELECTRIC OPERATIONS ANALYST/SPECIALIST, SR/EXP/PRN	155,083.40	13,383.79	-	1,052.13	10,916.60	
	ELECTRIC OPERATIONS CREW FOREMAN/LEADER	106,289.96	15 202 01	-	80,013.35	0.205.21	
	SHARED SERVICES SR. MGR/MANAGER/SUPERVISOR	138,414.96	15,383.81	-	225.00	8,385.31	
	ELECTRIC OPERATIONS SR. MGR/MANAGER/SUPERVISOR	110,599.52	9,442.75		3,994.52	9,831.57	
	STRATEGY & POLICY ASST./TRADER/POLICY ANALYST/SPECIALIST, SR/EXP/PRN	155,333.66	20,097.82	5,474.34	4,900.00	2,689.13	
	ELECTRIC OPERATIONS LINEMAN/TROUBLEMAN	96,545.45	12,000,20	-	432,282.34		
	GENERATION ANALYST/SPECIALIST, SR/EXP/PRN CUSTOMER CARE AND CRESS, PROCEDAM/PROJECT MCRAMCR/SUPERVISOR	160,752.00	13,909.38	-	16,705.21	400.00	
	CUSTOMER CARE AND CRE SR. PROGRAM/PROJECT MGR/MGR/SUPERVISOR	130,608.21	17,527.66	-	11 217 20	462.76	
	ELECTRIC OPERATIONS SR. MGR/MANAGER/SUPERVISOR	161,897.67	17,550.19	-	11,217.38	2,183.45	
	SHARED SERVICES PLANNER/SR/EXP/PRN FUECTING OPER ATIONS INSPECTOR (OPER ATION	125,886.00	10,868.68	-	5,118.37	3,296.45	
	ELECTRIC OPERATIONS INSPECTOR/OPERATOR	128,355.76		-	81,101.04	655144	
	SUPPLY CHAIN/MATERIALS INSPECTOR/SR/EXP/PRN	119,593.41	0.001.00	-	2,411.73	6,554.66	
	SHARED SERVICES ANALYST/SPECIALIST, SR/EXP/PRN	111,246.81	9,991.00	-	3,247.42	3,309.68	
	STRATEGY & POLICY ASST./TRADER/POLICY ANALYST/SPECIALIST, SR/EXP/PRN	115,946.92	9,801.02	- 21024	301.16	-	
	STRATEGY & POLICY SR. MGR/MANAGER/SUPERVISOR	54,309.21	8,112.46	8,310.24	11,299.91	400.01	
	ELECTRIC OPERATIONS LINEMAN/TROUBLEMAN	100,381.87	10.001.02	-	151,344.91	109.04	
	SHARED SERVICES ANALYST/SPECIALIST, SR/EXP/PRN	153,302.50	19,881.82	-	2,537.21	3,646.53	
	ELECTRIC OPERATIONS ENGINEER/ASSOC/SR/EXP/PRN	97,422.03	15 506 40	-	82,812.57	779.39	
	ELECTRIC OPERATIONS SR. MGR/MANAGER/SUPERVISOR	149,849.16	15,526.49	-	36,884.32	16,567.79	
	POWER GENERATION SR. MGR/MANAGER/SUPERVISOR	131,315.16	14,859.72	-	77,479.75	4,148.33	

NAME	INITIALS	OCCUPATION	BASE COMPENSATION PAYMENTS (1)	INCENTIVE PAYMENTS (2)	LONG TERM INCENTIVE PROGRAM PAYMENTS (3)	OTHER PAYMENTS (4)	EXPENSE REIMBURSEMENTS (5)	NOTES
		CUSTOMER CARE AND CRE ANALYST/SPECIALIST, SR/EXP/PRN	149,154.00	12,872.06	-	10,926.22	1,747.51	
		GAS OPERATIONS ANALYST/SPECIALIST, SR/EXP/PRN	149,678.00	12,917.28	-	400.00	4,723.76	
		GAS OPERATIONS ANALYST/SPECIALIST, SR/EXP/PRN	129,037.68	11,165.80	-	17,108.64	8,162.39	
		GAS OPERATIONS SR. MGR/MANAGER/SUPERVISOR	206,174.15	28,242.83	358.20	-	3,942.39	
		ELECTRIC OPERATIONS SR. MGR/MANAGER/SUPERVISOR	148,657.20	15,415.19	-	108,528.83	246.79	
		IT ASSISTANT/ANALYST/SPECIALIST/SR/EXP/PRN	87,440.76	9,150.29	-	1,156.23	-	
		ELECTRIC OPERATIONS LINEMAN/TROUBLEMAN	115,051.79		-	177,713.56	2.072.07	
		ELECTRIC OPERATIONS ASSISTANT/ANALYST/SR/EXP/PRN	124,091.93	6,996.54	-	3,521.93	3,873.07	
		ELECTRIC OPERATIONS CREW FOREMAN/LEADER IT TECHNICIAN/SR/EXP/PRN	61,036.90 126,939.79	-	-	71,775.59 58,202.94	-	
		IT TECHNICIAN/SK/EXP/PKN ELECTRIC OPERATIONS LINEMAN/TROUBLEMAN	95,601.34	-	-	58,202.94 26,149.24	-	
		HUMAN RESOURCES SR. MGR/MANAGER/SUPER VISOR	162,316.70	21,017.44	5,050.62	2,500.00	695.71	
		IT ASSISTANT/ANALYST/SPECIALIST/SR/EXP/PRN	130,476.54	11,348.66	5,050.02	639.07	093.71	
		ELECTRIC OPERATIONS CREW FOREMAN/LEADER	133,970.87	11,548.00		106,337.06		
		CUSTOMER CARE AND CRE ANALYST/SPECIALIST, SR/EXP/PRN	125,958.34	10,921.97		622.11		
		GENERATION ANALYST/SPECIALIST, SR/EXP/PRN	173,796.00	15,066.83	_	29,922.62	_	
		ELECTRIC OPERATIONS LINEMAN/TROUBLEMAN	112,297.22	15,000.05	-	77,738.03		
		ELECTRIC OPERATIONS ESTIMATOR/SR/EXP/PRN	121,743.16	-	-	73,972.18	494.17	
		STRATEGY & POLICY SR. MGR/MANAGER/SUPERVISOR	173,096.19	22,300.09	-	9,220.00	19.30	
		GENERATION SR. MGR/MANAGER/SUPERVISOR	165,094.17	18,406.06	-	70,672.89	-	
		CUSTOMER CARE AND CRE ANALYST/SPECIALIST, SR/EXP/PRN	96,283.56	7,816.09	_	5,000.00		
		GAS OPERATIONS OPERATOR/DISPATCHER	115,395.70		-	67,291.57	18,142.50	
		ELECTRIC OPERATIONS DIRECTOR/SR. DIRECTOR/CHIEF	215,634.10	77,879.80	13,874.13	22,895.00	3,972.71	
		STRATEGY & POLICY ASST./TRADER/POLICY ANALYST/SPECIALIST, SR/EXP/PRN	175,636.46	22,753.99	7,804.17	3,228.88	7,147.43	
		GENERAL COUNSEL CHIEF COUNSEL	224,472.96	79,485.25	24,368.83	4,000.00	8,497.81	
		CUSTOMER CARE AND CRE SR. MGR./MGR/SUPV/DIR/SR. DIR/CHIEF	203,020.75	78,004.44	11,647.17	2,918.40	2,676.41	
		IT ASSISTANT/ANALYST/SPECIALIST/SR/EXP/PRN	132,165.34	11,417.83	-		-	
		ELECTRIC OPERATIONS LINEMAN/TROUBLEMAN	106,216.19		-	143,436.81	231.19	
		ELECTRIC OPERATIONS LINEMAN/TROUBLEMAN	122,624.15		-	108,911.82	-	
		GAS OPERATIONS ANALYST/SPECIALIST, SR/EXP/PRN	143,099.23	12,275.21	-	500.00	89.32	
		GAS OPERATIONS LEADER/CREW/FOREMAN	35,397.28	-	-	11,345.02	-	
		ELECTRIC OPERATIONS LINEMAN/TROUBLEMAN	69,348.82		-	337,173.33	2,931.45	
		ELECTRIC OPERATIONS LINEMAN/TROUBLEMAN	108,669.10		-	106,737.35	18.85	
		ELECTRIC OPERATIONS ENGINEER/SR/EXP/PRN	158,328.00	13,700.32	-	15,500.12	-	
		ELECTRIC OPERATIONS CREW FOREMAN/LEADER	129,922.35		-	85,835.09	346.29	
		ELECTRIC OPERATIONS ENGINEER/ASSOC/SR/EXP/PRN	131,707.31		-	27,656.56		
		SAFETY, HEALTH, ECAP & DOT SR. MGR/MANAGER/SUPERVISOR	182,059.87	23,543.94	-	-	1,121.46	
		ELECTRIC OPERATIONS ANALYST/SPECIALIST, SR/EXP/PRN	127,696.68	11,107.00	-	9,058.88	3,995.99	
		GAS OPERATIONS ENGINEER/ASSOC/SR/EXP/PRN	116,078.68	-	-	6,703.70	-	
		GENERATION SR. MGR/MANAGER/SUPERVISOR	170,402.30	17,663.05	-	97,443.24	-	
		GAS OPERATIONS LEADER/FOREMAN GAS/ELECTRIC OPERATIONS SPECIALIST/SR/EXP/PRN	122,381.30 120,888.94	-	-	70,305.15	5,607.59	
				17.744.40	-	51,309.64		
		GAS OPERATIONS ANALYST/SPECIALIST, SR/EXP/PRN SHARED SERVICES SR. MGR/MANAGER/SUPERVISOR	175,073.19	17,746.63	-	7,643.04	7,534.85	
		SAFETY, HEALTH, ECAP & DOT ASSISTANT/ANALYST/SPECIALIST, SR/EXP/PRN	161,584.50	20,901.33	-	-	540.00	
		GAS OPERATIONS ANALYST/SPECIALIST, SR/EXP/PRN	167,676.74	15,197.20		5,122.28	419.63	
		GENERATION PROCEDUE WRITER/PLANNER/SR/EXP/PRN	135,124.40	15,177.20		58,813.38	15.68	
		GAS/ELECTRIC OPERATIONS SPECIALIST/SR/EXP/PRN	121,907.74		_	58,072.13	15.00	
		IT ASSISTANT/ANALYST/SPECIALIST/SR/EXP/PRN	130,744.70	14,458.49	_	48,452.53	578.40	
		SHARED SERVICES ANALYST/SPECIALIST, SR/EXP/PRN	139,428.00	12,064.89	_	5,291.01	4,384.20	
		ELECTRIC OPERATIONS LEAD TECHNICIAN/OPERATOR	138,215.60	,	-	67,770.90	-	
		GAS OPERATIONS CREW FOREMAN/LEADER	111,145.40		-	107,092.64	1,133.13	
		GENERATION DIRECTOR/SR. DIRECTOR/CHIEF	203,456.04	25,950.17	4,692.42	27,490.80	2,472.67	
		POWER GENERATION ENGINEER/ASSOC/SR/EXP/PRN	34,793.66		· -	22,066.00	2,215.02	
		CUSTOMER CARE AND CRE ANALYST/SPECIALIST, SR/EXP/PRN	130,821.28	12,700.39	-	10,783.90	8,620.32	
		ELECTRIC OPERATIONS CREW FOREMAN/LEADER	129,334.64	-	-	159,084.14		
		ELECTRIC OPERATIONS SR. MGR/MANAGER/SUPERVISOR	159,166.64	16,498.63	-	2,472.60	540.00	
		IT ASSISTANT/ANALYST/SPECIALIST/SR/EXP/PRN	140,576.04	12,529.14	-	3,662.96		
		CUSTOMER CARE AND CRE SR. PROGRAM/PROJECT MGR/MGR/SUPERVISOR	5,759.75	-	-	19,234.91	1,787.90	
		ELECTRIC OPERATIONS SR. MGR/MANAGER/SUPERVISOR	169,594.48	17,280.01	-	9,656.54	451.38	
		ELECTRIC OPERATIONS SR. MGR/MANAGER/SUPERVISOR	158,307.01	20,621.00	-	55,312.50	23,906.62	
		SHARED SERVICES SR. MGR/MANAGER/SUPERVISOR	143,280.00	20,102.28	-	12,148.15	20,228.21	
		ELECTRIC OPERATIONS ENGINEER/ASSOC/SR/EXP/PRN	124,366.68	-	-	36,246.75	-	

ME	INITIALS	OCCUPATION	BASE COMPENSATION PAYMENTS (1)	INCENTIVE PAYMENTS (2)	LONG TERM INCENTIVE PROGRAM PAYMENTS (3)	OTHER PAYMENTS (4)	EXPENSE REIMBURSEMENTS (5)	NOTES
		SUPPLY CHAIN/MATERIALS ANALYST/SPECIALIST, SR/EXP/PRN	137,943.39	11,587.57	-	9,269.98	1,649.0	19
		GAS OPERATIONS SR. MGR/MANAGER/SUPERVISOR	133,519.86	13,827.39	-	5,786.05	193.8	i3
		HUMAN RESOURCES ANALYST/SPECIALIST, SR/EXP/PRN	142,833.95	12,384.96	-	-	-	
		ELECTRIC OPERATIONS ESTIMATOR/SR/EXP/PRN	120,312.26	-	-	42,128.27	-	
		ELECTRIC OPERATIONS SR. MGR/MANAGER/SUPERVISOR	57,241.01	5,393.94	-	54,003.25	5,358.0	.4
		GENERATION TECHNICIAN/OPERATOR	14,970.12		-	16,584.60		
		ELECTRIC OPERATIONS ANALYST/SPECIALIST, SR/EXP/PRN	186,060.36	24,104.43	-	3,900.00	8,207.8	.0
		ELECTRIC OPERATIONS CREW FOREMAN/LEADER	133,647.04	-	-	11,890.70		
		ELECTRIC OPERATIONS ANALYST/SPECIALIST, SR/EXP/PRN	196,762.00	17,013.56	-	9,738.80	3,823.4	
		SHARED SERVICES PLANNER/SR/EXP/PRN	125,608.00	10,851.84	-	12,612.26	10,447.9	
		ELECTRIC OPERATIONS/HUMAN RESOURCES INSTRUCTOR/SR/EXP/PRN IT SR. MGR/MANAGER/SUPERVISOR	129,619.47 166,472.70	12,096.55 21,581.71	-	11,256.00	93.7- 270.0	
		SUPPLY CHAIN/MATERIALS ANALYST/SPECIALIST, SR/EXP/PRN	151,414.00	12,927.47	-	-	31,679.5	
		IT SR. MGR/MANAGER/SUPERVISOR	130,111.78	11,059.64	-	1,000.00	683.79	
		ELECTRIC OPERATIONS CREW FOREMAN/LEADER	136,839.27	11,039.04	-	102,135.19	177.6	
		ELECTRIC OPERATIONS CREW FOREMAN/LEADER ELECTRIC OPERATIONS ENGINEER/ASSOC/SR/EXP/PRN	127,318.20	•	-	49,798.92	177.0	U
		ELECTRIC OPERATIONS ENGINEER/ASSOC/SR/EAP/PRN ELECTRIC OPERATIONS LINEMAN/TROUBLEMAN	124,895.40	•	-	52,113.09	-	
		CUSTOMER CARE AND CRE ANALYST/SPECIALIST, SR/EXP/PRN		12,226.18	-	448.00	2 100 0	14
		ELECTRIC OPERATIONS ANALYST/SPECIALIST, SR/EXP/PRN	141,596.46 147,031.79	21,736.65	687.05	12,000.00	2,190.9- 155.3-	
		ELECTRIC OPERATIONS ANALYST/SPECIALIST, SR/EAP/PRN ELECTRIC OPERATIONS CREW FOREMAN/LEADER	133,567.43	21,/30.03	687.03	417.69	133.3	7
		ELECTRIC OPERATIONS CREW FOREMAN/LEADER ELECTRIC OPERATIONS INSPECTOR/OPERATOR	133,567.43	-	-	40,396.98		
		ELECTRIC OPERATIONS INSPECTOR OPERATOR ELECTRIC OPERATIONS/HUMAN RESOURCES INSTRUCTOR/SR/EXP/PRN	121,313.02	15,391.74	-	58,191.64	9,772.3	20
		GAS OPERATIONS ANALYST/SPECIALIST, SR/EXP/PRN	96,065.18	7,192.51	-	36,191.04	414.70	
		CUSTOMER CARE AND CRE SR. MGR./MGR/SUPV/DIR/SR. DIR/CHIEF	174,512.68	42,193.41	6,207.12	18,733.88	9,471.0	
		ELECTRIC OPERATIONS CREW FOREMAN/LEADER	133,884.75	42,193.41	0,207.12	153,813.48	9,471.0	0
		GENERATION PROCEDUE WRITER/PLANNER/SR/EXP/PRN	138,144.00	11,953.77	_	43,179.75		
		IT SR. MGR/MANAGER/SUPERVISOR	172,992.86	23,026.82	_	3,417.14	52.2	20
		SHARED SERVICES DIRECTOR/SR. DIRECTOR/CHIEF	229,093.00	80,107.22	21,859.11	10,760.00	4,809.9	
		IT ASSISTANT/ANALYST/SPECIALIST/SR/EXP/PRN	163,154.99	14,096.92	21,039.11	10,700.00	4,331.10	
		CUSTOMER CARE AND CRE ANALYST/SPECIALIST, SR/EXP/PRN	119,084.20	12,777.59		10,308.10	570.1:	
		POWER GENERATION LEAD TECHNICIAN	135,282.40			38,616.40	4,385.4	
		GENERATION ANALYST/SPECIALIST, SR/EXP/PRN	173,796.00	15,038.80	_	50,010.10	1,301.2	
		STRATEGY & POLICY ASST./TRADER/POLICY ANALYST/SPECIALIST, SR/EXP/PRN	110,636.50	9,391.21	_	2,445.00	1,207.4	
		GAS OPERATIONS ANALYST/SPECIALIST, SR/EXP/PRN	155,387.00	14,021.66	_	13,675.81	4,071.70	
		ELECTRIC OPERATIONS ANALYST/SPECIALIST, SR/EXP/PRN	150,165.91	12,888.48	_	11,910.70	1,488.1	
		GAS OPERATIONS ANALYST/SPECIALIST, SR/EXP/PRN	180,231.00	15,578.57	-	2,336.91	1,527.11	
		SHARED SERVICES LAND AGENT/CONSULTANT/SENIOR/EXPERT/PRINCIPAL	119,775.75	-	-	1,601.20	334.3	
		ELECTRIC OPERATIONS LINEMAN/TROUBLEMAN	127,368.42		-	126,303.44	-	
		CUSTOMER CARE AND CRE SR. PROGRAM/PROJECT MGR/MGR/SUPERVISOR	88,099.58	15,106.53	_	9,367.25	_	
		GAS OPERATIONS ANALYST/SPECIALIST, SR/EXP/PRN	163,275.86	14,116.83	_	1,240.48	_	
		ELECTRIC OPERATIONS ENGINEER/ASSOC/SR/EXP/PRN	135,546.01		_	72,830.73	50.0	00
		ELECTRIC OPERATIONS SR. MGR/MANAGER/SUPERVISOR	139,353.58	15,252.28	_	43,222.26	3,670.9	14
		GAS OPERATIONS ENGINEER/ASSOC/SR/EXP/PRN	106,983.81		_	15,678.99	-	
		IT ASSISTANT/ANALYST/SPECIALIST/SR/EXP/PRN	139,446.84	12,050.10	_		-	
		ELECTRIC OPERATIONS CREW FOREMAN/LEADER	131,804.48		_	137,967.71	_	
		ELECTRIC OPERATIONS ANALYST/SPECIALIST, SR/EXP/PRN	161,445.90	13,912.15	_	18,797.18	9,609.7	/4
		GENERATION ANALYST/SPECIALIST, SR/EXP/PRN	146,462.51	12,639.79	_	86,713.79	-	
		ELECTRIC OPERATIONS PROGRAM/PROJECT MGR/SR/EXP/PRN	157,202.00	14,248.93	_	8,660.10	919.5	<i>j</i> 9
		GAS OPERATIONS ANALYST/SPECIALIST, SR/EXP/PRN	125,328.96	11,306.14	_	26,414.46	25.0)0
		GAS OPERATIONS SR. MGR/MANAGER/SUPERVISOR	159,580.30	16,538.23	_	7,297.49	1,582.8	39
		GAS OPERATIONS ANALYST/SPECIALIST, SR/EXP/PRN	163,697.47	13,964.46		-	746.0	12
		STRATEGY & POLICY ASST./TRADER/POLICY ANALYST/SPECIALIST, SR/EXP/PRN	135,488.84	13,600.13		4,533.88	3,832.2	21
		ELECTRIC OPERATIONS DIRECTOR/SR. DIRECTOR/CHIEF	218,671.47	86,481.59	22,279.48	44,624.84	9,106.0)4
		SUPPLY CHAIN/MATERIALS ANALYST/SPECIALIST, SR/EXP/PRN	8,341.00		-	43,302.41	-	
		GAS OPERATIONS ANALYST/SPECIALIST, SR/EXP/PRN	177,216.00	15,334.72	-	11,757.60	8,022.2	.1
		SUPPLY CHAIN/MATERIALS SR. MGR/MANAGER/SUPERVISOR	165,052.80	21,093.38	7,281.72	12,015.00	11,118.8	i4
		FINANCE AND RISK SR. MGR/MANAGER/SUPERVISOR	126,188.57	12,840.59	-	3,750.00	637.4	-2
		ELECTRIC OPERATIONS ESTIMATOR/SR/EXP/PRN	113,745.35		-	55,827.72	530.7	0
		GAS OPERATIONS SR. MGR/MANAGER/SUPERVISOR	138,962.30	12,730.45	-	6,525.52	5,451.6	15
		CUSTOMER CARE AND CRE SR. PROGRAM/PROJECT MGR/MGR/SUPERVISOR	127,948.62	12,176.88	-	50.00	209.20	.6
		ELECTRIC OPERATIONS LINEMAN/TROUBLEMAN	119,686.82	-	-	84,068.08	270.4	-6
		FINANCE AND RISK ASSISTANT/ANALYST/SPECIALIST, SR/EXP/PRN	122,872.42	12,168.41	-	6,100.00	41.8	30

NAME	INITIALS	OCCUPATION	BASE COMPENSATION PAYMENTS (1)	INCENTIVE PAYMENTS (2)	LONG TERM INCENTIVE PROGRAM PAYMENTS (3)	OTHER PAYMENTS (4)	EXPENSE REIMBURSEMENTS (5)	NOTE
	ELECT	TRIC OPERATIONS OPERATOR/DISPATCHER/OPERATOR/SR/EXP/PRN	105,569.12	-	-	32,613.18	1,928.00	
		RATION PROTECT TECHNICIAN	126,327.87		-	71,878.07	-	
		Y CHAIN/MATERIALS ANALYST/SPECIALIST, SR/EXP/PRN	156,221.88	17,939.98	-	6,730.00	-	
		TRIC OPERATIONS LINEMAN/TROUBLEMAN	112,443.45	-	-	115,028.12	-	
		SISTANT/ANALYST/SPECIALIST/SR/EXP/PRN	118,487.68	1,864.80	-	29,954.48	244.78	
		TRIC OPERATIONS ANALYST/SPECIALIST, SR/EXP/PRN	152,967.99	13,129.78	-	26,757.47	5,014.04	
		PERATIONS PROGRAM/PROJECT MGR/SR/EXP/PRN	135,670.11	13,348.84	-	18,300.29	5,711.05	
		TRIC OPERATIONS SR. MGR/MANAGER/SUPERVISOR	174,452.00	23,351.89	-	7,672.30	8,440.16	
		TEGY & POLICY ASST./TRADER/POLICY ANALYST/SPECIALIST, SR/EXP/PRN	66,152.05	11,135.39	-	9,272.22	-	
		RATION SR. MGR/MANAGER/SUPERVISOR	142,971.54	14,821.66	-	43,936.45	-	
		TRIC OPERATIONS ESTIMATOR/SR/EXP/PRN	120,521.70		-	56,799.56	-	
		SISTANT/ANALYST/SPECIALIST/SR/EXP/PRN	140,087.31	12,163.10	-	3,666.60	1,724.96	
		PERATIONS SR. MGR/MANAGER/SUPERVISOR	155,414.86	16,111.65	-	3,501.60	9,903.35	
		RATION SR. MGR/MANAGER/SUPERVISOR	213,322.31	27,643.54	4,334.22	37,006.85	2,733.60	
		PERATIONS ANALYST/SPECIALIST, SR/EXP/PRN	177,919.39	23,506.44	358.20	2,633.14	26,925.58	
		PERATIONS ANALYST/SPECIALIST, SR/EXP/PRN	158,368.52	13,730.69	-	5,459.53	8,001.00	
		TRIC OPERATIONS SR. MGR/MANAGER/SUPERVISOR	151,990.40	19,383.25	-	16,854.41	18,102.47	
		PERATIONS SR. MGR/MANAGER/SUPERVISOR	123,601.79	13,452.11	-	15,501.90	965.86	
	GENE	RATION OPERATOR/PLANNER/SR	124,584.84	-	-	110,898.77		
	ELECT	TRIC OPERATIONS CREW FOREMAN/LEADER	81,051.51		-	28,612.06	1,218.44	
	HUMA	IN RESOURCES SR. MGR/MANAGER/SUPERVISOR	168,483.96	21,815.99	-	5,520.17	494.82	
	ELECT	TRIC OPERATIONS CREW FOREMAN/LEADER	134,885.83	-	-	63,078.91	-	
	ELECT	TRIC OPERATIONS LINEMAN/TROUBLEMAN	120,632.16	-	-	148,585.80	133.40	
	ELECT	TRIC OPERATIONS ANALYST/SPECIALIST, SR/EXP/PRN	135,880.98	-	-	77,162.62	173.77	
	ELECT	TRIC OPERATIONS CREW FOREMAN/LEADER	134,412.96	-	-	82,303.83	-	
	STRAT	TEGY & POLICY ASST./TRADER/POLICY ANALYST/SPECIALIST, SR/EXP/PRN	126,978.70	16,454.64	_	24,351.84	-	
	GAS C	PERATIONS ANALYST/SPECIALIST, SR/EXP/PRN	151,585.04	12,985.18	_	4,874.12	12,818.83	
		TRIC OPERATIONS INSPECTOR/OPERATOR	132,477.21	-	_	75,268.70	-	
		TRIC OPERATIONS SR. MGR/MANAGER/SUPERVISOR	150,301.84	15,581.59	-	1,480.50	22,254.68	
		OMER CARE AND CRE SR. PROGRAM/PROJECT MGR/MGR/SUPERVISOR	201,593.96	26,093.15	2,199.87	-	542.12	
	POWE	R GENERATION SR. MGR/MANAGER/SUPERVISOR	155,317.86	16,099.46	· -	32,547.76	1,126.22	
	GENE	RATION TECHNICIAN/SR/EXP/PRN	127,952.70	-	-	57,975.63	-	
		RATION INSTRUCTOR/TRAINER/TECHNICIAN/SR/EXP/PRN	126,895.12	_	_	94,388.81	_	
		TRIC OPERATIONS LINEMAN/TROUBLEMAN	118,973.73			99,138.27		
		TRIC OPERATIONS ESTIMATOR/SR/EXP/PRN	112,126.87			35,352.25		
		SISTANT/ANALYST/SPECIALIST/SR/EXP/PRN	171,807.46	22,526.04		16,677.76	1.479.38	
		PERATIONS ANALYST/SPECIALIST, SR/EXP/PRN	145,358.98	14,537.79		2,459.10	671.76	
		MGR/MANAGER/SUPERVISOR	174,526.27	22,551.87	2.883.51	3.000.00	941.02	
		SISTANT/ANALYST/SPECIALIST/SR/EXP/PRN	174,906.70	22,659.45	2,863.31	4,382.93	2,365.58	
		TRIC OPERATIONS SR. MGR/MANAGER/SUPERVISOR	190,809.92	24,619.95	1,074.60	3,117.80	7,232.22	
					1,074.00			
		PERATIONS SR. MGR/MANAGER/SUPER VISOR PERATIONS ANALYST/SPECIALIST, SR/EXP/PRN	134,814.61	11,467.80	-	9,450.78	12,638.18	
			141,331.22	12,003.51	-	- 065 50	371.46	
		RATION TRAINER/SPECIALIST/SR/EXP/PRN	117,323.67	11,600.09	-	6,865.50	1,553.51	
		TRIC OPERATIONS ESTIMATOR/SR/EXP/PRN	118,642.41		-	19,247.46	-	
		SISTANT/ANALYST/SPECIALIST/SR/EXP/PRN	146,724.36	12,675.60	-	2,500.00	2,678.58	
		ICE AND RISK ASSISTANT/ANALYST/SPECIALIST, SR/EXP/PRN	142,290.00	18,468.79	-	1,250.00		
		Y CHAIN/MATERIALS SR. MGR/MANAGER/SUPERVISOR	165,375.00	21,435.95		3,175.92	375.47	
		MGR/MANAGER/SUPERVISOR	155,916.88	19,735.42	1,450.71	1,500.00	1,316.55	
		PERATIONS ANALYST/SPECIALIST, SR/EXP/PRN	173,796.00	15,139.93	-	21,446.92	22,205.55	
		SISTANT/ANALYST/SPECIALIST/SR/EXP/PRN	136,435.70	11,779.03	-	750.00	542.44	
		TRIC OPERATIONS CREW FOREMAN/LEADER	87,580.24	-	-	107,400.41	-	
		PERATIONS ANALYST/SPECIALIST, SR/EXP/PRN	131,110.46	11,324.31	-	500.00	100.92	
		PERATIONS PROGRAM/PROJECT MGR/SR/EXP/PRN	130,128.00	11,260.14	-	2,890.08	15,015.73	
		TRIC OPERATIONS LINEMAN/TROUBLEMAN	22,372.10	-	-	44,087.47	-	
	ELECT	TRIC OPERATIONS ENGINEER/ASSOC/SR/EXP/PRN	122,685.02	-	-	75,280.81	577.56	
		TY, HEALTH, ECAP & DOT SR. MGR/MANAGER/SUPERVISOR	156,403.01	16,073.15	-	15,532.12	6,636.05	
	GAS O	PERATIONS LEADER/CREW/FOREMAN	136,887.34		-	25,907.86	185.88	
	CUSTO	DMER CARE AND CRE SR. PROGRAM/PROJECT MGR/MGR/SUPERVISOR	168,006.76	21,765.56	1,450.71	6,000.00	654.84	
	GAS O	PERATIONS SR. MGR/MANAGER/SUPERVISOR	138,969.82	21,175.17	-	11,611.44	11,057.98	
	ELECT	TRIC OPERATIONS ANALYST/SPECIALIST, SR/EXP/PRN	153,861.81	14,237.51	-	10,491.50	8,161.44	
	POWE	R GENERATION PROGRAM/PROJECT MGR/SR/EXP/PRN	139,012.63	12,239.92	-	173.48	5,800.11	
		IN RESOURCES ANALYST/SPECIALIST, SR/EXP/PRN	151,136.04	19,574.81		1,000.00	260.22	
	HUMA	IN RESOURCES ANALTST/SPECIALIST, SK/EAF/FRIN	151,130.04	17,577.01		1,000.00	200.22	

NAME	INITIALS	OCCUPATION	BASE COMPENSATION PAYMENTS (1)	INCENTIVE PAYMENTS (2)	LONG TERM INCENTIVE PROGRAM PAYMENTS (3)	OTHER PAYMENTS (4)	EXPENSE REIMBURSEMENTS (5)	NOTES
		IT ASSISTANT/ANALYST/SPECIALIST/SR/EXP/PRN	153,480.00	13,280.82	-	38,998.02		
		FINANCE AND RISK ASSISTANT/ANALYST/SPECIALIST, SR/EXP/PRN	142,073.15	12,283.03	-	3,050.00	2,594.72	
		ELECTRIC OPERATIONS LINEMAN/TROUBLEMAN	120,600.61		-	169,693.64	-	
		GENERATION ANALYST/SPECIALIST, SR/EXP/PRN	185,740.66	24,056.72	537.30	1,500.00	740.50	
		IT ASSISTANT/ANALYST/SPECIALIST/SR/EXP/PRN	153,593.42	13,484.39	-	875.16	-	
		GAS OPERATIONS ANALYST/SPECIALIST, SR/EXP/PRN	121,916.48	10,101.08	-	1,500.00	354.28	
		ELECTRIC OPERATIONS CREW FOREMAN/LEADER	125,106.15	-	-	186,146.55	-	
		GAS OPERATIONS/FINANCE AND RISK ENGINEER/SR/EXP/PRN	131,786.15	11,373.22	-	306.60	1,832.58	
		GAS OPERATIONS ANALYST/SPECIALIST, SR/EXP/PRN ELECTRIC OPERATIONS ENGINEER/ASSOC/SR/EXP/PRN	154,086.92 127,892.03	13,282.61	-	800.00 34,476.57	6,593.19	
		ELECTRIC OPERATIONS ENGINEER/ASSOC/SR/EAP/PRN ELECTRIC OPERATIONS JOURNEYMAN/TECHNICIAN/SR/EXP/PRN	124,155.00	•	-	127,582.86	-	
		IT ASSISTANT/ANALYST/SPECIALIST/SR/EXP/PRN	125,818.66	10,564.44	-	500.00	405.00	
		GAS OPERATIONS ANALYST/SPECIALIST, SR/EXP/PRN	116,575.00	13,066.02	_	2,500.00	4,183.28	
		ELECTRIC OPERATIONS CREW FOREMAN/LEADER	56,709.54	13,000.02	_	23,687.51	1,105.20	
		ELECTRIC OPERATIONS ANALYST/SPECIALIST, SR/EXP/PRN	130,674.63	11,856.13	_	3,899.24	982.94	
		GENERAL COUNSEL SR. MGR/MANAGER/SUPERVISOR	151,953.58	19,519.75	358.20	1,000.00	54.18	
		GAS OPERATIONS ANALYST/SPECIALIST, SR/EXP/PRN	164,070.00	23,438.38	1,498.32	3,226.24	343.11	
		ELECTRIC OPERATIONS ANALYST/SPECIALIST, SR/EXP/PRN	183,444.54	23,768.66	-	-	13,986.40	
		GAS OPERATIONS ANALYST/SPECIALIST, SR/EXP/PRN	186,218.46	24,521.39	2,605.68	6,406.55	5,703.18	
		IT ASSISTANT/ANALYST/SPECIALIST/SR/EXP/PRN	86,481.70	9,886.08	· -	13,714.15		
		GAS OPERATIONS ANALYST/SPECIALIST, SR/EXP/PRN	155,337.07	20,033.12	-	6,882.93	392.99	
		ELECTRIC OPERATIONS LINEMAN/TROUBLEMAN	124,675.99	-	-	129,848.95	-	
		GENERATION ENGINEER/SR/EXP/PRN	118,675.74	•	-	1,073.29	-	
		ELECTRIC OPERATIONS ENGINEER/ASSOC/SR/EXP/PRN	87,370.32	•	-	26,594.79	-	
		STRATEGY & POLICY DIRECTOR/SR. DIRECTOR/CHIEF	189,549.46	28,286.65	7,102.62	12,618.26	284.72	
		STRATEGY & POLICY SR. MGR/MANAGER/SUPERVISOR	114,361.26	19,456.74	2,883.51	13,486.36	252.72	
		ELECTRIC OPERATIONS SR. MGR/MANAGER/SUPERVISOR	172,904.84	22,374.09	-	4,500.00	540.00	
		ELECTRIC OPERATIONS LINEMAN/TROUBLEMAN	111,258.04	•	-	157,636.76	-	
		ELECTRIC OPERATIONS ANALYST/SPECIALIST, SR/EXP/PRN	143,500.04	12,397.04	-	2,000.00	2,156.32	
		ELECTRIC OPERATIONS LINEMAN/TROUBLEMAN	120,528.30	-	-	136,464.68	-	
		GAS OPERATIONS LEADER/CREW/FOREMAN	140,967.10	-		108,342.40		
		ELECTRIC OPERATIONS SR. MGR/MANAGER/SUPERVISOR	172,486.26	27,106.95	5,587.92	7,088.45	9,112.30	
		SHARED SERVICES ANALYST/SPECIALIST, SR/EXP/PRN	139,098.00	12,026.82	-	11,609.51	7,469.09	
		ELECTRIC OPERATIONS ENGINEER/ASSOC/SR/EXP/PRN	121,037.81	10.920.01	1 450 71	59,988.30	- 045.00	
		CUSTOMER CARE AND CRE ANALYST/SPECIALIST, SR/EXP/PRN T ASSISTANT/ANALYST/SPECIALIST/SR/EXP/PRN	153,294.64 23,853.54	19,829.01	1,450.71	2,029.78 11,624.27	945.00	
		GAS OPERATIONS LEADER/FOREMAN	131,889.87	-	-	50,214.10	-	
		CUSTOMER CARE AND CRE ANALYST/SPECIALIST, SR/EXP/PRN	159,996.00	20,766.97	-	50,214.10	-	
		ELECTRIC OPERATIONS CREW FOREMAN/LEADER	139,189.54	20,700.97	-	135,578.20	-	
		GENERATION SR. MGR/MANAGER/SUPERVISOR	170,149.96	17.639.22		31,817.21		
		ELECTRIC OPERATIONS ENGINEER/SR/EXP/PRN	158,328.00	13,700.32		6,508.26		
		ELECTRIC OPERATIONS LINEMAN/TROUBLEMAN	114,593.74	-	_	176,794.81	_	
		ELECTRIC OPERATIONS ENGINEER/ASSOC/SR/EXP/PRN	133,339.20		_	148,605.17	991.80	
		IT SR. MGR/MANAGER/SUPERVISOR	154,808.36	16,052.19	-	4,082.80	122.96	
		FINANCE AND RISK ASSISTANT/ANALYST/SPECIALIST, SR/EXP/PRN	168,980.67	22,788.43	-	49,118.07	1,701.30	
		ELECTRIC OPERATIONS LINEMAN/TROUBLEMAN	127,708.76		-	112,289.52	-	
		GAS OPERATIONS LEADER/FOREMAN	123,317.05		-	62,351.39		
		ELECTRIC OPERATIONS ANALYST/SPECIALIST, SR/EXP/PRN	139,165.04	12,025.75	-	5,393.24	1,197.19	
		POWER GENERATION ANALYST/SPECIALIST, SR/EXP/PRN	86,300.00	19,032.33	-	45,868.95	204.56	
		ELECTRIC OPERATIONS LINEMAN/TROUBLEMAN	122,418.69		-	79,380.41	686.92	
		ELECTRIC OPERATIONS ANALYST/SPECIALIST, SR/EXP/PRN	167,600.00	14,469.31	-	849.04	2,400.24	
		ELECTRIC OPERATIONS LINEMAN/TROUBLEMAN	112,242.05		-	104,712.52		
		ELECTRIC OPERATIONS LINEMAN/TROUBLEMAN	100,545.97	-	-	33,748.03	-	
		IT SR. MGR/MANAGER/SUPERVISOR	146,266.01	14,964.06	-	-	-	
		SHARED SERVICES ANALYST/SPECIALIST, SR/EXP/PRN	173,796.00	15,038.80	-	-	1,172.00	
		ELECTRIC OPERATIONS ENGINEER/SR/EXP/PRN	114,755.32	11,799.33	-	6,730.19	800.21	
		HUMAN RESOURCES ANALYST/SPECIALIST, SR/EXP/PRN	126,407.96	10,906.27	-	-	7,321.86	
		ELECTRIC OPERATIONS SR. MGR/MANAGER/SUPERVISOR	167,077.64	24,798.55	-	25,059.20	8,755.55	
		ELECTRIC OPERATIONS LINEMAN/TROUBLEMAN	99,318.75	•	-	177,498.02		
		ELECTRIC OPERATIONS LINEMAN/TROUBLEMAN	133,622.99	-	-	119,792.93	131.80	
		ELECTRIC OPERATIONS OPERATOR/DISPATCHER/OPERATOR/SR/EXP/PRN	126,794.06	10.104.00	-	101,812.16	14100.00	
		GENERATION SR. MGR/MANAGER/SUPERVISOR	184,500.96	19,126.98	-	9,789.40	14,108.00	
		IT SR. MGR/MANAGER/SUPERVISOR	183,278.26	23,744.01	-	3,514.00	-	

ME I	INITIALS	OCCUPATION	BASE COMPENSATION PAYMENTS (1)	INCENTIVE PAYMENTS (2)	LONG TERM INCENTIVE PROGRAM PAYMENTS (3)	OTHER PAYMENTS (4)	EXPENSE REIMBURSEMENTS (5)	NOTES
		ELECTRIC OPERATIONS LINEMAN/TROUBLEMAN	125,625.31	-	-	124,987.02		
		ELECTRIC OPERATIONS LEAD/FOREMAN	135,336.56		-	186,318.31	-	
		GAS OPERATIONS SR. MGR/MANAGER/SUPERVISOR	190,014.16	24,623.15	1,107.36	2,569.44	1,962.23	3
		CUSTOMER CARE AND CRE ANALYST/SPECIALIST, SR/EXP/PRN	127,481.16	11,013.17	-	2,889.75	706.52	
		ELECTRIC OPERATIONS ENGINEER/SR/EXP/PRN	154,087.00	13,265.71	-	3,948.70	147.65	
		GENERAL COUNSEL SR. MGR/MANAGER/SUPER VISOR	160,669.20	20,820.44	-	3,051.44	1,461.22	2
		ELECTRIC OPERATIONS LINEMAN/TROUBLEMAN	136,381.89		-	66,217.54		
		ELECTRIC OPERATIONS SR. MGR/MANAGER/SUPERVISOR	153,347.20	15,907.93	-	2,325.12	4,838.66	
		GAS OPERATIONS ANALYST/SPECIALIST, SR/EXP/PRN	130,043.90	13,206.10	-	4,011.05	2,354.34	
		ELECTRIC OPERATIONS ANALYST/SPECIALIST, SR/EXP/PRN CUSTOMER CARE AND CRE ANALYST/SPECIALIST, SR/EXP/PRN	41,500.00 136,583.86	1,153.75 11,793.36	-	4,000.00 1,750.00	12.47	-/
		SHARED SERVICES SR. MGR/MANAGER/SUPERVISOR	67,313.97	19,550.47	-	36,485.18	646.94	.4
		CUSTOMER CARE AND CRE ANALYST/SPECIALIST, SR/EXP/PRN	178,174.00	23,011.14	4,334.22	869.00	846.82	
		GAS OPERATIONS ANALYST/SPECIALIST, SR/EXP/PRN	178,174.00	15,603.18	4,334.22	55,684.35	45,239.12	
		ELECTRIC OPERATIONS SR. MGR/MANAGER/SUPERVISOR	148,320.96	16,428.03	-	15,831.00	1,299.45	
		HUMAN RESOURCES ANALYST/SPECIALIST, SR/EXP/PRN	176,792.04	24,017.92		11,234.54	2,819.03	
		GAS OPERATIONS DIRECTOR/SR. DIRECTOR/CHIEF	160,030.36	24,846.67	2,167.11		6,275.17	
		ELECTRIC OPERATIONS LINEMAN/TROUBLEMAN	129,022.03	21,010.07	2,107.11	117,399.29	0,273.17	•
		IT SR. MGR/MANAGER/SUPERVISOR	204,026.20	26,983.28	5,050.62	3,022.61	190.10	0
		ELECTRIC OPERATIONS SR. MGR/MANAGER/SUPERVISOR	146,941.84	10,093.01	5,550.02	73,559.14	710.22	
		ELECTRIC OPERATIONS SN: MGN/MANAGENSON ENVISOR ELECTRIC OPERATIONS ANALYST/SPECIALIST, SR/EXP/PRN	133,484.04	11,325.39	-	92,209.15	54,910.06	
		ELECTRIC OPERATIONS ANALYST/SPECIALIST, SR/EXP/PRN	122,332.84	3,809.81	-	15,961.46	10,164.96	
		GAS OPERATIONS CREW FOREMAN/LEADER	120,090.26	-	-	69,881.50	273.92	
		ELECTRIC OPERATIONS/HUMAN RESOURCES INSTRUCTOR/SR/EXP/PRN	101,680.90		-	33,428.23	1,627.19	
		GENERATION SR. MGR/MANAGER/SUPERVISOR	181,758.36	18,842.65	-	25,072.00	3,017.26	
		T SR. MGR/MANAGER/SUPERVISOR	204,052.46	26,428.42	6,548.94	5,000.00	358.83	3
		SHARED SERVICES PLANNER/SR/EXP/PRN	132,127.39	11,303.15	-	5,891.60	4,371.62	2
		ELECTRIC OPERATIONS LINEMAN/TROUBLEMAN	126,339.11		-	111,637.32	-	
		ELECTRIC OPERATIONS SR. MGR/MANAGER/SUPERVISOR	153,778.86	16,055.26	-	145,398.88	1,789.08	8
		ELECTRIC OPERATIONS ESTIMATOR/SR/EXP/PRN	114,685.35	•	-	78,691.42	881.17	7
		T ASSISTANT/ANALYST/SPECIALIST/SR/EXP/PRN	138,751.00	11,970.68	-	50.00	1,220.67	7
		ELECTRIC OPERATIONS ENGINEER/SR/EXP/PRN	158,328.00	13,700.32	-	39,677.55	197.90	
		ELECTRIC OPERATIONS DIRECTOR/SR. DIRECTOR/CHIEF	221,490.46	79,072.99	22,279.48	59,490.21	53,588.41	1
		ELECTRIC OPERATIONS CREW FOREMAN/LEADER	125,959.02	-	-	207,011.74	281.50	0
		ELECTRIC OPERATIONS LINEMAN/TROUBLEMAN	103,235.65	•	-	90,964.89	-	
		ELECTRIC OPERATIONS LINEMAN/TROUBLEMAN	119,406.26	•	-	159,749.16	-	
		IT ASSISTANT/ANALYST/SPECIALIST/SR/EXP/PRN	173,939.04	22,567.41	2,784.78	4,986.00	239.20	
		GAS OPERATIONS ANALYST/SPECIALIST, SR/EXP/PRN	142,177.80	11,856.78	-	800.00	4,644.28	8
		ELECTRIC OPERATIONS JOURNEYMAN/TECHNICIAN/SR/EXP/PRN	122,613.20		-	57,565.57		_
		ELECTRIC OPERATIONS SR. MGR/MANAGER/SUPERVISOR	136,473.50	14,144.29	-	12,625.48	3,276.93	3
		ELECTRIC OPERATIONS LINEMAN/TROUBLEMAN	128,210.68	- 15 150.01	-	54,932.50	10.615.5	7
		GAS OPERATIONS ANALYST/SPECIALIST, SR/EXP/PRN	175,400.00	15,150.91	-	20,775.22	18,615.57	7
		ELECTRIC OPERATIONS ENGINEER/ASSOC/SR/EXP/PRN	126,900.65	•	-	35,081.06	-	
		ELECTRIC OPERATIONS ENGINEER/ASSOC/SR/EXP/PRN GENERAL COUNSEL CHIEF COUNSEL	131,841.79 227,506.00	79,839.97	23,386.84	21,630.77	1,991.46	
		ELECTRIC OPERATIONS ESTIMATOR/SR/EXP/PRN	121,607.45	19,839.91	23,380.84	4,100.50 60,338.10	1,991.40	0
		ELECTRIC OPERATIONS ESTIMATOR/SR/EAFFRN ELECTRIC OPERATIONS OPERATOR/DISPATCHER/OPERATOR/SR/EXP/PRN	109,300.89		-	27,190.51	858.98	Q.
		GENERATION ENGINEER/SR/EXP/PRN	137,476.00	11,864.24	-	19,200.73	2,902.57	
		STRATEGY & POLICY ASST/TRADER/POLICY ANALYST/SPECIALIST, SR/EXP/PRN	148,584.30	19,251.87		1,508.88	2,702.37	,
		GAS OPERATIONS SR. MGR/MANAGER/SUPERVISOR	147,833.00	15,321.60		285.88	3,044.97	7
		SHARED SERVICES ANALYST/SPECIALIST, SR/EXP/PRN	126,913.94	10,964.17	_	1,184.46	347.82	
		ELECTRIC OPERATIONS LINEMAN/TROUBLEMAN	126,964.55		_	43,782.97	-	=
		ELECTRIC OPERATIONS CREW FOREMAN/LEADER	120,483.51		_	153,762.26	-	
		ELECTRIC OPERATIONS OPERATOR/DISPATCHER/OPERATOR/SR/EXP/PRN	124,155,59		_	151,300,85	375.26	6
		ELECTRIC OPERATIONS SR. MGR/MANAGER/SUPERVISOR	116,772.11	13,487.36	-	20,567.16	-	
		GAS OPERATIONS ANALYST/SPECIALIST, SR/EXP/PRN	137,377.48	12,052.76	-	-	2,176.18	8
		ELECTRIC OPERATIONS LINEMAN/TROUBLEMAN	122,884.86		-	107,615.63	232.00	
				14,646.74	-	-	699.68	
		CUSTOMER CARE AND CRE ANALYST/SPECIALIST, SR/EXP/PRN	169,540.96					
		CUSTOMER CARE AND CRE ANALYST/SPECIALIST, SR/EXP/PRN GAS OPERATIONS/FINANCE AND RISK ENGINEER/SR/EXP/PRN	138,142.00	11,921.70	-	17,476.90	531.49	9
					1,450.71	17,476.90 9,000.00	531.49 87.00	
		GAS OPERATIONS/FINANCE AND RISK ENGINEER/SR/EXP/PRN TT SR. MGR/MANAGER/SUPERVISOR ELECTRIC OPERATIONS DIRECTOR/SR. DIRECTOR/CHIEF	138,142.00	11,921.70	- 1,450.71 10,166.76			0
		GAS OPERATIONS/FINANCE AND RISK ENGINEER/SR/EXP/PRN IT SR. MGR/MANAGER/SUPERVISOR	138,142.00 184,380.86	11,921.70 23,896.31		9,000.00	87.00	0 7

ME INI	IALS OCCUPATION	BASE COMPENSATION PAYMENTS (1)	INCENTIVE PAYMENTS (2)	LONG TERM INCENTIVE PROGRAM PAYMENTS (3)	OTHER PAYMENTS (4)	EXPENSE REIMBURSEMENTS (5)	NOTES
	ELECTRIC OPERATIONS ANALYST/SPECIALIST, SR/EXP/PRN	168,756.00	14,602.68	-	3,470.70	1,747.88	3
	SHARED SERVICES ANALYST/SPECIALIST, SR/EXP/PRN	138,065.01	11,930.84	-	7,738.19	10,824.00)
	GENERATION ANALYST/SPECIALIST, SR/EXP/PRN	137,825.66	11,906.83	-	41,248.21	133.84	1
	CUSTOMER CARE AND CRE ANALYST/SPECIALIST, SR/EXP/PRN	131,249.00	11,350.88	-	-	295.80)
	ELECTRIC OPERATIONS ANALYST/SPECIALIST, SR/EXP/PRN	136,038.88		-	56,563.32	-	
	CUSTOMER CARE AND CRE SR. PROGRAM/PROJECT MGR/MGR/SUPERVISOR	148,978.24	19,305.46	-	2,134.00	191.54	
	T ASSISTANT/ANALYST/SPECIALIST/SR/EXP/PRN	189,044.96	24,500.80	-	-	4,792.03	3
	ELECTRIC OPERATIONS LINEMAN/TROUBLEMAN	125,732.65	-	-	25,106.33	-	
	GENERATION LEAD/FOREMAN	128,914.12		-	125,395.41	-	
	ELECTRIC OPERATIONS ENGINEER/ASSOC/SR/EXP/PRN	132,495.33		-	80,617.15	-	
	GAS OPERATIONS ANALYST/SPECIALIST, SR/EXP/PRN	120,016.14		-	13,687.43	143.26	
	ELECTRIC OPERATIONS ANALYST/SPECIALIST, SR/EXP/PRN	147,188.00	12,667.89	-	14,895.70	2,467.61	1
	ELECTRIC OPERATIONS OPERATOR/DISPATCHER/OPERATOR/SR/EXP/PRN	124,637.50		-	50,674.54	-	
	ELECTRIC OPERATIONS LINEMAN/TROUBLEMAN	81,926.00		-	104,112.36	-	
	GAS OPERATIONS ANALYST/SPECIALIST, SR/EXP/PRN	143,824.01	17,126.49	-	1,000.00	40.98	
	FINANCE AND RISK ASSISTANT/ANALYST/SPECIALIST, SR/EXP/PRN	177,888.00	24,012.88	-	9,361.64	540.00	
	GAS OPERATIONS CREW FOREMAN/LEADER	116,633.30		-	21,094.34	291.21	I
	ELECTRIC OPERATIONS LINEMAN/TROUBLEMAN	129,383.95	-	-	64,193.30	-	
	GAS OPERATIONS ANALYST/SPECIALIST, SR/EXP/PRN	161,967.66	13,827.80	-	-	9,765.48	3
	GAS OPERATIONS ENGINEER/ASSOC/SR/EXP/PRN	106,290.83	-	-	44,887.95		
	ELECTRIC OPERATIONS CREW FOREMAN/LEADER	142,399.96		-	92,173.98	-	
	SHARED SERVICES ANALYST/SPECIALIST, SR/EXP/PRN	160,176.00	13,860.23	-	17,666.97	13,042.26	5
	ELECTRIC OPERATIONS ESTIMATOR/SR/EXP/PRN	128,844.94		-	43,435.58	1,010.94	
	ELECTRIC OPERATIONS CREW FOREMAN/LEADER	117,150.31		-	12,089.64	101.50)
	ELECTRIC OPERATIONS ANALYST/SPECIALIST, SR/EXP/PRN	124,042.26	12,126.37	-	13,587.71	9,819.14	1
	ELECTRIC OPERATIONS CREW FOREMAN/LEADER	128,144.29		-	104,896.09	-	
	ELECTRIC OPERATIONS LINEMAN/TROUBLEMAN	132,424.37	-	-	173,205.41	110.45	5
	T ASSISTANT/ANALYST/SPECIALIST/SR/EXP/PRN	139,480.70	12,040.35	-	9,752.07	1,545.58	3
	ELECTRIC OPERATIONS ANALYST/SPECIALIST, SR/EXP/PRN	171,528.19	14,836.98	-	2,041.44	4,374.00)
	ELECTRIC OPERATIONS SR. MGR/MANAGER/SUPERVISOR	42,932.59	7,747.68	-	6,412.88	-	
	GENERATION ANALYST/SPECIALIST, SR/EXP/PRN	188,439.88		-	27,639.15	-	
	CUSTOMER CARE AND CRE ANALYST/SPECIALIST, SR/EXP/PRN	135,723.04	11,725.18	-	700.00	-	
	FINANCE AND RISK ASSISTANT/ANALYST/SPECIALIST, SR/EXP/PRN	153,025.70	19,819.54	-	3,050.00	197.20)
	ELECTRIC OPERATIONS ENGINEER/ASSOC/SR/EXP/PRN	120,744.21		-	38,514.85	130.70)
	CUSTOMER CARE AND CRE SR. PROGRAM/PROJECT MGR/MGR/SUPERVISOR	126,230.30	13,186.87	-	6,925.93	2,164.97	7
	SHARED SERVICES PLANNER/SR/EXP/PRN	129,722.45	11,603.22	-	7,743.85	10,423.89	•
	ELECTRIC OPERATIONS ENGINEER/ASSOC/SR/EXP/PRN	130,542.70		-	23,571.82	731.38	3
	GAS OPERATIONS SR. MGR/MANAGER/SUPERVISOR	192,267.20	24,915.11	-	10,000.00	5,342.89	•
	ELECTRIC OPERATIONS ANALYST/SPECIALIST, SR/EXP/PRN	131,648.84	11,373.21	-	14,564.61	23,418.74	1
	CUSTOMER CARE AND CRE SR. PROGRAM/PROJECT MGR/MGR/SUPERVISOR	57,924.69	7,461.22	2,883.51	2,113.70	3,188.53	3
	ELECTRIC OPERATIONS LINEMAN/TROUBLEMAN	127,096.89	-	-	188,907.72	-	
	GAS OPERATIONS ANALYST/SPECIALIST, SR/EXP/PRN	160,270.00	14,017.49	-	18,686.08	7,478.82	2
	GAS OPERATIONS ANALYST/SPECIALIST, SR/EXP/PRN	140,442.66	12,132.28	-	24,806.88	20,694.14	1
	ELECTRIC OPERATIONS SR. MGR/MANAGER/SUPERVISOR	137,105.15	4,753.46	-	-	2,504.43	3
	ELECTRIC OPERATIONS SR. MGR/MANAGER/SUPERVISOR	143,106.84	16,083.02	-	171,140.26	670.23	3
	POWER GENERATION ANALYST/SPECIALIST, SR/EXP/PRN	158,255.00	17,917.52	-	1,000.00	7,276.35	5
	T ASSISTANT/ANALYST/SPECIALIST/SR/EXP/PRN	125,193.50	10,821.32	-	4,000.00	-	
	GENERATION ANALYST/SPECIALIST, SR/EXP/PRN	177,056.76	15,448.04	-	35,900.15	-	
	CUSTOMER CARE AND CRE ANALYST/SPECIALIST, SR/EXP/PRN	148,405.84	12,817.48	-	-	266.72	
	GAS OPERATIONS SR. MGR/MANAGER/SUPERVISOR	141,441.30	17,120.86	-	2,689.32	2,548.53	3
	GENERATION SR. MGR/MANAGER/SUPERVISOR	166,254.43	17,330.06	-	1,186.08	1,961.54	1
	GENERAL COUNSEL ANALYST/SPECIALIST, SR/EXP/PRN	116,040.77	10,593.90	-	950.49	-	
	ELECTRIC OPERATIONS DIRECTOR/SR. DIRECTOR/CHIEF	206,034.10	73,388.72	9,937.85	25,288.24	22,277.83	3
				_	48,269.85	-	
	POWER GENERATION TECHNICIAN/OPERATOR/ENGINEER	125,302.44	-				
	POWER GENERATION TECHNICIAN/OPERATOR/ENGINEER ELECTRIC OPERATIONS ESTIMATOR/SR/EXP/PRN	114,345.40			96,475.36		
	POWER GENERATION TECHNICIAN/OPERATOR/ENGINEER		19,771.58	-	96,475.36 11,300.00	17,555.13	3
	POWER GENERATION TECHNICIAN/OPERATOR/ENGINEER ELECTRIC OPERATIONS ESTIMATOR/SR/EXP/PRN	114,345.40				- 17,555.13 4,884.79	
	POWER GENERATION TECHNICIAN/OPERATOR/ENGINEER ELECTRIC OPERATIONS ESTIMATOR/SR/EXP/PRN SAFETY, HEALTH, ECAP & DOT ASSISTANT/ANALYST/SPECIALIST, SR/EXP/PRN	114,345.40 130,561.32	- 19,771.58	- - -)
	POWER GENERATION TECHNICIAN/OPERATOR/ENGINEER ELECTRIC OPERATIONS ESTIMATOR/SR/EXP/PRN SAFETY, HEALTH, ECAP & DOT ASSISTANT/ANALYST/SPECIALIST, SR/EXP/PRN GAS OPERATIONS SR. MGR/MANAGER/SUPERVISOR	114,345.40 130,561.32 172,583.14	19,771.58 22,364.34	- - - -	11,300.00	4,884.79) 1
	POWER GENERATION TECHNICIAN/OPERATOR/ENGINEER ELECTRIC OPERATIONS ESTIMATOR/SR/EXP/PRN SAFETY, HEALTH, ECAP & DOT ASSISTANT/ANALYST/SPECIALIST, SR/EXP/PRN GAS OPERATIONS SR. MGR/MANAGER/SUPERVISOR ELECTRIC OPERATIONS LINEMAN/TROUBLEMAN	114,345.40 130,561.32 172,583.14 119,816.57	19,771.58 22,364.34	- - - -	11,300.00	4,884.79 1,298.24) 1
	POWER GENERATION TECHNICIAN/OPERATOR/ENGINEER ELECTRIC OPERATIONS ESTIMATOR/SR/EXP/PRN SAFETY, HEALTH, ECAP & DOT ASSISTANT/ANALYST/SPECIALIST, SR/EXP/PRN GAS OPERATIONS SR. MGR/MANAGER/SUPERVISOR ELECTRIC OPERATIONS LINEMAN/TROUBLEMAN CUSTOMER CARE OPERATIONS/ADMINISTRATOR	114,345.40 130,561.32 172,583.14 119,816.57 176,202.50	19,771.58 22,364.34 - 15,203.25	- - - - -	11,300.00 - 157,911.24 -	4,884.79 1,298.24) 1
	POWER GENERATION TECHNICIAN/OPERATOR/ENGINEER ELECTRIC OPERATIONS ESTIMATOR/SRE/EXPPRN SAFETY, HEALTH, ECAP & DOT ASSISTANT/ANALYST/SPECIALIST, SR/EXP/PRN GAS OPERATIONS SR. MGR/MANAGER/SUPERVISOR ELECTRIC OPERATIONS LINEMAN/TROUBLEMAN CUSTOMBE CARE OPERATIONS/ADMINISTRATOR ELECTRIC OPERATIONS SR. MGR/MANAGER/SUPERVISOR	114,345.40 130,561.32 172,583.14 119,816.57 176,202.50 140,078.14	19,771.58 22,364.34 - 15,203.25 14,525.56	- - - - - -	11,300.00 - 157,911.24 - 95,325.60	4,884.75 1,298.24 18,896.20	2

E	INITIALS	OCCUPATION	BASE COMPENSATION PAYMENTS (1)	INCENTIVE PAYMENTS (2)	LONG TERM INCENTIVE PROGRAM PAYMENTS (3)	OTHER PAYMENTS (4)	EXPENSE REIMBURSEMENTS (5)	NOTES
		FINANCE AND RISK SR. MGR/MANAGER/SUPERVISOR	37,419.72	7,288.88	-	6,166.34	180.00)
		CUSTOMER CARE AND CRE SR. PROGRAM/PROJECT MGR/MGR/SUPERVISOR	195,508.70	25,315.27	8,867.95	3,100.75	4,765.20)
		CUSTOMER CARE AND CRE ANALYST/SPECIALIST, SR/EXP/PRN	144,646.96	12,592.35	-	5,717.26	9,395.61	1
		ELECTRIC OPERATIONS ANALYST/SPECIALIST, SR/EXP/PRN	106,317.39	10,891.69	-	1,500.00	1,772.72	
		ETHICS & COMPLIANCE ASSISTANT/ANALYST/SPECIALIST, SR/EXP/PRN	145,831.02	20,107.05	-	7,539.20	2,152.38	3
		GAS OPERATIONS SR. MGR/MANAGER/SUPERVISOR	142,559.16	14,782.85	-	46,934.34	-	
		POWER GENERATION SR. MGR/MANAGER/SUPERVISOR	166,867.79	21,177.28	-	8,667.30	9,414.78	
		ELECTRIC OPERATIONS SR. MGR/MANAGER/SUPERVISOR	170,704.34	17,996.73	-	23,840.57	11,706.76	
		GAS OPERATIONS ANALYST/SPECIALIST, SR/EXP/PRN	103,496.29	10,940.61	-	1,279.72	743.28	
		GAS OPERATIONS ANALYST/SPECIALIST, SR/EXP/PRN	128,267.43	15,479.94	-	218.08	12,933.38	
		ELECTRIC OPERATIONS CREW FOREMAN/LEADER ELECTRIC OPERATIONS LINEMAN/TROUBLEMAN	133,804.33 125,807.60	•	-	137,597.02	197.20)
		GENERATION ANALYST/SPECIALIST, SR/EXP/PRN	125,807.60	•	-	255,545.55	286.74	
		SAFETY, HEALTH, ECAP & DOT ASSISTANT/ANALYST/SPECIALIST, SR/EXP/PRN	13,353.22	18.537.87	-	8,941.96 100,663.44	22,859.83	
		ELECTRIC OPERATIONS CREW FOREMAN/LEADER	18,513.12	16,337.67	-	10,071.95	22,839.83	,
		GAS OPERATIONS SR. MGR/MANAGER/SUPERVISOR	91,347.28	13,319.04	-	1,000.00	1,264.37	7
		ELECTRIC OPERATIONS CREW FOREMAN/LEADER	130,321.98	13,319.04	-	141,244.04	1,204.37	,
		GENERATION INSTRUCTOR/SR/EXP/PRN		14,061.00	-	38,279.08	-	
		GAS OPERATIONS SR. MGR/MANAGER/SUPERVISOR	162,760.96 116,168.36	14,061.00	-	56,309.99	11,031.35	5
		GAS OPERATIONS SR. MOR/MANAGER/SUPERVISOR GAS OPERATIONS ANALYST/SPECIALIST, SR/EXP/PRN	178,427.66	15,410.40	-	2,000.00	370.36	
		ELECTRIC OPERATIONS INSPECTOR/OPERATOR	178,427.66	15,410.40	-	25,785.81	370.36	
		GAS OPERATIONS SR. MGR/MANAGER/SUPERVISOR	153,433.16	17,629.96	-	23,763.61	3,390.84	
		GAS OPERATIONS 3N. MORIMANAGENSOFER VISOR GAS OPERATIONS ANALYST/SPECIALIST, SR/EXP/PRN	135,689.14	11,722.27		2,654.60	11,339.54	
		SAFETY, HEALTH, ECAP & DOT SR. MGR/MANAGER/SUPERVISOR	147,600.00	19,126.87		9,200.00	19,857.42	
		FINANCE AND RISK SR. MGR/MANAGER/SUPERVISOR	139,748.00	18,041.34		3,000.00	336.77	
		ELECTRIC OPERATIONS SR. MGR/MANAGER/SUPERVISOR	130,269.65	11,728.03		34,259.36	1,563.45	
		ELECTRIC OPERATIONS LINEMAN/TROUBLEMAN	109,060.26	11,720.03		119,358.93	1,923.86	
		ELECTRIC OPERATIONS ANALYST/SPECIALIST, SR/EXP/PRN	167,317.10	14,458.46		3,000.00	1,723.60	,
		ELECTRIC OPERATIONS SR. MGR/MANAGER/SUPERVISOR	190,396.66	24,659.74	4,334.22	5,502.99	1,182.55	5
		ELECTRIC OPERATIONS OPERATOR/DISPATCHER/OPERATOR/SR/EXP/PRN	133,529.30	24,037.74		88,242.06	1,102.33	,
		FINANCE AND RISK SR. MGR/MANAGER/SUPERVISOR	139,434.92	21,960.11	5,229.72	3,117.91	29.41	1
		GENERATION TECHNICIAN/SR/EXP/PRN	123,164.68		-	66,697.70	1,812.34	
		SHARED SERVICES SPECIALIS/SR/EXP/PRN	138,672.00	11,997.38	-	9,899.37	14,148.62	
		GENERATION SR. MGR/MANAGER/SUPERVISOR	155,007.72	16,859.47	_	21,353.91	2,321.29	
		GAS OPERATIONS SR. MGR/MANAGER/SUPERVISOR	107,824.79	15,143.36	-	85,183.23	6,383.73	
		ELECTRIC OPERATIONS ANALYST/SPECIALIST, SR/EXP/PRN	197,196.00	17,063.63	-	28,591.92	2,400.52	
		ELECTRIC OPERATIONS ANALYST/SPECIALIST, SR/EXP/PRN	177,216.00	15,334.72	-	29,784.60	5,536.88	
		ELECTRIC OPERATIONS INSPECTOR/OPERATOR	125,422.92	-	-	61,029.05	540.12	
		ELECTRIC OPERATIONS LINEMAN/TROUBLEMAN	118,443.51		-	89,589.74	-	
		CUSTOMER CARE AND CRE SR. MGR./MGR/SUPV/DIR/SR. DIR/CHIEF	238,364.04	97,959.74	22,585.48	4,228.69	7,380.83	3
		POWER GENERATION SR. MGR/MANAGER/SUPERVISOR	187,157.66	24,227.69	9,465.21	7,159.52	13,226.82	
		ELECTRIC OPERATIONS LINEMAN/TROUBLEMAN	117,317.72		-	135,776.26	404.92	
		ELECTRIC OPERATIONS ENGINEER/SR/EXP/PRN	123,664.03	10,633.43	-	14,557.63	3,096.38	
		GAS OPERATIONS SR. MGR/MANAGER/SUPERVISOR	128,332.40	5,969.96	-	35,412.17	61.63	
		SUPPLY CHAIN/MATERIALS ANALYST/SPECIALIST, SR/EXP/PRN	128,190.26	11,062.87	-	3,425.31	6,023.28	3
		ELECTRIC OPERATIONS OPERATOR/DISPATCHER/OPERATOR/SR/EXP/PRN	105,174.85	-	-	51,666.89	-	
		GAS OPERATIONS ANALYST/SPECIALIST, SR/EXP/PRN	178,680.70	23,152.15	-		139.89	9
		ELECTRIC OPERATIONS ENGINEER/SR/EXP/PRN	136,940.00	11,817.99	-	900.00	6,564.84	4
		GAS OPERATIONS PROGRAM/PROJECT MGR/SR/EXP/PRN	149,560.00	13,552.47	-	19,259.06	8,763.54	1
		ELECTRIC OPERATIONS ANALYST/SPECIALIST, SR/EXP/PRN	107,207.69	8,759.73	-	50.00	956.79)
		POWER GENERATION DIRECTOR/SR. DIRECTOR/CHIEF	211,099.86	76,567.61	18,556.69	14,977.86	2,072.84	1
		GAS OPERATIONS SR. MGR/MANAGER/SUPERVISOR	167,164.96	21,661.07	-	-	626.33	
		GENERAL COUNSEL SENIOR COUNSEL	157,100.36	77,038.53	16,293.23	30,685.93	440.75	5
		ELECTRIC OPERATIONS LINEMAN/TROUBLEMAN	125,638.06		-	119,285.07	-	
		ELECTRIC OPERATIONS ANALYST/SPECIALIST, SR/EXP/PRN	124,103.07	10,562.53	-	50.00	194.00)
		GENERATION INSTRUCTOR/TRAINER/TECHNICIAN/SR/EXP/PRN	124,859.70	-	-	85,380.00		
		ELECTRIC OPERATIONS SR. MGR/MGR./SUPV.	15,304.68		-			
		ELECTRIC OPERATIONS CREW FOREMAN/LEADER	130,779.54	-	-	28,001.76		
		ELECTRIC OPERATIONS LINEMAN/TROUBLEMAN	74,751.68	-	-	34,288.72		
		GAS OPERATIONS ANALYST/SPECIALIST, SR/EXP/PRN	130,818.78	11,348.91	-	2,526.32	2,777.79)
		GAS OPERATIONS SR. MGR/MANAGER/SUPERVISOR	135,607.36	14,054.52	-	40,986.27	-	
		POWER GENERATION ENGINEER/ASSOC/SR/EXP/PRN	16,532.69	-	-	15,776.70	184.85	5
		GENERATION SR. MGR/MANAGER/SUPERVISOR	175,779.64	18.221.88		30,262.68		

AME	INITIALS	OCCUPATION	BASE COMPENSATION PAYMENTS (1)	INCENTIVE PAYMENTS (2)	LONG TERM INCENTIVE PROGRAM PAYMENTS (3)	OTHER PAYMENTS (4)	EXPENSE REIMBURSEMENTS (5)	NOTES
		CUSTOMER CARE AND CRE SR. PROGRAM/PROJECT MGR/MGR/SUPERVISOR	212,725.73	28,091.54	6,892.29	-	4,244.32	2
		ELECTRIC OPERATIONS OPERATOR/DISPATCHER/OPERATOR/SR/EXP/PRN	120,510.52		-	107,883.83	-	
		POWER GENERATION SR. MGR/MANAGER/SUPERVISOR	137,259.14	14,597.64	-	71,446.36	27,668.46	5
		ELECTRIC OPERATIONS LINEMAN/TROUBLEMAN	121,681.70	-	-	182,366.23	157.76	5
		SHARED SERVICES SPECIALIS/SR/EXP/PRN	138,744.00	12,005.69	-	2,150.68	565.63	
		SUPPLY CHAIN/MATERIALS SR. MGR/MANAGER/SUPERVISOR	190,536.66	24,700.72	3,255.88	-	6,195.14	1
		GAS OPERATIONS ANALYST/SPECIALIST, SR/EXP/PRN	160,097.00	13,830.87	-	23,597.13	9,166.71	1
		ELECTRIC OPERATIONS LINEMAN/TROUBLEMAN	127,761.32	-	-	108,115.87	-	
		ELECTRIC OPERATIONS SR. MGR/MANAGER/SUPERVISOR	142,669.04	14,657.02	-	79,953.91	5,271.73	3
		ELECTRIC OPERATIONS COORDINATOR/SR/EXP/PRN	128,498.92	-	-	77,976.47	-	
		GENERATION ANALYST/SPECIALIST, SR/EXP/PRN	138,647.30	11,947.54	-	5,586.48	-	
		ELECTRIC OPERATIONS ANALYST/SPECIALIST, SR/EXP/PRN	136,741.04	11,825.85	-	-	3,196.24	1
		GAS OPERATIONS SR. MGR/MANAGER/SUPERVISOR	143,801.88	15,540.72	-	21,870.42	15,960.78	3
		ELECTRIC OPERATIONS ESTIMATOR/SR/EXP/PRN	116,713.63		-	36,284.21	-	
		GAS OPERATIONS LEADER/FOREMAN	127,555.59	-	-	35,390.59	18.00)
		ELECTRIC OPERATIONS ESTIMATOR/SR/EXP/PRN	119,634.15	-	-	4,190.05	-	
		GENERATION SR. MGR/MANAGER/SUPERVISOR	177,658.92	23,009.99	-	200.00	681.80)
		ELECTRIC OPERATIONS OPERATOR/DISPATCHER/OPERATOR/SR/EXP/PRN	123,303.48		-	104,063.28	498.24	4
		GENERATION ANALYST/SPECIALIST, SR/EXP/PRN	146,566.00	12,699.16	-	32,790.35	522.46	
		POWER GENERATION SR. MGR/MANAGER/SUPERVISOR	143,032.04	15,614.98	-	79,760.38		
		ELECTRIC OPERATIONS DIRECTOR/SR. DIRECTOR/CHIEF	215,985.11	52,057.07	13,438.17	29,100.00	4,090.03	3
		GAS OPERATIONS ANALYST/SPECIALIST, SR/EXP/PRN	157,980.99	13,792.92	· -	2,000.00	12,548.15	5
		SHARED SERVICES SPECIALIS/SR/EXP/PRN	138,744.00	12,005.69	_	6,244.71	13,586.79	
		GENERATION PROGRAM/PROJECT MGR/SR/EXP/PRN	61,944.15	· -	-	52,960.62	488.36	
		CUSTOMER CARE AND CRE SR. PROGRAM/PROJECT MGR/MGR/SUPERVISOR	121,017.16	12,398.72	-	900.00	-	
		GENERATION INSTRUCTOR/SR/EXP/PRN	146,691.54	12,672.76	_	21,355.24	_	
		STRATEGY & POLICY ASST./TRADER/POLICY ANALYST/SPECIALIST, SR/EXP/PRN	143,479.48	18,469.69	_	8,000.00	(2.30	0)
		ELECTRIC OPERATIONS LINEMAN/TROUBLEMAN	115,151.42	10,103.03	_	28,492.63	(2.50	"
		ELECTRIC OPERATIONS LINEMAN/TROUBLEMAN	131,824.59			125,594.69	68.67	7
		ELECTRIC OPERATIONS ENGINEER/SR/EXP/PRN	127,836.65			40,862.16	826.51	
		SUPPLY CHAIN/MATERIALS SR. MGR/MANAGER/SUPERVISOR	148,671.30	15,400.45		64,191.41	33,363.44	
		ELECTRIC OPERATIONS OPERATOR/DISPATCHER/OPERATOR/SR/EXP/PRN	116,871.54	15,100.15		219,653.46	660.08	
		GAS OPERATIONS ENGINEER/ASSOC/SR/EXP/PRN	122,891.60			24,794.56	-	•
		ELECTRIC OPERATIONS ENGINEER/ASSOC/SR/EXP/PRN	131,359.75			1,383.97	117.56	6
		ELECTRIC OPERATIONS ENGINEER/ASSOC/SN/EAF/FRN ELECTRIC OPERATIONS SR. MGR/MANAGER/SUPERVISOR	139,421.25	14,810.62	-	82,654.68	3,343.85	
		IT ASSISTANT/ANALYST/SPECIALIST/SR/EXP/PRN	186,820.54	24,699.24	2,231.78	5,256.37	3,343.03	•
		GAS OPERATIONS/FINANCE AND RISK ENGINEER/SR/EXP/PRN	10,500.00	24,033.24	2,231.76	3,230.37	-	
		ELECTRIC OPERATIONS ESTIMATOR/SR/EXP/PRN	120,995.85	-	-	80,813.40	-	
		STRATEGY & POLICY DIRECTOR/SR. DIRECTOR/CHIEF	123,199.59	62.244.85	-	21,410.80	2,883.30	0
		ELECTRIC OPERATIONS SR. MGR/MANAGER/SUPER VISOR		14,089.45	-			
			135,299.41		-	116,405.18	1,593.58	,
		GAS OPERATIONS SR. MGR/MANAGER/SUPERVISOR	126,002.82	12,830.99	-	40,130.59	10.00	0
		ELECTRIC OPERATIONS ANALYST/SPECIALIST, SR/EXP/PRN	27,105.00	•	-	5,980.40	10.00	,
		ELECTRIC OPERATIONS JOURNEYMAN/TECHNICIAN/SR/EXP/PRN	130,771.52		-	109,229.03	-	
		ELECTRIC OPERATIONS LINEMAN/TROUBLEMAN	114,389.66	-	-	180,857.34		
		ELECTRIC OPERATIONS ESTIMATOR/SR/EXP/PRN	118,877.89		-	52,992.41	12.82	
		GAS OPERATIONS ANALYST/SPECIALIST, SR/EXP/PRN	137,069.75	-		32,252.62	1,049.46	
		GAS OPERATIONS SR. MGR/MANAGER/SUPERVISOR	184,803.04	23,910.70	2,199.87	250.00	1,372.44	
		CUSTOMER CARE AND CRE ANALYST/SPECIALIST, SR/EXP/PRN	174,510.46	22,788.19	-	865.34	3,014.68	;
		ELECTRIC OPERATIONS ENGINEER/SR/EXP/PRN	100,522.50	10,434.66	-	14,830.85		
		ELECTRIC OPERATIONS CREW FOREMAN/LEADER	128,350.37	-	-	132,147.51	329.44	
		GAS/ELECTRIC OPERATIONS SPECIALIST/SR/EXP/PRN	125,811.59	-	-	59,392.37	5,672.83	3
		ELECTRIC OPERATIONS JOURNEYMAN/TECHNICIAN/SR/EXP/PRN	133,261.26	-	-	36,301.52	-	
		ELECTRIC OPERATIONS ANALYST/SPECIALIST, SR/EXP/PRN	168,756.00	14,602.68	-	215.00	589.78	
		CUSTOMER CARE AND CRE SR. PROGRAM/PROJECT MGR/MGR/SUPERVISOR	181,877.66	20,550.91	-	3,192.37	140.74	1
		ELECTRIC OPERATIONS OPERATOR/DISPATCHER/OPERATOR/SR/EXP/PRN	124,215.32	-	-	31,747.22		
		ELECTRIC OPERATIONS LINEMAN/TROUBLEMAN	112,871.72		-	98,436.50		
		GAS OPERATIONS CREW FOREMAN/LEADER	118,652.00	-	-	135,376.00	-	
		ELECTRIC OPERATIONS ENGINEER/SR/EXP/PRN	142,440.00	12,325.51	-	1,893.52	3,599.10)
		ELECTRIC OPERATIONS LINEMAN/TROUBLEMAN	132,048.05		-	97,523.42		
		SUPPLY CHAIN/MATERIALS ANALYST/SPECIALIST, SR/EXP/PRN	123,227.80	12,032.74	-	1,300.00	2,818.57	7
		ELECTRIC OPERATIONS ENGINEER/ASSOC/SR/EXP/PRN	102,353.60	-	-	33,450.13	44.00)
		CUSTOMER CARE AND CRE ANALYST/SPECIALIST, SR/EXP/PRN	133,182.78	11,777.19	-	3,150.00	-	

NAME	INITIALS	OCCUPATION	BASE COMPENSATION PAYMENTS (1)	INCENTIVE PAYMENTS (2)	LONG TERM INCENTIVE PROGRAM PAYMENTS (3)	OTHER PAYMENTS (4)	EXPENSE REIMBURSEMENTS (5)	NOTES
		ELECTRIC OPERATIONS SR. MGR/MANAGER/SUPERVISOR	141,473.36	14,654.84	-	31,766.55	3,319.69	
		GENERATION TECHNICIAN/OPERATOR	1,855.80		-	-		
		GENERATION ANALYST/SPECIALIST, SR/EXP/PRN	13,485.48	•		18,547.20		
		ELECTRIC OPERATIONS LINEMAN/TROUBLEMAN	113,674.95	-	-	117,774.11	-	
		GAS OPERATIONS COORDINATOR/SR/EXP/PRN ELECTRIC OPERATIONS CREW FOREMAN/LEADER	126,734.20 124,703.35	•	-	55,039.24 108,109.39	464.24	
		ELECTRIC OPERATIONS CREW FOREMAN/LEADER ELECTRIC OPERATIONS ANALYST/SPECIALIST, SR/EXP/PRN	124,703.35	10,960.39	-	245.16	6,582.36	
		GENERATION SR. MGR/MANAGER/SUPER VISOR	183,312.24	23,705.94	-	84,636.06	9,071.19	
		ELECTRIC OPERATIONS LINEMAN/TROUBLEMAN	118,922.13	23,703.74		199,043.55	5,071.15	
		GAS OPERATIONS ANALYST/SPECIALIST, SR/EXP/PRN	168,615.46	21,850.17	358.20	-	_	
		GENERATION SR. MGR/MANAGER/SUPERVISOR	170,904.34	17,717.44	-	68,474.04	-	
		FINANCE AND RISK DIRECTOR/SR. DIRECTOR/CHIEF	210,822.34	77,602.26	20,530.42	2,875.27	66.98	
		SUPPLY CHAIN/MATERIALS SR. MGR/MANAGER/SUPERVISOR	140,981.86	14,429.96	-	53,450.64	42,125.47	
		ELECTRIC OPERATIONS ANALYST/SPECIALIST, SR/EXP/PRN	129,562.64	11,191.51	-	36,065.40	7,187.01	
		ELECTRIC OPERATIONS COORDINATOR/SR/EXP/PRN	133,885.36	-	-	42,530.54	-	
		ELECTRIC OPERATIONS SR. MGR/MANAGER/SUPERVISOR	171,523.34	22,224.05	-	6,200.00	2,748.57	
		ELECTRIC OPERATIONS ANALYST/SPECIALIST, SR/EXP/PRN	158,048.00	14,080.01	-	6,558.25	1,675.64	
		ELECTRIC OPERATIONS LINEMAN/TROUBLEMAN	99,945.72	-	-	75,227.63	31.86	
		ELECTRIC OPERATIONS ENGINEER/ASSOC/SR/EXP/PRN	128,970.70		-	6,456.73	1,471.20	
		ELECTRIC OPERATIONS ENGINEER/ASSOC/SR/EXP/PRN	127,142.91	-	-	2,390.66		
		ELECTRIC OPERATIONS SR. MGR/MANAGER/SUPERVISOR	182,653.17	24,718.31	-	29,279.17	334.80	
		STRATEGY & POLICY SR. MGR/MANAGER/SUPERVISOR GAS OPERATIONS LEADER/FOREMAN	132,964.66 125,711.63	11,406.19	-	42.76		
		GAS OPERATIONS LEADER/FOREMAN GAS OPERATIONS LEADER/FOREMAN	125,/11.63 126,680.00		-	39,324.65 63,149.45		
		GAS OPERATIONS LEADER/FOREMAN GENERATION LEAD/FOREMAN	126,680.00 91,760.34		-	63,149.45 17,082.91		
		ELECTRIC OPERATIONS ESTIMATOR/SR/EXP/PRN	119,899.12		-	104,543.47	307.40	
		IT ASSISTANT/ANALYST/SPECIALIST/SR/EXP/PRN	160,340.00	13,861.84	-	5,919.47	1,448.01	
		IT ASSISTANT/ANALYST/SPECIALIST/SR/EXP/PRN	151,179.82	13,280.82	-	295.16	1,440.01	
		GENERATION INSTRUCTOR/TRAINER/TECHNICIAN/SR/EXP/PRN	120,653.29		-	130,061.78	42.70	
		GAS OPERATIONS SR. MGR/MANAGER/SUPERVISOR	135,216.64	13,887.11	-	2,755.76	49,801.11	
		ELECTRIC OPERATIONS JOURNEYMAN/TECHNICIAN/SR/EXP/PRN	86,311.44		-	51,006.57	-	
		GAS OPERATIONS DIRECTOR/SR. DIRECTOR/CHIEF	205,440.42	76,824.87	16,987.21	8,000.00	2,094.66	
		ELECTRIC OPERATIONS LINEMAN/TROUBLEMAN	118,270.40		-	107,914.40	-	
		GAS/ELECTRIC OPERATIONS SPECIALIST/SR/EXP/PRN	121,882.98		-	32,913.66	1,439.69	
		IT ASSISTANT/ANALYST/SPECIALIST/SR/EXP/PRN	124,472.96	13,244.18	-	32,263.96	1,833.09	
		GAS OPERATIONS SR. MGR/MANAGER/SUPERVISOR	190,910.66	24,713.53	8,193.60	1,762.20	14,194.05	
		ELECTRIC OPERATIONS LINEMAN/TROUBLEMAN	127,046.33		-	112,076.10		
		ELECTRIC OPERATIONS LINEMAN/TROUBLEMAN	120,706.37	- 175.01	-	97,727.48		
		IT SR. MGR/MANAGER/SUPERVISOR	145,006.86	5,177.81	-	78,329.33	6,131.13	
		SHARED SERVICES ANALYST/SPECIALIST, SR/EXP/PRN ELECTRIC OPERATIONS SR. MGR/MANAGER/SUPERVISOR	168,608.98	14,440.34	-	726.68	1,503.67	
		ELECTRIC OPERATIONS SR. MGR/MANAGER/SUPERVISOR ELECTRIC OPERATIONS ANALYST/SPECIALIST, SR/EXP/PRN	145,166.86 81,562.71	15,048.46 9,230.18	-	30,823.66 7,819.73	9,166.97 61.90	
		GAS OPERATIONS SR. MGR/MANAGER/SUPERVISOR	148,987.65	9,230.18 20,528.85	3,259.62	6,342.96	309.72	
		ELECTRIC OPERATIONS CREW FOREMAN/LEADER	148,987.05	20,528.85	3,239.62	86,795.71	309.72	
		ELECTRIC OPERATIONS CREW FOREMAN/LEADER ELECTRIC OPERATIONS DIRECTOR/SR. DIRECTOR/CHIEF	205,182.46	76,789.26	14,709.78	67,149.41	24,585.74	
		GENERATION PROCEDUE WRITER/PLANNER/SR/EXP/PRN	39,494.86	70,707.20	-	16,810.54	2,500.71	
		HUMAN RESOURCES SR. MGR/MANAGER/SUPERVISOR	16,256.92		7,102.62	13,666.14		
		CUSTOMER CARE AND CRE ANALYST/SPECIALIST, SR/EXP/PRN	41,170.65	1,144.59	-,-,-,-,-	8,000.00	384.42	
		SUPPLY CHAIN/MATERIALS ANALYST/SPECIALIST, SR/EXP/PRN	133,341.82	11,525.62	-	10,189.21	5,434.74	
		GENERATION ANALYST/SPECIALIST, SR/EXP/PRN	160,388.00	13,883.94	-	46,012.33	1,774.40	
		GENERATION ANALYST/SPECIALIST, SR/EXP/PRN	41,206.40	-		19,220.84		
		GAS OPERATIONS LEADER/CREW/FOREMAN	132,287.21		-	51,911.18	39.68	
		GENERATION PROGRAM/PROJECT MGR/SR/EXP/PRN	59,941.95	-	-	61,664.18	225.04	
		ELECTRIC OPERATIONS OPERATOR/DISPATCHER/OPERATOR/SR/EXP/PRN	107,988.77	-	-	31,034.83	136.30	
		ELECTRIC OPERATIONS OPERATOR/DISPATCHER/OPERATOR/SR/EXP/PRN	120,725.08	-	-	71,764.65		
		GAS OPERATIONS ANALYST/SPECIALIST, SR/EXP/PRN	199,625.04	25,848.26	3,111.75	1,750.00	495.00	
		GENERATION ANALYST/SPECIALIST, SR/EXP/PRN	14,908.26	-		14,943.83		
		IT ASSISTANT/ANALYST/SPECIALIST/SR/EXP/PRN	147,608.04	19,925.43	6,011.64	6,928.24		
		POWER GENERATION ANALYST/SPECIALIST, SR/EXP/PRN	138,980.00	12,013.20	-	2,069.71	593.68	
		GAS OPERATIONS ANALYST/SPECIALIST, SR/EXP/PRN	180,248.76	23,140.03	-	585.23	7,446.65	
		GAS OPERATIONS ENGINEER/ASSOC/SR/EXP/PRN	104,167.92	10.200.05	-	20,879.73	444.00	
		ELECTRIC OPERATIONS ANALYST/SPECIALIST, SR/EXP/PRN CAS OPERATIONS SP. MCP/MANA/CEP/SUPERVISOR	141,142.50 169,235.72	18,290.07 21,917.89	2,167.11	4,400.00	466.88 4,093.30	
		GAS OPERATIONS SR. MGR/MANAGER/SUPERVISOR	169,235.72	21,917.89	2,167.11	4,400.00	4,093.30	

E INI	TIALS OCCUPATION	BASE COMPENSATION PAYMENTS (1)	INCENTIVE PAYMENTS (2)	LONG TERM INCENTIVE PROGRAM PAYMENTS (3)	OTHER PAYMENTS (4)	EXPENSE REIMBURSEMENTS (5)	NOTES
	GAS OPERATIONS SR. MGR/MANAGER/SUPERVISOR	170,011.22	17,498.21	-	2,200.00	2,113.15	5
	GAS OPERATIONS ANALYST/SPECIALIST, SR/EXP/PRN	131,034.54	11,224.67	-	2,595.60	1,757.25	5
	ELECTRIC OPERATIONS ANALYST/SPECIALIST, SR/EXP/PRN	111,277.18	17,982.82	-	49,916.49	4,813.8	1
	ELECTRIC OPERATIONS OPERATOR/DISPATCHER/OPERATOR/SR/EXP/PRN	105,376.46	-	-	146,823.08	-	
	FINANCE AND RISK ASSISTANT/ANALYST/SPECIALIST, SR/EXP/PRN	153,688.67	20,285.15	-	750.00	-	
	ELECTRIC OPERATIONS SR. MGR/MANAGER/SUPERVISOR	173,548.16	22,547.96	2,883.51	500.00	1,773.48	
	CUSTOMER CARE AND CRE ANALYST/SPECIALIST, SR/EXP/PRN	99,214.51	18,145.88	•	20,203.17	471.83	
	GAS OPERATIONS SR. MGR/MANAGER/SUPERVISOR	135,825.50	14,080.85	-	1,000.00	28.20	
	GAS OPERATIONS SR. MGR/MANAGER/SUPERVISOR	171,851.22	23,109.82	3,486.33	2,789.84	4,315.8	
	SAFETY, HEALTH, ECAP & DOT ASSISTANT/ANALYST/SPECIALIST, SR/EXP/PRN	159,896.80	14,523.05	-	10,978.88	6,820.36	
	ELECTRIC OPERATIONS LINEMAN/TROUBLEMAN	118,065.37	-	-	58,836.91	173.58	8
	GAS OPERATIONS SR. MGR/MANAGER/SUPERVISOR	177,572.46	18,403.84	-	21,329.65	-	
	POWER GENERATION ENGINEER/ASSOC/SR/EXP/PRN	135,634.51	12,325.51	-	16,366.72	1,209.96	
	T SR. MGR/MANAGER/SUPERVISOR	159,233.55	20,628.98	-	5,000.00	16,601.08	8
	T ASSISTANT/ANALYST/SPECIALIST/SR/EXP/PRN	172,782.07	22,504.72	501.48	6,714.40	780.4	7
	GAS OPERATIONS PROGRAM/PROJECT MGR/SR/EXP/PRN	132,157.80	11,903.64	-	14,782.29	-	
	POWER GENERATION DIRECTOR/SR. DIRECTOR/CHIEF	244,056.96	84,161.94	29,104.44	22,942.90	14,566.99	9
	ELECTRIC OPERATIONS ANALYST/SPECIALIST, SR/EXP/PRN	149,310.66	12,899.04	-	1,298.40	488.3	5
	SUPPLY CHAIN/MATERIALS ANALYST/SPECIALIST, SR/EXP/PRN	183,799.20	23,805.25	1,074.60	22,802.50	7,095.4	7
	ELECTRIC OPERATIONS CREW FOREMAN/LEADER	134,949.44			207,285.20	46.0	7
	GAS OPERATIONS SR. MGR/MANAGER/SUPERVISOR	145,243.72	15,053.24		46,990.10	-	
	STRATEGY & POLICY DIRECTOR/SR. DIRECTOR/CHIEF	228,026.35	79,993.24	18,436.46	2,855.88	2,440.00	0
	GAS OPERATIONS SR. MGR/MANAGER/SUPERVISOR	140,802.51	14,595.27	-	26,612.26	5,937.20	6
	ELECTRIC OPERATIONS LINEMAN/TROUBLEMAN	126,404.25		-	195,407.30	-	
	ELECTRIC OPERATIONS LINEMAN/TROUBLEMAN	104,312.13	_	-	89,588.81	-	
	SAFETY, HEALTH, ECAP & DOT SR. MGR/MANAGER/SUPERVISOR	169,524.04	21,971.42	_	10,400.00	15,949.4	4
	POWER GENERATION SR. MGR/MANAGER/SUPERVISOR	162,581.34	16,859.07	_	1,000.00	7,590.14	
	GAS OPERATIONS SR. MGR/MANAGER/SUPERVISOR	148,677.10	16,072.22	_	5,963.53	3,249.99	
	IT SR. MGR/MANAGER/SUPERVISOR	144,091.32	14,933.81	-	-	129.33	
	ELECTRIC OPERATIONS ANALYST/SPECIALIST, SR/EXP/PRN	117,736.72	9,946.24	-	3,700.00	8,538.8	
	ELECTRIC OPERATIONS ANALYST/SPECIALIST, SR/EXP/PRN	123,477.42	11,167.81	-	86,184.74	12,725.4	
	SHARED SERVICES PROGRAM/PROJECT MGR/SR/EXP/PRN	124,215.68		-	57,070.62	7,792.13	
	ELECTRIC OPERATIONS SR. MGR/MANAGER/SUPERVISOR	136,494.58	_	_	65,700.04	3,364.60	
	CUSTOMER CARE AND CRE ANALYST/SPECIALIST, SR/EXP/PRN	185,075.04	23,970.50	5,098.23	2,668.09		
	T ASSISTANT/ANALYST/SPECIALIST/SR/EXP/PRN	150,609.20	12,997.65	5,076.25	12,529.72	1,751.60	6
	TT ASSISTANT/ANALYST/SPECIALIST/SR/EXP/PRN	2,031.88	12,557.03		17,234.85	1,7,51.01	
	POWER GENERATION TECHNICIAN/SR/EXP/PRN	125,661.80			7,950.52	471.0	R
	ELECTRIC OPERATIONS ENGINEER/ASSOC/SR/EXP/PRN	124,454.52			25,115.24	471.00	
	GENERATION SR. MGR/MANAGER/SUPERVISOR	174,311.86	18,042.65	-	40,201.57	535.79	0
	T SR. MGR/MANAGER/SUPERVISOR	149,098.00	15,708.36	-	15,409.70	9,083.00	
	ELECTRIC OPERATIONS ENGINEER/ASSOC/SR/EXP/PRN	129,665,69	15,706.50	-	75,473.78	9,083.00	J
		.,		-	,	1 010 0	4
	ELECTRIC OPERATIONS SR. MGR/MANAGER/SUPERVISOR ELECTRIC OPERATIONS SR. MGR/MANAGER/SUPERVISOR	60,207.10 148.493.20	5,714.48 15.391.65	-	46,079.87	1,818.8	
		.,	.,	-	96,102.97	46,964.9	
	SUPPLY CHAIN/MATERIALS ANALYST/SPECIALIST, SR/EXP/PRN	144,324.00	12,488.55	-	10.220.71	5,195.90	
	SHARED SERVICES PLANNER/SR/EXP/PRN	146,172.00	12,648.46	-	10,229.74	403.68	8
	ELECTRIC OPERATIONS CREW FOREMAN/LEADER	127,245.48	•	-	131,564.65		0
	GAS/ELECTRIC OPERATIONS SPECIALIST/SR/EXP/PRN	127,802.17		-	57,639.12	3,492.99	9
	ELECTRIC OPERATIONS ENGINEER/ASSOC/SR/EXP/PRN	125,175.48		-	20,359.38		
	GENERATION SR. MGR/MANAGER/SUPERVISOR	161,751.96	16,768.62	-	68,324.09	3,692.44	
	ELECTRIC OPERATIONS LINEMAN/TROUBLEMAN	118,327.72		•	87,274.74	1,156.95	
	GAS OPERATIONS LEAD TECHNICIAN/OPERATOR	112,919.60	-	-	102,461.21	732.5	
	SHARED SERVICES SR. MGR/MANAGER/SUPERVISOR	165,463.62	21,404.24	-	8,457.37	6,714.66	6
	GAS OPERATIONS LEADER/FOREMAN	134,454.06	-	-	4,845.97	-	
	GAS OPERATIONS SR. MGR/MANAGER/SUPERVISOR	135,680.72	14,022.43	-	91,485.05	39,600.88	8
	STRATEGY & POLICY ASST/TRADER/POLICY ANALYST/SPECIALIST, SR/EXP/PRN	1,198.43	-	-	6,627.76	-	
	GAS OPERATIONS SR. MGR/MANAGER/SUPERVISOR	134,522.68	14,841.78	-	25,560.65	-	
	GAS OPERATIONS ANALYST/SPECIALIST, SR/EXP/PRN	169,654.00	14,670.29	-	22,309.50	16,179.40	0
	STRATEGY & POLICY ASST./TRADER/POLICY ANALYST/SPECIALIST, SR/EXP/PRN	113,236.36	9,455.83	-	183.88	-	
	ELECTRIC OPERATIONS LEAD TECHNICIAN/OPERATOR	37,150.80		-	13,797.00	-	
	GAS OPERATIONS SR. MGR/MANAGER/SUPERVISOR	132,465.53	14,027.90		37,900.78	158.84	4
	GENERATION SR. MGR/MANAGER/SUPERVISOR	140,973.04	14,630.23	-	48,510.28		
	GAS OPERATIONS ANALYST/SPECIALIST, SR/EXP/PRN	166,748.84	21,602.59	-	2,000.00	-	

AME	INITIALS	OCCUPATION	BASE COMPENSATION PAYMENTS (1)	INCENTIVE PAYMENTS (2)	LONG TERM INCENTIVE PROGRAM PAYMENTS (3)	OTHER PAYMENTS (4)	EXPENSE REIMBURSEMENTS (5)	NOTES
	ELE	CCTRIC OPERATIONS ANALYST/SPECIALIST, SR/EXP/PRN	41,267.14	6,049.60	-	9,116.53	268.33	
	GAS	S OPERATIONS ANALYST/SPECIALIST, SR/EXP/PRN	142,962.20	12,347.98	-	1,250.00	283.12	
	ELE	CTRIC OPERATIONS LINEMAN/TROUBLEMAN	123,539.32		-	133,849.37	-	
		CTRIC OPERATIONS COORDINATOR/SR/EXP/PRN	128,557.56	-	-	82,675.24	-	
		NERATION SR. MGR/MANAGER/SUPERVISOR	147,038.54	15,242.48	-	57,496.38	-	
		ATEGY & POLICY ASST./TRADER/POLICY ANALYST/SPECIALIST, SR/EXP/PRN	124,535.02	11,973.68	-	550.00	1,131.62	
		NERATION ANALYST/SPECIALIST, SR/EXP/PRN	126,821.43	10,978.50	-	1,000.00	2,681.00	
		ATEGY & POLICY ASST./TRADER/POLICY ANALYST/SPECIALIST, SR/EXP/PRN	114,388.46	9,511.40	-	833.88	-	
		MAN RESOURCES ANALYST/SPECIALIST, SR/EXP/PRN	147,640.82	19,074.88	-	100.00	-	
		CTRIC OPERATIONS LEAD TECHNICIAN/OPERATOR	137,117.06		-	283,412.01		
		S OPERATIONS ANALYST/SPECIALIST, SR/EXP/PRN	114,360.01	11,617.12	-	2,000.00	1,919.22	
		S OPERATIONS/FINANCE AND RISK ENGINEER/SR/EXP/PRN	158,352.00	13,702.40	-	1,586.08	661.57	
		STOMER CARE AND CRE SR. PROGRAM/PROJECT MGR/MGR/SUPERVISOR	125,088.24	13,273.28	-	12,200.00	2,924.48	
		STOMER CARE AND CRE SR. PROGRAM/PROJECT MGR/MGR/SUPERVISOR CCTRIC OPERATIONS LINEMAN/TROUBLEMAN	5,772.54 118,284.45	-	-	260,600.74	-	
		S OPERATIONS ANALYST/SPECIALIST, SR/EXP/PRN	118,284.45	18,544.95	-	1,000.00	-	
					-		-	
		CTRIC OPERATIONS ENGINEER/SR/EXP/PRN	147,916.95	12,933.67	-	75.00	87.94	
		ARED SER VICES PLANNER/SR/EXP/PRN NERATION ANALYST/SPECIALIST, SR/EXP/PRN	140,110.50 141,456.00	12,648.46 12,240.36	-	6,762.14 2,460.99	3,321.22 450.00	
		NERATION ANALYST/SPECIALIST, SR/EXP/PRN	141,456.00	12,240.36	-	2,400.99	1,080.40	
		ATEGY & POLICY ASST/TRADER/POLICY ANALYST/SPECIALIST, SR/EXP/PRN	153,310.50	12,547.03	-	820.00	314.18	
					-		314.18	
		R. MGR/MANAGER/SUPERVISOR STOMER CARE AND CRE SR. PROGRAM/PROJECT MGR/MGR/SUPERVISOR	136,429.82 167,284.86	15,467.33 21,205.21	-	6,262.70	215.46	
					-	- 50.00		
		CTRIC OPERATIONS ANALYST/SPECIALIST, SR/EXP/PRN STOMER CARE ENGINEER/ASSOC/SR/EXP/PRN	160,776.00 123,706.20	13,912.15	-	50.00 17,881.73	224.13 538.44	
		CTRIC OPERATIONS ANALYST/SPECIALIST, SR/EXP/PRN	168,230.53	14,540.67	-	11,730.50	2,752.44	
		CTRIC OPERATIONS ANALYST/SPECIALIST, SR/EXP/PRN	160,590.00	13,890.69	-		2,/32.44	
		CTRIC OPERATIONS ANALYST/SPECIALIST, SK/EXP/PKN CTRIC OPERATIONS LINEMAN/TROUBLEMAN	31,476.78	13,890.69	-	2,054.96 47,623.06	-	
		S OPERATIONS ANALYST/SPECIALIST, SR/EXP/PRN	134,235.96	11,615.60	-	3,500.00	2.096.35	
		S OPERATIONS ANALYST/SPECIALIST, SR/EXP/PRN	157,855.47	14,347.36	-	8,782.09	4,943.92	
		CTRIC OPERATIONS CREW FOREMAN/LEADER	136,690.55	14,347.30	-	147,011.83	2,921.46	
		CTRIC OPERATIONS CREW FOREMAN/LEADER CTRIC OPERATIONS SR. MGR/MANAGER/SUPERVISOR	121,933.32	12,388.97	-	7,987.32	2,398.66	
		CTRIC OPERATIONS SIX. MOR/MANAGER/SUPER VISOR CTRIC OPERATIONS JOURNEYMAN/TECHNICIAN/SR/EXP/PRN	125,089.84	12,366.97	-	52,493.84	2,376.00	
		CTRIC OPERATIONS JOURNAL MAIN TECHNICIAN/OPERATOR	148,367.69	•	-	35,763.15	139.11	
		ATEGY & POLICY ASST/TRADER/POLICY ANALYST/SPECIALIST, SR/EXP/PRN	156,248.42	13,353.92	-	1,250.00	139.11	
		CTRIC OPERATIONS ANALYST/SPECIALIST, SR/EXP/PRN	156,810.25	13,532.82	-	1,230.00	876.29	
		SSISTANT/ANALYST/SPECIALIST/SR/EXP/PRN	158,860.16	13,731.35	-	1,500.00	709.18	
		R. MGR/MANAGER/SUPERVISOR	150,542.54	15,610.69	-	8,000.00	705.18	
		CTRIC OPERATIONS ANALYST/SPECIALIST, SR/EXP/PRN	136,892.00	11,813.84	-	4,185.30	6,567.04	
		CTRIC OPERATIONS CREW FOREMAN/LEADER	132,393.19	11,013.04	_	68,291.08	0,507.04	
		SSISTANT/ANALYST/SPECIALIST/SR/EXP/PRN	141,024.70	12,179.98	_	2,371.68		
		CTRIC OPERATIONS ENGINEER/ASSOC/SR/EXP/PRN	128,066.79	12,179.98	-	110,721.47	-	
		CTRIC OPERATIONS ENGINEER/ASSOC/SN/EAT/FRIV	132,698.21		-	108,452.35	781.47	
		S OPERATIONS OPERATOR/DISPATCHER/OPERATOR/SR/EAF/PRIN	190,281.54	24,651.28	1,465.56	21,455.68	2,314.64	
		CTRIC OPERATIONS LINEMAN/TROUBLEMAN	118,823.71	21,031.20	1,405.50	64,249.72	2,514.04	
		NERATION ANALYST/SPECIALIST, SR/EXP/PRN	141,787.52	13,146.31	_	67,966.71	203.70	
		S OPERATIONS ANALYST/SPECIALIST, SR/EXP/PRN	156,885.77	16,779.34		10,106.48	10,129.49	
		CTRIC OPERATIONS ENGINEER/SR/EXP/PRN	150,804.00	13,049.27	_	680.00	10,125.15	
		S OPERATIONS SR. MGR/MANAGER/SUPERVISOR	171,216.86	22,187.28	_	-	6,326.41	
		CTRIC OPERATIONS LINEMAN/TROUBLEMAN	121,683.94	,/,20	_	82,856.24	258.58	
		CTRIC OPERATIONS ANALYST/SPECIALIST, SR/EXP/PRN	143,504.84	_	_	39,778.68	1,770.88	
		S OPERATIONS LEAD TECHNICIAN/OPERATOR	131,872.14		_	69,812.71	-	
		NERATION ANALYST/SPECIALIST, SR/EXP/PRN	133,656.64		-	1,972.85	_	
		CTRIC OPERATIONS PROGRAM/PROJECT MGR/SR/EXP/PRN	148,072.00	13,417.63	-	11,997.76	4,085.63	
	ELE		143,307.48	16,612.66	-	2,995.00	2,436.85	
		S OPERATIONS ANALYST/SPECIALIST, SR/EXP/PRN		.,. =			584.06	
	GAS	S OPERATIONS ANALYST/SPECIALIST, SR/EXP/PRN CCTRIC OPERATIONS CREW FOREMAN/LEADER	129,835.97			150,487.77		
	GAS ELE	CTRIC OPERATIONS CREW FOREMAN/LEADER	129,835.97		8.030.88			
	GAS ELE CUS		129,835.97 195,343.64	25,320.50	8,030.88	5,550.00	2,706.68	
	GAS ELE CUS ELE	CTRIC OPERATIONS CREW FOREMAN/LEADER STOMER CARE AND CRE SR. PROGRAM/PROJECT MGR/MGR/SUPERVISOR ICTRIC OPERATIONS SR. MGR/MANAGER/SUPERVISOR	129,835.97 195,343.64 137,087.68		8,030.88 -	5,550.00 15,275.67		
	GAS ELE CUS ELE ELE	ICTRIC OPERATIONS CREW FOREMAN/LEADER STOMER CARE AND CRE SR. PROGRAM/PROJECT MGR/MGR/SUPERVISOR CCTRIC OPERATIONS SR. MGR/MANAGER/SUPERVISOR CCTRIC OPERATIONS LINEMAN/TROUBLEMAN	129,835.97 195,343.64 137,087.68 130,445.39	25,320.50 14,051.95	8,030.88 - -	5,550.00 15,275.67 60,610.39	2,706.68 3,255.23	
	GAS ELE CUS ELE ELE GAS	CTRIC OPERATIONS CREW FOREMAN/LEADER STOMER CARE AND CRE SR. PROGRAM/PROJECT MGR/MGR/SUPERVISOR ICTRIC OPERATIONS SR. MGR/MANAGER/SUPERVISOR	129,835.97 195,343.64 137,087.68 130,445.39 124,418.08	25,320.50 14,051.95	8,030.88 - - -	5,550.00 15,275.67 60,610.39 5,448.62	2,706.68	
	GAS ELE CUS ELE ELE GAS ELE	ICTRIC OPERATIONS CREW FOREMAN/LEADER STOMER CARE AND CRE SR. PROGRAM/PROJECT MGR/MGR/SUPERVISOR ICTRIC OPERATIONS SR. MGR/MANAGER/SUPERVISOR ICTRIC OPERATIONS LINEMAN/TROUBLEMAN S OPERATIONS ANALYST/SPECIALIST, SR/EXP/PRN	129,835.97 195,343.64 137,087.68 130,445.39	25,320.50 14,051.95	8,030.88 - - - -	5,550.00 15,275.67 60,610.39	2,706.68 3,255.23	; ;

IE I	NITIALS	OCCUPATION	BASE COMPENSATION PAYMENTS (1)	INCENTIVE PAYMENTS (2)	LONG TERM INCENTIVE PROGRAM PAYMENTS (3)	OTHER PAYMENTS (4)	EXPENSE REIMBURSEMENTS (5)	NOTES
		SHARED SERVICES ANALYST/SPECIALIST, SR/EXP/PRN	136,762.00	11,802.63	-	7,424.63	6,180.29	9
		ELECTRIC OPERATIONS LINEMAN/TROUBLEMAN	124,092.56		-	80,932.64	-	
		GAS/ELECTRIC OPERATIONS SPECIALIST/SR/EXP/PRN	121,876.81	-	-	15,154.96	21.46	6
		GAS OPERATIONS/FINANCE AND RISK ENGINEER/SR/EXP/PRN	150,804.00	13,049.27	-	-	2,842.78	
		T ASSISTANT/ANALYST/SPECIALIST/SR/EXP/PRN	149,592.54	13,100.06	-	12,157.96	981.25	5
		T ASSISTANT/ANALYST/SPECIALIST/SR/EXP/PRN	185,167.77	24,266.09	-	-	-	
		IT ASSISTANT/ANALYST/SPECIALIST/SR/EXP/PRN	145,444.56	12,720.44	•	730.90	495.00	
		GENERAL COUNSEL SENIOR COUNSEL	210,584.46	77,569.38	19,115.53	2,415.00	1,149.27	7
		GAS OPERATIONS CREW FOREMAN/LEADER	49,540.25	-	-	7,650.38	-	
		GENERATION TECHNICIAN/SR/EXP/PRN	56,999.28		-	44,518.07		
		SHARED SERVICES SR. MGR/MANAGER/SUPERVISOR	160,366.64	20,781.24	1,498.32	3,929.40	8,722.90	
		GAS OPERATIONS ENGINEER/ASSOC/SR/EXP/PRN	119,196.68	-	-	86,836.30	1,535.84	
		IT ASSISTANT/ANALYST/SPECIALIST/SR/EXP/PRN	132,928.50	12,220.22	-	2,500.00	2,055.37	
		ELECTRIC OPERATIONS ANALYST/SPECIALIST, SR/EXP/PRN	168,792.00	14,605.78	-	1,327.17	1,511.02	
		ELECTRIC OPERATIONS PROGRAM/PROJECT MGR/SR/EXP/PRN ELECTRIC OPERATIONS ENGINEER/SR/EXP/PRN	132,596.40 110,206.74	11,443.17 10,581.13	-	125.00 150.00	1,962.72 1,035.16	
		T CREW FOREMAN/LEADER/CREW/FOREMAN	129,363.64	10,381.13	-	58,158.41	1,033.10	3
					-		-	
		ELECTRIC OPERATIONS ENGINEER/ASSOC/SR/EXP/PRN	129,369.94		-	89,132.37	2 201 0	.4
		ELECTRIC OPERATIONS OPERATOR/DISPATCHER/OPERATOR/SR/EXP/PRN	90,380.01	25 107 74	-	21,869.76	2,291.04	
		ELECTRIC OPERATIONS ANALYST/SPECIALIST, SR/EXP/PRN ELECTRIC OPERATIONS ANALYST/SPECIALIST, SR/EXP/PRN	194,448.46 156,630.00	25,197.76 14,193.08	-	273.60 8,395.60	2,770.74 8,654.53	
					-			3
		GAS OPERATIONS LEADER/FOREMAN	126,770.60	12.750.54	-	21,486.05	1,422.73	2
		GAS OPERATIONS PROGRAM/PROJECT MGR/SR/EXP/PRN GAS/ELECTRIC OPERATIONS SPECIALIST/SR/EXP/PRN	96,218.96 129,472.45	12,769.64	-	21,016.91 7,020.14	3,547.46	
				24,235.21	11.005.02			
		ELECTRIC OPERATIONS SR. MGR/MANAGER/SUPERVISOR ELECTRIC OPERATIONS LINEMAN/TROUBLEMAN	187,118.79		11,095.02	12,124.32	3,712.61	
			126,061.10		-	70,236.14	75.17	
		GAS/ELECTRIC OPERATIONS SPECIALIST/SR/EXP/PRN ELECTRIC/GAS OPERATIONS SPEC/SR/EXP/PRN	77,966.74 85,638.00	11.627.14	-	53,819.86 39,466.60	823.16 11,350.76	
		ELECTRIC/GAS OPERATIONS SPEC./SR/EAF/FRN ELECTRIC OPERATIONS SR. MGR/MANAGER/SUPERVISOR		21,334.42	-	39,400.00		
		ELECTRIC OPERATIONS SR. MOR/MANAGER/SOPERVISOR ELECTRIC OPERATIONS LINEMAN/TROUBLEMAN	164,635.50 125,064.62	21,534.42	-	62,169.59	2,119.71	1
		ELECTRIC OPERATIONS LINEMAN/TROUBLEMAIN ELECTRIC OPERATIONS ANALYST/SPECIALIST, SR/EXP/PRN	128,875.89	20,600.72	-	1,516.64	-	
		GAS OPERATIONS LEADER/FOREMAN	124,554.41	20,000.72	-	28,891.67	21.95	5
		ELECTRIC OPERATIONS SR. MGR/MANAGER/SUPERVISOR	159,326.36	20,778.49	-	35,924.93	511.34	
		ELECTRIC OPERATIONS SR. MONMANAGENSOFER VISOR ELECTRIC OPERATIONS ENGINEER/ASSOC/SR/EXP/PRN	113,289.79	20,778.49	-	207,469.74	136.30	
		GAS OPERATIONS ANALYST/SPECIALIST, SR/EXP/PRN	151,891.18	12,977.98	-	700.70	450.00	
		ELECTRIC OPERATIONS ANALYST/SPECIALIST, SR/EXP/PRN	131,258.57	11,312.35	-	67,624.81	1,394.09	
		GAS OPERATIONS SR. MGR/MANAGER/SUPERVISOR	5,818.36	11,312.33	-	07,024.61	1,394.03	,
		GAS/ELECTRIC OPERATIONS SPECIALIST/SR/EXP/PRN	65,120.39		-	90,335.39	2,229.67	7
		GAS OPERATIONS SR. MGR/MANAGER/SUPERVISOR	125,406.12	12,967.94	-	29,263.92	187.34	
		ELECTRIC OPERATIONS CREW FOREMAN/LEADER	131,723.51	12,507.51		128,712.01	304.46	
		SUPPLY CHAIN/MATERIALS ANALYST/SPECIALIST, SR/EXP/PRN	127,382.48	10,992.02		18,521.67	197.16	
		ELECTRIC OPERATIONS INSPECTOR/OPERATOR	132,564.71	10,772.02		142,856.06	177.10	,
		HUMAN RESOURCES ANALYST/SPECIALIST, SR/EXP/PRN	132,301.71			26,006.75	_	
		T CREW FOREMAN/LEADER/CREW/FOREMAN	128,099.20			97,974.14		
		T ASSISTANT/ANALYST/SPECIALIST/SR/EXP/PRN	148,296.64	12,811.42		,,,,,,,,,,,,,,,,,,,,,,,,,,,,,,,,,,,,,,,	324.80	0
		ELECTRIC OPERATIONS OPERATOR/DISPATCHER/OPERATOR/SR/EXP/PRN	-	12,011.12	_		521.00	
		ELECTRIC OPERATIONS SR. MGR/MANAGER/SUPERVISOR	176,751.66	18,338,34	_	5,274.00	1,770.26	6
		ELECTRIC OPERATIONS ANALYST/SPECIALIST, SR/EXP/PRN	177,480.00	23,727.45	_	2,074.80		,
		T ENGINEER/SR/EXP/PRN	64,693.77	-	-	1,044.92	66.71	1
		ELECTRIC OPERATIONS ANALYST/SPECIALIST, SR/EXP/PRN	162,155.10	16,167.06	-	3,921.90	12,472.04	
		T SR. MGR/MANAGER/SUPERVISOR	122,769.97	13,890.60	-	4,132.25	856.31	
		ELECTRIC OPERATIONS SR. MGR/MANAGER/SUPERVISOR	172,017.94	19,024.67	-	40,265.99	2,187.02	
		GAS OPERATIONS ANALYST/SPECIALIST, SR/EXP/PRN	138,545.64	11,975.43	_	1,000.00	-	
		GAS OPERATIONS OPERATOR/DISPATCHER	123,039.26		_	72,015.89	_	
		GAS OPERATIONS LEAD TECHNICIAN/OPERATOR	124,482.97		_	104,293.01	_	
		ELECTRIC OPERATIONS LINEMAN/TROUBLEMAN	119,957.64		_	85,678.33	_	
		STRATEGY & POLICY ASST/TRADER/POLICY ANALYST/SPECIALIST, SR/EXP/PRN	130,313.05	11,102.37	-	1,000.00	64.50	0
		HUMAN RESOURCES ANALYST/SPECIALIST, SR/EXP/PRN	132,827.04	11,475.01	_	1,500.00	-	
		ELECTRIC OPERATIONS ANALYST/SPECIALIST, SR/EXP/PRN	135,038.10	17,895.39	-	84,455.26	19,422.80	0
		T ASSISTANT/ANALYST/SPECIALIST/SR/EXP/PRN	163,329.31	21,170.79	-	11,218.61	2,606.65	
		GENERATION SR. MGR/MANAGER/SUPERVISOR	165,773.30	17,185.48	_	53,295.83	2,000.00	
			100,110.00	17,100.70		0.00		
		GENERATION ANALYST/SPECIALIST, SR/EXP/PRN	151,872.00	13,179.41		37,419.10	_	

ИE	INITIALS	OCCUPATION	BASE COMPENSATION PAYMENTS (1)	INCENTIVE PAYMENTS (2)	LONG TERM INCENTIVE PROGRAM PAYMENTS (3)	OTHER PAYMENTS (4)	EXPENSE REIMBURSEMENTS (5)	NOTES
		ETHICS & COMPLIANCE ASSISTANT/ANALYST/SPECIALIST, SR/EXP/PRN	109,280.63	13,043.02	-	7,651.57		
		IT ASSISTANT/ANALYST/SPECIALIST/SR/EXP/PRN	155,787.50	20,209.59	-	-	-	
		IT ASSISTANT/ANALYST/SPECIALIST/SR/EXP/PRN	157,184.71	13,586.53	-	9,265.00	406.96	
		STRATEGY & POLICY DIRECTOR/SR. DIRECTOR/CHIEF	208,033.25	77,853.76	11,256.21	8,242.60	627.53	
		ELECTRIC OPERATIONS CREW FOREMAN/LEADER	122,938.70		-	91,886.23	-	
		ELECTRIC OPERATIONS ANALYST/SPECIALIST, SR/EXP/PRN	130,861.70	16,976.07	-	2,000.00	2,500.57	
		ELECTRIC OPERATIONS ANALYST/SPECIALIST, SR/EXP/PRN	126,012.30	10,886.86	-	8,800.00	4,811.19	
		ELECTRIC OPERATIONS SR. MGR/MANAGER/SUPERVISOR	148,825.17	15,426.48	-	5,240.24	362.66	
		SHARED SERVICES PLANNER/SURVEYOR/SENIOR/PRINCIPAL	131,412.00	11,371.26	-	968.62	649.10	
		GAS OPERATIONS ANALYST/SPECIALIST, SR/EXP/PRN	95,586.86	10,901.99	-	3,370.98	137.86	
		ELECTRIC OPERATIONS ANALYST/SPECIALIST, SR/EXP/PRN	129,843.14	11,215.74	-	10,605.07	5,712.93	
		FINANCE AND RISK ASSISTANT/ANALYST/SPECIALIST, SR/EXP/PRN	163,753.36	21,664.55	-	2,436.00	-	
		STRATEGY & POLICY SR. MGR/MANAGER/SUPERVISOR	100,290.02	19,622.83	2,883.51	2,025.00	405.00	
		IT ASSISTANT/ANALYST/SPECIALIST/SR/EXP/PRN	129,998.34	11,102.76	-		-	
		IT ASSISTANT/ANALYST/SPECIALIST/SR/EXP/PRN	169,371.84	21,948.18	-	3,000.00	2,138.66	
		SHARED SERVICES SPECIALIS/SR/EXP/PRN	137,666.00	11,881.32	-	1,767.25	3,507.87	
		ELECTRIC OPERATIONS CREW FOREMAN/LEADER	2,572.00	-	-	•		
		ELECTRIC OPERATIONS INSPECTOR/OPERATOR	126,639.94		-	98,288.60	240.56	
		GAS OPERATIONS SR. MGR/MANAGER/SUPERVISOR	154,375.00	19,999.53	-	19,481.04	6,269.41	
		ELECTRIC OPERATIONS ANALYST/SPECIALIST, SR/EXP/PRN	114,218.18	9,477.58	-	6,911.08	9,152.80	
		SHARED SERVICES ANALYST/SPECIALIST, SR/EXP/PRN	160,776.00	13,912.15	-	400.00	3,751.02	
		IT SR. MGR/MANAGER/SUPERVISOR	146,313.80	15,271.40	-	5,678.16	9,539.47	
		POWER GENERATION LEAD/LEADER/CREW/FOREMAN	107,495.96		-	67,170.73	663.52	
		SUPPLY CHAIN/MATERIALS ANALYST/SPECIALIST, SR/EXP/PRN	125,917.86	10,878.69	-	3,000.00	441.66	
		CUSTOMER CARE AND CRE ANALYST/SPECIALIST, SR/EXP/PRN	147,873.70	19,162.33	-	-	1,291.41	
		ELECTRIC OPERATIONS ANALYST/SPECIALIST, SR/EXP/PRN	132,578.95	11,396.32	-	3,736.60	3,734.83	
		STRATEGY & POLICY ASST./TRADER/POLICY ANALYST/SPECIALIST, SR/EXP/PRN	172,973.96	22,145.29	5,531.13	1,614.68	6,008.26	
		IT SR. MGR/MANAGER/SUPERVISOR	151,738.34	19,667.32	-	2,000.00	-	
		GENERATION ANALYST/SPECIALIST, SR/EXP/PRN	171,373.00	14,805.00	-	22,776.84	-	
		ELECTRIC OPERATIONS OPERATOR/DISPATCHER/OPERATOR/SR/EXP/PRN	134,745.58		-	129,960.57	-	
		POWER GENERATION TECHNICIAN/OPERATOR/ENGINEER	121,603.56		-	28,983.68	12,537.48	
		GAS OPERATIONS SR. MGR/MANAGER/SUPERVISOR	127,206.64	13,201.55	-	20,879.92	17,102.13	
		ELECTRIC OPERATIONS ANALYST/SPECIALIST, SR/EXP/PRN	168,756.00	14,602.68	-	4,594.65	8,078.77	
		GAS OPERATIONS PROGRAM/PROJECT MGR/SR/EXP/PRN	128,904.00	11,361.16	-	27,810.69	3,811.50	
		ELECTRIC OPERATIONS ESTIMATOR/SR/EXP/PRN	118,105.28		-	38,061.50	-	
		ELECTRIC OPERATIONS ANALYST/SPECIALIST, SR/EXP/PRN	82,846.00	7,149.69	-	15,498.94	861.44	
		ELECTRIC OPERATIONS SR. MGR/MANAGER/SUPERVISOR	156,246.64	16,708.76	-	62,729.24	20,990.77	
		GAS OPERATIONS ANALYST/SPECIALIST, SR/EXP/PRN	122,107.00	10,638.84	-	1,200.00	1,058.20	
		GENERATION ANALYST/SPECIALIST, SR/EXP/PRN	160,776.00	13,912.15	-	32,248.16	60.00	
		HUMAN RESOURCES DIRECTOR/SR. DIRECTOR/CHIEF	213,323.40	77,944.09	18,228.10	3,800.00	-	
		ELECTRIC OPERATIONS SR. MGR/MANAGER/SUPERVISOR	144,270.95	14,755.98	-	12,220.95	2,448.76	
		ELECTRIC OPERATIONS LINEMAN/TROUBLEMAN	130,184.62		-	118,216.36	-	
		ELECTRIC OPERATIONS SR. MGR/MANAGER/SUPERVISOR	156,653.86	16,240.10	-	77,758.36	4,479.73	
		ELECTRIC OPERATIONS CREW FOREMAN/LEADER	131,446.02	-	-	163,706.91	230.58	
		ELECTRIC OPERATIONS LINEMAN/TROUBLEMAN	116,566.24		-	54,739.03		
		GAS OPERATIONS ANALYST/SPECIALIST, SR/EXP/PRN	145,524.00	12,938.51	-	6,000.00	6,753.70	
		GAS OPERATIONS SR. MGR/MANAGER/SUPERVISOR	180,191.57	15,376.19	-	1,154.92	6,601.26	
		ELECTRIC OPERATIONS CREW FOREMAN/LEADER	21,029.68	-	-	11,176.22		
		CUSTOMER CARE AND CRE ANALYST/SPECIALIST, SR/EXP/PRN	28,473.56		-	6,456.19	90.00	
		IT SR. MGR/MANAGER/SUPERVISOR	163,875.90	21,009.95	-	800.00	2,932.35	
		ELECTRIC OPERATIONS LINEMAN/TROUBLEMAN	116,538.69		-	135,091.48	•	
		GENERATION SR. MGR/MANAGER/SUPERVISOR	162,963.96	16,894.25	-	43,039.35	4,418.74	
		ELECTRIC OPERATIONS ANALYST/SPECIALIST, SR/EXP/PRN	192,638.30	25,632.36	716.40	3,789.60	782.13	
		CUSTOMER CARE AND CRE ANALYST/SPECIALIST, SR/EXP/PRN	127,883.20	11,047.91	-	919.36	2,583.08	
		ELECTRIC OPERATIONS ANALYST/SPECIALIST, SR/EXP/PRN	138,978.29	11,714.34	-	21,582.81	8,545.27	
		ELECTRIC OPERATIONS LINEMAN/TROUBLEMAN	107,251.18		-	89,590.77	556.84	
		IT ADMINISTRATOR/SPECIALIST/SR/EXP/PRN	129,588.92	11,420.68	-	3,574.34	63.80	
		ELECTRIC OPERATIONS CREW FOREMAN/LEADER	134,870.50	-	-	24,485.78	130.00	
		ELECTRIC OPERATIONS ANALYST/SPECIALIST, SR/EXP/PRN	126,885.04	10,967.53	-	16,289.60	213.00	
		ELECTRIC OPERATIONS LINEMAN/TROUBLEMAN	125,239.93	-	-	92,559.89	1,206.40	
					# 004 O#	40,000,00		
		ELECTRIC OPERATIONS SR. MGR/MANAGER/SUPERVISOR	206,666.64	26,767.00	5,081.85	10,000.00	806.58	
		ELECTRIC OPERATIONS SR. MGR/MANAGER/SUPERVISOR GENERATION OPERATOR/PLANNER/SR	206,666.64 125,247.97	26,767.00	5,081.85	28,790.09	806.58 275.67	

AST NAME	INITIALS	OCCUPATION	BASE COMPENSATION PAYMENTS (1)	INCENTIVE PAYMENTS (2)	LONG TERM INCENTIVE PROGRAM PAYMENTS (3)	OTHER PAYMENTS (4)	EXPENSE REIMBURSEMENTS (5)	NOTES
		ELECTRIC OPERATIONS CREW FOREMAN/LEADER	122,892.65	-	-	153,902.01	389.76	
		ELECTRIC OPERATIONS SR. MGR/MANAGER/SUPERVISOR	146,259.71	15,075.44	-	66,656.78	4,977.75	
		GENERATION TECHNICIAN/SR/EXP/PRN	115,580.73	-	-	137,438.16	3,751.72	
		GENERATION ANALYST/SPECIALIST, SR/EXP/PRN	141,257.75	12,150.97	-	41,378.45	2,454.46	
		GENERATION ANALYST/SPECIALIST, SR/EXP/PRN	155,820.00	13,483.31	-	29,309.91	3,821.54	
		CUSTOMER CARE AND CRE ANALYST/SPECIALIST, SR/EXP/PRN	138,616.80	11,975.19	-		9,585.76	
		ELECTRIC OPERATIONS ANALYST/SPECIALIST, SR/EXP/PRN	137,879.80	11,909.94	-	2,000.00	128.90	
		ELECTRIC OPERATIONS ANALYST/SPECIALIST, SR/EXP/PRN	116,973.51	12,367.90	-	26,462.04	1,897.04	
		CUSTOMER CARE ANALYST/ARCHITECT/SR/EXP/PRN	132,108.45	11,401.07		12 400 70	2,926.91	
		STRATEGY & POLICY ASST./TRADER/POLICY ANALYST/SPECIALIST, SR/EXP/PRN	160,537.04	20,797.84	5,784.93	13,490.78	395.00	
		ELECTRIC OPERATIONS ANALYST/SPECIALIST, SR/EXP/PRN GAS OPERATIONS SR. MGR/MANAGER/SUPERVISOR	126,747.01 119,727.32	10,556.46 13,264.38	-	5,000.00 1,009.60	4,064.19	
		GAS OPERATIONS SR. MGR/MANAGER/SUPER VISOR GAS OPERATIONS SR. MGR/MANAGER/SUPER VISOR	140,815.35	12,545.38	-	32,344.51	280.36 1,403.25	
		ELECTRIC OPERATIONS ESTIMATOR/SR/EXP/PRN	123,881.84	12,343.36	-	32,344.31	1,403.23	
		IT SR. MGR/MANAGER/SUPERVISOR	175,867.80	23,108.90	749.16	5,336.97	1,456.80	
		SHARED SERVICES PLANNER/SURVEYOR/SENIOR/PRINCIPAL	159,192.00	13,775.08	749.10	10,909.62	4,380.25	
		CUSTOMER CARE AND CRE SR. MGR./MGR/SUPV/DIR/SR. DIR/CHIEF	199,244.82	76,195.11	12,573.63	14,500.00	9,440.05	
		CUSTOMER CARE AND CRE SR. MGR/MGR/SGF V/DIR/SR. DIR/CHIE! CUSTOMER CARE AND CRE SR. PROGRAM/PROJECT MGR/MGR/SUPERVISOR	192,618.30	25,285.82	11,647.17	16,695.08	7,387.54	
		ELECTRIC OPERATIONS ANALYST/SPECIALIST, SR/EXP/PRN	159,750.17	16,664.02	11,047.17	10,100.00	2,367.05	
		GAS OPERATIONS ANALYST/SPECIALIST, SR/EXP/PRN	132,762.86	11,260.65	_	4,393.20	12,623.45	
		POWER GENERATION DIRECTOR/SR. DIRECTOR/CHIEF	209,583.22	77,298.70	8,453.52	5,595.00	7,184.93	
		GENERATION ANALYST/SPECIALIST, SR/EXP/PRN	186,492.00	24,206.07	-	-	81,275.77	
		ELECTRIC OPERATIONS LINEMAN/TROUBLEMAN	118,026.33		-	105,196.86	-	
		ELECTRIC OPERATIONS OPERATOR/DISPATCHER/OPERATOR/SR/EXP/PRN	94,567.84	-	-	2,985.00	1,353.58	
		ELECTRIC OPERATIONS ANALYST/SPECIALIST, SR/EXP/PRN	187,812.00	16,251.62	-	25,624.12	721.91	
		ELECTRIC OPERATIONS CREW FOREMAN/LEADER	129,859.93		-	116,883.41	1,063.75	
		HUMAN RESOURCES ANALYST/SPECIALIST, SR/EXP/PRN	136,581.68	17,699.05	-	4,000.00	90.00	ı
		POWER GENERATION ANALYST/SPECIALIST, SR/EXP/PRN	35,093.25	5,343.14	-	5,385.05	-	
		GENERATION INSTRUCTOR/TRAINER/TECHNICIAN/SR/EXP/PRN	123,623.70		-	106,865.66	-	
		ELECTRIC OPERATIONS SR. MGR/MANAGER/SUPERVISOR	144,123.16	14,933.21	-	3,000.00	5,978.20	1
		GAS OPERATIONS ANALYST/SPECIALIST, SR/EXP/PRN	138,910.68	11,997.40	-	25,090.04	15,700.13	
		CUSTOMER CARE AND CRE ANALYST/SPECIALIST, SR/EXP/PRN	125,238.52	10,720.28	-	8,845.93	3,081.21	
		IT ASSISTANT/ANALYST/SPECIALIST/SR/EXP/PRN	159,125.34	13,739.70	-	13,182.12	-	
		ELECTRIC OPERATIONS SR. MGR/MANAGER/SUPERVISOR	149,839.00	16,979.14	-	75,977.92	1,009.99	
		ELECTRIC OPERATIONS SR. MGR/MANAGER/SUPERVISOR	141,860.55	3,426.64	-	38,455.85	2,394.73	
		ELECTRIC OPERATIONS CREW FOREMAN/LEADER	123,509.57	•	-	95,635.96	-	
		ELECTRIC OPERATIONS CREW FOREMAN/LEADER	114,626.08	-	-	152,691.78	-	
		ELECTRIC OPERATIONS ANALYST/SPECIALIST, SR/EXP/PRN	98,430.00	7,472.84	-	3,000.00	-	
		ELECTRIC OPERATIONS SR. MGR/MANAGER/SUPERVISOR	142,223.04	14,768.07	-	14,380.84	1,949.20	1
		GENERATION TECHNICIAN/OPERATOR	13,609.20	•	-	18,627.97	-	
		ELECTRIC OPERATIONS CREW FOREMAN/LEADER GENERATION SR. MGR/MANAGER/SUPER VISOR	135,757.68 139,955.80	18.257.20	-	116,636.35	500.00	
				18,257.20	-	49,636.36	566.69	
		ELECTRIC OPERATIONS ENGINEER/ASSOC/SR/EXP/PRN POWER GENERATION SR. MGR/MANAGER/SUPERVISOR	130,813.58 144,658.89	14,870.77	-	48,797.95 16,465.00	9,504.41	
		ELECTRIC OPERATIONS CREW FOREMAN/LEADER	134,443.52	14,870.77	-	134,691.54	9,304.41	
		ELECTRIC OPERATIONS CREW FOREMAN/LEADER ELECTRIC OPERATIONS COORDINATOR/SR/EXP/PRN	130,484.61		-	27,396.10	•	
		GAS OPERATIONS SR. MGR/MANAGER/SUPERVISOR	139,108.36	14,265.83	-	37,673.79	563.89	
		POWER GENERATION ANALYST/SPECIALIST, SR/EXP/PRN	174,832.86	22,842.74	-	500.00	4,884.86	
		ELECTRIC OPERATIONS SR. MGR/MANAGER/SUPERVISOR	154,910.04	16,079.12	-	75,359.16	-,004.00	
		STRATEGY & POLICY SR. MGR/MANAGER/SUPERVISOR	183,178.70	23,731.10	6,728.04	408.88	18.96	i
		ELECTRIC OPERATIONS ENGINEER/ASSOC/SR/EXP/PRN	128,335.80	23,731.10	-	846.45	-	
		POWER GENERATION LEAD/LEADER/CREW/FOREMAN	117,819.24		-	9,697.53		
		GAS/ELECTRIC OPERATIONS SPECIALIST/SR/EXP/PRN	122,994.46		-	38,216.86		
		ELECTRIC OPERATIONS SR. MGR/MANAGER/SUPERVISOR	153,241.14	19,860.00	-	10,107.36	24,320.16	
		ELECTRIC OPERATIONS ESTIMATOR/SR/EXP/PRN	40,903.15	-		60,288.85	-	
		ELECTRIC OPERATIONS CREW FOREMAN/LEADER	138,514.42	-		145,244.31	-	
		SHARED SERVICES SR. MGR/MANAGER/SUPERVISOR	152,439.96	15,828.99		2,383.49	6,131.65	
		GAS OPERATIONS ANALYST/SPECIALIST, SR/EXP/PRN	146,561.48	12,509.20		4,626.96	3,803.87	
		ELECTRIC OPERATIONS DIRECTOR/SR. DIRECTOR/CHIEF	223,503.73	89,310.98	22,025.68	10,458.29	4,573.51	
		GENERAL COUNSEL COUNSEL	172,864.29	22,340.35	-	10,750.00	1,131.01	
		ELECTRIC OPERATIONS SR. MGR/MANAGER/SUPERVISOR	153,993.00	15,990.26	-	32,593.39	4,961.87	
		GENERAL COUNSEL SR. MGR/MANAGER/SUPERVISOR	127,324.00	12,973.78	-	500.00	5,105.30	1
		GENERATION SR. MGR/MANAGER/SUPERVISOR	184,193.34	19,094.07	-	39,441.02	-	

1	INITIALS	OCCUPATION	BASE COMPENSATION PAYMENTS (1)	INCENTIVE PAYMENTS (2)	LONG TERM INCENTIVE PROGRAM PAYMENTS (3)	OTHER PAYMENTS (4)	EXPENSE REIMBURSEMENTS (5)	NOTES
		ELECTRIC OPERATIONS ANALYST/SPECIALIST, SR/EXP/PRN	29,681.34	-	-	5,533.78		
		ELECTRIC OPERATIONS SR. MGR/MANAGER/SUPERVISOR	130,532.28	12,808.93	-	6,914.39	261.82	2
		ELECTRIC OPERATIONS ANALYST/SPECIALIST, SR/EXP/PRN	111,715.68	9,253.20	-	12,267.61	1,525.68	3
		T ASSISTANT/ANALYST/SPECIALIST/SR/EXP/PRN	141,661.96	12,235.03	-	500.00	540.00)
		ELECTRIC OPERATIONS ANALYST/SPECIALIST, SR/EXP/PRN	128,118.40	10,904.85	-	300.00	-	
		GAS OPERATIONS LEADER/CREW/FOREMAN	111,923.02		-	28,857.34	209.38	3
		STRATEGY & POLICY ASST/TRADER/POLICY ANALYST/SPECIALIST, SR/EXP/PRN	165,882.86	21,946.27	-	2,517.68	-	
		GENERATION ANALYST/SPECIALIST, SR/EXP/PRN	160,031.67	13,912.15	-	10,766.48	4,370.62	2
		GAS OPERATIONS ANALYST/SPECIALIST, SR/EXP/PRN	64,739.70		-	40,371.34	-	
		POWER GENERATION LEAD/LEADER/CREW/FOREMAN	130,427.83		-	28,414.18	278.30)
		ELECTRIC OPERATIONS CREW FOREMAN/LEADER	129,025.98		-	14,605.63	-	
		ELECTRIC OPERATIONS ANALYST/SPECIALIST, SR/EXP/PRN	157,355.30	13,612.39	-	50.00	540.00	
		GAS OPERATIONS SR. MGR/MANAGER/SUPERVISOR	155,208.74	20,089.82	-	4,076.64	20,098.92	
		ELECTRIC OPERATIONS ANALYST/SPECIALIST, SR/EXP/PRN	179,078.00	15,485.17	-	12,538.82	3,216.23	3
		T ASSISTANT/ANALYST/SPECIALIST/SR/EXP/PRN	158,109.64	14,126.16	-	3,920.08	-	
		OFFICE OF PRESIDENT & CEO DIRECTOR/SR. DIRECTOR/CHIEF	208,809.84	76,694.81	8,101.12	6,321.65	6,036.78	3
		T ASSISTANT/ANALYST/SPECIALIST/SR/EXP/PRN	128,027.50	11,060.37	-	-	-	
		GAS OPERATIONS SR. MGR/MANAGER/SUPERVISOR	129,920.45	13,424.96	-	1,000.00	3,835.59)
		TT ASSISTANT/ANALYST/SPECIALIST/SR/EXP/PRN	160,644.16	20,819.97	-	1,302.00		
		ELECTRIC OPERATIONS CREW FOREMAN/LEADER	123,424.06		-	167,197.42	2,177.10)
		ELECTRIC OPERATIONS INSPECTOR/OPERATOR	127,951.75	-	-	113,067.21	-	
		SHARED SERVICES LAND AGENT/CONSULTANT/SENIOR/EXPERT/PRINCIPAL	115,845.84		-	3,769.20	116.38	3
		ELECTRIC OPERATIONS ANALYST/SPECIALIST, SR/EXP/PRN	140,352.26	-	-	35,006.74	-	
		ELECTRIC OPERATIONS ESTIMATOR/SR/EXP/PRN	117,384.37	-	-	40,185.15	-	
		ETHICS & COMPLIANCE ASSISTANT/ANALYST/SPECIALIST, SR/EXP/PRN	111,677.12	9,613.74	-	1,325.00	-	
		GAS OPERATIONS SR. MGR/MANAGER/SUPERVISOR	131,138.30	13,593.12	-	-	21,145.30)
		HUMAN RESOURCES ANALYST/SPECIALIST, SR/EXP/PRN	168,798.70	21,873.92	-	1,125.00	-	
		GAS OPERATIONS SR. MGR/MANAGER/SUPERVISOR	168,808.08	17,331.64	-	9,023.07	3,432.59)
		ELECTRIC OPERATIONS ENGINEER/ASSOC/SR/EXP/PRN		-	_	15,147.91	_	
		FINANCE AND RISK ASSISTANT/ANALYST/SPECIALIST, SR/EXP/PRN	34,781.74		-	25,708.37	-	
		ELECTRIC OPERATIONS ANALYST/SPECIALIST, SR/EXP/PRN	155,311.93	19,990.06	1,074.60	6,614.00	3,882.18	3
		ELECTRIC OPERATIONS CREW FOREMAN/LEADER	133,597.90	· -	· -	13,229.97	_	
		GAS OPERATIONS ANALYST/SPECIALIST, SR/EXP/PRN	135,903.00	11,742.30	-	775.04	-	
		SUPPLY CHAIN/MATERIALS ANALYST/SPECIALIST, SR/EXP/PRN	125,178.20	10,805.74	-	4,728.36	8,952.26	5
		FINANCE AND RISK ASSISTANT/ANALYST/SPECIALIST, SR/EXP/PRN	139,268.64	12,031.49	-	22,456.32	-	
		GAS OPERATIONS ANALYST/SPECIALIST, SR/EXP/PRN	143,884.46	12,426.98	_	500.00	_	
		ELECTRIC OPERATIONS SR. MGR/MANAGER/SUPERVISOR	143,301.62	18,550.51	_	500.00	14,825.09)
		GAS/ELECTRIC OPERATIONS SPECIALIST/SR/EXP/PRN	126,225.28	10,000.01		6,957.24	1,372.28	
		T ASSISTANT/ANALYST/SPECIALIST/SR/EXP/PRN	126,168.46	10,899.76		1,183.60	1,072,20	,
		ELECTRIC OPERATIONS SR. MGR/MANAGER/SUPERVISOR	158,691.71	21,500.70		34,696.34	2,580.46	
		STRATEGY & POLICY SR. MGR/MANAGER/SUPERVISOR	187,971.84	24,361.73	358.20	2,000.00	305.20	
		ELECTRIC OPERATIONS LINEMAN/TROUBLEMAN	125,773.07	24,301.73	338.20	127,875.68	85.14	
		GAS OPERATIONS EINEMAIN TROUBLEMAIN GAS OPERATIONS ENGINEER/ASSOC/SR/EXP/PRN	129,915.89		-	30,353,49	39.37	
					-		39.37	'
		ELECTRIC OPERATIONS LINEMAN/TROUBLEMAN GENERATION ANALYST/SPECIALIST, SR/EXP/PRN	117,346.46 151,058.00	13,667.91	•	148,946.44 40,204.61	-	
					-		-	
		GENERATION ANALYST/SPECIALIST, SR/EXP/PRN	166,260.00	14,386.70	-	21,820.34	- 176.12	
		GAS OPERATIONS SR. MGR/MANAGER/SUPERVISOR	148,394.27	23,247.38	-	5,627.27	176.13	
		T ASSISTANT/ANALYST/SPECIALIST/SR/EXP/PRN	132,387.14	11,436.99	-	-	1,087.80	
		T ASSISTANT/ANALYST/SPECIALIST/SR/EXP/PRN	134,346.66	11,609.37	-	7,055.44	672.58	5
		HUMAN RESOURCES ANALYST/SPECIALIST, SR/EXP/PRN	74,201.04	5,919.09	-	-		
		T ASSISTANT/ANALYST/SPECIALIST/SR/EXP/PRN	173,676.62	22,500.09	-	11,394.24	3,473.92	
		ELECTRIC OPERATIONS ANALYST/SPECIALIST, SR/EXP/PRN	137,420.85	11,872.77	-	3,504.17	4,756.89)
		FINANCE AND RISK ASSISTANT/ANALYST/SPECIALIST, SR/EXP/PRN	135,373.54	11,774.61	-	3,663.06	-	
		GAS OPERATIONS ANALYST/SPECIALIST, SR/EXP/PRN	165,527.42	14,143.10	-		5,416.07	
		CUSTOMER CARE AND CRE ANALYST/SPECIALIST, SR/EXP/PRN	128,180.14	11,085.48	-	1,466.64	101.12	
		GAS OPERATIONS ANALYST/SPECIALIST, SR/EXP/PRN	142,620.54	12,423.34	-	-	100.00)
		GENERATION PROCEDUE WRITER/PLANNER/SR/EXP/PRN	133,124.79		-	47,195.85	-	
		GENERATION SR. MGR/MANAGER/SUPERVISOR	182,268.70	18,706.15	-	66,471.36	2,944.31	
		SUPPLY CHAIN/MATERIALS ANALYST/SPECIALIST, SR/EXP/PRN	122,852.65	11,573.18	-	3,350.65	24,921.44	
		GAS OPERATIONS ANALYST/SPECIALIST, SR/EXP/PRN	129,780.19	18,727.20	-	500.00	1,122.48	3
		ELECTRIC OPERATIONS ANALYST/SPECIALIST, SR/EXP/PRN	159,046.00	13,743.70	-	7,864.03	1,238.32	2
		GAS OPERATIONS SR. MGR/MANAGER/SUPERVISOR	139,183.04	18,036.14	_	6,400.00	24,512.81	l

NAME	INITIALS	OCCUPATION	BASE COMPENSATION PAYMENTS (1)	INCENTIVE PAYMENTS (2)	LONG TERM INCENTIVE PROGRAM PAYMENTS (3)	OTHER PAYMENTS (4)	EXPENSE REIMBURSEMENTS (5)	NOTES
		GAS OPERATIONS ANALYST/SPECIALIST, SR/EXP/PRN	138,122.96	11,920.07	-	400.00	26,460.39	
		POWER GENERATION PROGRAM/PROJECT MGR/SR/EXP/PRN	142,440.00	12,325.51	-	774.88	258.12	
		ELECTRIC OPERATIONS ANALYST/SPECIALIST, SR/EXP/PRN	138,938.00	12,014.23	-	1,870.88	1,195.18	
		T ASSISTANT/ANALYST/SPECIALIST/SR/EXP/PRN	147,826.09	12,728.87	-	500.00	1,767.77	
		IT ASSISTANT/ANALYST/SPECIALIST/SR/EXP/PRN	141,864.86	13,774.88	-	2,750.00	4,343.33	
		FINANCE AND RISK SR. MGR/MANAGER/SUPERVISOR	131,082.60	14,140.28	-	50.00	275.00	
		ELECTRIC OPERATIONS OPERATOR/DISPATCHER/OPERATOR/SR/EXP/PRN	90,818.19	•	-	293,118.47	775.00	
		GAS OPERATIONS SR. MGR/MANAGER/SUPERVISOR	137,014.23	16,476.58	-	2,500.00	18,895.82	
		IT ASSISTANT/ANALYST/SPECIALIST/SR/EXP/PRN	175,903.36	22,806.75	-	-	-	
		ELECTRIC OPERATIONS SR. MGR/MANAGER/SUPERVISOR	140,090.66	18,282.69	-	9,686.47	3,920.30	
		ELECTRIC OPERATIONS LINEMAN/TROUBLEMAN	126,475.87	-	-	87,104.68	72.72	
		CUSTOMER CARE AND CRE ANALYST/SPECIALIST, SR/EXP/PRN	127,242.24	10,992.52	-	3,500.00	-	
		POWER GENERATION SR. MGR/MANAGER/SUPERVISOR	126,828.81	13,982.37		7,694.59	6,529.25	
		GENERATION DIRECTOR/SR. DIRECTOR/CHIEF	207,113.70	35,785.33	1,107.36	63,974.56	-	
		ELECTRIC OPERATIONS SR. MGR/MANAGER/SUPERVISOR	129,508.72	15,888.30	-	22,210.04	289.42	
		GENERATION SR. MGR/MANAGER/SUPERVISOR	171,443.14	21,513.83	-	11,140.07	5,173.38	
		GAS OPERATIONS ANALYST/SPECIALIST, SR/EXP/PRN	182,613.86	15,738.75	-	1,912.00	9,207.21	
		IT ASSISTANT/ANALYST/SPECIALIST/SR/EXP/PRN ELECTRIC OPERATIONS CREW FOREMAN/LEADER	166,838.96 129,157.03	14,421.01	-	103,518.34	540.00 338.72	
		ELECTRIC OPERATIONS CREW FOREMAN/LEADER HUMAN RESOURCES ANALYST/SPECIALIST, SR/EXP/PRN	125,904.68	10,871.99	-	105,518.54	338.72	
		HUMAN RESOURCES ANALYST/SPECIALIST, SR/EXP/PRN ELECTRIC OPERATIONS CREW FOREMAN/LEADER	125,904.68		-	82,613.56	22.00	
		ELECTRIC OPERATIONS CREW FOREMAN/LEADER ELECTRIC OPERATIONS LINEMAN/TROUBLEMAN	132,676.89	•	-	58,198.25	22.00 379.20	
		GAS OPERATIONS LINEMAN/IROUBLEMAN GAS OPERATIONS SR. MGR/MANAGER/SUPERVISOR	103,528.59	20,094.81	-	58,198.25 800.00	12,693.76	
		SHARED SERVICES DIRECTOR/SR. DIRECTOR/CHIEF	205,920.00	76,967.12	12,002.48	800.00	736.19	
		CUSTOMER CARE AND CRE SR. PROGRAM/PROJECT MGR/MGR/SUPER VISOR	45,010.82	5,312.33	12,002.46	11.25	730.19	
		GAS OPERATIONS ANALYST/SPECIALIST, SR/EXP/PRN	123,772.18	12,064.33		809.60	1,995.03	
		ELECTRIC OPERATIONS SR. MGR/MANAGER/SUPERVISOR	123,255.40	15,844.52	4,951.84	7,500.00	2,154.22	
		GAS OPERATIONS LEADER/FOREMAN	125,677.67	13,044.32	4,231.04	62,576.19	2,134.22	
		CUSTOMER CARE AND CRE SR. PROGRAM/PROJECT MGR/MGR/SUPERVISOR	141,048.85	20,691.89		2,250.00	1,765.35	
		GENERATION ANALYST/SPECIALIST, SR/EXP/PRN	17,136.97	20,071.07	_	17,069.29	-	
		ELECTRIC OPERATIONS ESTIMATOR/SR/EXP/PRN	116,239.05		_		_	
		GENERATION ANALYST/SPECIALIST, SR/EXP/PRN	160,776.01	14,095.71	-	36,818.15	1,829.09	
		FINANCE AND RISK DIRECTOR/SR, DIRECTOR/CHIEF	169,597.59	34,769.57	6,501.33		-	
		ELECTRIC OPERATIONS ANALYST/SPECIALIST, SR/EXP/PRN	154,832.30	13,372.53	-	17,295.46	2,998.92	
		GAS OPERATIONS ANALYST/SPECIALIST, SR/EXP/PRN	11,666.67	-	-	-	-	
		ELECTRIC OPERATIONS CREW FOREMAN/LEADER	41,580.03		-	36,445.59	-	
		GAS OPERATIONS LEAD/TECHNICIAN	80,639.50		-	19,693.76	-	
		ELECTRIC OPERATIONS ESTIMATOR/SR/EXP/PRN	41,669.33		-	49,239.05	-	
		GAS OPERATIONS SR. MGR/MANAGER/SUPERVISOR	176,297.20	22,775.75	2,167.11	11,525.00	15,241.18	
		ELECTRIC OPERATIONS LINEMAN/TROUBLEMAN	122,470.94		-	101,787.45	-	
		ELECTRIC OPERATIONS OPERATOR/DISPATCHER/OPERATOR/SR/EXP/PRN	89,236.66	11,070.19	-	125,365.92	-	
		ELECTRIC OPERATIONS ANALYST/SPECIALIST, SR/EXP/PRN	149,537.46	19,372.84	687.05	5,000.00	-	
		GAS OPERATIONS ANALYST/SPECIALIST, SR/EXP/PRN	158,335.50	13,680.51	-	400.00	886.83	
		ELECTRIC OPERATIONS SR. MGR/MANAGER/SUPERVISOR	145,638.70	15,052.10	-	70,630.91	1,425.21	
		GAS OPERATIONS ANALYST/SPECIALIST, SR/EXP/PRN	140,302.20	12,007.84	-	-	3,120.63	
		ELECTRIC OPERATIONS SR. MGR/MANAGER/SUPERVISOR	136,886.59	19,966.45	5,050.62	23,587.23	3,754.14	
		ELECTRIC OPERATIONS LINEMAN/TROUBLEMAN	128,375.73		-	59,791.49	-	
		SHARED SERVICES SR. MGR/MANAGER/SUPERVISOR	151,670.72	15,717.29	-	7,182.39	3,684.55	
		IT SR. MGR/MANAGER/SUPERVISOR	159,266.14	20,638.64	-	•	536.99	
		ELECTRIC OPERATIONS ENGINEER/ASSOC/SR/EXP/PRN	130,459.95		-	25,916.62	-	
		CUSTOMER CARE AND CRE ANALYST/SPECIALIST, SR/EXP/PRN	142,131.18	18,380.39	-	4,000.00	4,293.06	
		FINANCE AND RISK SR. MGR/MANAGER/SUPER VISOR	118,716.01	15,048.79	-	5,076.92	798.12	
		IT ASSISTANT/ANALYST/SPECIALIST/SR/EXP/PRN	128,313.04	11,085.05	-	-	-	
		ELECTRIC OPERATIONS ANALYST/SPECIALIST, SR/EXP/PRN	132,245.30	11,430.85	-		-	
		ELECTRIC OPERATIONS ENGINEER/SR/EXP/PRN	47,020.21	4,718.07	-	30,077.10	- -	
		IT ASSISTANT/ANALYST/SPECIALIST/SR/EXP/PRN	163,921.34	21,241.89	1,107.36	7,072.96	974.74	
		ELECTRIC OPERATIONS CREW FOREMAN/LEADER	129,718.54	10.007.20	-	125,991.15		
		ELECTRIC OPERATIONS ANALYST/SPECIALIST, SR/EXP/PRN	126,157.64	10,897.39	-	32,947.14	4,012.70	
		GENERATION PROTECT TECHNICIAN	101,674.64		-	80,256.44	-	
		ELECTRIC OPERATIONS LINEMAN/TROUBLEMAN	105,716.91	16.024.06	-	247,697.53	220.04	
		IT ASSISTANT/ANALYST/SPECIALIST/SR/EXP/PRN IT PROGRAM/PROJECT MGR/SR/EXP/PRN	119,946.98 132,999.96	16,924.96 11,508.66	-	•	228.94 156.60	
		ELECTRIC OPERATIONS ENGINEER/SR/EXP/PRN	132,999.96	11,300.00	-	33.340.02	2,343.88	
		ELECTRIC OF ERATIONS ENGINEER/SR/EAP/PRIN	123,288.85	-	-	33,340.02	2,343.88	

Œ	INITIALS	OCCUPATION	BASE COMPENSATION PAYMENTS (1)	INCENTIVE PAYMENTS (2)	LONG TERM INCENTIVE PROGRAM PAYMENTS (3)	OTHER PAYMENTS (4)	EXPENSE REIMBURSEMENTS (5)	NOTES
		T ASSISTANT/ANALYST/SPECIALIST/SR/EXP/PRN	180,899.66	23,448.26	1,107.36	340.76	2,068.38	8
		GENERATION INSTRUCTOR/SR/EXP/PRN	131,319.80	11,353.91	-	20,312.58	_	
		GENERATION ANALYST/SPECIALIST, SR/EXP/PRN	69,147.23		-	15,930.68	-	
		GAS OPERATIONS SR. MGR/MANAGER/SUPERVISOR	172,612.41	22,323.82	-	1,500.00	9,487.73	3
		GAS OPERATIONS ANALYST/SPECIALIST, SR/EXP/PRN	157,657.66	19,945.97	-	6,054.24	_	
		T ASSISTANT/ANALYST/SPECIALIST/SR/EXP/PRN	148,273.70	12,809.45	-	2,800.00	999.00	0
		ELECTRIC OPERATIONS ANALYST/SPECIALIST, SR/EXP/PRN	168,792.00	14,605.78	-		59.78	8
		ELECTRIC OPERATIONS SR. MGR/MANAGER/SUPERVISOR	146,029.34	17,096.55	-	13,021.45	6,048.82	2
		T SR. MGR/MANAGER/SUPERVISOR	196,299.46	25,441.00	-	7,500.00	4,663.79	
		ELECTRIC OPERATIONS SR. MGR/MANAGER/SUPERVISOR	126,074.34	16,333.13	_	21,500.00	20,716.88	8
		ELECTRIC OPERATIONS ANALYST/SPECIALIST, SR/EXP/PRN	125,043.84	10,893.83	_	3,167.84	_	
		ELECTRIC OPERATIONS LINEMAN/TROUBLEMAN	122,799.88	-	-	167,288.16	-	
		ELECTRIC OPERATIONS CREW FOREMAN/LEADER	133,360.80	_	_	73,446.69	_	
		ELECTRIC OPERATIONS ESTIMATOR/SR/EXP/PRN	116,283.48	_	_		_	
		GENERATION ANALYST/SPECIALIST, SR/EXP/PRN	142,163.28	12,240.36		6,028.76	5,501.24	4
		SUPPLY CHAIN/MATERIALS SR. MGR/MANAGER/SUPERVISOR	131,022.80	13,582.95		13,992.35	617.59	
		GAS OPERATIONS/FINANCE AND RISK ENGINEER/SR/EXP/PRN	137,524.00	11,079.23	_	13,090.41	11,197.45	
		GAS OPERATIONS/FINANCE AND RISK ENGINEER/SR/EXP/PRN			-	13,090.41	11,197.43	,
		GAS OPERATIONS/FINANCE AND RISK ENGINEER/SK/EXP/PRN GAS OPERATIONS ANALYST/SPECIALIST, SR/EXP/PRN	137,399.10	11,736.57 14,602.68	-	4,424.06	< 201 54	4
			168,756.00		-		6,291.54	•
		ELECTRIC OPERATIONS LINEMAN/TROUBLEMAN	131,430.34	12.014.77	-	82,922.40		0
		OFFICE OF PRESIDENT & CEO & COO ASST./ANALYST/SPECIALIST, SR/EXP/PRN	131,164.12	12,814.77	-	13,901.05	325.40	
		STRATEGY & POLICY ASST/TRADER/POLICY ANALYST/SPECIALIST, SR/EXP/PRN	117,649.70	9,592.73	-	1,285.04	320.03	5
		GAS OPERATIONS ENGINEER/ASSOC/SR/EXP/PRN	103,977.72		-	51,583.99	-	
		T DIRECTOR/SR. DIRECTOR/CHIEF	209,574.96	77,403.24	11,320.50	9,742.93	9,454.87	
		CUSTOMER CARE AND CRE ANALYST/SPECIALIST, SR/EXP/PRN	72,344.89	10,048.30	-	6,084.38	373.41	
		ELECTRIC OPERATIONS ENGINEER/ASSOC/SR/EXP/PRN	134,447.95	-	-	51,275.78	323.73	3
		ELECTRIC OPERATIONS ENGINEER/ASSOC/SR/EXP/PRN	132,379.48	-	-	28,150.70	-	
		ELECTRIC OPERATIONS DIRECTOR/SR. DIRECTOR/CHIEF	171,268.03	21,925.31	4,334.22	10,292.26	879.91	1
		ELECTRIC OPERATIONS JOURNEYMAN/TECHNICIAN/SR/EXP/PRN	125,283.01	-	-	54,533.64	-	
		ELECTRIC OPERATIONS SR. MGR/MANAGER/SUPERVISOR	140,459.82	14,610.99	-	5,182.93	199.00	0
		GENERATION OPERATOR/PLANNER/SR	104,141.38	-	-	38,564.62	106.65	5
		ELECTRIC OPERATIONS CREW FOREMAN/LEADER	127,308.17		-	71,366.39	-	
		GAS OPERATIONS SR. MGR/MANAGER/SUPERVISOR	139,415.42	14,388.17	-	60,231.43	10,791.69	9
		ELECTRIC OPERATIONS SR. MGR/MANAGER/SUPERVISOR	146,382.66	15,174.49	-	62,656.70	7,330.85	5
		ELECTRIC OPERATIONS LINEMAN/TROUBLEMAN	128,493.62	-	-	105,267.67	_	
		GENERATION ANALYST/SPECIALIST, SR/EXP/PRN	135,000.00	11,650.57	-	5,219.72	_	
		ELECTRIC OPERATIONS ESTIMATOR/SR/EXP/PRN	112,349.20	-	-	5,814.88	_	
		GAS OPERATIONS SR. MGR/MANAGER/SUPERVISOR	133,181.88	13,873.08	-	26,417.80	3,141.31	1
		ELECTRIC OPERATIONS SR. MGR/MANAGER/SUPERVISOR	142,855.97	16,625.28	-	13,797.37	-	
		GAS OPERATIONS ENGINEER/ASSOC/SR/EXP/PRN	21,590.74	-	_	9,214.96	_	
		ELECTRIC OPERATIONS LINEMAN/TROUBLEMAN	128,727.07	_	_	68,281.26	_	
		ELECTRIC OPERATIONS ENGINEER/SR/EXP/PRN	154,087.00	13,469.06	-	10,870.96	350.00	0
		ELECTRIC OPERATIONS ANALYST/SPECIALIST, SR/EXP/PRN	126,111.36	10,897.72			281.31	
		ELECTRIC OPERATIONS ANALYST/SPECIALIST, SIVEAF/FRIV	127,515.44	10,897.72		160,905.54	201.31	•
		ELECTRIC OPERATIONS CREW FOREWAY/LEADER ELECTRIC OPERATIONS SR. MGR/MANAGER/SUPERVISOR	170,450.30	22,436.03	-	68,625.92	21,551.32	2
		ELECTRIC OPERATIONS SR. MOR/MANAGEN/SOFER VISOR ELECTRIC OPERATIONS LINEMAN/TROUBLEMAN	121,406.76	22,430.03	-	115,289.59	21,551.52	-
		GENERATION OPERATOR/PLANNER/SR	114,792.26	-	-	41,776.60	213.20	0
				-	-			
		ELECTRIC OPERATIONS LINEMAN/TROUBLEMAN	121,567.46	11.051.20	-	132,705.82	61.26	
		CUSTOMER CARE AND CRE ANALYST/SPECIALIST, SR/EXP/PRN	138,375.00	11,954.29	-	2,000.00	1,553.71	1
		FINANCE AND RISK SR. MGR/MANAGER/SUPERVISOR	51,604.32		-	-		_
		SHARED SERVICES ANALYST/SPECIALIST, SR/EXP/PRN	173,796.00	15,038.80	-		2,536.80	J
		ELECTRIC OPERATIONS CREW FOREMAN/LEADER	123,171.92		-	85,285.54		
		STRATEGY & POLICY ASST./TRADER/POLICY ANALYST/SPECIALIST, SR/EXP/PRN	157,046.94	20,351.05	687.05	3,845.00	1,273.39	
		GAS OPERATIONS SR. MGR/MANAGER/SUPERVISOR	175,579.46	22,745.30	1,286.46	-	1,175.78	8
		ELECTRIC OPERATIONS LINEMAN/TROUBLEMAN	101,462.20	-	-	91,080.26	-	
		GENERATION SR. MGR/MANAGER/SUPERVISOR	188,303.84	19,518.63	-	62,774.21	385.63	
		ELECTRIC OPERATIONS ESTIMATOR/SR/EXP/PRN	116,013.13		-	70,313.56	20.97	7
		GENERATION SR. MGR/MANAGER/SUPERVISOR	197,630.37	20,493.53	945.32	110,887.54	-	
		GENERATION SR. MGR/MANAGER/SUPERVISOR	163,996.00	17,001.24	-	26,916.76	-	
		ELECTRIC OPERATIONS LINEMAN/TROUBLEMAN	129,949.27		-	60,226.87	-	
		ELECTRIC OPERATIONS JOURNEYMAN/TECHNICIAN/SR/EXP/PRN	126,395.82		-	13,537.66		
		ELECTRIC OPERATIONS CREW FOREMAN/LEADER	127,815.96	-		208,829.67	565.99	9

ИE	INITIALS	OCCUPATION	BASE COMPENSATION PAYMENTS (1)	INCENTIVE PAYMENTS (2)	LONG TERM INCENTIVE PROGRAM PAYMENTS (3)	OTHER PAYMENTS (4)	EXPENSE REIMBURSEMENTS (5)	NOTES
		POWER GENERATION ENGINEER/ASSOC/SR/EXP/PRN	29,679.32	4,293.04	-	11,891.58	248.24	
		GENERAL COUNSEL SENIOR COUNSEL	200,256.80	76,359.93	11,184.57	750.00	392.58	
		GAS OPERATIONS ANALYST/SPECIALIST, SR/EXP/PRN	12,228.92	-	-	55.73	-	
		GENERATION SR. MGR/MANAGER/SUPERVISOR	207,046.16	27,672.03	-	23,469.47	2,001.43	
		ELECTRIC OPERATIONS ENGINEER/ASSOC/SR/EXP/PRN	122,669.04		-	10,161.69	169.51	
		CUSTOMER CARE AND CRE ANALYST/SPECIALIST, SR/EXP/PRN	126,340.37	20,471.23	-	172,420.52	-	
		GENERATION ANALYST/SPECIALIST, SR/EXP/PRN	153,291.00	13,244.30	-	3,442.43	-	
		ELECTRIC OPERATIONS ESTIMATOR/SR/EXP/PRN	119,704.20		-	21,731.92	-	
		GENERATION LEAD/FOREMAN	125,220.50		-	94,639.62		
		FINANCE AND RISK ASSISTANT/ANALYST/SPECIALIST, SR/EXP/PRN	77,108.01	6,971.23	-	5,870.76	120.00	
		ELECTRIC OPERATIONS SR. MGR/MANAGER/SUPERVISOR	152,741.71	20,039.18	-	-	6,013.24	
		GAS OPERATIONS ANALYST/SPECIALIST, SR/EXP/PRN	162,197.80	13,843.77	-	1,457.06	3,795.16	'
		IT ASSISTANT/ANALYST/SPECIALIST/SR/EXP/PRN	141,334.21	18,302.91	-	2 202 02	-	
		STRATEGY & POLICY ASST./TRADER/POLICY ANALYST/SPECIALIST, SR/EXP/PRN GAS OPERATIONS ANALYST/SPECIALIST, SR/EXP/PRN	146,849.70 150,520.61	12,689.80	-	3,382.93	•	
		DAS OPERATIONS ANALYST/SPECIALIST, SR/EXP/PRN POWER GENERATION SR. MGR/MANAGER/SUPERVISOR	130,520.61	12,813.49 14,326.94	-	6,658.00	276.66	
		ELECTRIC OPERATIONS ANALYST/SPECIALIST, SR/EXP/PRN	138,170.00	14,326.94	-	10,386.97 121.60	1,969.53	
		ELECTRIC OPERATIONS ANALYST/SPECIALIST, SR/EXP/PRN ELECTRIC OPERATIONS ANALYST/SPECIALIST, SR/EXP/PRN	125,609.70	16,251.62	-	2,437.83	1,281.59	
		ELECTRIC OPERATIONS ANALYST/SPECIALIST, SR/EAP/PRN ELECTRIC OPERATIONS DIRECTOR/SR. DIRECTOR/CHIEF	215,765.44	77,927.13	17,446.67	2,437.83 17,822.08	1,281.59	
		GENERATION SR. MGR/MANAGER/SUPERVISOR	191,620.66	19,855.65	17,440.07	103,860.29	30,021.16	
		ELECTRIC OPERATIONS ANALYST/SPECIALIST, SR/EXP/PRN	169,708.00	14,665.09		12,645.48	4,937.89	
		CUSTOMER CARE AND CRE SR. PROGRAM/PROJECT MGR/MGR/SUPERVISOR	163,582.66	21,463.49	4,053.33	3,027.38	3,979.82	
		HUMAN RESOURCES SR. MGR/MANAGER/SUPER VISOR	142,797.60	18,114.35	4,033.33	5,000.00	3,777.62	
		GAS/ELECTRIC OPERATIONS SPECIALIST/SR/EXP/PRN	123,537.32	10,111.55	_	33,271.96	510.11	
		ELECTRIC OPERATIONS ANALYST/SPECIALIST, SR/EXP/PRN	154,903.25	13,483.95	_	14,007.44	1,928.89	
		GAS OPERATIONS ANALYST/SPECIALIST, SR/EXP/PRN	133,574.96	12,262.75	_	4,772.73	495.00	
		GAS OPERATIONS SR. MGR/MANAGER/SUPERVISOR	11,045.58		_	1,021.43	-	
		GAS OPERATIONS ANALYST/SPECIALIST, SR/EXP/PRN	137,973.42	11,582.80	_	10,967.33	12,855.59	
		GENERATION SR. MGR/MANAGER/SUPERVISOR	160,380.00	17,430.62	-	54,235.16	7,694.89	
		ELECTRIC OPERATIONS CREW FOREMAN/LEADER	131,603.14		-	30,001.32	_	
		ELECTRIC OPERATIONS CREW FOREMAN/LEADER	136,474.89		-	66,048.56	-	
		GAS OPERATIONS ANALYST/SPECIALIST, SR/EXP/PRN	130,849.22	11,292.36	-	2,543.51	-	
		ELECTRIC OPERATIONS LINEMAN/TROUBLEMAN	111,724.99	-	-	73,239.02	-	
		ELECTRIC OPERATIONS ESTIMATOR/SR/EXP/PRN	97,010.75		-	17,657.96	-	
		FINANCE AND RISK ASSISTANT/ANALYST/SPECIALIST, SR/EXP/PRN	130,795.69	17,883.82	-	50.00	15.00	l .
		ELECTRIC OPERATIONS ANALYST/SPECIALIST, SR/EXP/PRN	154,645.08	8,915.02	-	12,617.54	1,586.41	
		T ASSISTANT/ANALYST/SPECIALIST/SR/EXP/PRN	166,926.70	21,628.48	-	-	872.36	i
		ELECTRIC OPERATIONS LINEMAN/TROUBLEMAN	121,097.54	-	-	171,476.81	-	
		GAS OPERATIONS/FINANCE AND RISK ENGINEER/SR/EXP/PRN	142,108.45	12,264.08	-	590.34	618.74	
		GENERATION SR. MGR/MANAGER/SUPERVISOR	168,326.64	17,442.85	-	62,481.27	-	
		ELECTRIC OPERATIONS INSPECTOR/OPERATOR	127,394.50		-	107,837.12	233.16	
		ELECTRIC OPERATIONS OPERATOR/DISPATCHER/OPERATOR/SR/EXP/PRN	106,907.86	8,358.80	-	63,904.07	400.00	1
		GENERATION SR. MGR/MANAGER/SUPERVISOR	123,696.66	15,991.89	-	78,412.06	•	
		ELECTRIC OPERATIONS LINEMAN/TROUBLEMAN	129,325.58	-	-	130,932.61	-	
		ELECTRIC OPERATIONS ANALYST/SPECIALIST, SR/EXP/PRN	152,854.40	13,068.34	-	906.25	5,338.33	
		ELECTRIC OPERATIONS LINEMAN/TROUBLEMAN	126,089.60	11 202 07	-	85,654.56	10.00	
		IT ASSISTANT/ANALYST/SPECIALIST/SR/EXP/PRN	129,889.22	11,202.97	-	-	256.36	1
		ELECTRIC OPERATIONS LINEMAN/TROUBLEMAN	170 127 66	22.041.62	-	2 220 00	poe ce	
		SUPPLY CHAIN/MATERIALS ANALYST/SPECIALIST, SR/EXP/PRN	170,137.66	22,041.62	-	3,220.00	802.82	
		ELECTRIC OPERATIONS ANALYST/SPECIALIST, SR/EXP/PRN ELECTRIC OPERATIONS ANALYST/SPECIALIST, SR/EXP/PRN	157,777.54 154,070.57	13,619.80 20,045.84	-	4,700.89 2,500.00	142.00	
		GENERATION ANALYST/SPECIALIST, SR/EXP/PRN	154,070.57	20,045.84 12,325.51	-	2,500.00 6,841.69	142.00	'
		GENERATION ANALYST/SPECIALIST, SK/EXP/PRN GAS OPERATIONS SR. MGR/MANAGER/SUPERVISOR	143,033.30	12,325.51	-	750.00	26,681.18	
		T CREW FOREMAN/LEADER/CREW/FOREMAN	25,097.20	17,117.30	-	2,585.76	20,081.16	
		GAS OPERATIONS OPERATOR/DISPATCHER	118,582.69		-	57,465.45	1/0.14	
		IT ASSISTANT/ANALYST/SPECIALIST/SR/EXP/PRN	5,889.50		-	825.48		
		GAS OPERATIONS ANALYST/SPECIALIST, SR/EXP/PRN	147,983.64	12,640.69	-	8,472.79	7,807.38	
		ELECTRIC OPERATIONS LINEMAN/TROUBLEMAN	63,054.87	12,040.09	-	70,001.99	7,007.30	
		GENERATION COORDINATOR/ASSISTANT/ANALYST/AUDITOR/SR/EXP/PRN	48,665.66	4,604.68	-	30,852.82	3,215.00	ı
		GENERATION COORDINATOR ASSISTANT/ARAB TST/ACDITOR SICEAL/TRAV	13,361.76		- -	11,428.73	5,215.00	
		ELECTRIC OPERATIONS LINEMAN/TROUBLEMAN	123,890.02		-	83,621.88		
		POWER GENERATION LEAD TECHNICIAN	134,899.30		-	65,216.46		
		ELECTRIC OPERATIONS ANALYST/SPECIALIST, SR/EXP/PRN	130,803.04	11,300.14	-	3,000.00	808.33	
-								

ME	INITIALS	OCCUPATION	BASE COMPENSATION PAYMENTS (1)	INCENTIVE PAYMENTS (2)	LONG TERM INCENTIVE PROGRAM PAYMENTS (3)	OTHER PAYMENTS (4)	EXPENSE REIMBURSEMENTS (5)	NOTES
		GENERATION SR. MGR/MANAGER/SUPERVISOR	141,892.80	14,709.84	-	60,137.40	-	
		ELECTRIC OPERATIONS JOURNEYMAN/TECHNICIAN/SR/EXP/PRN	132,996.37		-	53,222.94	324.80)
		GENERATION INSTRUCTOR/SR/EXP/PRN	145,339.15	2,731.67	-	49,639.62	-	
		GENERATION SR. MGR/MANAGER/SUPER VISOR	151,219.46	15,674.65	-	52,905.47	-	
		ELECTRIC OPERATIONS LINEMAN/TROUBLEMAN	120,867.12	-	-	161,194.66	-	
		POWER GENERATION TECHNICIAN/OPERATOR/ENGINEER	125,138.38	-	-	61,800.40	6.00)
		GAS OPERATIONS CREW FOREMAN/LEADER	125,974.36	•	-	12,798.83	-	
		ELECTRIC OPERATIONS COORDINATOR/SR/EXP/PRN	131,277.28			45,994.79		
		GENERAL COUNSEL CHIEF COUNSEL	247,224.30	82,634.59	21,987.36	2,000.00	1,634.85	
		STRATEGY & POLICY SR. MGR/MANAGER/SUPERVISOR	178,391.06	23,104.81	12,008.43	32,461.71	12,650.32	
		STRATEGY & POLICY ASST./TRADER/POLICY ANALYST/SPECIALIST, SR/EXP/PRN	135,656.32	17,457.95	-	3,289.64	534.23	
		POWER GENERATION TECHNICIAN/OPERATOR/ENGINEER	87,525.85	-	-	54,823.01	158.92	
		ELECTRIC OPERATIONS LINEMAN/TROUBLEMAN	125,353.16	-	-	70,728.52	-	
		GAS OPERATIONS SR. MGR/MANAGER/SUPERVISOR	142,295.54	14,747.70	-	72,883.24	776.54	
		CUSTOMER CARE AND CRE ANALYST/SPECIALIST, SR/EXP/PRN	42,820.77	8,347.48	1,450.71	6,797.31	-	
		ELECTRIC OPERATIONS LINEMAN/TROUBLEMAN	116,167.80	-	-	366,294.63	-	
		GAS OPERATIONS SR. MGR/MANAGER/SUPERVISOR	131,567.22	13,639.40	-	22,422.68	•	
		HUMAN RESOURCES ANALYST/SPECIALIST, SR/EXP/PRN	105,374.81	9,996.59	-	5,074.42	1,627.09	
		ELECTRIC OPERATIONS PROGRAM/PROJECT MGR/SR/EXP/PRN	136,404.00	12,360.30	-	11,351.95	2,857.70	
		ELECTRIC OPERATIONS SR. MGR/MANAGER/SUPERVISOR	134,980.00	13,618.71	-	4,500.00	1,340.76	
		SHARED SERVICES ANALYST/SPECIALIST, SR/EXP/PRN	158,560.00	13,702.17	-	9,184.71	3,672.10)
		ELECTRIC OPERATIONS ANALYST/SPECIALIST, SR/EXP/PRN	133,689.86	11,549.55	-	1,459.57		
		CUSTOMER CARE AND CRE ANALYST/SPECIALIST, SR/EXP/PRN	112,342.03	10,647.64	-	872.54	1,338.42	
		ELECTRIC OPERATIONS/HUMAN RESOURCES INSTRUCTOR/SR/EXP/PRN	18,124.40	-	-	6,551.05	3,794.43	
		CUSTOMER CARE AND CRE ANALYST/SPECIALIST, SR/EXP/PRN	150,966.03	19,537.98	-	4,175.71	1,000.30	
		SHARED SERVICES LAND AGENT/CONSULTANT/SENIOR/EXPERT/PRINCIPAL	120,382.08	-	-	425.26	823.84	
		ELECTRIC OPERATIONS SR. MGR/MANAGER/SUPERVISOR	155,999.93	5,205.72	-	135,711.61	2,995.01	
		ELECTRIC OPERATIONS INSPECTOR/OPERATOR	122,911.76	-	-	103,167.22	-	
		IT ASSISTANT/ANALYST/SPECIALIST/SR/EXP/PRN	143,068.49	15,182.44	-	37,862.11	1,102.32	
		STRATEGY & POLICY DIRECTOR/SR. DIRECTOR/CHIEF	205,367.04	76,836.84	11,602.34	794.32	205.90)
		ELECTRIC OPERATIONS LINEMAN/TROUBLEMAN	123,293.93	-	-	139,747.45	165.00)
		FINANCE AND RISK ASSISTANT/ANALYST/SPECIALIST, SR/EXP/PRN	129,362.00	11,175.66	-	600.00	-	
		ELECTRIC OPERATIONS SR. MGR/MANAGER/SUPERVISOR	158,856.14	16,466.22	-	20,703.28	37,309.80	
		SHARED SERVICES ANALYST/SPECIALIST, SR/EXP/PRN	85,135.50	11,059.33	-	25,657.31	2,365.35	
		CUSTOMER CARE AND CRE ANALYST/SPECIALIST, SR/EXP/PRN	147,555.14	12,761.10	-	1,500.00	-	
		ELECTRIC OPERATIONS LINEMAN/TROUBLEMAN	124,371.23	-	-	70,348.08	426.36	i
		ELECTRIC OPERATIONS ANALYST/SPECIALIST, SR/EXP/PRN	37,474.40	4,635.53	-	6,662.04	-	
		ELECTRIC OPERATIONS SR. MGR/MANAGER/SUPERVISOR	144,162.01	15,366.58	-	69,840.35	1,847.67	
		GAS OPERATIONS OPERATOR/DISPATCHER	124,763.66	-	-	73,743.42	-	
		ELECTRIC OPERATIONS LINEMAN/TROUBLEMAN	126,107.25	14,026.37	-	47,870.58	960.56	i
		GAS OPERATIONS SR. MGR/MANAGER/SUPERVISOR	139,192.44	1,580.64	-	16,266.95	-	
		ELECTRIC OPERATIONS SR. MGR/MANAGER/SUPERVISOR	139,079.04	14,433.67	-	18,260.20	1,907.74	
		GAS OPERATIONS ANALYST/SPECIALIST, SR/EXP/PRN	172,024.02	22,381.27	-	3,367.92	14,500.43	
		SAFETY, HEALTH, ECAP & DOT ASSISTANT/ANALYST/SPECIALIST, SR/EXP/PRN	146,369.88	18,945.26	-	2,000.00	99.98	
		ELECTRIC OPERATIONS LINEMAN/TROUBLEMAN	126,937.00	-	-	184,823.76	1,555.34	
		GENERATION LEAD/FOREMAN	124,992.61	-	-	185,539.97	-	
		GAS/ELECTRIC OPERATIONS SPECIALIST/SR/EXP/PRN	119,049.16	-	-	80,781.05	-	
		STRATEGY & POLICY SR. MGR/MANAGER/SUPERVISOR	160,730.00	20,828.33	-	4,578.72	-	
		GENERATION TECHNICIAN/OPERATOR	11,011.08	-	-	20,166.82	-	
		STRATEGY & POLICY SR. MGR/MANAGER/SUPERVISOR	168,079.86	21,783.66	1,644.66	11,878.72	43,249.98	
		GENERATION TRAINER/SPECIALIST/SR/EXP/PRN	138,320.00	11,946.39	-	7,520.15	6,152.34	
		ELECTRIC OPERATIONS LINEMAN/TROUBLEMAN	130,038.09		-	81,515.60		
		ELECTRIC OPERATIONS LINEMAN/TROUBLEMAN	122,723.82	-	-	86,905.41	-	
		ELECTRIC OPERATIONS ANALYST/SPECIALIST, SR/EXP/PRN	124,968.04	10,881.38	-	1,701.10	2,178.18	
		GENERATION SR. MGR/MANAGER/SUPERVISOR	170,072.04	19,700.00	-	48,525.94	-	
		ELECTRIC OPERATIONS LINEMAN/TROUBLEMAN	112,290.93		-	141,780.46	10,342.21	
		ELECTRIC OPERATIONS SR. MGR/MANAGER/SUPERVISOR	150,461.86	15,602.32	-	16,584.10	4,952.14	
		ELECTRIC OPERATIONS/HUMAN RESOURCES INSTRUCTOR/SR/EXP/PRN	134,958.85	14,670.25	-	33,259.12		
		SHARED SERVICES PLANNER/SR/EXP/PRN	146,172.00	12,648.46	-	889.78	2,366.19)
		ELECTRIC OPERATIONS ANALYST/SPECIALIST, SR/EXP/PRN	142,002.26	12,206.54	-	6,238.33	4,316.24	
		FINANCE AND RISK ASSISTANT/ANALYST/SPECIALIST, SR/EXP/PRN	130,572.09	17,942.83	-	3,000.00		
		ELECTRIC OPERATIONS COORDINATOR/SR/EXP/PRN	130,528.96	-	-	21,948.60		
		ELECTRIC OPERATIONS SR. MGR/MANAGER/SUPERVISOR	122,110.74	14,842.98	-	46,897.74	1,105.32	

T NAME	INITIALS	OCCUPATION	BASE COMPENSATION PAYMENTS (1)	INCENTIVE PAYMENTS (2)	LONG TERM INCENTIVE PROGRAM PAYMENTS (3)	OTHER PAYMENTS (4)	EXPENSE REIMBURSEMENTS (5)	NOTES
		GENERATION SR. MGR/MANAGER/SUPER VISOR	154,857.36	16,068.24	-	86,788.39	-	
		ELECTRIC OPERATIONS SR. MGR/MANAGER/SUPERVISOR	121,052.24	13,386.95	-	72,948.11	26,466.95	
		GENERAL COUNSEL ANALYST/SPECIALIST, SR/EXP/PRN	135,721.00	11,725.02	-	12,132.96	859.06	
		IT ASSISTANT/ANALYST/SPECIALIST/SR/EXP/PRN	144,484.92	12,430.14	-	1,000.00	1,054.52	
		SHARED SERVICES SPECIALIS/SR/EXP/PRN	138,672.00	12,397.58	-	11,275.29	10,090.75	
		SAFETY, HEALTH, ECAP & DOT SR. MGR/MANAGER/SUPERVISOR	170,004.00	22,065.99	-	-	7,433.11	
		IT ASSISTANT/ANALYST/SPECIALIST/SR/EXP/PRN	141,685.16	18,362.83	-	-	2,682.77	
		ELECTRIC OPERATIONS CREW FOREMAN/LEADER	130,571.05		-	83,246.94	-	
		GAS OPERATIONS SR. MGR/MANAGER/SUPERVISOR	140,185.77	14,417.90	-	11,040.04	1,350.09	
		GAS OPERATIONS ANALYST/SPECIALIST, SR/EXP/PRN	45,017.20	4,321.01	-	12,460.83		
		GAS OPERATIONS SR. MGR/MANAGER/SUPERVISOR	124,866.24	13,793.79	-	934.10	37,671.65	
		ELECTRIC OPERATIONS SR. MGR/MANAGER/SUPERVISOR	163,285.71	20,990.01	-	14,000.00	2,350.47	
		GAS OPERATIONS SR. MGR/MANAGER/SUPERVISOR	152,003.00	15,741.52	-	120,424.87	155.70	
		GAS OPERATIONS ANALYST/SPECIALIST, SR/EXP/PRN ELECTRIC OPERATIONS LINEMAN/TROUBLEMAN	123,396.81	17,387.82	-	78,034.72	32,743.97	
		ELECTRIC OPERATIONS LINEMAN/TROUBLEMAN ELECTRIC OPERATIONS ENGINEER/ASSOC/SR/EXP/PRN	23,002.30 124,173.73		-	44,413.64 20,491.25	2,075.96	
		ELECTRIC OPERATIONS ENGINEER/ASSOCISIVEAT/THIN ELECTRIC OPERATIONS ANALYST/SPECIALIST, SR/EXP/PRN	135,244.38	17,521.13	-	9,000.00	1,143.08	
		ELECTRIC OPERATIONS ANALIST/SPECIALIST, SK/EAF/PRIN ELECTRIC OPERATIONS ESTIMATOR/SR/EXP/PRN	115,977.50	17,321.13	-	157,398.09	1,143.06	
		IT ASSISTANT/ANALYST/SPECIALIST/SR/EXP/PRN	150,225.80	12,971.27		1,879.56	284.78	
		GAS OPERATIONS LEADER/CREW/FOREMAN	127,598.53	12,7/1.2/	-	42,189.27	204.70	
		ELECTRIC OPERATIONS LEAD TECHNICIAN/OPERATOR	130,319.98		-	43,210.11		
		ELECTRIC OPERATIONS SR. MGR/MANAGER/SUPERVISOR	142,435.72	14,768.07	_	9,719.79	2,915.60	
		ELECTRIC OPERATIONS ANALYST/SPECIALIST, SR/EXP/PRN	141,395.27		-	23,277.17	417.02	
		ELECTRIC OPERATIONS CREW FOREMAN/LEADER	124,579.39		-	266,543.23	1,939.95	
		ELECTRIC OPERATIONS LINEMAN/TROUBLEMAN	118,960.86		-	121,530.03	350.24	
		CUSTOMER CARE AND CRE SR. PROGRAM/PROJECT MGR/MGR/SUPERVISOR	128,268.36	13,297.41	-	6,950.00	15,741.36	
		ELECTRIC OPERATIONS SR. MGR/MANAGER/SUPERVISOR	68,791.65	5,128.42	-	3,000.00	1,188.43	
		IT SR. MGR/MANAGER/SUPERVISOR	188,206.96	24,738.25	7,656.30	2,366.52	9,380.02	
		GENERAL COUNSEL SENIOR COUNSEL	223,062.54	79,266.09	-	3,750.00	873.65	
		GENERATION SR. MGR/MANAGER/SUPERVISOR	153,500.00	15,914.83	-	58,337.47	5,123.52	
		ELECTRIC OPERATIONS CREW FOREMAN/LEADER	135,335.77		-	77,786.81	-	
		POWER GENERATION SR. MGR/MANAGER/SUPERVISOR	170,095.72	21,755.69	2,883.51	250.00	5,754.79	
		SHARED SERVICES SR. MGR/MANAGER/SUPERVISOR	147,853.70	14,615.93	-	2,029.77	16,054.92	
		ELECTRIC OPERATIONS ANALYST/SPECIALIST, SR/EXP/PRN	179,078.10	15,494.65	-	1,561.20	1,325.73	
		ELECTRIC OPERATIONS SR. MGR/MANAGER/SUPERVISOR	144,582.84	14,992.70	-	12,276.95	2,883.51	
		ELECTRIC OPERATIONS ENGINEER/SR/EXP/PRN	47,501.87		-	51.60	-	
		ELECTRIC OPERATIONS SR. MGR/MANAGER/SUPERVISOR	129,956.00	13,472.38		63,850.53		
		ELECTRIC OPERATIONS SR. MGR/MANAGER/SUPERVISOR	159,410.73	26,034.08	4,334.22	16,362.74	2,789.62	
		ELECTRIC OPERATIONS LEAD/FOREMAN T SR. MGR/MANAGER/SUPERVISOR	138,065.84	13.206.12	-	32,330.81	-	
			127,387.70	13,206.12	-	800.00	1,448.86	
		SHARED SERVICES LAND AGENT/CONSULTANT/SENIOR/EXPERT/PRINCIPAL SHARED SERVICES PLANNER/SR/EXP/PRN	116,078.90 146,172.00	12,648.46	-	92.40 1,385.54	438.48 872.57	
		SHARED SERVICES PLANNER/SR/EAP/PRN ELECTRIC OPERATIONS SR. MGR/MANAGER/SUPERVISOR	165,177.30	17,902.90	-	40,188.86	1,222.95	
		GAS OPERATIONS SR. MGR/MANAGER/SUPERVISOR	165,177.30	22,154.25	-	2,000.00	9,896.37	
		IT ASSISTANT/ANALYST/SPECIALIST/SR/EXP/PRN	138,761.42	12,009.43	-	2,188.09	831.64	
		STRATEGY & POLICY ASST./TRADER/POLICY ANALYST/SPECIALIST, SR/EXP/PRN	157,422.76	20,394.39	-	4,023.75	8,827.93	
		ELECTRIC OPERATIONS LINEMAN/TROUBLEMAN	122,646.40	20,374.37	_	103,549.61	6,027.73	
		ELECTRIC OPERATIONS ANALYST/SPECIALIST, SR/EXP/PRN	125,784.00	10,884.25	-	1,627.99	451.93	
		ELECTRIC OPERATIONS ANALYST/SPECIALIST, SR/EXP/PRN	157,735.60	13,550.58	-	17,290.13	813.89	
		ELECTRIC OPERATIONS SR. MGR/MANAGER/SUPERVISOR	111,075.70	11,433.11	-	21,203.05	3,025.11	
		GENERATION SR. MGR/MANAGER/SUPERVISOR	183,832.72	23,824.64	4,262.58	6,500.00	15,458.30	
		ELECTRIC OPERATIONS OPERATOR/DISPATCHER/OPERATOR/SR/EXP/PRN	28,809.30	-	-	6,261.05	67.48	
		IT ASSISTANT/ANALYST/SPECIALIST/SR/EXP/PRN	40,313.85	1,373.52	-		-	
		IT ASSISTANT/ANALYST/SPECIALIST/SR/EXP/PRN	148,108.83	12,704.36	-	-	-	
		ELECTRIC OPERATIONS SR. MGR/MANAGER/SUPERVISOR	186,688.66	24,190.93	-	2,749.80	1,394.37	
		CUSTOMER CARE AND CRE ANALYST/SPECIALIST, SR/EXP/PRN	97,115.32	18,623.04	8,014.50	2,041.44	1,325.84	
		GAS OPERATIONS ANALYST/SPECIALIST, SR/EXP/PRN	154,249.35	16,082.46	-	500.00	54.30	
		FINANCE AND RISK ASSISTANT/ANALYST/SPECIALIST, SR/EXP/PRN	131,171.73	19,304.55	-	1,450.00	785.75	
		STRATEGY & POLICY SR. MGR/MANAGER/SUPERVISOR	169,704.24	21,977.68	1,450.71	2,000.00	-	
		ELECTRIC OPERATIONS ANALYST/SPECIALIST, SR/EXP/PRN	161,363.54	14,309.90	-	1,625.36	32.47	
		FINANCE AND RISK ASSISTANT/ANALYST/SPECIALIST, SR/EXP/PRN	151,453.20	19,624.11	-	300.00	328.32	
		ELECTRIC OPERATIONS SR. MGR/MANAGER/SUPERVISOR	129,397.42	12,916.82	-	53,153.34	67.62	
		ELECTRIC OPERATIONS ANALYST/SPECIALIST, SR/EXP/PRN	187,812.00	16,251.62	-	2,917.54	2,697.69	

E	INITIALS	OCCUPATION	BASE COMPENSATION PAYMENTS (1)	INCENTIVE PAYMENTS (2)	LONG TERM INCENTIVE PROGRAM PAYMENTS (3)	OTHER PAYMENTS (4)	EXPENSE REIMBURSEMENTS (5)	NOTES
		T TECHNICIAN/SR/EXP/PRN	128,571.31		-	49,504.32	-	
		ELECTRIC OPERATIONS SR. MGR/MANAGER/SUPERVISOR	61,230.20	11,185.64	-	40,953.26	-	
		ELECTRIC OPERATIONS ANALYST/SPECIALIST, SR/EXP/PRN	119,831.88	10,591.28	-	3,011.25	3,090.98	
		GAS OPERATIONS ENGINEER/ASSOC/SR/EXP/PRN	126,056.52	-	-	21,751.30	-	
		ELECTRIC OPERATIONS LINEMAN/TROUBLEMAN	117,958.04		-	71,309.74	-	
		ELECTRIC OPERATIONS CREW FOREMAN/LEADER	-	-	-	29,344.18	-	
		POWER GENERATION ANALYST/SPECIALIST, SR/EXP/PRN	166,284.00	14,388.78	-		1,577.92	
		T ASSISTANT/ANALYST/SPECIALIST/SR/EXP/PRN	136,152.86	11,762.32	-	8,174.08	-	
		ELECTRIC OPERATIONS SR. MGR/MANAGER/SUPERVISOR	164,055.86	21,282.20	-	4,600.00	4,060.61	
		GAS OPERATIONS SR. MGR/MANAGER/SUPERVISOR	120,084.36	12,216.30	-	37,161.48	254.50	
		GENERATION ANALYST/SPECIALIST, SR/EXP/PRN	143,033.50	12,325.51	-	890.24	4,404.71	
		GENERATION CONTROL TECHNICIAN	13,485.48	•	-	14,732.15	-	
		GENERATION ANALYST/SPECIALIST, SR/EXP/PRN	160,776.00	13,912.15	-	29,696.53	7,271.05	
		HUMAN RESOURCES ANALYST/SPECIALIST, SR/EXP/PRN	135,062.14	11,668.10	-	500.00	265.94	
		SHARED SERVICES LAND AGENT/CONSULTANT/SENIOR/EXPERT/PRINCIPAL	122,472.23		-	13,716.07	219.24	
		ELECTRIC OPERATIONS PROGRAM/PROJECT MGR/SR/EXP/PRN	158,328.00	14,385.34	-	9,674.64	656.13	
		ELECTRIC OPERATIONS ENGINEER/SR/EXP/PRN	159,608.00	14,171.24	-	45,532.60	649.96	
		ELECTRIC OPERATIONS LINEMAN/TROUBLEMAN	117,334.78		-	165,921.79		
		ELECTRIC OPERATIONS LINEMAN/TROUBLEMAN	120,906.30		-	77,984.61		
		GAS OPERATIONS ANALYST/SPECIALIST, SR/EXP/PRN	165,863.61	21,447.70	-	4,559.60	82.59	
		ELECTRIC OPERATIONS SR. MGR/MANAGER/SUPERVISOR	180,143.35	25,459.91	-	3,750.00	6,375.56	
		IT SR. MGR/MANAGER/SUPERVISOR	153,939.30	16,176.84	-	10,196.53	10,202.15	
		CUSTOMER CARE AND CRE ANALYST/SPECIALIST, SR/EXP/PRN	134,690.00	11,685.96	-	3,682.37	5,348.67	
		ELECTRIC OPERATIONS SR. MGR/MANAGER/SUPERVISOR	137,911.60	14,136.41	-	8,707.96	5,021.14	
		GAS OPERATIONS SR. MGR/MANAGER/SUPERVISOR	124,956.33	12,682.78	-	-	1,530.08	
		SUPPLY CHAIN/MATERIALS SR. MGR/MANAGER/SUPERVISOR	184,797.46	23,940.81	5,472.81	2,905.00	2,979.13	
		ELECTRIC OPERATIONS LINEMAN/TROUBLEMAN	119,003.73	-	_	96,100.63	_	
		SUPPLY CHAIN/MATERIALS ANALYST/SPECIALIST, SR/EXP/PRN	141,748.46	18,373.49	_	3,547.36	1,004.74	
		ELECTRIC OPERATIONS CREW FOREMAN/LEADER	128,406.74		-	307,901.04	81.70	
		ELECTRIC OPERATIONS CREW FOREMAN/LEADER	138,859.55		-	98,961.30	84.92	
		ELECTRIC OPERATIONS ESTIMATOR/SR/EXP/PRN	119,382.23	-	-	57,483.15	-	
		GAS OPERATIONS ANALYST/SPECIALIST, SR/EXP/PRN	172,899.15	22,850.17	-		-	
		GAS OPERATIONS SR. MGR/MANAGER/SUPERVISOR	171,169.24	22,075.42	358.20	7,000.00	6,829.15	
		SHARED SERVICES LAND AGENT/CONSULTANT/SENIOR/EXPERT/PRINCIPAL	22,396.70		_	15,641.47	-	
		ELECTRIC OPERATIONS ANALYST/SPECIALIST, SR/EXP/PRN	146,696.87		_	166,162.52	7,068.63	
		ELECTRIC OPERATIONS ANALYST/SPECIALIST, SR/EXP/PRN	140,342.00			137,751.81	10.381.32	
		ELECTRIC OPERATIONS LINEMAN/TROUBLEMAN	114,860.50			226,370.38	475.75	
		GAS OPERATIONS LEADER/FOREMAN	126,976.60		_	25,129.12	-	
		ELECTRIC OPERATIONS COORDINATOR/SR/EXP/PRN	126,258.56	_		125,745.04	1,809.37	
		SHARED SERVICES ANALYST/SPECIALIST, SR/EXP/PRN	18,547.47			15,128.92	99.00	
		GENERATION LEAD/FOREMAN	130,670.80	_	_	115,640.25	77.00	
		GENERATION LEAD/FOREMAN GENERATION TECHNICIAN/SR/EXP/PRN	130,670.80	-	•	115,640.25		
		ELECTRIC OPERATIONS LINEMAN/TROUBLEMAN	121,914.50	-	-	173,751.69	-	
		STRATEGY & POLICY ASST/TRADER/POLICY ANALYST/SPECIALIST, SR/EXP/PRN	135,828.50	17,620.39	-	1/3,/31.09	115.00	
		ELECTRIC OPERATIONS ANALYST/SPECIALIST, SR/EXP/PRN			-	7,689.24		
			115,569.00	9,716.77	-		6,489.85	
		CUSTOMER CARE AND CRE ANALYST/SPECIALIST, SR/EXP/PRN	126,287.40	10,638.22	-	50.00	836.54	
		ELECTRIC OPERATIONS ENGINEER/ASSOC/SR/EXP/PRN	133,339.22	-	-	123,247.06	-	
		ELECTRIC OPERATIONS DIRECTOR/SR. DIRECTOR/CHIEF	237,919.80	82,643.39	24,494.20	7,241.92	3,111.81	
		ELECTRIC OPERATIONS ANALYST/SPECIALIST, SR/EXP/PRN	125,409.16	10,835.03	-	1,947.39	496.54	
		ELECTRIC OPERATIONS JOURNEYMAN/TECHNICIAN/SR/EXP/PRN	125,059.66	-	-	7,064.07	-	
		CUSTOMER CARE AND CRE ANALYST/SPECIALIST, SR/EXP/PRN	151,568.64	13,094.09	-	-	529.60	
		SUPPLY CHAIN/MATERIALS SR. MGR/MANAGER/SUPER VISOR	128,035.04	14,671.59	-	33,322.04	-	
		ELECTRIC OPERATIONS COORDINATOR/SR/EXP/PRN	130,749.93	-	-	30,285.12	-	
		ELECTRIC OPERATIONS ANALYST/SPECIALIST, SR/EXP/PRN	144,904.00	12,505.27	-	1,790.29	2,928.01	
		GAS OPERATIONS SR. MGR/MANAGER/SUPERVISOR	167,799.94	17,025.41	-	750.00	376.15	
		CUSTOMER CARE AND CRE ANALYST/SPECIALIST, SR/EXP/PRN	32,576.01	4,375.93	-	574.92	360.00	
		SHARED SERVICES LAND AGENT/CONSULTANT/SENIOR/EXPERT/PRINCIPAL	99,859.10	-	-	200.00	343.36	
		GAS OPERATIONS ESTIMATOR/SR/EXP/PRN	49,522.03	-	-	30,068.72	-	
		GAS OPERATIONS/FINANCE AND RISK ENGINEER/SR/EXP/PRN	122,852.25	10,513.36	-	1,876.10	1,277.28	
		ELECTRIC OPERATIONS SR. MGR/MANAGER/SUPERVISOR	111,325.91	10,142.28	-	36,679.88	22,396.14	
		GAS OPERATIONS ANALYST/SPECIALIST, SR/EXP/PRN	125,788.34	10,866.92	-	2,364.64	-	
		ELECTRIC OPERATIONS LINEMAN/TROUBLEMAN	116,771.08		-	171,272.54	-	
		SHARED SERVICES SR. MGR/MANAGER/SUPERVISOR	148,663.72	15,411.77	-	6,446.82	767.19	

NAME	INITIALS	OCCUPATION	BASE COMPENSATION PAYMENTS (1)	INCENTIVE PAYMENTS (2)	LONG TERM INCENTIVE PROGRAM PAYMENTS (3)	OTHER PAYMENTS (4)	EXPENSE REIMBURSEMENTS (5)	NOTES
		CUSTOMER CARE AND CRE ANALYST/SPECIALIST, SR/EXP/PRN	137,133.96	11,847.07	-	125.00	6,204.20)
		ELECTRIC OPERATIONS ANALYST/SPECIALIST, SR/EXP/PRN	135,000.00	11,681.72	-	525.00	3,214.56	5
		GAS OPERATIONS ANALYST/SPECIALIST, SR/EXP/PRN	128,959.93	14,299.10	-	6,000.00	6,989.07	
		IT ASSISTANT/ANALYST/SPECIALIST/SR/EXP/PRN	161,838.46	13,985.03	-	8,771.32	1,619.50	
		ELECTRIC OPERATIONS ANALYST/SPECIALIST, SR/EXP/PRN	136,955.18	2,788.23	-	38,121.64	3,023.87	
		ELECTRIC OPERATIONS ANALYST/SPECIALIST, SR/EXP/PRN	160,452.00	14,415.79	-	9,337.88	677.65	
		ELECTRIC OPERATIONS ANALYST/SPECIALIST, SR/EXP/PRN	180,141.25	15,587.77	-	8,342.35	3,616.16	
		GAS OPERATIONS ANALYST/SPECIALIST, SR/EXP/PRN	124,900.70	10,790.24	-	2,000.00	624.87	
		GAS OPERATIONS SR. MGR/MANAGER/SUPERVISOR	144,039.55	14,880.98	-	52,586.89	3,997.49	
		ELECTRIC OPERATIONS LINEMAN/TROUBLEMAN	118,089.81		-	52,910.04	796.92	
		ELECTRIC OPERATIONS ANALYST/SPECIALIST, SR/EXP/PRN	139,363.86	11,722.52	-	8,536.76	9,504.90	
		ELECTRIC OPERATIONS ANALYST/SPECIALIST, SR/EXP/PRN	127,079.36	10,984.32	-	14,999.59	5,923.47	7
		GENERATION ANALYST/SPECIALIST, SR/EXP/PRN	130,223.37	12,310.58	-	2,771.44		
		GAS OPERATIONS SR. MGR/MANAGER/SUPERVISOR	135,952.10	14,060.00	-	67,624.23	8,715.46	
		STRATEGY & POLICY ASST/TRADER/POLICY ANALYST/SPECIALIST, SR/EXP/PRN	164,863.82	21,106.99	-	11,025.00	2,945.38	
		GENERATION ENGINEER/SR/EXP/PRN	123,936.59	11,184.83	-	22,663.14	1,275.10	
		GENERAL COUNSEL CHIEF COUNSEL	219,749.00	78,828.26	20,204.98	125.00	392.58	
		ELECTRIC OPERATIONS ANALYST/SPECIALIST, SR/EXP/PRN	120,652.77	18,286.75	2,877.44	15,525.00	600.43	
		GAS/ELECTRIC OPERATIONS SPECIALIST/SR/EXP/PRN	119,306.30	•	-	122,145.23	4,621.56	
		GAS OPERATIONS ANALYST/SPECIALIST, SR/EXP/PRN	153,597.84	19,901.13	749.16	400.00	2,166.78	
		ELECTRIC OPERATIONS ANALYST/SPECIALIST, SR/EXP/PRN	167,462.00	14,850.89	-	6,754.89	5,704.39	9
		T ASSISTANT/ANALYST/SPECIALIST/SR/EXP/PRN	98,245.14	10,590.91	-	836.04	-	
		CUSTOMER CARE AND CRE ANALYST/SPECIALIST, SR/EXP/PRN	168,475.46	21,855.53	1,499.85	2,600.00	2,028.95	
		GAS OPERATIONS SR. MGR/MANAGER/SUPERVISOR	132,136.46	13,698.42	-	1,000.00	22,756.93	
		ELECTRIC OPERATIONS ANALYST/SPECIALIST, SR/EXP/PRN	42,270.50	4,140.87	-	2,243.67	2,541.99	9
		IT SR. MGR/MANAGER/SUPERVISOR	170,589.34	22,082.91	3,665.43	5,500.00	395.31	1
		T ASSISTANT/ANALYST/SPECIALIST/SR/EXP/PRN	154,086.14	13,301.14	-	5,500.00	7,641.40	
		CUSTOMER CARE AND CRE SR. PROGRAM/PROJECT MGR/MGR/SUPERVISOR	165,999.96	21,494.36	-	3,750.00	9,903.36	5
		FINANCE AND RISK SR. MGR/MANAGER/SUPERVISOR	137,996.89	17,438.52	-	5,050.00	-	
		ELECTRIC OPERATIONS SR. MGR/MANAGER/SUPERVISOR	168,679.92	17,482.21	-	43,337.27	-	
		POWER GENERATION ANALYST/SPECIALIST, SR/EXP/PRN	123,302.64	10,614.80	-		1,215.00)
		GENERATION SR. MGR/MANAGER/SUPERVISOR	162,749.64	16,651.67	-	102,418.51	2,314.54	1
		ELECTRIC OPERATIONS LINEMAN/TROUBLEMAN	119,914.08	-	-	156,095.95	1,084.84	1
		GAS OPERATIONS DIRECTOR/SR. DIRECTOR/CHIEF	205,864.86	67,433.80	10,002.51	4,500.00	2,372.64	1
		ELECTRIC OPERATIONS SR. MGR/MANAGER/SUPERVISOR	133,205.44	13,791.31	-	2,874.71	1,179.95	5
		ELECTRIC OPERATIONS LINEMAN/TROUBLEMAN	115,867.26	-	-	115,182.73	-	
		CUSTOMER CARE AND CRE SR. PROGRAM/PROJECT MGR/MGR/SUPERVISOR	118,702.65	10,565.05	-		143.81	1
		ELECTRIC OPERATIONS SR. MGR/MANAGER/SUPERVISOR	206,635.20	26,773.45	1,432.80	4,600.00	1,448.66	5
		SHARED SERVICES DIRECTOR/SR. DIRECTOR/CHIEF	176,417.77	51,130.16	6,907.14	14,235.87	3,401.96	5
		ELECTRIC OPERATIONS ANALYST/SPECIALIST, SR/EXP/PRN	127,500.00	11,032.75	-		1,790.52	2
		ELECTRIC OPERATIONS SR. MGR/MANAGER/SUPERVISOR	140,583.20	15,934.76	-	13,675.40	18,574.23	3
		IT ASSISTANT/ANALYST/SPECIALIST/SR/EXP/PRN	10,581.67		-	27,609.86		
		ELECTRIC OPERATIONS SR. MGR/MANAGER/SUPERVISOR	131,184.35	18,025.89	-	23,659.55	1,301.57	7
		GAS OPERATIONS SR. MGR/MANAGER/SUPERVISOR	149,550.80	16,803.51	-	29,836.59	25,466.18	3
		IT ASSISTANT/ANALYST/SPECIALIST/SR/EXP/PRN	25,595.24		-	7,344.40		
		GAS OPERATIONS SR. MGR/MANAGER/SUPERVISOR	135,416.50	14,038.45	-	17,074.56	390.91	
		GENERATION SR. MGR/MANAGER/SUPERVISOR	188,853.18	19,399.88	-	90,269.27	784.46	5
		ELECTRIC OPERATIONS ANALYST/SPECIALIST, SR/EXP/PRN	125,077.35	10,794.25	-	6,686.69	4,693.04	1
		ELECTRIC OPERATIONS OPERATOR/DISPATCHER/OPERATOR/SR/EXP/PRN	108,432.64		-	87,912.97		
		FINANCE AND RISK ASSISTANT/ANALYST/SPECIALIST, SR/EXP/PRN	2,180.74	17,033.33	1,123.74	124,578.46		
		ELECTRIC OPERATIONS ANALYST/SPECIALIST, SR/EXP/PRN	125,089.34	10,795.27	-	1,500.00	9,880.47	7
		SHARED SERVICES SPECIALIS/SR/EXP/PRN	138,744.00	12,005.69	-	4,268.40	13,370.40)
		POWER GENERATION ANALYST/SPECIALIST, SR/EXP/PRN	115,502.75	11,938.48	-	1,574.58	5,776.35	5
		ELECTRIC OPERATIONS ENGINEER/SR/EXP/PRN	142,623.11	12,339.63	-			
		GENERATION CONTROL TECHNICIAN	27,218.41		-	24,056.01		
		ELECTRIC OPERATIONS ANALYST/SPECIALIST, SR/EXP/PRN	133,990.08	11,506.00	-	1,510.81	3,059.31	1
		ELECTRIC OPERATIONS SR. MGR/MANAGER/SUPERVISOR	143,231.36	14,852.55	-	81,122.62	16,457.55	5
		SHARED SERVICES PLANNER/SR/EXP/PRN	146,172.00	12,648.46	-	500.00	491.90	
		ELECTRIC OPERATIONS LINEMAN/TROUBLEMAN	120,103.51	-	-	149,211.11		
		GAS OPERATIONS ENGINEER/ASSOC/SR/EXP/PRN	131,955.49		-	60,922.60	657.14	1
		POWER GENERATION ANALYST/SPECIALIST, SR/EXP/PRN	130,397.95	13,176.82	-		5,870.32	2
		POWER GENERATION ANALYST/SPECIALIST, SR/EXP/PRN GENERATION INSTRUCTOR/TRAINER/TECHNICIAN/SR/EXP/PRN	130,397.95 126,193.38	13,176.82	-	165,659.61	5,870.32	2

LAST NAME INITIA	LS OCCUPATION	BASE COMPENSATION PAYMENTS (1)	INCENTIVE PAYMENTS (2)	LONG TERM INCENTIVE PROGRAM PAYMENTS (3)	OTHER PAYMENTS (4)	EXPENSE REIMBURSEMENTS (5)	NOTES
	GENERATION PROGRAM/PROJECT MGR/SR/EXP/PRN	118,320.29		-	58,741.33		
	STRATEGY & POLICY ASST./TRADER/POLICY ANALYST/SPECIALIST, SR/EXP/PRN	1,913.16	-	-	18,985.33	-	
	ELECTRIC OPERATIONS ANALYST/SPECIALIST, SR/EXP/PRN	150,682.86	13,010.74	-	29,836.19	21,630.05	
	ELECTRIC OPERATIONS LINEMAN/TROUBLEMAN	93,757.67		-	202,912.55	-	
	POWER GENERATION PROGRAM/PROJECT MGR/SR/EXP/PRN	124,444.00	10,744.18	-	8,266.62	3,935.64	
	GAS/ELECTRIC OPERATIONS SPECIALIST/SR/EXP/PRN	123,115.72		-	37,287.09	-	
	GENERATION SR. MGR/MANAGER/SUPERVISOR	127,901.82	13,254.19	-	60,231.31	1,398.68	
	SUPPLY CHAIN/MATERIALS SR. MGR/MANAGER/SUPERVISOR	174,728.70	22,630.46	2,883.51	15,385.00	2,110.80	
	ELECTRIC OPERATIONS SR. MGR/MANAGER/SUPERVISOR	141,520.04	14,663.49	-	14,451.76	10,106.60	
	GENERATION INSTRUCTOR/SR/EXP/PRN	192,046.46	19,930.63	-	67,909.42	2,026.71	
	ELECTRIC OPERATIONS ESTIMATOR/SR/EXP/PRN	110,759.62		-	33,691.76	-	
	GENERATION ANALYST/SPECIALIST, SR/EXP/PRN	170,815.00	14,777.58	-	21,389.60	1,564.35	
	GENERATION TECHNICIAN/OPERATOR	14,227.80		-	15,561.46	-	
	GENERAL COUNSEL SR. MGR/MANAGER/SUPERVISOR	45,281.41	4,832.59	1,107.36	3,689.33	-	
	GAS/ELECTRIC OPERATIONS SPECIALIST/SR/EXP/PRN	124,283.39	-	-	34,813.96	3,475.32	
	POWER GENERATION SR. MGR/MANAGER/SUPERVISOR	132,880.34	13,778.46	-	69,413.65	2,140.80	
	GENERATION ANALYST/SPECIALIST, SR/EXP/PRN	141,050.38	13,765.16	-	5.40	1,693.27	
	GAS OPERATIONS SR. MGR/MANAGER/SUPERVISOR	147,415.21	13,466.62	-	500.00	1,547.90	
	ELECTRIC OPERATIONS LINEMAN/TROUBLEMAN	124,031.31	-	-	128,658.52	-	
	ELECTRIC OPERATIONS ANALYST/SPECIALIST, SR/EXP/PRN	137,632.30	13,346.26	-	6,547.77	579.66	
	GAS OPERATIONS SR. MGR/MANAGER/SUPERVISOR	130,541.66	13,499.24	-	69,397.75	-	
	TT ASSISTANT/ANALYST/SPECIALIST/SR/EXP/PRN	155,889.42	13,463.83	-	100.00	268.56	
	GAS/ELECTRIC OPERATIONS SPECIALIST/SR/EXP/PRN	126,535.78	-	-	22,731.88	62.64	
	SHARED SERVICES SPECIALIS/SR/EXP/PRN	138,744.00	12,005.69	-	27,092.75	11,339.13	
	ELECTRIC OPERATIONS ANALYST/SPECIALIST, SR/EXP/PRN	187,032.00	16,161.63	-	512.42	4,149.44	
	SHARED SERVICES ANALYST/SPECIALIST, SR/EXP/PRN	141,876.00	12,276.72	-	600.00	1,060.24	
	ELECTRIC OPERATIONS SR. MGR/MANAGER/SUPERVISOR	122,552.55	14,021.39	-	2,274.56	6,348.84	
	ELECTRIC OPERATIONS LINEMAN/TROUBLEMAN	115,423.01	-	-	104,116.67	-	
	GAS OPERATIONS/FINANCE AND RISK ENGINEER/SR/EXP/PRN	150,804.00	13,049.27	_	3,661.00	928.51	
	ELECTRIC OPERATIONS ENGINEER/ASSOC/SR/EXP/PRN	130,691.63		-	74,726.22	-	
	SUPPLY CHAIN/MATERIALS ANALYST/SPECIALIST, SR/EXP/PRN	139,428.00	12,116.10	_	13,369.17	_	
	ELECTRIC OPERATIONS LINEMAN/TROUBLEMAN	123,107.61	-	_	118,244.16	_	
	GENERATION ANALYST/SPECIALIST, SR/EXP/PRN	155,820.00	13,483.31		32,801.56	2,821.15	
	ELECTRIC OPERATIONS PROGRAM/PROJECT MGR/SR/EXP/PRN	133,293.42	13,522.72		7,164.67	1,865.65	
	STRATEGY & POLICY DIRECTOR/SR. DIRECTOR/CHIEF	240,399.96	83,072.22	23,555.36	19,798.11	6,572.61	
	ELECTRIC OPERATIONS ANALYST/SPECIALIST, SR/EXP/PRN	133,540.54	11,536.63	23,333.30	23,289.21	5,443.31	
	ELECTRIC OPERATIONS CREW FOREMAN/LEADER	126,368.79	11,550.05		159,420.83	5,445.51	
	GENERATION ANALYST/SPECIALIST, SR/EXP/PRN	160,206.01	13,846.38		17,558.38		
	ELECTRIC OPERATIONS LEAD TECHNICIAN/OPERATOR	121,597.51	13,640.36	-	135,237.19	-	
	GAS OPERATIONS SR. MGR/MANAGER/SUPERVISOR	195,189.66	25,280.53	-	700.00	630.64	
			23,280.33	-		630.64	
	ELECTRIC OPERATIONS LINEMAN/TROUBLEMAN	107,414.24	•	-	72,286.51	-	
	ELECTRIC OPERATIONS ENGINEER/ASSOC/SR/EXP/PRN	133,736.34	•	-	22,483.16	-	
	ELECTRIC OPERATIONS CREW FOREMAN/LEADER	142,198.85	-	-	134,780.11	693.78	
	ELECTRIC OPERATIONS ENGINEER/ASSOC/SR/EXP/PRN	120,468.64		-	54,716.69	64.96	
	ELECTRIC OPERATIONS LINEMAN/TROUBLEMAN	120,942.99	40.05::-	-	21,498.16		
	ELECTRIC OPERATIONS SR. MGR/MANAGER/SUPERVISOR	162,559.17	19,356.15	-	45,692.65	368.39	
	ELECTRIC OPERATIONS LINEMAN/TROUBLEMAN	129,935.54		-	85,685.26		
	GENERATION ANALYST/SPECIALIST, SR/EXP/PRN	128,481.00	11,345.44	-	7,699.44	2,905.71	
	ELECTRIC OPERATIONS ENGINEER/ASSOC/SR/EXP/PRN	134,259.74	-	-	80,190.82	65.00	
	GENERATION ANALYST/SPECIALIST, SR/EXP/PRN	163,900.01	14,396.71	-	48,641.02	2,461.03	
	ELECTRIC OPERATIONS ENGINEER/ASSOC/SR/EXP/PRN	121,406.48	-	-	10,894.82	-	
	ELECTRIC OPERATIONS JOURNEYMAN/TECHNICIAN/SR/EXP/PRN	110,344.01	•	-	18,003.33		
	ELECTRIC OPERATIONS LINEMAN/TROUBLEMAN	121,449.58	-	-	138,673.58	180.00	
	ELECTRIC OPERATIONS ANALYST/SPECIALIST, SR/EXP/PRN	147,033.14	12,692.31	-	14,348.40	567.59	
	TT ASSISTANT/ANALYST/SPECIALIST/SR/EXP/PRN	136,974.29	14,288.29	-	30,203.08	2,312.19	
	ELECTRIC OPERATIONS DIRECTOR/SR. DIRECTOR/CHIEF	174,135.14	35,710.63	-	24,505.17	6,471.06	
			10,858.56	-	500.00	869.79	
	ELECTRIC OPERATIONS PROGRAM/PROJECT MGR/SR/EXP/PRN	118,424.00					
	ELECTRIC OPERATIONS PROGRAM/PROJECT MGR/SR/EXP/PRN ELECTRIC OPERATIONS OPERATOR/DISPATCHER/OPERATOR/SR/EXP/PRN	118,424.00 122,797.40	-	-	195,802.20	5,884.60	
				-	195,802.20 54,313.79	5,884.60 186.76	
	ELECTRIC OPERATIONS OPERATOR/DISPATCHER/OPERATOR/SR/EXP/PRN	122,797.40		- - -			
	ELECTRIC OPERATIONS OPERATOR/DISPATCHER/OPERATOR/SR/EXP/PRN ELECTRIC OPERATIONS ENGINEER/ASSOC/SR/EXP/PRN	122,797.40 132,104.41		- - -	54,313.79		
	ELECTRIC OPERATIONS OPERATOR/DISPATCHER/OPERATOR/SR/EXP/PRN ELECTRIC OPERATIONS ENGINEER/ASSOC/SR/EXP/PRN GAS OPERATIONS LEADER/CREW/FOREMAN	122,797.40 132,104.41 134,131.51	- - -	- - - -	54,313.79 55,007.84	186.76	

IE INI	TIALS OCCUPATION	BASE COMPENSATION PAYMENTS (1)	INCENTIVE PAYMENTS (2)	LONG TERM INCENTIVE PROGRAM PAYMENTS (3)	OTHER PAYMENTS (4)	EXPENSE REIMBURSEMENTS (5)	NOTES
	GAS OPERATIONS SR. MGR/MANAGER/SUPERVISOR	203,971.96	26,417.98	-	4,000.00	1,031.6	i3
	ELECTRIC OPERATIONS ENGINEER/ASSOC/SR/EXP/PRN	133,273.03		-	2,475.36	-	
	ELECTRIC OPERATIONS ANALYST/SPECIALIST, SR/EXP/PRN	115,470.98	11,782.74	-	2,767.60	2,684.7	5
	GENERATION OPERATOR/PLANNER/SR	22,818.92	-	-	35,329.94	-	
	CUSTOMER CARE AND CRE SR. MGR./MGR/SUPV/DIR/SR. DIR/CHIEF	236,392.17	92,095.50	25,440.54	25,000.00	3,324.3	
	ELECTRIC OPERATIONS SR. MGR/MANAGER/SUPERVISOR	164,231.01	22,394.75	-	12,436.83	4,949.0	8
	POWER GENERATION LEAD TECHNICIAN/OPERATOR	132,747.30		-	12,871.75	-	
	SUPPLY CHAIN/MATERIALS SR. MGR/MANAGER/SUPERVISOR	79,628.60	8,510.66	2,167.11	6,517.88	544.5	9
	STRATEGY & POLICY ASST/TRADER/POLICY ANALYST/SPECIALIST, SR/EXP/PRN ELECTRIC OPERATIONS ANALYST/SPECIALIST. SR/EXP/PRN	163,987.50	20,886.83	-	2,000.00	1.025.4	10
		182,872.04	21,836.62	-	81,611.71	1,925.4	
	GENERATION ANALYST/SPECIALIST, SR/EXP/PRN ELECTRIC OPERATIONS ESTIMATOR/SR/EXP/PRN	36,892.48 113,200.70		-	39,226.84 47,884.52	1,433.70	ь
	GAS/ELECTRIC OPERATIONS SPECIALIST/SR/EXP/PRN	126,404.34			44,022.90	4,943.2	10
	GENERATION SR. MGR/MANAGER/SUPERVISOR	145,036.50	15.034.94		70,847.29	4,943.2	J
	ELECTRIC OPERATIONS ESTIMATOR/SR/EXP/PRN	124,125.96	13,034.94	-	52,603.63	50.0	in.
	SHARED SERVICES ANALYST/SPECIALIST, SR/EXP/PRN	126,836.60	10,501.37		8,340.63	9,268.3	
	ELECTRIC OPERATIONS SR. MGR/MANAGER/SUPERVISOR	137,034.70	14,209.99		67,951.51	7,243.9	
	IT ASSISTANT/ANALYST/SPECIALIST/SR/EXP/PRN	159,588.64	14,699.97		3,500.00	5,416.3	
	CUSTOMER CARE AND CRE ANALYST/SPECIALIST, SR/EXP/PRN	143,047.16	12,351.43	- -	5,500.00	3,448.1	
	ELECTRIC OPERATIONS ENGINEER/ASSOC/SR/EXP/PRN	133,008.25	-	-	63,601.77	1,783.9	
	SHARED SERVICES SPECIALIS/SR/EXP/PRN	138,744.00	12,149.62	-	25,086.34	11,090.7	
	ELECTRIC OPERATIONS SR. MGR/MANAGER/SUPERVISOR	126,705.00	13,135.33	_	4,576.61	4,723.3	
	GAS OPERATIONS LEADER/FOREMAN	123,903.00	-	-	28,755.65	-	
	T CREW FOREMAN/LEADER/CREW/FOREMAN	128,298.65		-	23,483.64	_	
	GENERATION ANALYST/SPECIALIST, SR/EXP/PRN	165,999.96	14,364.19	-	52,955.55	14,648.4	.8
	GAS OPERATIONS ANALYST/SPECIALIST, SR/EXP/PRN	146,945.52	12,555.41	-	14,254.19	1,173.13	8
	ELECTRIC OPERATIONS LINEMAN/TROUBLEMAN	108,250.28		-	38,344.49	-	
	T CREW FOREMAN/LEADER/CREW/FOREMAN	100,780.40		-	23,199.28	-	
	T SR. MGR/MANAGER/SUPERVISOR	206,919.50	26,796.26	5,408.82	6,079.92	560.20	.6
	CUSTOMER CARE AND CRE ANALYST/SPECIALIST, SR/EXP/PRN	159,267.32	21,373.93	716.40	6,209.43	1,426.5	8
	GENERATION ANALYST/SPECIALIST, SR/EXP/PRN	145,361.84	12,556.57	-	2,990.62	1,604.4	8
	ELECTRIC OPERATIONS OPERATOR/DISPATCHER/OPERATOR/SR/EXP/PRN	135,697.62		-	100,484.96	-	
	CUSTOMER CARE AND CRE ANALYST/SPECIALIST, SR/EXP/PRN	67,426.98	7,564.69	2,396.03	6,594.46	962.13	
	T SR. MGR/MANAGER/SUPERVISOR	147,013.54	14,401.02	-	711.30	380.8	
	GAS/ELECTRIC OPERATIONS SPECIALIST/SR/EXP/PRN	117,578.36		-	61,801.99	1,107.5	
	STRATEGY & POLICY ASST./TRADER/POLICY ANALYST/SPECIALIST, SR/EXP/PRN	126,379.16	14,539.23	-	11,164.85	2,750.0	
	IT SR. MGR/MANAGER/SUPERVISOR	80,932.75	11,875.51	7,656.30	23,799.47	132.4	
	HUMAN RESOURCES DIRECTOR/SR. DIRECTOR/CHIEF	40,961.90	-	24,648.93	4,060.27	154.3	
	FINANCE AND RISK ASSISTANT/ANALYST/SPECIALIST, SR/EXP/PRN	115,421.58	11,535.64	-	3,896.99	585.0	
	IT ASSISTANT/ANALYST/SPECIALIST/SR/EXP/PRN	171,253.34	15,078.75	-	3,196.00	460.1	
	ELECTRIC OPERATIONS SR. MGR/MANAGER/SUPERVISOR	140,445.66	27,462.86	-	73,402.21	15,271.0	
	ELECTRIC OPERATIONS ANALYST/SPECIALIST, SR/EXP/PRN GAS OPERATIONS ANALYST/SPECIALIST. SR/EXP/PRN	152,556.66 156,175.80	19,750.09 20,271.13		1,500.00 4,750.00	3,661.6	+
	ELECTRIC OPERATIONS LINEMAN/TROUBLEMAN	116,835.36	20,2/1.13		101,763.52	-	
	HUMAN RESOURCES SR. MGR/MANAGER/SUPERVISOR	135,640.49	14,266.95		3,304.74	19,958.9	13
	SHARED SERVICES DIRECTOR/SR. DIRECTOR/CHIEF	208,487.42	78,091.97	25,607.92	50,000.00	14,513.5	
	CUSTOMER CARE AND CRE ANALYST/SPECIALIST, SR/EXP/PRN	142,415.04	12,323.35	23,007.52	50,000.00	13,086.3	
	ELECTRIC OPERATIONS OPERATOR/DISPATCHER/OPERATOR/SR/EXP/PRN	121,971.05	12,020.00	_	61,210.64	13,000.3.	,
	SUPPLY CHAIN/MATERIALS ANALYST/SPECIALIST, SR/EXP/PRN	167,316.34	21,693.40	_	1,260.00	4,294.3	i4
	GENERATION ANALYST/SPECIALIST, SR/EXP/PRN	173,796.00	15,038.80	_	12,846.34	1,725.9	
	SHARED SERVICES PLANNER/SURVEYOR/SENIOR/PRINCIPAL	159,192.00	13,775.08	-	425.00	929.0	
	HUMAN RESOURCES SR. MGR/MANAGER/SUPERVISOR	130,629.88	12,560.66	-	21,313.00	259.8	4
	ELECTRIC OPERATIONS SR. MGR/MANAGER/SUPERVISOR	10,869.58		-	31,747.61	130.8	0
	SAFETY, HEALTH, ECAP & DOT SR. MGR/MANAGER/SUPERVISOR	150,177.64	19,471.28	-	1,800.00	4,588.5	.7
	CUSTOMER CARE AND CRE ANALYST/SPECIALIST, SR/EXP/PRN	153,628.30	13,453.45	-	1,511.10	1,189.4	6
	GAS OPERATIONS SR. MGR/MANAGER/SUPERVISOR	154,062.55	19,940.95	-	-	387.0	.6
	GAS OPERATIONS ANALYST/SPECIALIST, SR/EXP/PRN	69,782.73	8,981.07	-	11,012.24		
	GENERATION INSTRUCTOR/TRAINER/TECHNICIAN/SR/EXP/PRN	129,094.16		-	71,773.17		
	STRATEGY & POLICY ASST/TRADER/POLICY ANALYST/SPECIALIST, SR/EXP/PRN	117,710.86	19,045.59	-	40,795.68	30.5	6
	POWER GENERATION SR. MGR/MANAGER/SUPERVISOR	209,010.98	27,194.72	7,784.73	2,098.50	13,829.9	5
	ETHICS & COMPLIANCE ASSISTANT/ANALYST/SPECIALIST, SR/EXP/PRN	50,778.20	2,104.52	-	-		
	TEACOLOTANITAMA I VOTODECIA I ICTICO EVENDA		10.001.00				
	IT ASSISTANT/ANALYST/SPECIALIST/SR/EXP/PRN ELECTRIC OPERATIONS SR. MGR/MANAGER/SUPERVISOR	159,789.50 181,208.67	13,804.30 23,577.99	-	10.703.42	942.8	

AME	INITIALS	OCCUPATION	BASE COMPENSATION PAYMENTS (1)	INCENTIVE PAYMENTS (2)	LONG TERM INCENTIVE PROGRAM PAYMENTS (3)	OTHER PAYMENTS (4)	EXPENSE REIMBURSEMENTS (5)	NOTES
		SHARED SERVICES ANALYST/SPECIALIST, SR/EXP/PRN	139,428.00	12,064.89	-	603.27	4,206.93	_
		IT ASSISTANT/ANALYST/SPECIALIST/SR/EXP/PRN	139,432.66	12,042.49	-	-	-	
		ELECTRIC OPERATIONS ANALYST/SPECIALIST, SR/EXP/PRN	187,812.00	16,251.62	-	1,623.77	1,367.11	
		ELECTRIC OPERATIONS ENGINEER/ASSOC/SR/EXP/PRN	130,234.51	-	-	37,129.88	-	
		GAS OPERATIONS ANALYST/SPECIALIST, SR/EXP/PRN	208,063.50	27,158.82	7,295.04	7,745.43	2,209.12	
		CUSTOMER CARE AND CRESS. PROGRAM/PROJECT MGR/MGR/SUPERVISOR	139,033.96	14,409.65	-	6,975.00	63.39	
		ELECTRIC OPERATIONS CREW FOREMAN/LEADER	135,224.65	10.752.50	-	34,789.80	-	
		STRATEGY & POLICY SR. MGR/MANAGER/SUPERVISOR	154,708.16	19,763.59	-	142.76	896.30	
		ELECTRIC OPERATIONS JOURNEYMAN/TECHNICIAN/SR/EXP/PRN ELECTRIC OPERATIONS SR. MGR/MANAGER/SUPERVISOR	118,900.43 127,313.06	13,198.38	-	72,722.14 3,250.00	23,893.37	
		ELECTRIC OPERATIONS SR. MGR/MANAGER/SUPER VISOR ELECTRIC OPERATIONS ANALYST/SPECIALIST, SR/EXP/PRN	142,752.00	12,352.51	-	1,223.56	23,893.37	
		ELECTRIC OPERATIONS ANALTSI/SPECIALIST, SWEAP/PRIN ELECTRIC OPERATIONS SR. MGR/MANAGER/SUPERVISOR	142,732.00	14,365.40	-	61,115.41	3,497.15	
		GENERATION SR. MGR/MANAGER/SUPERVISOR	196,635.04	26,232.80	-	8,834.40	7,994.24	
		ELECTRIC OPERATIONS INSPECTOR/OPERATOR	131,824.62	20,232.80		70,169.68	1,334.24	
		ELECTRIC OPERATIONS CREW FOREMAN/LEADER	108,814.97			80,598.21	1,162.46	
		ELECTRIC OPERATIONS CREW FOREMAN/LEADER	130,364.27		_	89,377.40	1,102.40	
		ELECTRIC OPERATIONS SR. MGR/MANAGER/SUPERVISOR	196,184.04	26,482.64	7,656.30	38,304.08	8,232.88	
		GAS OPERATIONS ANALYST/SPECIALIST, SR/EXP/PRN	134,468.78	11,615.45	-,030.30	3,588.14	1,394.48	
		STRATEGY & POLICY SR. MGR/MANAGER/SUPERVISOR	183,532.70	24,123.84	3,828.15	3,820.16	1,574.40	
		ELECTRIC OPERATIONS ANALYST/SPECIALIST, SR/EXP/PRN	168,246.00	14,543.84	5,020.15	21,309.89	7,694.82	
		ELECTRIC OPERATIONS COORDINATOR/SR/EXP/PRN	130,528.96		_	33,274.46	7,071.02	
		SHARED SERVICES SR. MGR/MANAGER/SUPERVISOR	113,144.07		-	8,446.60	326.79	
		ELECTRIC OPERATIONS LINEMAN/TROUBLEMAN	110,963.49		-	278,950.09	-	
		ELECTRIC OPERATIONS JOURNEYMAN/TECHNICIAN/SR/EXP/PRN	132,801.27		-	57,104.02	28.71	
		ELECTRIC OPERATIONS CREW FOREMAN/LEADER	130,580.42		-	97,898.00	-	
		CUSTOMER CARE AND CRE ANALYST/SPECIALIST, SR/EXP/PRN	135,180.66	11,678.33	-	5,138.49	1,921.25	
		ELECTRIC OPERATIONS SR. MGR/MANAGER/SUPERVISOR	50,986.85	1,694.19	-	10,693.62	1,170.83	
		ELECTRIC OPERATIONS DIRECTOR/SR. DIRECTOR/CHIEF	224,316.00	80,756.32	25,138.96	28,806.57	9,233.60	
		GENERATION ANALYST/SPECIALIST, SR/EXP/PRN	161,445.91	14,093.27	-	27,216.07	3,228.86	
		GENERATION OPERATOR/PLANNER/SR	115,936.98		-	52,268.89	-	
		ELECTRIC OPERATIONS CREW FOREMAN/LEADER	126,493.12		-	117,883.29	213.44	
		SHARED SERVICES ANALYST/SPECIALIST, SR/EXP/PRN	133,373.14	12,004.67	-	5,823.84	3,285.49	
		ELECTRIC OPERATIONS ANALYST/SPECIALIST, SR/EXP/PRN	128,109.96	11,121.85	-	-	458.27	
		ELECTRIC OPERATIONS ANALYST/SPECIALIST, SR/EXP/PRN	168,792.00	14,605.78	-	6,261.77	3,646.75	
		IT SR. MGR/MANAGER/SUPERVISOR	199,591.34	25,871.08	8,047.26	-	275.00	
		GAS OPERATIONS ANALYST/SPECIALIST, SR/EXP/PRN	160,448.99	13,849.58	-	458.54	-	
		GENERAL COUNSEL SENIOR COUNSEL	206,778.50	77,005.98	18,575.17	750.00	32,372.91	
		SUPPLY CHAIN/MATERIALS ANALYST/SR/EXP/PRN	146,388.00	12,667.15	-	50,103.13	-	
		ELECTRIC OPERATIONS CREW FOREMAN/LEADER	88,502.40	-	-	64,412.36	-	
		CUSTOMER CARE AND CRE ANALYST/SPECIALIST, SR/EXP/PRN	110,184.85	9,135.12	-	2,375.00	964.89	
		ELECTRIC OPERATIONS SR. MGR/MANAGER/SUPERVISOR	156,293.80	16,348.89	-	140,309.32	2,477.21	
		ELECTRIC OPERATIONS LINEMAN/TROUBLEMAN	123,524.21		-	135,438.75		
		GAS OPERATIONS ENGINEER/ASSOC/SR/EXP/PRN	127,059.44	10 202 50	10.015.00	67,222.35		
		ELECTRIC OPERATIONS SR. MGR/MANAGER/SUPERVISOR ELECTRIC OPERATIONS SR. MGR/MANAGER/SUPERVISOR	53,557.71 164,763.04	10,283.59	10,915.92	31,101.67	1,423.66	
		ELECTRIC OPERATIONS SR. MGR/MANAGER/SUPER VISOR ELECTRIC OPERATIONS SR. MGR/MANAGER/SUPER VISOR		17,078.50 20,247.18	-	4,200.00	2,691.29	
			159,016.87 141,648.00	12,845.83	-	36,618.25 7,882.39	6,514.83 2,300.28	
		GAS OPERATIONS PROGRAM/PROJECT MGR/SR/EXP/PRN ELECTRIC OPERATIONS ANALYST/SPECIALIST, SR/EXP/PRN	114,532.33	12,845.83	-	73,231.93	2,300.28 6,274.31	
		SUPPLY CHAIN/MATERIALS ANALYST/SPECIALIST, SR/EXP/PRN	161,651.98	23,246.18	7,387.65	1,758.20	0,274.31	
		ELECTRIC OPERATIONS ENGINEER/SR/EXP/PRN	120,191.50	23,240.16	7,367.03	40,679.93	285.48	
		GAS OPERATIONS ANALYST/SPECIALIST, SR/EXP/PRN	135,725.00	11,616.11		10,443.80	6,947.05	
		GAS OPERATIONS ANALYST/SPECIALIST, SR/EXP/PRN	143,496.26	12,260.70		10,113.00	149.22	
		ELECTRIC OPERATIONS SR. MGR/MANAGER/SUPERVISOR	169,655.29	21,876.02	_	1,700.00	14,530.63	
		ELECTRIC OPERATIONS ANALYST/SPECIALIST, SR/EXP/PRN	115,613.75	11,733.03	4,951.84	2,000.00	488.86	
		ELECTRIC OPERATIONS JOURNEYMAN/TECHNICIAN/SR/EXP/PRN	,015.75		-	_,	-	
		IT ASSISTANT/ANALYST/SPECIALIST/SR/EXP/PRN	27,885.34		_	29,521.48		
		ELECTRIC OPERATIONS SR. MGR/MANAGER/SUPERVISOR	136,344.20	14,130.89	_	18,590.70	8,485.16	
		SHARED SERVICES ANALYST/SPECIALIST, SR/EXP/PRN	154,404.00	13,325.12	-	21,718.83	12,519.50	
		IT ASSISTANT/ANALYST/SPECIALIST/SR/EXP/PRN	136,678.84	11,814.07	_	-	-	
		GENERATION ANALYST/SPECIALIST, SR/EXP/PRN	170,590.68	14,983.65	-	33,614.49	2,187.44	
		GAS OPERATIONS ANALYST/SPECIALIST, SR/EXP/PRN	172,754.81	14,843.56	-	250.00	651.08	
		CUSTOMER CARE AND CRE ANALYST/SPECIALIST, SR/EXP/PRN	124,837.46	10,787.65	-	50.00	30.20	
		SAFETY, HEALTH, ECAP & DOT SR. MGR/MANAGER/SUPERVISOR	122,076.44	21,314.68	2,167.11	1,085.31	740.00	
_								

NAME	INITIALS	OCCUPATION	BASE COMPENSATION PAYMENTS (1)	INCENTIVE PAYMENTS (2)	LONG TERM INCENTIVE PROGRAM PAYMENTS (3)	OTHER PAYMENTS (4)	EXPENSE REIMBURSEMENTS (5)	NOTES
		ELECTRIC OPERATIONS SR. MGR/MANAGER/SUPERVISOR	138,383.16	14,344.10	-	66,271.54		
		ELECTRIC OPERATIONS SR. MGR/MANAGER/SUPERVISOR	175,575.54	18,201.68	-	400.00	193.77	
		ELECTRIC OPERATIONS ANALYST/SPECIALIST, SR/EXP/PRN	151,858.45	13,105.50	-	7,495.52	1,374.69	
		POWER GENERATION ENGINEER/ASSOC/SR/EXP/PRN	40,702.73	-	-	15,224.80	-	
		GAS OPERATIONS SR. MGR/MANAGER/SUPERVISOR	122,303.51	14,474.19	-	26,409.99	158.23	
		ELECTRIC OPERATIONS ENGINEER/SR/EXP/PRN	135,204.50	11,525.69	-	10,339.34	954.60	
		GAS OPERATIONS ANALYST/SPECIALIST, SR/EXP/PRN	132,792.70	11,547.49	-	1,418.80	-	
		ELECTRIC OPERATIONS ENGINEER/ASSOC/SR/EXP/PRN	113,072.79		-	8,008.03	499.58	
		IT SR. MGR/MANAGER/SUPERVISOR	176,684.24	22,881.03	-	-	7,224.41	
		ELECTRIC OPERATIONS LINEMAN/TROUBLEMAN	119,467.81	-	-	118,248.73	-	
		ELECTRIC OPERATIONS SR. MGR/MANAGER/SUPERVISOR	179,063.14	23,362.00	-	5,936.85	1,849.29	
		FINANCE AND RISK SR. MGR/MANAGER/SUPERVISOR	128,813.04	13,999.82	-	10,283.38	1,521.60	
		FINANCE AND RISK SR. MGR/MANAGER/SUPERVISOR	130,920.34	13,572.33	-	3,500.00	463.57	
		CUSTOMER CARE AND CRE ANALYST/SPECIALIST, SR/EXP/PRN	141,929.50	12,239.28	-	2,475.00	-	
		FINANCE AND RISK ASSISTANT/ANALYST/SPECIALIST, SR/EXP/PRN	126,280.04	10,909.40	-	1,284.60	2 470 12	
		IT ASSISTANT/ANALYST/SPECIALIST/SR/EXP/PRN	139,014.80	12,009.58	-	12,258.40	2,470.12	
		GAS OPERATIONS ANALYST/SPECIALIST, SR/EXP/PRN	120,547.20	10,297.08	-	2,750.00	2,056.26	
		IT ASSISTANT/ANALYST/SPECIALIST/SR/EXP/PRN	157,315.97	14,016.19	-	5,284.14	999.00	
		GENERATION ANALYST/SPECIALIST, SR/EXP/PRN	161,445.89	13,912.15	-	11,188.18	219.00	
		STRATEGY & POLICY SR. MGR/MANAGER/SUPERVISOR	102,553.98	13,465.65	-	8,092.90	437.06	
		IT ASSISTANT/ANALYST/SPECIALIST/SR/EXP/PRN	153,261.96	13,261.96	-	2,689.32	******	
		IT ASSISTANT/ANALYST/SPECIALIST/SR/EXP/PRN	147,393.80	12,734.78	-	9,416.64	61.98	
		GAS OPERATIONS SR. MGR/MANAGER/SUPERVISOR	180,018.64	18,657.37	-	462.50	634.98	
		ELECTRIC OPERATIONS OPERATOR/DISPATCHER/OPERATOR/SR/EXP/PRN GAS OPERATIONS DIRECTOR/SR. DIRECTOR/CHIEF	133,646.91	41,908.15	9,480.06	105,311.06 2,000.00	8,725.83	
			197,933.03		9,480.06			
		GAS OPERATIONS SR. MGR/MANAGER/SUPERVISOR	153,780.96	16,287.60	-	63,693.59	1,403.84	
		GAS OPERATIONS SR. MGR/MANAGER/SUPERVISOR	150,987.93	16,842.14	-	49,204.89	1,142.67	
		CUSTOMER CARE AND CRE ANALYST/SPECIALIST, SR/EXP/PRN	34,934.01	6,837.82	-	19,332.57	2,041.03	
		FINANCE AND RISK SR. MGR/MANAGER/SUPERVISOR	14,083.13		-	5,571.25	15.57	
		ELECTRIC OPERATIONS ENGINEER/ASSOC/SR/EXP/PRN ELECTRIC OPERATIONS SR. MGR/MANAGER/SUPERVISOR	125,760.51 103,008.93	13,502.25	-	86,913.45	4,477.45	
		FINANCE AND RISK ASSISTANT/ANALYST/SPECIALIST, SR/EXP/PRN	125,968.46	13,607.69	-	41,373.14 17,658.85	4,477.45 1,844.91	
		CUSTOMER CARE AND CRE ANALYST/SPECIALIST, SR/EXP/PRN	138,981.88	15,811.89	-	12,095.00	6,642.04	
		GAS OPERATIONS ANALYST/SPECIALIST, SR/EAP/PRN	125,040.30	10,741.65	-	4,967.75	6,642.04	
		GAS OPERATIONS AIVALTST/SPECIALIST, SR/EAP/PRIN GAS OPERATIONS OPERATOR/DISPATCHER	109,591.55	10,741.05	-	50,566.75	92.60	
		ELECTRIC OPERATIONS ANALYST/SPECIALIST, SR/EXP/PRN	187.812.00	16.251.62	-	1,343,19	92.80	
		FINANCE AND RISK SR. MGR/MANAGER/SUPERVISOR	184,395.84	24.304.24	_	2,271.81	-	
		GENERATION ANALYST/SPECIALIST. SR/EXP/PRN	150,731.40	12,916.01	-	59,696.51	6,946.99	
		ELECTRIC OPERATIONS ANALYST/SPECIALIST, SR/EXP/PRN	106,758.35	7,398.17	-	2,944.55	1,911.61	
		GAS OPERATIONS ANALYST/SPECIALIST, SR/EXP/PRN	154,368.20	13,192.50	-	15,113.50	234.44	
		ELECTRIC OPERATIONS CREW FOREMAN/LEADER	110,262.75	13,172.30	-	108,857.12	275.79	
		POWER GENERATION ANALYST/SPECIALIST, SR/EXP/PRN	160,776.00	13,912.15	-	2,395.99	428.04	
		SUPPLY CHAIN/MATERIALS SR. MGR/MANAGER/SUPERVISOR	181,023.60	23,459.46	-	2,373.99	34,097.72	
		ELECTRIC OPERATIONS LINEMAN/TROUBLEMAN	124,398.49	23,439.40	-	141,669.29	54,097.72	
		FINANCE AND RISK ASSISTANT/ANALYST/SPECIALIST, SR/EXP/PRN	122,583.16	20,271.71	749.16	25,238.30		
		IT ASSISTANT/ANALYST/SPECIALIST/SR/EXP/PRN	142,380.00	12,297.04	749.10	23,230.30		
		ELECTRIC OPERATIONS ANALYST/SPECIALIST, SR/EXP/PRN	186,492.00	24,206.07	-	4,934.34	7,876.27	
		ELECTRIC OPERATIONS AWALTST/SPECIALIST, SWEAF/FRN ELECTRIC OPERATIONS ENGINEER/ASSOC/SR/EXP/PRN	117,948.50	24,200.07	-	97,076.73	230.61	
		ELECTRIC OPERATIONS ENGINEER/ASSOCISMENT/FRIN	64,254.30	-	-	14,947.36	230.01	
		IT ASSISTANT/ANALYST/SPECIALIST/SR/EXP/PRN	142,743.66	12,323.95	-	1,500.00	540.00	
		ELECTRIC OPERATIONS LINEMAN/TROUBLEMAN	124,464.50	12,323.93	-	75,821.20	540.00	
		POWER GENERATION ANALYST/SPECIALIST, SR/EXP/PRN	141,334.00	12,224.21	_	6,964.94	3,691.06	
		ELECTRIC OPERATIONS ESTIMATOR/SR/EXP/PRN	117,458.24	12,227.21	-	27,219.23	147.32	
		STRATEGY & POLICY ASST./TRADER/POLICY ANALYST/SPECIALIST, SR/EXP/PRN	136,705.84	11,583.10	_	1,000.00	147.32	
		ELECTRIC OPERATIONS SR. MGR/MANAGER/SUPERVISOR	182,777.66	18,945.31	-	6,000.00	2,982.73	
		ELECTRIC OPERATIONS ENGINEER/ASSOC/SR/EXP/PRN	119,300.80	10,936.17	-	16,357.19	5,359.10	
		GAS OPERATIONS ANALYST/SPECIALIST, SR/EXP/PRN	147,422.70	12,733.25	_	10,337.17	827.92	
		GAS OPERATIONS ANALYST/SPECIALIST, SNEAF/FRN GAS OPERATIONS ANALYST/SPECIALIST, SR/EXP/PRN	126,749.20	12,133.23	-	39,292.94	971.89	
		ELECTRIC OPERATIONS LINEMAN/TROUBLEMAN	133,805.37		_	77,683.32	111.10	
		ELECTRIC OPERATIONS SR. MGR/MANAGER/SUPERVISOR	125,100.67	3,045.90	-	69,856.92	8,510.99	
		GENERATION ANALYST/SPECIALIST, SR/EXP/PRN	51,706.88	5,015.70	-	16,195.02	5,510.77	
		ELECTRIC OPERATIONS ESTIMATOR/SR/EXP/PRN	126,468.77	-	-	17,031.18		
		ELECTRIC OPERATIONS LINEMAN/TROUBLEMAN	127,811.98	-	_	43,711.68	409.48	
			127,011.70			15,711.00	.07.40	

Æ.	INITIALS	OCCUPATION	BASE COMPENSATION PAYMENTS (1)	INCENTIVE PAYMENTS (2)	LONG TERM INCENTIVE PROGRAM PAYMENTS (3)	OTHER PAYMENTS (4)	EXPENSE REIMBURSEMENTS (5)	NOTES
		GENERATION TECHNICIAN/OPERATOR	14,227.80	-	-	18,791.11	-	
		ELECTRIC OPERATIONS ANALYST/SPECIALIST, SR/EXP/PRN	157,071.20	20,350.97	-	3,700.00	833.20	20
		T ASSISTANT/ANALYST/SPECIALIST/SR/EXP/PRN	150,101.34	12,970.78	-	1,525.00	-	
		GAS OPERATIONS OPERATOR/DISPATCHER	35,493.81		-	11,696.44		
		ELECTRIC OPERATIONS ANALYST/SPECIALIST, SR/EXP/PRN	149,246.14		-	59,863.49	2,822.80	16
		ELECTRIC OPERATIONS LINEMAN/TROUBLEMAN	131,424.52	- 11 702 01	-	87,743.72	21411	10
		ELECTRIC OPERATIONS ANALYST/SPECIALIST, SR/EXP/PRN GAS OPERATIONS ANALYST/SPECIALIST, SR/EXP/PRN	136,401.66 172.782.50	11,783.81 14,934.75	-	2,500.00 1,833.48	2,141.12 2.850.28	
		GAS OPERATIONS ANALYST/SPECIALIST, SR/EXP/PRN GAS OPERATIONS ANALYST/SPECIALIST, SR/EXP/PRN	123,439.38	14,934.73		4,440.19	1,236.72	
		ELECTRIC OPERATIONS OPERATOR/DISPATCHER/OPERATOR/SR/EXP/PRN	93,119.60	10,400.92	-	111,223.20	568.98	
		ELECTRIC OPERATIONS OF ERATOR/DISPATCHER/OF ERATOR/SR/EAF/FRIV	123,240.15	10,400.92	-	10,322.31	308.90	0
		IT ASSISTANT/ANALYST/SPECIALIST/SR/EXP/PRN	138,181.97	11,937.62		7,440.26	10,111.80	36
		ELECTRIC OPERATIONS ANALYST/SPECIALIST, SR/EXP/PRN	157,208.36	20,377.39		2,787.21	230.83	
		STRATEGY & POLICY ASST/TRADER/POLICY ANALYST/SPECIALIST, SR/EXP/PRN	130,722.86	16,638.18	_	5,355.91	1,455.43	
		GAS OPERATIONS ENGINEER/ASSOC/SR/EXP/PRN	111,735.51	-	_	49,434.49	51.57	
		CUSTOMER CARE AND CRE SR. PROGRAM/PROJECT MGR/MGR/SUPERVISOR	147,555.41	15,292.22	-	3,000.00	3,632.7	
		ELECTRIC OPERATIONS ANALYST/SPECIALIST, SR/EXP/PRN	117,368.67	13,316.43	-	33,768.49	-	
		T ASSISTANT/ANALYST/SPECIALIST/SR/EXP/PRN	138,697.33	11,949.44	_	5,920.14	119.95)5
		T ASSISTANT/ANALYST/SPECIALIST/SR/EXP/PRN	132,693.00	11,469.55	-	1,824.00	5,387.59	
		ELECTRIC OPERATIONS ANALYST/SPECIALIST, SR/EXP/PRN	135,606.46	11,636.32	-	1,394.63	698.10	
		GENERATION OPERATOR/PLANNER/SR	124,810.70		-	35,525.90	-	
		GENERATION ANALYST/SPECIALIST, SR/EXP/PRN	122,590.00	10,258.99	-		1,977.1	.1
		GENERATION ANALYST/SPECIALIST, SR/EXP/PRN	26,627.44		-	19,593.18	-	
		CUSTOMER CARE AND CRE ANALYST/SPECIALIST, SR/EXP/PRN	47,188.15	4,499.72	-	3,261.61	-	
		ELECTRIC OPERATIONS CREW FOREMAN/LEADER	130,378.50		-	42,986.57	-	
		ELECTRIC OPERATIONS ANALYST/SPECIALIST, SR/EXP/PRN	116,389.00	-	-	16,377.04	331.49	.9
		ELECTRIC OPERATIONS CREW FOREMAN/LEADER	132,775.82		-	218,938.91	-	
		CUSTOMER CARE AND CRE ANALYST/SPECIALIST, SR/EXP/PRN	100,925.48	10,153.69	-	6,198.21	1,145.18	8
		ELECTRIC OPERATIONS ANALYST/SPECIALIST, SR/EXP/PRN	117,298.50	9,905.23	-			
		ELECTRIC OPERATIONS ENGINEER/SR/EXP/PRN	107,091.23	10,991.08	-	1,296.12	238.54	
		GENERATION ANALYST/SPECIALIST, SR/EXP/PRN	153,904.00	13,286.35	-	27,113.79	233.82	,2
		STRATEGY & POLICY ASST/TRADER/POLICY ANALYST/SPECIALIST, SR/EXP/PRN ELECTRIC OPERATIONS ANALYST/SPECIALIST, SR/EXP/PRN	139,501.26 23,569.14	11,854.16	-	1,250.00	-	
		ELECTRIC OPERATIONS ANALTS I/SPECIALIST, SR/EAP/PRN ELECTRIC OPERATIONS ESTIMATOR/SR/EXP/PRN	121,311.28	•		70,336.45	-	
		IT ASSISTANT/ANALYST/SPECIALIST/SR/EXP/PRN	144,653.86	12,483.71		/0,330.43		
		ELECTRIC OPERATIONS SR. MGR/MANAGER/SUPERVISOR	198,888.36	26,129.61	5,208.47	16,960.30	2,500.10	16
		T ASSISTANT/ANALYST/SPECIALIST/SR/EXP/PRN	137,066.20	11,775.73	3,200.47	10,700.50	630.00	
		CUSTOMER CARE AND CRE SR. PROGRAM/PROJECT MGR/MGR/SUPERVISOR	132,970.23	13,297.25	_	9,823.34	3,272.70	
		ELECTRIC OPERATIONS LINEMAN/TROUBLEMAN	122,630.22	13,27,123	_	64,762.09	5,272.7	
		GENERATION ANALYST/SPECIALIST, SR/EXP/PRN	173,796.00	15,170.98	_	10,262.17	_	
		POWER GENERATION ANALYST/SPECIALIST, SR/EXP/PRN	142.404.00	12,322,41	_	2,738,40	748.42	12
		ELECTRIC OPERATIONS ANALYST/SPECIALIST, SR/EXP/PRN	173,796.00	15,142.32	-	10,843.78	2,891.2	
		ELECTRIC OPERATIONS SR. MGR/MANAGER/SUPERVISOR	150,872.75	3,553.55	-	54,459.08	-	
		CUSTOMER CARE AND CRE ANALYST/SPECIALIST, SR/EXP/PRN	114,467.27	9,771.23	-	2,725.28	3,392.72	/2
		ELECTRIC OPERATIONS ANALYST/SPECIALIST, SR/EXP/PRN	187,812.00	16,251.62	-	400.00	4,044.53	i3
		GAS OPERATIONS DIRECTOR/SR. DIRECTOR/CHIEF	230,961.04	80,365.29	23,459.47	1,600.00	1,686.98	18
		POWER GENERATION DIRECTOR/SR. DIRECTOR/CHIEF	228,281.86	80,018.44	26,164.51	3,900.00	26,834.48	i8
		GAS/ELECTRIC OPERATIONS SPECIALIST/SR/EXP/PRN	96,364.07		-	122,573.52	220.3	÷1
		T ASSISTANT/ANALYST/SPECIALIST/SR/EXP/PRN	128,446.72	11,237.75	-	6,748.95	-	
		ELECTRIC OPERATIONS LINEMAN/TROUBLEMAN	32,896.44	-	-	38,727.15	-	
		SAFETY, HEALTH, ECAP & DOT ASSISTANT/ANALYST/SPECIALIST, SR/EXP/PRN	76,455.49	9,725.33	-	35,392.66	-	
		ELECTRIC OPERATIONS ENGINEER/SR/EXP/PRN	150,804.00	13,049.27	-	2,766.83	-	
		SHARED SERVICES PLANNER/SR/EXP/PRN	146,172.00	12,648.46	-	1,572.97	679.75	
		GENERATION SR. MGR/MANAGER/SUPERVISOR	168,125.36	19,344.93	-	67,994.66	252.1	
		SHARED SERVICES LAND AGENT/CONSULTANT/SENIOR/EXPERT/PRINCIPAL	124,421.58	-	-	14,452.20	194.50	·U
		ELECTRIC OPERATIONS LINEMAN/TROUBLEMAN	132,680.60			54,936.07		
		SAFETY, HEALTH, ECAP & DOT SR. MGR/MANAGER/SUPERVISOR	185,515.96	23,885.38	4,871.52	17,319.00	11,878.6	
		ELECTRIC OPERATIONS SR. MGR/MANAGER/SUPERVISOR	195,410.84	25,321.15	-	6,540.88	2,696.20	
		HUMAN RESOURCES SR. MGR/MANAGER/SUPERVISOR	174,301.57	22,593.76	-	1,200.00	168.8	
		GAS OPERATIONS ANALYST/SPECIALIST, SR/EXP/PRN	127,630.46	11,028.12	-	721.65	5,137.00	.0
		ELECTRIC OPERATIONS ENGINEER/ASSOC/SR/EXP/PRN	37,825.45	-	-	79,976.68	-	
		ELECTRIC OPERATIONS SR. MGR/MANAGER/SUPERVISOR	148,836.80	15,421.61		78,694.94	8,909.5	.7

ME	INITIALS	OCCUPATION	BASE COMPENSATION PAYMENTS (1)	INCENTIVE PAYMENTS (2)	LONG TERM INCENTIVE PROGRAM PAYMENTS (3)	OTHER PAYMENTS (4)	EXPENSE REIMBURSEMENTS (5)	NOTES
		ELECTRIC OPERATIONS CREW FOREMAN/LEADER	128,522.67		-	194,273.97	-	
		GAS OPERATIONS ANALYST/SPECIALIST, SR/EXP/PRN	137,909.34	11,914.07	-	-	4,261.0	14
		HUMAN RESOURCES ANALYST/SPECIALIST, SR/EXP/PRN	114,058.22	12,400.49	-	5,555.97	537.0	1
		ELECTRIC OPERATIONS ENGINEER/ASSOC/SR/EXP/PRN	64,985.61	-	-	30,040.35	-	
		ELECTRIC OPERATIONS LINEMAN/TROUBLEMAN	115,801.22		-	120,566.11	-	
		ELECTRIC OPERATIONS OPERATOR/DISPATCHER/OPERATOR/SR/EXP/PRN	129,581.24		-	38,000.15	708.2	
		IT ASSISTANT/ANALYST/SPECIALIST/SR/EXP/PRN	45,781.73	1,272.79	1,123.74		2,010.1	
		GAS/ELECTRIC OPERATIONS SPECIALIST/SR/EXP/PRN	125,986.60		-	119,711.48	3,523.0	
		CUSTOMER CARE AND CRE ANALYST/SPECIALIST, SR/EXP/PRN	126,565.72	10,411.95	-	200.00	270.0	
		GAS OPERATIONS ANALYST/SPECIALIST, SR/EXP/PRN	131,318.64	11,335.78	-	1,400.00	19,022.6	18
		ELECTRIC OPERATIONS ENGINEER/ASSOC/SR/EXP/PRN	119,765.05	23.073.55	-	52,969.27	1 204 7	10
		GAS OPERATIONS SR. MGR/MANAGER/SUPER VISOR GENERATION TECHNICIAN/SR/EXP/PRN	179,139.11	23,073.55	-	2,000.00 84,500.45	1,284.7	2
		GENERATION TECHNICIAN/SR/EXP/PKN ELECTRIC OPERATIONS CREW FOREMAN/LEADER	127,952.70 130,586.64		-	84,500.45 80,252.79	-	
		ELECTRIC OPERATIONS CREW FOREMAN/LEADER ELECTRIC OPERATIONS ANALYST/SPECIALIST, SR/EXP/PRN	124,191.96	15,543.55	-	45,499.82	5,751.3	
		GAS OPERATIONS SR. MGR/MANAGER/SUPERVISOR	131,549.70	13,644.87	-	13,627.64	17,630.1	
		ELECTRIC OPERATIONS SR. MGR/MANAGER/SUPERVISOR	155,153.66	19,165.68	-	6,867.10	5,203.5	
		ELECTRIC OPERATIONS SR. MGR/MANAGER/SUPERVISOR ELECTRIC OPERATIONS SR. MGR/MANAGER/SUPERVISOR	172,600.96	22,366.63	-	15,419.55	1,016.9	
		SAFETY, HEALTH, ECAP & DOT DIRECTOR/SR. DIRECTOR/CHIEF	201,670.70	22,366.63 77,464.09	-	36,771.13	938.9	
		CUSTOMER CARE AND CRE ANALYST/SPECIALIST, SR/EXP/PRN	144,390.85	16,514.11	-	2,290.00	1,243.0	
		ELECTRIC OPERATIONS ANALYST/SPECIALIST, SR/EXP/PRN	135,112.00	11,589.99	-	9,865.40	1,243.0	10
		ELECTRIC OPERATIONS SIX MGR/MANAGER/SUPERVISOR	147,726.24	18,325.70	-	67,910.75	4,911.6	:0
		ELECTRIC OPERATIONS SR. MONMANAGENSOFER VISOR ELECTRIC OPERATIONS ENGINEER/ASSOC/SR/EXP/PRN	130,393.76	16,323.70	-	16,274.26	4,911.0	19
		ELECTRIC OPERATIONS COORDINATOR/SR/EXP/PRN	98,689.36			37,445.41		
		GAS OPERATIONS SR. MGR/MANAGER/SUPERVISOR	141,622.80	14,670.33		21,016.76	7,803.1	6
		ELECTRIC OPERATIONS LINEMAN/TROUBLEMAN	130,976.66	14,070.33		9,419.80	7,003.1	0
		IT ASSISTANT/ANALYST/SPECIALIST/SR/EXP/PRN	129,065.26	16,716.25		4,000.00		
		ELECTRIC OPERATIONS LINEMAN/TROUBLEMAN	120,777.82	10,710.25		187,574.04		
		CUSTOMER CARE AND CRE SR. PROGRAM/PROJECT MGR/MGR/SUPERVISOR	187,686.00	24,685.87	3,453.57	1,876.86	1,879.3	4
		ELECTRIC OPERATIONS LINEMAN/TROUBLEMAN	118,841.56	21,003.07	-	175,099.16	666.4	
		STRATEGY & POLICY ASST/TRADER/POLICY ANALYST/SPECIALIST, SR/EXP/PRN	148,788.57	12,855.05	_	3,750.00	1,121.4	
		ELECTRIC OPERATIONS LEAD TECHNICIAN/OPERATOR	131,333.10	-	_	33,226.05	-	
		ELECTRIC OPERATIONS SR. MGR/MANAGER/SUPERVISOR	136,655.31	15,335.04	_	146,638.48	_	
		CUSTOMER CARE AND CRE ANALYST/SPECIALIST, SR/EXP/PRN	139,535.46	12,330.18	-	2,333.22	_	
		IT ASSISTANT/ANALYST/SPECIALIST/SR/EXP/PRN	129,192.80	11,233.75	_	7,723.06	10,457.0	12
		ELECTRIC OPERATIONS OPERATOR/DISPATCHER/OPERATOR/SR/EXP/PRN	134,977.70		_	85,275.73	106.1	4
		ELECTRIC OPERATIONS LINEMAN/TROUBLEMAN	119,339.12		-	101,646.26	-	
		IT ASSISTANT/ANALYST/SPECIALIST/SR/EXP/PRN	148,020.86	12,791.00	-	-	2,207.4	8
		GAS OPERATIONS CREW FOREMAN/LEADER	129,208.84		-	38,149.20	38.7	8
		SAFETY, HEALTH, ECAP & DOT DIRECTOR/SR. DIRECTOR/CHIEF	233,357.80	81,383.19	22,542.01	5,963.64	7,214.4	4
		POWER GENERATION ANALYST/SPECIALIST, SR/EXP/PRN	167,184.00	14,466.64	-	4,938.96	-	
		ELECTRIC OPERATIONS SR. MGR/MANAGER/SUPERVISOR	171,444.03	22,163.64	-	12,132.12	11,119.8	14
		CUSTOMER CARE AND CRE ANALYST/SPECIALIST, SR/EXP/PRN	136,014.24	11,665.89	-	2,415.00	495.0	10
		ELECTRIC OPERATIONS SR. MGR/MANAGER/SUPERVISOR	151,422.30	19,622.20	-	845.75	7,323.0	18
		STRATEGY & POLICY ASST/TRADER/POLICY ANALYST/SPECIALIST, SR/EXP/PRN	127,477.54	11,007.07	-	25.00	-	
		GAS OPERATIONS SR. MGR/MANAGER/SUPERVISOR	144,108.16	14,938.72	-	1,000.00	3,887.3	13
		GAS OPERATIONS SR. MGR/MANAGER/SUPERVISOR	125,000.04	12,979.69	-	11,288.23	-	
		IT ASSISTANT/ANALYST/SPECIALIST/SR/EXP/PRN	145,925.96	12,612.67	-	4,324.90	6,039.1	
		ELECTRIC OPERATIONS SR. MGR/MANAGER/SUPERVISOR	135,448.60	12,228.58	-	32,210.11	426.2	
		ELECTRIC OPERATIONS OPERATOR/DISPATCHER/OPERATOR/SR/EXP/PRN	120,176.09	-	-	125,986.12	334.2	18
		CUSTOMER CARE AND CRE ANALYST/SPECIALIST, SR/EXP/PRN	134,970.70	11,660.20	•	1,000.00	-	
		ELECTRIC OPERATIONS SR. MGR/MANAGER/SUPERVISOR	173,501.62	17,846.49	•	6,410.46	4,953.7	
		ELECTRIC OPERATIONS SR. MGR/MANAGER/SUPERVISOR	50,266.50	11,912.65	1,498.32	9,898.38	540.8	
		ELECTRIC OPERATIONS ANALYST/SPECIALIST, SR/EXP/PRN	153,858.46	19,937.89	-	297.32	6,662.3	
		GAS OPERATIONS/FINANCE AND RISK ENGINEER/SR/EXP/PRN	110,505.40	-	-	5,047.18	83.1	
		GAS OPERATIONS LEADER/FOREMAN	109,004.50	-	-	40,320.45	46.3	1
		ELECTRIC OPERATIONS LINEMAN/TROUBLEMAN	115,225.27	-	-	146,449.44		
		ELECTRIC OPERATIONS SR. MGR/MANAGER/SUPERVISOR	141,704.70	14,694.23	-	69,280.21	13,099.8	12
		ELECTRIC OPERATIONS CREW FOREMAN/LEADER	128,451.34	10.000.00	-	94,219.77	-	10
		IT ASSISTANT/ANALYST/SPECIALIST/SR/EXP/PRN	131,221.82	13,339.69	-	250 541	710.8	ið
		ELECTRIC OPERATIONS OPERATOR/DISPATCHER/OPERATOR/SR/EXP/PRN	105,128.06	-	-	250,644.44	-	
		GAS OPERATIONS LEADER/CREW/FOREMAN	130,997.75			63,243.91	17,051.1	0

ИE	INITIALS	OCCUPATION	BASE COMPENSATION PAYMENTS (1)	INCENTIVE PAYMENTS (2)	LONG TERM INCENTIVE PROGRAM PAYMENTS (3)	OTHER PAYMENTS (4)	EXPENSE REIMBURSEMENTS (5)	NOTES
		ELECTRIC OPERATIONS ANALYST/SPECIALIST, SR/EXP/PRN	86,465.06	10,667.85		19,325.09	3,120.93	
		STRATEGY & POLICY SR. MGR/MANAGER/SUPERVISOR	140,532.82	17,926.39	-	2,025.00	5,174.48	
		ELECTRIC OPERATIONS SR. MGR/MANAGER/SUPERVISOR	167,301.80	17,343.95	-	1,333.99	278.16	
		ELECTRIC OPERATIONS LINEMAN/TROUBLEMAN	129,553.52		-	222,785.47	-	
		FINANCE AND RISK ASSISTANT/ANALYST/SPECIALIST, SR/EXP/PRN	130,724.86	11,294.58	-	2,710.76	412.70	
		IT SR. MGR/MANAGER/SUPERVISOR	143,541.64	18,553.62	-	7,000.00	3,695.55	
		GENERATION PROGRAM/PROJECT MGR/SR/EXP/PRN	123,213.04	-	-	73,135.62	1,309.06	
		ELECTRIC OPERATIONS LEAD TECHNICIAN/OPERATOR	131,612.42	-	-	76,454.74	-	
		CUSTOMER CARE AND CRE SR. PROGRAM/PROJECT MGR/MGR/SUPERVISOR	1,132.56	-	-	10,369.32	167.60	
		IT ASSISTANT/ANALYST/SPECIALIST/SR/EXP/PRN	141,247.54	18,308.54	-	4,000.00	-	
		ELECTRIC OPERATIONS ANALYST/SPECIALIST, SR/EXP/PRN	137,008.11			59,686.78	54.10	
		ELECTRIC OPERATIONS ESTIMATOR/SR/EXP/PRN	118,186.08	-	-	47,718.88	35.38	
		ELECTRIC OPERATIONS LINEMAN/TROUBLEMAN	113,557.75	-	_	158,241.86	857.60	
		ELECTRIC OPERATIONS LEAD TECHNICIAN/OPERATOR	131,111.48	-	_	52,359.94	_	
		IT ASSISTANT/ANALYST/SPECIALIST/SR/EXP/PRN	126,374.84	10,921.96	-	525.00	-	
		ELECTRIC OPERATIONS ANALYST/SPECIALIST, SR/EXP/PRN	140,366.84	12,142.67	-	15,235.86	342.78	
		GAS OPERATIONS ENGINEER/ASSOC/SR/EXP/PRN	133,603.98	_	_	99,779.58	_	
		ELECTRIC OPERATIONS ANALYST/SPECIALIST, SR/EXP/PRN	168,792.00	14,605.78	_	1,530.35	2,299.13	
		GAS OPERATIONS SR. MGR/MANAGER/SUPERVISOR	171,785.00	22,260.90	716.40	2,250.00	25,685.01	
		GAS OPERATIONS SR. MGR/MANAGER/SUPERVISOR	151,061.52	18,454.61	710.40	6,040.18	5,997.74	
		GAS OPERATIONS/FINANCE AND RISK ENGINEER/SR/EXP/PRN	128,846.57	11,051.10	-	63.58	1,066.68	
					8,387.55			
		HUMAN RESOURCES SR. MGR/MANAGER/SUPER VISOR CUSTOMER CARE AND CRE ANALYST/SPECIALIST, SR/EXP/PRN	185,483.36	24,023.39 10,525.23	8,387.33	5,600.00 250.00	2,362.92	
		· ·	126,546.44	10,525.23	-		230.48	
		GAS OPERATIONS ESTIMATOR/SR/EXP/PRN	115,444.12	-	-	4,762.30	-	
		GAS OPERATIONS SR. MGR/MANAGER/SUPER VISOR	153,508.59	13,947.14	-	1,750.00	3,904.30	
		GAS OPERATIONS LEADER/FOREMAN	126,680.00	-	-	41,767.97	-	
		GAS OPERATIONS ENGINEER/ASSOC/SR/EXP/PRN	126,743.02		-	44,946.08	2,922.81	
		ELECTRIC OPERATIONS COORDINATOR/SR/EXP/PRN	133,121.28	-	-	30,183.80	-	
		IT SR. MGR/MANAGER/SUPERVISOR	93,287.19	16,914.16	-	42,068.80	23,047.60	
		GENERATION INSTRUCTOR/SR/EXP/PRN	151,484.00	13,086.78	-	20,880.00	1,023.24	
		ELECTRIC OPERATIONS LINEMAN/TROUBLEMAN	113,740.83	-	-	86,374.59	264.58	
		CUSTOMER CARE AND CRE ANALYST/SPECIALIST, SR/EXP/PRN	129,477.26	11,144.91	-	889.36	-	
		GAS OPERATIONS ANALYST/SPECIALIST, SR/EXP/PRN	138,876.05	16,807.63	-	2,000.00	933.14	
		GAS OPERATIONS ENGINEER/ASSOC/SR/EXP/PRN	123,405.98	-	-	35,043.65	368.15	
		ELECTRIC OPERATIONS ESTIMATOR/SR/EXP/PRN	127,400.60	-	-	99,868.13	-	
		ELECTRIC OPERATIONS CREW FOREMAN/LEADER	14,820.64	-	_	9,578.10	_	
		ELECTRIC OPERATIONS ANALYST/SPECIALIST, SR/EXP/PRN	179,812.46	15,531.64	_	950.00	801.76	
		GAS OPERATIONS/FINANCE AND RISK ENGINEER/SR/EXP/PRN	122,909.89	9,692.33	-	13,859.77	139.20	
		ELECTRIC OPERATIONS ANALYST/SPECIALIST, SR/EXP/PRN	118,830.78	12,532.72	-	29,352.87	3,189.05	
		GENERATION ANALYST/SPECIALIST, SR/EXP/PRN	158,798.00	13.704.37	_	16,430.27	5,973.68	
		IT ASSISTANT/ANALYST/SPECIALIST/SR/EXP/PRN	151,254.16	13,066.93	_	3,500.00	5,575.00	
		CUSTOMER CARE AND CRE SR. PROGRAM/PROJECT MGR/MGR/SUPERVISOR	160,476.00	21,107.01	6,548.94	1,904.76	1,185.06	
		ELECTRIC OPERATIONS ANALYST/SPECIALIST, SR/EXP/PRN	173,796.00	15,038.80	0,348.74	2,001.30	4,670.51	
		ELECTRIC OPERATIONS ANALYST/SPECIALIST, SK/EAF/FRN ELECTRIC OPERATIONS ESTIMATOR/SR/EXP/PRN	117,277.56	13,038.80	-	167,332.52	4,070.31	
		ELECTRIC OPERATIONS ESTIMATOR/SR/EAP/PRN ELECTRIC OPERATIONS COORDINATOR/SR/EXP/PRN	117,277.30	•	-	107,332.32	-	
			42 475 99	14,772.72	-	20.154.72	- 964.76	
		ELECTRIC OPERATIONS/HUMAN RESOURCES INSTRUCTOR/SR/EXP/PRN	43,475.88		-	29,154.73	6,864.76	
		ELECTRIC OPERATIONS ANALYST/SPECIALIST, SR/EXP/PRN	168,792.00	14,605.78	-	19,480.04	10,724.66	
		SAFETY, HEALTH, ECAP & DOT ASSISTANT/ANALYST/SPECIALIST, SR/EXP/PRN	148,863.66	19,098.30	-	-	2,158.81	
		ELECTRIC OPERATIONS LINEMAN/TROUBLEMAN	116,107.07	-	-	162,661.37	-	
		ELECTRIC OPERATIONS LINEMAN/TROUBLEMAN	82,605.80	-	-	121,803.34	92.34	
		ELECTRIC OPERATIONS CREW FOREMAN/LEADER	134,068.35	-	-	44,000.97	-	
		SHARED SERVICES PLANNER/SURVEYOR/SENIOR/PRINCIPAL	158,046.08	13,653.69	-	4,164.87	2,982.28	
		IT ASSISTANT/ANALYST/SPECIALIST/SR/EXP/PRN	153,480.00	13,280.82	-	17,802.60	-	
		ELECTRIC OPERATIONS ENGINEER/ASSOC/SR/EXP/PRN	126,422.42	-	-	26,833.69	89.32	
		GAS OPERATIONS SR. MGR/MANAGER/SUPERVISOR	143,461.96	14,558.02	-	18,984.86	6,145.26	
		ELECTRIC OPERATIONS LINEMAN/TROUBLEMAN	17,015.40		-	25,174.73	-	
		GENERATION SR. MGR/MANAGER/SUPERVISOR	131,347.66	13,609.48	-	14,233.26	2,584.80	
		POWER GENERATION OPERATOR/DISPATCHER	130,289.07	-	_	70,302.35	-	
		ELECTRIC OPERATIONS SR. MGR/MANAGER/SUPERVISOR	27,659.84		_	12,515.86	_	
		STRATEGY & POLICY DIRECTOR/SR. DIRECTOR/CHIEF	214,065.84	77,843.44	25,233.79	6,000.00	985.53	
		ELECTRIC OPERATIONS ESTIMATOR/SR/EXP/PRN		11,043.44	23,233.19	73,344.20	983.33	
			119,060.08	12.504.55	-		17.701.44	
		GAS OPERATIONS SR. MGR/MANAGER/SUPERVISOR	139,092.98	12,594.56	-	7,789.00	17,791.44	
		ELECTRIC OPERATIONS ANALYST/SPECIALIST, SR/EXP/PRN	149,036.00	12,861.90	-	126.80	692.04	

AME	INITIALS	OCCUPATION	BASE COMPENSATION PAYMENTS (1)	INCENTIVE PAYMENTS (2)	LONG TERM INCENTIVE PROGRAM PAYMENTS (3)	OTHER PAYMENTS (4)	EXPENSE REIMBURSEMENTS (5)	NOTES
		CUSTOMER CARE ENGINEER/ASSOC/SR/EXP/PRN	128,250.00	11,068.05	-	700.40	4,588.79)
		GAS OPERATIONS ANALYST/SPECIALIST, SR/EXP/PRN	143,178.00	12,765.99	-	19,029.25	7,629.02	2
		SUPPLY CHAIN/MATERIALS SR. MGR/MANAGER/SUPERVISOR	185,763.00	24,010.99	6,907.14	12,132.96	4,969.17	
		SUPPLY CHAIN/MATERIALS ANALYST/SPECIALIST, SR/EXP/PRN	127,951.90	11,042.30	-	43.45	36,729.07	
		ELECTRIC OPERATIONS ANALYST/SPECIALIST, SR/EXP/PRN	177,216.00	15,334.72	-	35,438.72	570.37	
		ELECTRIC OPERATIONS SR. MGR/MANAGER/SUPERVISOR	151,049.20	15,659.06	-	-	18.43	
		ELECTRIC OPERATIONS SR. MGR/MANAGER/SUPERVISOR	192,865.34	19,975.31	-	-	757.05	5
		ELECTRIC OPERATIONS ENGINEER/ASSOC/SR/EXP/PRN	118,779.93		-	24,817.53		
		ELECTRIC OPERATIONS ANALYST/SPECIALIST, SR/EXP/PRN	133,156.92		-	33,182.95	1,941.12	
		GAS OPERATIONS/FINANCE AND RISK ENGINEER/SR/EXP/PRN	126,322.00	10,901.68	-	13,222.63	118.41	
		ELECTRIC OPERATIONS PROGRAM/PROJECT MGR/SR/EXP/PRN	138,774.10	12,575.09	-	7,079.92	495.32	
		ELECTRIC OPERATIONS SR. MGR/MANAGER/SUPERVISOR	160,225.00	16,608.13	-	1,464.58	6,127.21	
		GAS OPERATIONS ANALYST/SPECIALIST, SR/EXP/PRN	163,430.88 113,357.67	16,520.99	-	5,119.57	6,370.90	,
		ELECTRIC OPERATIONS ESTIMATOR/SR/EXP/PRN		12 (00 70	-	28,946.29	-	
		POWER GENERATION ANALYST/SPECIALIST, SR/EXP/PRN GENERATION ENGINEER/SR/EXP/PRN	36,189.50 142,232.00	12,688.78 12,301.51	-	94,569.83	-	
					-		751.6	
		ELECTRIC OPERATIONS/HUMAN RESOURCES INSTRUCTOR/SR/EXP/PRN T TECHNICIAN/SR/EXP/PRN	132,482.72	14,364.83	-	38,177.13	751.68	s
			123,459.66	- 25 151 00	0.000.04	70,042.05	22420	
		IT SR. MGR/MANAGER/SUPERVISOR	186,272.46	25,151.98	9,086.04	9,205.04	3,243.00	
		FINANCE AND RISK ASSISTANT/ANALYST/SPECIALIST, SR/EXP/PRN GENER ATION ANALYST/SPECIALIST SR /EYD/DRN	131,920.80	11,398.78	-	5,297.88	632.22	4
		GENERATION ANALYST/SPECIALIST, SR/EXP/PRN	138,072.00	11,947.54	-	21,775.95	20.070.5	
		ELECTRIC OPERATIONS ANALYST/SPECIALIST, SR/EXP/PRN	161,523.30	20,914.70	-	8,838.09	39,878.64	
		GAS OPERATIONS SR. MGR/MANAGER/SUPER VISOR ELECTRIC OPERATIONS LINEMAN/TROUBLEMAN	135,300.00	14,026.37	-	1,000.00 80,944.94	8,235.44	+
			108,854.95	11,434.34	-		-	
		IT ASSISTANT/ANALYST/SPECIALIST/SR/EXP/PRN	132,356.34	11,434.34	-	10,194.61	960.98	•
		ELECTRIC OPERATIONS LINEMAN/TROUBLEMAN	132,225.96		-	101,471.12	-	
		ELECTRIC OPERATIONS SR. MGR/MANAGER/SUPERVISOR	77,143.02 14,188.15	16,142.28	-	16,272.96 12,977.54	-	
		FINANCE AND RISK ASSISTANT/ANALYST/SPECIALIST, SR/EXP/PRN ELECTRIC OPERATIONS ANALYST/SPECIALIST, SR/EXP/PRN	168,756.00	14,602.68	-	20,989.11	14,476.93	,
		ELECTRIC OPERATIONS ANALYST/SPECIALIST, SR/EXP/PRN ELECTRIC OPERATIONS ANALYST/SPECIALIST, SR/EXP/PRN	172,445.54	22,340.61	716.40			
		POWER GENERATIONS ANALTST/SPECIALIST, SK/EAF/PRN POWER GENERATION ENGINEER/ASSOC/SR/EXP/PRN	21,890.07	22,340.01	/16.40	11,500.00 4,325.45	1,723.05	,
		GAS OPERATIONS/FINANCE AND RISK ENGINEER/SR/EXP/PRN	150,804.00	13,049.27	-	3,516.25	2,560.87	7
		SHARED SERVICES ANALYST/SPECIALIST, SR/EXP/PRN	175,964.64	22,796.50	3,599.91	3,893.07	12,187.01	
		GENERATION ANALYST/SPECIALIST, SN/EXP/PRN	28,966.00	22,790.30	3,377.71	37,191.45	12,167.01	•
		ELECTRIC OPERATIONS SR. MGR/MANAGER/SUPERVISOR	173,355.96	23,401.11	-	9,725.68	2,069.97	7
		CUSTOMER CARE AND CRE SR. PROGRAM/PROJECT MGR/MGR/SUPERVISOR	174,314.87	24,653.18	5,874.48	37,371.23	839.37	
		GAS OPERATIONS ANALYST/SPECIALIST, SR/EXP/PRN	126,280.04	10,909.40	3,874.46	9,364.04	4,301.66	
		ELECTRIC OPERATIONS ANALYST/SPECIALIST, SR/EXP/PRN	130,742.79	13,122.14		3,458.24	1,611.24	
		GAS OPERATIONS ANALYST/SPECIALIST, SR/EXP/PRN	131,134.60	13,387.72		17,157.43	1,602.01	
		IT AND SUPPLY CHAIN CHIEF/SR. MGR/MANAGER/SUPERVISOR	64,613.38	41,150.80	18,245.42	163,357.18	6,307.37	
		ELECTRIC OPERATIONS CREW FOREMAN/LEADER	46.070.44	11,150.00	10,210.12	19,198.04	0,507.51	•
		CUSTOMER CARE AND CRE SR. PROGRAM/PROJECT MGR/MGR/SUPERVISOR	129,727.89	16,350.58		5,751.87	4,907.52	,
		ELECTRIC OPERATIONS CREW FOREMAN/LEADER	123,380,95	10,000.00		84.438.68	1,507.52	
		ELECTRIC OPERATIONS ENGINEER/SR/EXP/PRN	143,238.00	12,791.85	-	30,304.53	1,176.13	3
		ELECTRIC OPERATIONS SR. MGR/MANAGER/SUPERVISOR	145,739.96	16,263.67	_	58,180.74	8,195.66	
		ELECTRIC OPERATIONS COORDINATOR/SR/EXP/PRN	127,714.60		-	209,123.46	-	-
		ELECTRIC OPERATIONS JOURNEYMAN/TECHNICIAN/SR/EXP/PRN	133,577.90		_	42,084.05	_	
		SHARED SERVICES SR. MGR/MANAGER/SUPERVISOR	158,171.20	20,338.56	-	5,336.18	4,846.28	3
		ELECTRIC OPERATIONS LINEMAN/TROUBLEMAN	109,084.99		-	197,345.40	3,359.67	
		ELECTRIC OPERATIONS SR. MGR/MANAGER/SUPERVISOR	47,214.00	2,089.07	-	24,372.21	_	
		ELECTRIC OPERATIONS CREW FOREMAN/LEADER	120,927.66	-	-	161,259.42	190.52	2
		ELECTRIC OPERATIONS ANALYST/SPECIALIST, SR/EXP/PRN	175,590.35	23,057.75	_	3,120.07	3,179.96	5
		GAS OPERATIONS ANALYST/SPECIALIST, SR/EXP/PRN	129,213.31	11,280.09	-	400.00	-	
		GAS OPERATIONS/FINANCE AND RISK ENGINEER/SR/EXP/PRN	154,062.00	13,666.40	-	1,675.38	1,361.47	7
		IT ASSISTANT/ANALYST/SPECIALIST/SR/EXP/PRN	147,539.78	12,724.49	-			
		IT ASSISTANT/ANALYST/SPECIALIST/SR/EXP/PRN	143,580.00	12,424.17	-	3,727.63		
		GENERATION LEAD/FOREMAN	130,081.12		_	103,074.00		
		ELECTRIC OPERATIONS ENGINEER/SR/EXP/PRN	50,268.00	4,976.54	-	12,757.10		
		GAS OPERATIONS ENGINEER/ASSOC/SR/EXP/PRN	124,310.20	-	-	98,588.49	8,082.07	7
		GAS OPERATIONS ANALYST/SPECIALIST, SR/EXP/PRN	121,653.66	10,323.76	-	-	-,,,,,,,,,,,,,,,,,,,,,,,,,,,,,,,,,,,,,,	
		SAFETY, HEALTH, ECAP & DOT SR. MGR/MANAGER/SUPERVISOR	131,413.96	13,623.51	-	2,000.00	3,970.30)
		ELECTRIC OPERATIONS ANALYST/SPECIALIST, SR/EXP/PRN	146,332.40	18,937.99	-	2,500.00	675.00	

T NAME	INITIALS	OCCUPATION	BASE COMPENSATION PAYMENTS (1)	INCENTIVE PAYMENTS (2)	LONG TERM INCENTIVE PROGRAM PAYMENTS (3)	OTHER PAYMENTS (4)	EXPENSE REIMBURSEMENTS (5)	NOTES
		T ASSISTANT/ANALYST/SPECIALIST/SR/EXP/PRN	152,302.00	13,157.46	-	-	-	
		CUSTOMER CARE AND CRE ANALYST/SPECIALIST, SR/EXP/PRN	127,113.15	10,911.62	-	1,223.64	-	
		T ASSISTANT/ANALYST/SPECIALIST/SR/EXP/PRN	124,714.84	10,767.13	-	-	42.70	ı
		FINANCE AND RISK ASSISTANT/ANALYST/SPECIALIST, SR/EXP/PRN	166,694.46	21,589.89	2,605.68	2,000.00	2,939.31	
		ELECTRIC OPERATIONS SR. MGR/MANAGER/SUPERVISOR	11,916.67	-	-	22,187.34	-	
		ELECTRIC OPERATIONS SR. MGR/MANAGER/SUPERVISOR	75,272.71	5,066.01	-	178,617.52	637.74	
		ELECTRIC OPERATIONS ANALYST/SPECIALIST, SR/EXP/PRN	150,048.20	13,966.27	-	19,083.75	6,175.36	i
		ELECTRIC OPERATIONS LINEMAN/TROUBLEMAN	112,654.89		-	95,143.58	-	
		SAFETY, HEALTH, ECAP & DOT SR. MGR/MANAGER/SUPERVISOR	147,998.62	18,743.89	-	17,010.89	16,306.27	
		GAS OPERATIONS SR. MGR/MANAGER/SUPERVISOR	76,668.74	11,339.85	-	10,181.49	-	
		ELECTRIC OPERATIONS LINEMAN/TROUBLEMAN	126,524.92		-	101,880.15	40.81	
		ELECTRIC OPERATIONS LINEMAN/TROUBLEMAN	121,265.86		-	162,237.91	-	
		T ASSISTANT/ANALYST/SPECIALIST/SR/EXP/PRN	129,716.70	11,215.32	-		-	
		CUSTOMER CARE AND CRE ANALYST/SPECIALIST, SR/EXP/PRN	155,229.10	20,246.54	-	1,464.96	3,383.33	
		STRATEGY & POLICY ASST./TRADER/POLICY ANALYST/SPECIALIST, SR/EXP/PRN	113,340.92	9,468.45	-	992.76	-	
		SAFETY, HEALTH, ECAP & DOT ASSISTANT/ANALYST/SPECIALIST, SR/EXP/PRN	159,864.80	20,710.74	-	8,900.00	176.01	
		ELECTRIC OPERATIONS SR. MGR/MANAGER/SUPERVISOR	137,285.98	13,848.40	-	39,292.24	2,126.46	i
		FINANCE AND RISK ASSISTANT/ANALYST/SPECIALIST, SR/EXP/PRN	146,705.56	19,117.79	-	1,416.20	407.97	
		GAS OPERATIONS ANALYST/SPECIALIST, SR/EXP/PRN	161,445.90	13,920.12	-	19,614.06	11,292.01	
		ELECTRIC OPERATIONS SR. MGR/MANAGER/SUPERVISOR	140,080.01	14,474.26	-	179,496.28	4,839.21	
		ELECTRIC OPERATIONS LEAD TECHNICIAN/OPERATOR	134,341.37	-	-	72,449.63	408.63	
		ELECTRIC OPERATIONS COORDINATOR/SR/EXP/PRN	129,097.12	-	-	31,180.04	-	
		ELECTRIC OPERATIONS SR. MGR/MANAGER/SUPERVISOR	129,846.15	12,819.94	-	19,373.02	3,790.37	
		STRATEGY & POLICY ASST./TRADER/POLICY ANALYST/SPECIALIST, SR/EXP/PRN	164,988.84	21,096.75	7,235.64	81,225.36	1,869.89	
		STRATEGY & POLICY ASST./TRADER/POLICY ANALYST/SPECIALIST, SR/EXP/PRN	89,226.91	8,022.11	5,784.93	6,000.00	1,636.48	
		ELECTRIC OPERATIONS INSPECTOR/OPERATOR	122,259.37	-	-	49,540.93	1,601.46	
		CUSTOMER CARE AND CRE ANALYST/SPECIALIST, SR/EXP/PRN	146,037.98	20,678.48	-	183,681.78	1,885.72	
		T SR. MGR/MANAGER/SUPERVISOR	137,129.59	16,033.01	-	18,838.35	5,609.33	
		SAFETY, HEALTH, ECAP & DOT ASSISTANT/ANALYST/SPECIALIST, SR/EXP/PRN	14,584.86	,	_	3,616.22	-,507.55	
		ELECTRIC OPERATIONS CREW FOREMAN/LEADER	131,186.72		-	94,479.69		
		ELECTRIC OPERATIONS LINEMAN/TROUBLEMAN	128,455.46	-	_	98,891.88		
		GAS OPERATIONS ESTIMATOR/SR/EXP/PRN	72,786.20	-	-	26,001.85		
		ELECTRIC OPERATIONS LINEMAN/TROUBLEMAN	128,428.46		_	72,034.80		
		ELECTRIC OPERATIONS CREW FOREMAN/LEADER	124,024.37			149,715.02	-	
		CUSTOMER CARE AND CRE ANALYST/SPECIALIST, SR/EXP/PRN	160,048.56	20,924.17	749.16	2,356.72	418.61	
		GAS OPERATIONS DIRECTOR/SR. DIRECTOR/CHIEF	189,096.98	63,997.51	5,784.93	9,565.05	26,670.15	
		ELECTRIC OPERATIONS CREW FOREMAN/LEADER	133,276.76	-	3,764.93	9,363.03 144,044.46	20,070.13	
		ELECTRIC OPERATIONS CREW FOREMAN/TEADER ELECTRIC OPERATIONS LINEMAN/TROUBLEMAN	125,068.09	-	-	107,466.44	•	
		ELECTRIC OPERATIONS LINEMAN/TROUBLEMAN ELECTRIC OPERATIONS COORDINATOR/SR/EXP/PRN	14,474.56	•	-	34,744.86		
		ELECTRIC OPERATIONS COORDINATOR/SR/EAP/PRN ELECTRIC OPERATIONS/HUMAN RESOURCES INSTRUCTOR/SR/EXP/PRN	137,227.14	12,491.01	-	15,403.75	1,086.98	
		ELECTRIC OPERATIONS/HUMAN RESOURCES INSTRUCTOR/SR/EXP/PRN ELECTRIC OPERATIONS LINEMAN/TROUBLEMAN			-	15,403.75	1,086.98	
			119,529.48	-	-		747.00	
		ELECTRIC OPERATIONS JOURNEYMAN/TECHNICIAN/SR/EXP/PRN	133,261.24	20.420.22	4 704 77	10,007.83	747.62	
		FINANCE AND RISK SR. MGR/MANAGER/SUPERVISOR	159,305.04	20,638.22	4,781.77	3,800.00	237.72	
		ELECTRIC OPERATIONS COORDINATOR/SR/EXP/PRN	130,389.11	10.005.1	-	115,590.86		
		GAS OPERATIONS ANALYST/SPECIALIST, SR/EXP/PRN	132,287.36	13,387.44	-	16,342.40	13,489.47	
		FINANCE AND RISK ASSISTANT/ANALYST/SPECIALIST, SR/EXP/PRN	113,445.97	10,301.83	-	7,748.39	7,245.69	
		GAS OPERATIONS ANALYST/SPECIALIST, SR/EXP/PRN	158,865.06	13,724.45	-	2,000.00	1,845.11	
		ELECTRIC OPERATIONS LINEMAN/TROUBLEMAN	112,290.70	-	-	78,291.62	-	
		ELECTRIC OPERATIONS ESTIMATOR/SR/EXP/PRN	120,265.20	-	-	46,594.68	•	
		ELECTRIC OPERATIONS OPERATOR/DISPATCHER/OPERATOR/SR/EXP/PRN	87,368.18		-	197,654.84	156.16	
		GENERATION SR. MGR/MANAGER/SUPERVISOR	208,062.62	27,644.72	5,122.26	14,027.01	8,488.03	
		CUSTOMER CARE AND CRE ANALYST/SPECIALIST, SR/EXP/PRN	132,707.11	15,527.49	-	31,506.04	2,959.42	
		CUSTOMER CARE AND CRE SR. PROGRAM/PROJECT MGR/MGR/SUPERVISOR	173,036.00	22,423.03	12,557.69	3,750.00	3,415.86	i
		GENERATION TECHNICIAN/SR/EXP/PRN	119,292.30	-	-	80,711.99	-	
		GAS OPERATIONS SR. MGR/MANAGER/SUPERVISOR	163,075.71	21,454.21	-	3,430.72	25,130.29	
		GAS OPERATIONS SR. MGR/MANAGER/SUPERVISOR	161,019.96	16,679.63	-	5,603.46	364.72	
		GAS OPERATIONS/FINANCE AND RISK ENGINEER/SR/EXP/PRN	138,807.02	11,982.49	-	1,983.52	805.38	
		STRATEGY & POLICY SR. MGR/MANAGER/SUPERVISOR	177,352.86	22,982.42	4,455.00	8,025.00	993.76	
		ELECTRIC OPERATIONS LINEMAN/TROUBLEMAN	125,489.64		-	95,575.01	153.42	
		STRATEGY & POLICY ASST./TRADER/POLICY ANALYST/SPECIALIST, SR/EXP/PRN	148,037.68	12,795.90	-	1,500.00	4,084.97	
		GAS OPERATIONS LEADER/CREW/FOREMAN	135,907.44	-	-	76,206.23	-	
		ELECTRIC OPERATIONS ANALYST/SPECIALIST, SR/EXP/PRN	144,092.67	12,312.13	-	8,638.65	206.02	
		SHARED SERVICES SR. MGR/MANAGER/SUPERVISOR	139,630.36	15,668.41	-	7,452.55	2,057.73	
		ALL RED SERVICES SR. MOR. ALL REDER SERVICES	133,030.30	15,500.11		1,102.00	2,037.73	

Æ.	INITIALS	OCCUPATION	BASE COMPENSATION PAYMENTS (1)	INCENTIVE PAYMENTS (2)	LONG TERM INCENTIVE PROGRAM PAYMENTS (3)	OTHER PAYMENTS (4)	EXPENSE REIMBURSEMENTS (5)	NOTES
		ELECTRIC OPERATIONS OPERATOR/DISPATCHER/OPERATOR/SR/EXP/PRN	22,451.55		-	77,850.99	40.00	0
		IT ASSISTANT/ANALYST/SPECIALIST/SR/EXP/PRN	154,684.36	13,359.74	-	25.00	495.00	0
		ETHICS & COMPLIANCE ASSISTANT/ANALYST/SPECIALIST, SR/EXP/PRN	132,568.83	19,392.52	-	-	405.00	0
		ELECTRIC OPERATIONS OPERATOR/DISPATCHER/OPERATOR/SR/EXP/PRN	100,328.72		-	97,401.19	-	
		GAS OPERATIONS SR. MGR/MANAGER/SUPERVISOR	153,720.00	13,701.73	-	7,953.58	382.19	9
		ELECTRIC OPERATIONS SR. MGR/MANAGER/SUPERVISOR	163,134.52	19,734.75	-	35,862.26	2,502.21	1
		GAS OPERATIONS OPERATOR/DISPATCHER	123,142.13		-	100,907.62	-	
		ELECTRIC OPERATIONS CREW FOREMAN/LEADER	116,044.13	-	-	224,068.60	12,270.24	4
		POWER GENERATION ANALYST/SPECIALIST, SR/EXP/PRN	155,294.00	13,413.62	-	16,195.79	31,188.61	1
		GENERATION CONTROL TECHNICIAN	13,485.48	-	-	15,112.81	-	
		IT ASSISTANT/ANALYST/SPECIALIST/SR/EXP/PRN	176,119.64	22,816.58	1,952.19	-	_	
		ELECTRIC OPERATIONS LINEMAN/TROUBLEMAN	134,672.37	-	_	93,382.83	_	
		IT ASSISTANT/ANALYST/SPECIALIST/SR/EXP/PRN	144,319.13	12,451.29	_	-	540.00	0
		ELECTRIC OPERATIONS OPERATOR/DISPATCHER/OPERATOR/SR/EXP/PRN	135,334.26	· -	_	43,524.06	_	
		GENERAL COUNSEL ATTORNEY	22,250.80	-	_	3,086.86	440.75	5
		CUSTOMER CARE AND CRE ANALYST/SPECIALIST, SR/EXP/PRN	36,794.57	6,957.68	_	9,242.02	233.28	
		GENERATION INSTRUCTOR/TRAINER/TECHNICIAN/SR/EXP/PRN	123,044.18	-	_	78,350.92	_	
		ELECTRIC OPERATIONS ANALYST/SPECIALIST, SR/EXP/PRN	121,750.74	10,210.78		50.00		
		IT SR. MGR/MANAGER/SUPERVISOR	159,604.22	21,984.17	_	50.00	10,157.83	3
		CUSTOMER CARE AND CRE SR. PROGRAM/PROJECT MGR/MGR/SUPERVISOR	167,522.54	21,674.87	3,617.82	18,350.00	6,548.58	
		ELECTRIC OPERATIONS ANALYST/SPECIALIST, SR/EXP/PRN	149,112.84	19,354.37	3,017.82	10,550.00	8,948.72	
		GAS OPERATIONS ANALYST/SPECIALIST, SR/EXP/PRN	145,759.98	12,592.29	-	26,039.00	19,667.01	
		ELECTRIC OPERATIONS CREW FOREMAN/LEADER	124,403.38	12,392.29	-	113,215.77	19,007.01	1
		ELECTRIC OPERATIONS SR. MGR/MANAGER/SUPERVISOR	156,144.00	16,754.06	-	140,894.34	18,710.68	0
		ELECTRIC OPERATIONS SR. MONMANAGENSOFER VISOR ELECTRIC OPERATIONS ESTIMATOR/SR/EXP/PRN	102,842.17	10,734.00	-	54,804.65	16,710.00	
		ELECTRIC OPERATIONS ESTIMATON SINEAT/THIN ELECTRIC OPERATIONS SR. MGR/MANAGER/SUPERVISOR	130,305.77	14,374.83	-		1 926 26	o.
		ELECTRIC OPERATIONS SR. MOR/MANAGER/SUPER VISOR ELECTRIC OPERATIONS LINEMAN/TROUBLEMAN			-	511.15	1,836.38	
			66,297.04		-	89,549.78	- 1 101 4	
		ELECTRIC OPERATIONS LEADER/CREW/FOREMAN	124,707.02	-	-	92,889.72	1,191.46	
		SHARED SERVICES PLANNER/SURVEYOR/SENIOR/PRINCIPAL	145,746.00	12,599.31	-	1,659.76	1,814.90	U
		CUSTOMER CARE AND CRE SR. PROGRAM/PROJECT MGR/MGR/SUPERVISOR	130,258.64	13,607.70	-	3,045.91		
		GAS OPERATIONS ANALYST/SPECIALIST, SR/EXP/PRN	128,566.94	11,349.07	-	-	-	
		ELECTRIC OPERATIONS CREW FOREMAN/LEADER	130,014.09		-	187,421.51	130.39	9
		ELECTRIC OPERATIONS ENGINEER/SR/EXP/PRN	150,804.00	13,052.72	-	9,538.75	-	
		GAS/ELECTRIC OPERATIONS SPECIALIST/SR/EXP/PRN	128,363.56	-	-	107,450.76	-	
		GENERATION SR. MGR/MANAGER/SUPERVISOR	170,495.86	17,672.74	-	8,847.60	4,326.82	2
		ELECTRIC OPERATIONS CREW FOREMAN/LEADER	132,284.47	-	-	114,756.24	5,657.44	
		ELECTRIC OPERATIONS ANALYST/SPECIALIST, SR/EXP/PRN	150,256.04	13,065.27	-	732.96	5,520.55	5
		GAS OPERATIONS SR. MGR/MANAGER/SUPERVISOR	155,058.14	19,892.87	-	1,200.00	452.44	4
		ELECTRIC OPERATIONS LINEMAN/TROUBLEMAN	107,219.46	-	-	110,168.46	-	
		ELECTRIC OPERATIONS ANALYST/SPECIALIST, SR/EXP/PRN	163,450.78	14,112.79	-	1,449.20	557.25	5
		IT CREW FOREMAN/LEADER/CREW/FOREMAN	125,892.00	-	-	18,253.00	54.00	0
		ELECTRIC OPERATIONS ESTIMATOR/SR/EXP/PRN	119,574.05	-	-	11,549.02	-	
		ELECTRIC OPERATIONS LINEMAN/TROUBLEMAN	127,733.30		-	94,270.99		
		ELECTRIC OPERATIONS LINEMAN/TROUBLEMAN	85,989.08	-	-	77,471.13	-	
		GENERATION SR. MGR/MANAGER/SUPERVISOR	193,539.05	25,073.30	4,692.42	29,120.00	283.65	5
		HUMAN RESOURCES ANALYST/SPECIALIST, SR/EXP/PRN	172,513.50	22,355.31	-	5,010.00	4,605.29	9
		POWER GENERATION DIRECTOR/SR. DIRECTOR/CHIEF	221,289.20	79,025.12	19,014.74	9,528.44	8,837.14	4
		ELECTRIC OPERATIONS ANALYST/SPECIALIST, SR/EXP/PRN	88,454.16	9,531.60	-	50,103.08		
		ELECTRIC OPERATIONS PROGRAM/PROJECT MGR/SR/EXP/PRN	134,947.30	12,714.02	-	4,897.57	4,320.31	1
		GENERATION ANALYST/SPECIALIST, SR/EXP/PRN	134,981.86	11,659.94	_	7,125.57	1,140.28	8
		GAS OPERATIONS ESTIMATOR/SR/EXP/PRN	116,172.73	· -	_	5,267.23	_	
		ELECTRIC OPERATIONS COORDINATOR/SR/EXP/PRN	129,524.16	-	_	88,270.28	-	
		GENERAL COUNSEL SENIOR COUNSEL	123,282.31	77,251.45	20,684.60	51,653.87	645.75	5
		GAS OPERATIONS ANALYST/SPECIALIST, SR/EXP/PRN	151,930.54	13,111.68	_	19,856.67	7,825.44	
		ELECTRIC OPERATIONS OPERATOR/DISPATCHER/OPERATOR/SR/EXP/PRN	131,246.08	-	-	35,020.21	7,020.1	
		CUSTOMER CARE AND CRE SR. PROGRAM/PROJECT MGR/MGR/SUPERVISOR	130,340.04	13,534.18	_	6,632.72	516.46	б
		GAS OPERATIONS LEADER/CREW/FOREMAN	142,468.52	13,334.10		55,889.56	510.40	-
		IT ASSISTANT/ANALYST/SPECIALIST/SR/EXP/PRN	21,964.29		-	55,009.50	-	
		IT DIRECTOR/SR, DIRECTOR/CHIEF	21,964.29 221,932.36	89,426.22	25,712.57	8,360.00	5,369.14	1
		LI DIRECTOR/SR. DIRECTOR/CHIEF ELECTRIC OPERATIONS SR. MGR/MANAGER/SUPERVISOR	221,932.36 100,311.75	89,426.22 11,588.49	23,/12.3/	8,360.00 114,933.58	28,779.77	
		ELECTRIC OPERATIONS SR. MGR/MANAGER/SUPERVISOR ELECTRIC OPERATIONS CREW FOREMAN/LEADER	128,991.00	11,366.49	-		20,779.77	,
		ELECTRIC OF ERATIONS CREW FUREWIAN/LEADER	128,991.00	-		52,395.55	-	
		ELECTRIC OPERATIONS LINEMAN/TROUBLEMAN	127,312.99			146,800.66		

ME	INITIALS	OCCUPATION	BASE COMPENSATION PAYMENTS (1)	INCENTIVE PAYMENTS (2)	LONG TERM INCENTIVE PROGRAM PAYMENTS (3)	OTHER PAYMENTS (4)	EXPENSE REIMBURSEMENTS (5)	NOTES
		ELECTRIC OPERATIONS LINEMAN/TROUBLEMAN	109,935.99		-	187,457.72	2,744.76	
		ELECTRIC OPERATIONS ENGINEER/ASSOC/SR/EXP/PRN	136,053.00		-	47,758.91	-	
		IT ASSISTANT/ANALYST/SPECIALIST/SR/EXP/PRN	149,889.84	12,949.07	-	-	2,862.36	
		ELECTRIC OPERATIONS LINEMAN/TROUBLEMAN	77,497.19		-	101,340.13	-	
		ELECTRIC OPERATIONS SR. MGR/MANAGER/SUPERVISOR	166,210.20	21,538.48	895.50	-	23,277.31	
		GAS/ELECTRIC OPERATIONS SPECIALIST/SR/EXP/PRN	127,371.34		-	55,280.18	277.84	
		GAS/ELECTRIC OPERATIONS SPECIALIST/SR/EXP/PRN	121,133.30		-	39,841.55	3,997.44	
		ELECTRIC OPERATIONS SR. MGR/MANAGER/SUPERVISOR	130,089.00	14,588.77	-	92,624.67	27,461.91	
		SHARED SERVICES ANALYST/SPECIALIST, SR/EXP/PRN	172,235.32	22,322.21	6,548.94	-	1,548.48	
		ELECTRIC OPERATIONS LINEMAN/TROUBLEMAN	131,526.84		-	66,613.97	-	
		STRATEGY & POLICY ASST./TRADER/POLICY ANALYST/SPECIALIST, SR/EXP/PRN	109,473.20	14,867.39	5,784.93	12,600.00	89.93	
		ELECTRIC OPERATIONS ANALYST/SPECIALIST, SR/EXP/PRN	37,609.57		-		-	
		IT ASSISTANT/ANALYST/SPECIALIST/SR/EXP/PRN	179,181.66	24,189.61	-	2,500.00	557.22	
		IT AND SUPPLY CHAIN CHIEF/SR. MGR/MANAGER/SUPERVISOR	55,434.13	15,642.92	1,498.32	84,216.79	-	
		ELECTRIC OPERATIONS ANALYST/SPECIALIST, SR/EXP/PRN	168,756.00	14,602.68	-	81.13	1,375.38	
		GENERATION SR. MGR/MANAGER/SUPERVISOR	156,600.46	16,243.22	-	2,000.00	3,011.23	
		GENERATION ANALYST/SPECIALIST, SR/EXP/PRN	155,604.00	13,597.72	-	31,791.40	9,923.15	
		GAS OPERATIONS ANALYST/SPECIALIST, SR/EXP/PRN	137,605.84	15,685.09	-	47,848.85	53,120.49	
		ELECTRIC OPERATIONS ANALYST/SPECIALIST, SR/EXP/PRN	126,999.92	12,295.34	-	42,398.88	7,462.07	
		GAS OPERATIONS SR. MGR/MANAGER/SUPERVISOR	126,260.16	13,089.22	-	40,889.98	668.27	
		GAS OPERATIONS SR. MGR/MANAGER/SUPERVISOR	139,768.42	16,125.77	-	1,493.20	-	
		CUSTOMER CARE AND CRE ANALYST/SPECIALIST, SR/EXP/PRN	157,068.61	18,822.37	-	27,602.65	25,303.03	
		ELECTRIC OPERATIONS LINEMAN/TROUBLEMAN	123,509.44		-	106,182.12	3,543.98	
		ELECTRIC OPERATIONS LINEMAN/TROUBLEMAN	122,428.08		-	218,732.50	-	
		STRATEGY & POLICY ASST./TRADER/POLICY ANALYST/SPECIALIST, SR/EXP/PRN	14,356.00		-	5,041.25	-	
		GAS OPERATIONS ANALYST/SPECIALIST, SR/EXP/PRN	162,816.31	14,227.86	-	500.00	944.48	
		GAS OPERATIONS ANALYST/SPECIALIST, SR/EXP/PRN	136,989.96	11,853.92	-	3,250.00	525.04	
		GAS OPERATIONS LEADER/CREW/FOREMAN	129,776.21		-	26,723.10	-	
		ELECTRIC OPERATIONS CREW FOREMAN/LEADER	140,069.63		-	63,065.49	287.53	
		IT ASSISTANT/ANALYST/SPECIALIST/SR/EXP/PRN	126,219.70	10,898.45	-	1,000.00	-	
		GAS OPERATIONS CREW FOREMAN/LEADER	119,368.90		-	89,842.43	1,652.42	
		GAS OPERATIONS FACILITATOR/SR/EXP/PRN	108,840.53		-	3,149.61	1,039.66	
		POWER GENERATION ANALYST/SPECIALIST, SR/EXP/PRN	160,776.00	13,912.15	-	50.00	1,163.08	
		GENERATION INSTRUCTOR/SR/EXP/PRN	151,199.54	13,061.52	-	23,927.84	-	
		ELECTRIC OPERATIONS ANALYST/SPECIALIST, SR/EXP/PRN	104,694.06	8,835.75	-	789.76	332.82	
		HUMAN RESOURCES SR. MGR/MANAGER/SUPERVISOR	173,927.28	22,622.85	-	3,000.00	5,055.85	
		GAS OPERATIONS ANALYST/SPECIALIST, SR/EXP/PRN	197,196.00	17,063.63	-	7,299.60	2,210.19	
		ELECTRIC OPERATIONS LINEMAN/TROUBLEMAN	125,052.35		-	99,559.47	-	
		ELECTRIC OPERATIONS ENGINEER/SR/EXP/PRN	136,967.73	12,283.87	-	15,926.56	989.18	
		ELECTRIC OPERATIONS LINEMAN/TROUBLEMAN	130,422.33		-	67,901.10	-	
		ELECTRIC OPERATIONS LINEMAN/TROUBLEMAN	126,046.49		-	109,152.64	314.47	
		ELECTRIC OPERATIONS LINEMAN/TROUBLEMAN	127,933.46		-	66,157.82	-	
		STRATEGY & POLICY ASST./TRADER/POLICY ANALYST/SPECIALIST, SR/EXP/PRN	125,077.34	10,590.32	-	4,258.88	125.28	
		ELECTRIC OPERATIONS LINEMAN/TROUBLEMAN	116,883.71		-	116,467.27	-	
		STRATEGY & POLICY DIRECTOR/SR. DIRECTOR/CHIEF	39,810.41	15,714.66	15,855.91	1,347.10	-	
		POWER GENERATION ANALYST/SPECIALIST, SR/EXP/PRN	138,180.01	11,956.90	-	1,591.66	7,259.13	
		ELECTRIC OPERATIONS COORDINATOR/SR/EXP/PRN	123,222.18		-	186,739.05	-	
		CUSTOMER CARE AND CRE SR. PROGRAM/PROJECT MGR/MGR/SUPERVISOR	140,050.66	14,503.73	-	5,800.00	4,370.16	
		ELECTRIC OPERATIONS LINEMAN/TROUBLEMAN	110,441.94	•	-	108,727.03	51.10	
		GAS/ELECTRIC OPERATIONS SPECIALIST/SR/EXP/PRN	117,137.77		-	32,757.54	1,891.32	
		GENERATION ANALYST/SPECIALIST, SR/EXP/PRN	171,408.00	15,046.35	-	46,476.95	-	
		ELECTRIC OPERATIONS LINEMAN/TROUBLEMAN	115,009.44		-	138,076.97	188.50	
		GAS OPERATIONS OPERATOR/DISPATCHER	121,866.08	•	-	57,931.33	15,387.03	
		GAS OPERATIONS ESTIMATOR/SR/EXP/PRN	114,459.95		-	666.97	-	
		IT ASSISTANT/ANALYST/SPECIALIST/SR/EXP/PRN	151,261.84	13,053.97	-	-	540.00	
		STRATEGY & POLICY ASST./TRADER/POLICY ANALYST/SPECIALIST, SR/EXP/PRN	75,660.15	11,943.27	687.05	13,488.25	127.86	
		ELECTRIC OPERATIONS ENGINEER/SR/EXP/PRN	116,067.68	-	-	377.03	627.47	
		ELECTRIC OPERATIONS ANALYST/SPECIALIST, SR/EXP/PRN	134,374.44	-	-	933.46	-	
		GAS OPERATIONS SR. MGR/MANAGER/SUPERVISOR	123,017.76	12,634.61	-	9,759.19	6,570.04	
		CUSTOMER CARE AND CRE ANALYST/SPECIALIST, SR/EXP/PRN	174,663.69	22,327.44	-	2,250.00	4,029.56	
		GENERATION SR. MGR/MANAGER/SUPERVISOR	114,373.10	16,635.80	-	12,224.00	-	
		ELECTRIC OPERATIONS SR. MGR/MANAGER/SUPERVISOR	131,271.06	13,500.90	-	21,232.47	3,215.16	
		ELECTRIC OPERATIONS SR. MGR/MANAGER/SUPERVISOR	129,761.04	17,516.28	-	23,962.79	20,989.19	
۰								

ST NAME	INITIALS	OCCUPATION	BASE COMPENSATION PAYMENTS (1)	INCENTIVE PAYMENTS (2)	LONG TERM INCENTIVE PROGRAM PAYMENTS (3)	OTHER PAYMENTS (4)	EXPENSE REIMBURSEMENTS (5)	NOTES
		ELECTRIC OPERATIONS DIRECTOR/SR. DIRECTOR/CHIEF	177,633.88	35,320.48	2,883.51	5,482.93	15,925.29)
		ELECTRIC OPERATIONS ENGINEER/SR/EXP/PRN	118,269.75		-	31,829.13	390.70)
		GENERATION ANALYST/SPECIALIST, SR/EXP/PRN	55,921.07	1,548.45	-	62,524.38	-	
		OFFICE OF PRESIDENT & COO SR. MGR/MGR/SUPV/DIR/SR. DIR/CHIEF	16,250.00		-	5,000.00	-	
		ELECTRIC OPERATIONS SR. MGR/MANAGER/SUPERVISOR	153,074.16	15,877.46	-	67,510.50	709.14	1
		GAS OPERATIONS ANALYST/SPECIALIST, SR/EXP/PRN	126,306.82	10,892.19	-	1,500.00	390.21	
		ELECTRIC OPERATIONS SR. MGR/MANAGER/SUPERVISOR	141,315.62	14,581.43	-	76,403.25	277.26	
		ELECTRIC OPERATIONS ANALYST/SPECIALIST, SR/EXP/PRN	151,429.44	14,529.30	-	4,381.02	9,402.59)
		POWER GENERATION OPERATOR/DISPATCHER	35,849.53		-	79.20	-	
		ELECTRIC OPERATIONS ANALYST/SPECIALIST, SR/EXP/PRN	135,585.99	11,658.30	-	257.92	-	
		ELECTRIC OPERATIONS LINEMAN/TROUBLEMAN	118,326.91		-	90,506.65		_
		GAS OPERATIONS OPERATOR/SR/EXP/PRN	71,217.12	•	-	53,103.43	900.25	
		ELECTRIC OPERATIONS ESTIMATOR/SR/EXP/PRN	119,767.14	•	-	66,949.26	391.90	
		GAS/ELECTRIC OPERATIONS SPECIALIST/SR/EXP/PRN	119,272.83	•	-	47,891.66	2,532.55)
		ELECTRIC OPERATIONS CREW FOREMAN/LEADER	123,881.59	-	-	158,139.20	-	
		ELECTRIC OPERATIONS CREW FOREMAN/LEADER	127,606.54	•	-	147,023.40	-	
		ELECTRIC OPERATIONS CREW FOREMAN/LEADER	136,657.33	45.50.00	-	92,783.25	-	
		ELECTRIC OPERATIONS SR. MGR/MANAGER/SUPERVISOR	175,345.34	17,785.38	-	200.00	4,223.02	
		ELECTRIC OPERATIONS ESTIMATOR/SR/EXP/PRN	111,760.16		-	66,654.74	1,952.30	,
		ELECTRIC OPERATIONS LINEMAN/TROUBLEMAN	33,709.47		-	79,221.31	-	
		ELECTRIC OPERATIONS CREW FOREMAN/LEADER	128,608.31	12.462.10	-	166,623.96	-	
		GAS OPERATIONS SR. MGR/MANAGER/SUPERVISOR	137,365.34	13,462.49	-	2,891.88	2,010.41	
		T ASSISTANT/ANALYST/SPECIALIST/SR/EXP/PRN ELECTRIC OPERATIONS ANALYST/SPECIALIST, SR/EXP/PRN	151,054.84 185,918.04	13,046.27 24,073.44	-	4,604.64 5,479.80	346.03	,
		· · · · · · · · · · · · · · · · · · ·			-		2 822 06	,
		ELECTRIC OPERATIONS ANALYST/SPECIALIST, SR/EXP/PRN POWER GENERATION TECHNICIAN/SR/EXP/PRN	129,644.74	11,199.20	-	18,985.00	2,822.08	5
			128,517.80		-	18,461.02	10.047.60	,
		GAS OPERATIONS SR. MGR/MANAGER/SUPERVISOR ELECTRIC OPERATIONS LINEMAN/TROUBLEMAN	155,466.84 120,921.12	17,465.69	-	30,566.00 108,691.66	18,947.68 133.37	
		ELECTRIC OPERATIONS LINEMAN/TROUBLEMAN ELECTRIC OPERATIONS LINEMAN/TROUBLEMAN	123,802.04		-	103,453.86	133.37	,
		ELECTRIC OPERATIONS LINEMAN/TROUBLEMAN CUSTOMER CARE AND CRE ANALYST/SPECIALIST, SR/EXP/PRN	123,802.04	-	-	2,729.57	-	
		T SR. MGR/MANAGER/SUPERVISOR	144,035.20	14,935.90	-	2,729.37	3,491.98	
		ELECTRIC OPERATIONS LINEMAN/TROUBLEMAN	114,099.48	14,533.50	-	91,097.52	32.92	
		SHARED SERVICES SPECIALIS/SR/EXP/PRN	97,972.74	9,989.57	-	34,470.63	2,980.87	
		ELECTRIC OPERATIONS SR. MGR/MANAGER/SUPERVISOR	167,667.79	19,009.10	-	24,022.54	1,581.81	
		T ASSISTANT/ANALYST/SPECIALIST/SR/EXP/PRN	133,572.00	11,527.35	-	1,541.20	1,361.61	
		SUPPLY CHAIN/MATERIALS ANALYST/SPECIALIST, SR/EXP/PRN	187,674.96	25,334.01	2,167.11	29,786.69	54,416.39	,
		ELECTRIC OPERATIONS ANALYST/SPECIALIST, SR/EXP/PRN	173,715.10	14,930.36	2,107.11	2,254.45	7,266.77	
		ELECTRIC OPERATIONS LINEMAN/TROUBLEMAN	28,614.80	14,750.50		23,455.81	7,200.77	
		GENERATION SR. MGR/MANAGER/SUPERVISOR	155,900.64	15,887.14		10,425.11		
		ELECTRIC OPERATIONS SR. MGR/MANAGER/SUPERVISOR	123,184.46	13,454.45		46,825.23	2,317.67	,
		GAS OPERATIONS ANALYST/SPECIALIST, SR/EXP/PRN	140,187.98	11,976.41	-	40,023.23	357.86	
		ELECTRIC OPERATIONS JOURNEYMAN/TECHNICIAN/SR/EXP/PRN	133,647.06		-	22,786.26	144.18	
		ELECTRIC OPERATIONS SR. MGR/MANAGER/SUPERVISOR	138,003.66	14,310.45	-	67,930.30	897.47	
		ELECTRIC OPERATIONS OPERATOR/DISPATCHER/OPERATOR/SR/EXP/PRN	122,175.34	- 1,515.75	-	52,093.54	077.47	
		ELECTRIC OPERATIONS CREW FOREMAN/LEADER	136,657.33	-	_	113,994.19	56.37	,
		IT ASSISTANT/ANALYST/SPECIALIST/SR/EXP/PRN	167,129.74	14,434.63	-	12,491.20	540.00	
		ELECTRIC OPERATIONS SR. MGR/MANAGER/SUPERVISOR	134,275.04	13,920.12	-	-	-	
		GENERATION PROCEDUE WRITER/PLANNER/SR/EXP/PRN	129,201.67	-	-	102,021.42	1,375.46	5
		SHARED SERVICES PLANNER/SR/EXP/PRN	146,172.00	12,648.46	_	1,700.01	2,932.33	
		ELECTRIC OPERATIONS ANALYST/SPECIALIST, SR/EXP/PRN	142,752.00	12,352.51	_	22,366.41	_	
		GAS OPERATIONS LEADER/FOREMAN	127,656.00		_	36,759.83	_	
		ELECTRIC OPERATIONS SR. MGR/MANAGER/SUPERVISOR	139,563.23	6,922.50	_	68,365.82	_	
		SAFETY, HEALTH, ECAP & DOT DIRECTOR/SR. DIRECTOR/CHIEF	204,024.20	76,636.58	7,164.00	13,300.00	46,443.37	7
		GENERATION SR. MGR/MANAGER/SUPERVISOR	180,664.64	18,729.26	-	58,434.24	_	
		CUSTOMER CARE AND CRE SR. PROGRAM/PROJECT MGR/MGR/SUPERVISOR	97,644.65	18,050.86	1,286.46	13,679.76	764.44	Į.
		GENERATION SR. MGR/MANAGER/SUPERVISOR	179,439.14	18,578.08	· -	31,446.25		
		ELECTRIC OPERATIONS ESTIMATOR/SR/EXP/PRN	114,986.49	-	-	28,188.85		
		GENERATION OPERATOR/DISPATCHER	125,794.67	-	-	36,677.12		
		GENERATION TECHNICIAN/SR/EXP/PRN	127,952.70		-	69,626.68		
		ELECTRIC OPERATIONS ENGINEER/ASSOC/SR/EXP/PRN	131,320.41	-	-	100,035.69	176.08	3
		IT SR. MGR/MANAGER/SUPERVISOR	198,705.70	25,742.65	8,716.05	2,000.00	13,958.83	
		CUSTOMER CARE AND CRE ANALYST/SPECIALIST, SR/EXP/PRN	166,410.38	14,374.38	-	-	164.54	
		IT ASSISTANT/ANALYST/SPECIALIST/SR/EXP/PRN	169,680.36	14,654.90	-		1,745.35	
							,,	

ST NAME	INITIALS	OCCUPATION	BASE COMPENSATION PAYMENTS (1)	INCENTIVE PAYMENTS (2)	LONG TERM INCENTIVE PROGRAM PAYMENTS (3)	OTHER PAYMENTS (4)	EXPENSE REIMBURSEMENTS (5)	NOTES
		ELECTRIC OPERATIONS ENGINEER/SR/EXP/PRN	135,798.20	11,719.48	-	13,324.63	5,589.27	
		ELECTRIC OPERATIONS JOURNEYMAN/TECHNICIAN/SR/EXP/PRN	125,240.59		-	65,591.42	-	
		ELECTRIC OPERATIONS LINEMAN/TROUBLEMAN	127,170.25	-	-	195,104.67	1,926.17	
		T ASSISTANT/ANALYST/SPECIALIST/SR/EXP/PRN	149,045.70	12,879.57	-	-	-	
		GAS OPERATIONS SR. MGR/MANAGER/SUPERVISOR	135,170.71	2,953.60	-	38,425.39	1,380.69	
		ELECTRIC OPERATIONS LINEMAN/TROUBLEMAN	120,681.91	•	-	127,090.54	-	
		ELECTRIC OPERATIONS ANALYST/SPECIALIST, SR/EXP/PRN	67,780.88	8,652.77	3,599.91	19,234.31		
		SHARED SERVICES SR. MGR/MANAGER/SUPERVISOR	163,967.40	21,204.25	4,334.22	15,112.00	7,988.63	
		GAS OPERATIONS DIRECTOR/SR. DIRECTOR/CHIEF	224,530.60	84,213.29	21,619.87	332.92	10,957.31	
		IT ASSISTANT/ANALYST/SPECIALIST/SR/EXP/PRN	140,678.86	18,230.00	-	1 500 00	690.85	
		GAS OPERATIONS ANALYST/SPECIALIST, SR/EXP/PRN CUSTOMER CARE AND CRE ANALYST/SPECIALIST, SR/EXP/PRN	97,470.14	9,590.16	-	1,500.00	-	
		ELECTRIC OPERATIONS ANALYST/SPECIALIST, SR/EXP/PRN	138,717.36 162,113.14	11,983.86 21,007.55	-	500.00	-	
		SHARED SERVICES LAND AGENT/CONSULTANT/SENIOR/EXPERT/PRINCIPAL	117,828.95	21,007.55	-	-	331.19	
		GAS OPERATIONS/FINANCE AND RISK ENGINEER/SR/EXP/PRN	133,826.70	11,428.35	-	•	810.00	
		ELECTRIC OPERATIONS LINEMAN/TROUBLEMAN	123,269.06	11,426.33		103,856.74	21.78	
		T ASSISTANT/ANALYST/SPECIALIST/SR/EXP/PRN	147,489.72	19,306.66		6,755.21	147.36	
		CUSTOMER CARE AND CRE SR. PROGRAM/PROJECT MGR/MGR/SUPERVISOR	109,876.96	9,745.67	-	2,325.00	113.55	
		ELECTRIC OPERATIONS COORDINATOR/SR/EXP/PRN	129,037.60	9,743.07	-	17,287.04	- 113.33	
		GAS OPERATIONS SR. MGR/MANAGER/SUPERVISOR	111,268.16	9,518.44	-	14,384.11	4,041.08	
		GAS OPERATIONS SR. MGR/MANAGER/SUPERVISOR	138,499.04	14,343.03	_	17,240.50	1,842.15	
		ELECTRIC OPERATIONS SR. MGR/MANAGER/SUPERVISOR	193,187.64	25,001.90	8,745.75	1,500.00	-	
		ELECTRIC OPERATIONS CREW FOREMAN/LEADER	141,959.69		-	102,926.45		
		GAS OPERATIONS ANALYST/SPECIALIST, SR/EXP/PRN	140,386.75	11,730.95	-	13,721.82	1,118.46	
		ELECTRIC OPERATIONS ANALYST/SPECIALIST, SR/EXP/PRN	175,860.00	15,217.40	-		75.28	
		ELECTRIC OPERATIONS ANALYST/SPECIALIST, SR/EXP/PRN	127,966.12	10,978.35	-	3,850.00	-	
		CUSTOMER CARE AND CRE ANALYST/SPECIALIST, SR/EXP/PRN	5,454.83	-	-	8,259.55	-	
		SHARED SERVICES LAND AGENT/CONSULTANT/SENIOR/EXPERT/PRINCIPAL	123,121.94		-	862.00	870.37	
		GENERATION SR. MGR/MANAGER/SUPERVISOR	148,072.64	14,760.58	-	1,519.20	9,439.30	
		ELECTRIC OPERATIONS LINEMAN/TROUBLEMAN	83,171.94	-	-	206,198.42	-	
		ELECTRIC OPERATIONS ESTIMATOR/SR/EXP/PRN	121,025.82	-	-	48,960.88	-	
		GENERATION ANALYST/SPECIALIST, SR/EXP/PRN	155,820.00	13,483.31	-	41,092.39	1,600.70	
		HUMAN RESOURCES SR. MGR/MANAGER/SUPERVISOR	152,061.69	16,558.28	-	14,040.08	1,943.71	
		SAFETY, HEALTH, ECAP & DOT ASSISTANT/ANALYST/SPECIALIST, SR/EXP/PRN	169,166.66	21,898.76	749.16	3,155.84	193.84	
		GAS OPERATIONS ESTIMATOR/SR/EXP/PRN	115,289.69	•	-	145,130.30	210.38	
		GAS OPERATIONS SR. MGR/MANAGER/SUPERVISOR	131,984.07	-	-	21,481.04		
		GAS OPERATIONS ENGINEER/ASSOC/SR/EXP/PRN	131,293.36		-	77,763.73	4,846.03	
		CUSTOMER CARE AND CRE ANALYST/SPECIALIST, SR/EXP/PRN	151,591.30	19,618.59	-	1,500.00	17,587.22	
		ELECTRIC OPERATIONS SR. MGR/MANAGER/SUPERVISOR	16,452.67	-	-	8,429.94	-	
		IT ASSISTANT/ANALYST/SPECIALIST/SR/EXP/PRN	131,038.80	11,320.51	-	22.000.00	776.66	
		CUSTOMER CARE AND CRE ANALYST/SPECIALIST, SR/EXP/PRN ELECTRIC OPERATIONS SR. MGR/MANAGER/SUPERVISOR	184,869.20	23,956.43	4,692.42	32,000.00	2,651.17	
			136,846.34	14,194.24	-	8,277.29	7,498.68	
		GENERATION TECHNICIAN/OPERATOR GAS OPERATIONS ANALYST/SPECIALIST, SR/EXP/PRN	12,866.88 58,320.22	4,362.00	-	14,127.39 31,349.14	6,104.73	
		GAS OPERATIONS ANALYST/SPECIALIST, SR/EXP/PRN ELECTRIC OPERATIONS OPERATOR/DISPATCHER/OPERATOR/SR/EXP/PRN	58,320.22 89,561.29	4,302.00	-	223,230.42	0,104./3	
		GAS/ELECTRIC OPERATIONS OPERATOR/DISPATCHER/OPERATOR/SR/EAP/PRN	121,602.38		-	25,228.25		
		SHARED SERVICES PLANNER/SR/EXP/PRN	146,172.00	12,992.78	-	6,636.33	9,858.98	
		ELECTRIC OPERATIONS LINEMAN/TROUBLEMAN	122,550.65	12,772.76	-	115,167.45	17.99	
		ELECTRIC OPERATIONS LINEMAN/TROUBLEMAN	119,187.02		-	65,355.12	-	
		GAS/ELECTRIC OPERATIONS SPECIALIST/SR/EXP/PRN	127,035.96	-	-	42,371.34		
		ELECTRIC OPERATIONS CREW FOREMAN/LEADER	138,263.29		_	141,053.63	129.71	
		T ASSISTANT/ANALYST/SPECIALIST/SR/EXP/PRN	133,772.06	11,559.72	_	1,500.00	-2///-	
		ELECTRIC OPERATIONS CREW FOREMAN/LEADER	124,369.38		-	124,132.77		
		ELECTRIC OPERATIONS SR. MGR/MANAGER/SUPERVISOR	156,423.36	10,827.27	-	57,003.35	839.53	
		ELECTRIC OPERATIONS LINEMAN/TROUBLEMAN	126,528.47	-	-	130,012.81		
		ELECTRIC OPERATIONS LEAD/FOREMAN	137,964.98		-	102,668.50		
		GAS OPERATIONS SR. MGR/MANAGER/SUPERVISOR	150,857.64	15,926.40	-	87,805.21	43,507.54	
		ELECTRIC OPERATIONS INSPECTOR/OPERATOR	121,254.49		-	120,238.96		
		CUSTOMER CARE AND CRE SR. PROGRAM/PROJECT MGR/MGR/SUPERVISOR	26,797.64		319.32	80.95		
		GENERATION INSTRUCTOR/TRAINER/TECHNICIAN/SR/EXP/PRN	127,952.72		-	43,615.15	125.70	
		T ASSISTANT/ANALYST/SPECIALIST/SR/EXP/PRN	154,688.23	13,521.35	-	152.68	2,238.62	
		ELECTRIC OPERATIONS LINEMAN/TROUBLEMAN	121,467.91	-	-	73,064.37	1,426.97	
		ELECTRIC OPERATIONS LINEMAN/TROUBLEMAN	122,237.68	-	-	145,258.47	-	

E II	NITIALS	OCCUPATION	BASE COMPENSATION PAYMENTS (1)	INCENTIVE PAYMENTS (2)	LONG TERM INCENTIVE PROGRAM PAYMENTS (3)	OTHER PAYMENTS (4)	EXPENSE REIMBURSEMENTS (5)	NOTES
		SHARED SERVICES PLANNER/SURVEYOR/SENIOR/PRINCIPAL	116,266.80	4,898.39	-	14,723.65	5,522.39	9
		POWER GENERATION ENGINEER/ASSOC/SR/EXP/PRN	142,440.00	12,325.51	-	2,362.56	3,238.03	3
		ELECTRIC OPERATIONS SR. MGR/MANAGER/SUPERVISOR	122,769.29	12,703.82	-	9,349.56	130.00	
		POWER GENERATION SR. MGR/MANAGER/SUPERVISOR	137,415.96	14,719.69	-	45,066.62	13,958.39	9
		ELECTRIC OPERATIONS LINEMAN/TROUBLEMAN	127,443.13		-	123,788.28	-	
		GENERATION SR. MGR/MANAGER/SUPERVISOR	88,689.93	13,423.20	-	28,234.21	734.25	
		ELECTRIC OPERATIONS CREW FOREMAN/LEADER	142,171.09		-	125,841.00	1,215.00	
		STRATEGY & POLICY SR. MGR/MANAGER/SUPERVISOR	141,378.10	20,763.97	8,310.24	11,693.64	399.09	
		STRATEGY & POLICY ASST./TRADER/POLICY ANALYST/SPECIALIST, SR/EXP/PRN ELECTRIC OPERATIONS LINEMAN/TROUBLEMAN	123,651.88	19,165.16	-	3,500.00	539.2	1
			100,832.56	52.152.50	16.001.07	166,572.79	-	_
		GENERAL COUNSEL SENIOR COUNSEL CUSTOMER CARE AND CRE SR. PROGRAM/PROJECT MGR/MGR/SUPERVISOR	171,784.16 126,845.26	52,153.78 13,149.88	16,921.07	1,000.00 2,633.07	440.75	5
		POWER GENERATION SR. MGR/MANAGER/SUPERVISOR	187,365.10	24,254.55	-	19,370.23	12,919.38	0
		STRATEGY & POLICY ASST/TRADER/POLICY ANALYST/SPECIALIST, SR/EXP/PRN	130,182.98	11,083.92	-	1,268.61	12,919.30	0
		ELECTRIC OPERATIONS JOURNEYMAN/TECHNICIAN/SR/EXP/PRN	133,132.68	11,065.52		29,680.73	352.6	4
		GENERATION SR. MGR/MANAGER/SUPERVISOR	144,051.00	15,406.63		61,284.41	6,899.13	
		GENERATION ANALYST/SPECIALIST, SR/EXP/PRN	214,119.00	27,717.87	5,620.68	22,856.03	11,283.2	
		ELECTRIC OPERATIONS CREW FOREMAN/LEADER	16,099.11	27,717.07	3,020.00	10,937.60	11,200.2	•
		ELECTRIC OPERATIONS ANALYST/SPECIALIST, SR/EXP/PRN	145,311.61	12,577.79	- -	14,580.00	2,431.1	5
		IT ASSISTANT/ANALYST/SPECIALIST/SR/EXP/PRN	139,009.14	12,002.77	_		305.8	
		CUSTOMER CARE AND CRE SR. PROGRAM/PROJECT MGR/MGR/SUPERVISOR	77,722.59	8,148.98	_	(4,259.88)	1,249.83	
		STRATEGY & POLICY ASST./TRADER/POLICY ANALYST/SPECIALIST, SR/EXP/PRN	6,061.64		-	2,500.00	_	
		STRATEGY & POLICY SR. MGR/MANAGER/SUPERVISOR	121,013.22	11,700.70	-	42.76	2,031.03	3
		FINANCE AND RISK ASSISTANT/ANALYST/SPECIALIST, SR/EXP/PRN	81,906.38	8,978.42	-	1,100.62	-	
		GAS OPERATIONS ANALYST/SPECIALIST, SR/EXP/PRN	150,684.66	13,029.96	-	2,979.30	2,846.10	0
		IT ASSISTANT/ANALYST/SPECIALIST/SR/EXP/PRN	126,135.36	10,875.33	-	1,201.80	6,613.0	6
		CUSTOMER CARE AND CRE ANALYST/SPECIALIST, SR/EXP/PRN	33,804.16	5,463.61	-	7,586.82	-	
		ELECTRIC OPERATIONS ESTIMATOR/SR/EXP/PRN	127,340.49		-	28,628.03	-	
		GENERAL COUNSEL ATTORNEY	41,142.86	-	-	41,113.91	-	
		SAFETY, HEALTH, ECAP & DOT SR. MGR/MANAGER/SUPERVISOR	164,561.30	21,324.83	-	7,400.00	8,849.98	8
		GENERATION LEAD/FOREMAN	126,624.17		-	71,919.34	-	
		POWER GENERATION ANALYST/SPECIALIST, SR/EXP/PRN	46,227.75	9,522.74	-	1,866.90	-	
		ELECTRIC OPERATIONS OPERATOR/DISPATCHER/OPERATOR/SR/EXP/PRN	94,100.16		-	227,972.77	6,261.43	3
		ELECTRIC OPERATIONS LINEMAN/TROUBLEMAN	117,144.81		-	96,952.92		
		GAS OPERATIONS SR. MGR/MANAGER/SUPERVISOR	163,739.66	21,207.19	-	24,030.88	19,200.79	
		FINANCE AND RISK ASSISTANT/ANALYST/SPECIALIST, SR/EXP/PRN	79,944.90	8,849.73	-	5,743.04	1,423.09	
		ELECTRIC OPERATIONS COORDINATOR/SR/EXP/PRN	130,377.76	21.020.61	-	20,287.02	680.00	
		SUPPLY CHAIN/MATERIALS SR. MGR/MANAGER/SUPER VISOR ELECTRIC OPERATIONS ANALYST/SPECIALIST, SR/EXP/PRN	170,067.98 125,548.64	21,820.61 10,834.91	-	1,496.44 1,000.00	29,500.72	2
		HUMAN RESOURCES DIRECTOR/SR. DIRECTOR/CHIEF	170,776.96		6,760.80		1,660.58	0
		GENERATION INSTRUCTOR/TRAINER/TECHNICIAN/SR/EXP/PRN	125,478.32	22,291.97	6,760.80	2,400.00 79,400.34		
		GAS OPERATIONS LEAD TECHNICIAN/OPERATOR	125,478.32	-	-	67,779.99	37.54	•
		T ASSISTANT/ANALYST/SPECIALIST/SR/EXP/PRN	182,413.00	23.631.90	358.20	01,119.99	-	
		ELECTRIC OPERATIONS LINEMAN/TROUBLEMAN	138,054.26	23,031.90	338.20	141,783.40		
		IT DIRECTOR/SR. DIRECTOR/CHIEF	216,819.36	78,427.33	21,071.43	7,015.86	987.80	6
		ELECTRIC OPERATIONS ESTIMATOR/SR/EXP/PRN	117,470.55	70,127.33	21,071.13	11,810.62	540.38	
		SHARED SERVICES ANALYST/SPECIALIST, SR/EXP/PRN	145,169.66	12,528.21	-	8,140.17	5,246.64	
		GENERATION ANALYST/SPECIALIST, SR/EXP/PRN	174,695.84	19,629.52	-	48,844.42	7,935.5	
		ELECTRIC OPERATIONS ANALYST/SPECIALIST, SR/EXP/PRN	112,388.28	9,368.92	-		_	
		ELECTRIC OPERATIONS LINEMAN/TROUBLEMAN	121,811.56		-	100,915.91	_	
		STRATEGY & POLICY ASST./TRADER/POLICY ANALYST/SPECIALIST, SR/EXP/PRN	144,574.64	18,638.12	-	2,803.72	1,252.64	4
		CUSTOMER CARE AND CRE SR. PROGRAM/PROJECT MGR/MGR/SUPERVISOR	154,128.03	20,024.24	3,420.81	12,376.22	5,398.62	2
		ELECTRIC OPERATIONS JOURNEYMAN/TECHNICIAN/SR/EXP/PRN	133,647.04		-	12,815.92	-	
		GAS OPERATIONS ANALYST/SPECIALIST, SR/EXP/PRN	160,228.00	13,848.92	-	3,021.12	4,523.93	2
		GAS OPERATIONS SR. MGR/MANAGER/SUPERVISOR	151,746.56	19,603.84	-	2,000.00	74.89	9
		ELECTRIC OPERATIONS LINEMAN/TROUBLEMAN	99,948.53	-	-	161,739.99	-	
		GAS OPERATIONS ANALYST/SPECIALIST, SR/EXP/PRN	131,070.64	13,222.77	-	1,500.00	2,717.86	6
		IT SR. MGR/MANAGER/SUPERVISOR	169,255.64	21,927.35	2,214.72	4,000.00	3,884.7	7
		ELECTRIC OPERATIONS ANALYST/SPECIALIST, SR/EXP/PRN	168,756.00	14,602.68	-	805.65	6,829.13	3
		ELECTRIC OPERATIONS LINEMAN/TROUBLEMAN	123,763.40	-	-	102,502.00	-	
		GENERATION ANALYST/SPECIALIST, SR/EXP/PRN	160,776.00	13,941.58	-	12,613.55	50.00	0
		GAS OPERATIONS ENGINEER/ASSOC/SR/EXP/PRN	143,473.69	-	-	43,314.27	-	
		GENERAL COUNSEL SENIOR COUNSEL	126,673.40	41.724.42	19,317.15	4,065.00	440.75	

. 1	INITIALS	OCCUPATION	BASE COMPENSATION PAYMENTS (1)	INCENTIVE PAYMENTS (2)	LONG TERM INCENTIVE PROGRAM PAYMENTS (3)	OTHER PAYMENTS (4)	EXPENSE REIMBURSEMENTS (5)	NOTES
		ELECTRIC OPERATIONS ANALYST/SPECIALIST, SR/EXP/PRN	125,784.00	10,884.25	-	-	824.1	1
		ELECTRIC OPERATIONS CREW FOREMAN/LEADER	133,830.88	11,884.33	-	88,802.20	9,627.53	3
		GAS OPERATIONS FACILITATOR/SR/EXP/PRN	118,516.66		-	6,693.69	766.25	5
		ELECTRIC OPERATIONS JOURNEYMAN/TECHNICIAN/SR/EXP/PRN	125,180.32		-	31,597.21	-	
		ELECTRIC OPERATIONS SR. MGR/MANAGER/SUPERVISOR	137,526.66	17,819.14	-	2,500.00	15,583.08	
		ELECTRIC OPERATIONS SR. MGR/MANAGER/SUPERVISOR	191,959.50	24,862.15	1,074.60	15,877.21	46,412.3	
		ELECTRIC OPERATIONS SR. MGR/MANAGER/SUPERVISOR	154,868.04	17,346.15	-	106,598.70	5,633.46	
		SAFETY, HEALTH, ECAP & DOT ASSISTANT/ANALYST/SPECIALIST, SR/EXP/PRN	157,007.52	20,331.95	3,617.82	5,000.00	1,743.00	
		ELECTRIC OPERATIONS ANALYST/SPECIALIST, SR/EXP/PRN	167,707.87	16,411.72	-	18,527.27	1,761.30	
		CUSTOMER CARE AND CRE ANALYST/SPECIALIST, SR/EXP/PRN	160,899.88	21,985.31	749.16	-	937.90)
		ELECTRIC OPERATIONS LINEMAN/TROUBLEMAN	122,148.34		-	13,140.35	-	
		ELECTRIC OPERATIONS ESTIMATOR/SR/EXP/PRN	118,534.95		-	136,957.05	-	
		ELECTRIC OPERATIONS LINEMAN/TROUBLEMAN	92,396.07		-	141,589.43	-	
		ELECTRIC OPERATIONS ENGINEER/ASSOC/SR/EXP/PRN	121,542.05		-	30,137.50	-	
		GAS OPERATIONS SR. MGR/MANAGER/SUPERVISOR	143,062.36	13,051.54	-	501.00	2,131.68	3
		ELECTRIC OPERATIONS CREW FOREMAN/LEADER	131,750.19		-	34,007.37	-	
		ELECTRIC OPERATIONS ANALYST/SPECIALIST, SR/EXP/PRN	124,823.70	12,473.48	-	15,439.04	1,537.84	1
		ELECTRIC OPERATIONS LINEMAN/TROUBLEMAN	42,702.18	-	-	71,887.98		
		ELECTRIC OPERATIONS SR. MGR/MANAGER/SUPERVISOR	127,514.94	11,016.09	-	72,170.62	25.00)
		ELECTRIC OPERATIONS LINEMAN/TROUBLEMAN	85,314.70	-	-	82,755.50	2,097.4	1
		POWER GENERATION ANALYST/SPECIALIST, SR/EXP/PRN	149,993.39	15,214.83	-	1,104.96	4,198.54	1
		SHARED SERVICES PLANNER/SR/EXP/PRN	124,512.37	12,482.65	-	21,970.58	5,056.0	1
		ELECTRIC OPERATIONS ANALYST/SPECIALIST, SR/EXP/PRN	123,382.43	10,599.78	-	4,500.00	-	
		ELECTRIC OPERATIONS SR. MGR/MANAGER/SUPERVISOR	129,495.14	14,773.17	-	33,650.14	218.5	7
		ELECTRIC OPERATIONS SR. MGR/MANAGER/SUPERVISOR	132,308.70	13,565.93	-	22,124.07	1,282.6	7
		STRATEGY & POLICY ASST./TRADER/POLICY ANALYST/SPECIALIST, SR/EXP/PRN	142,540.14	12,569.84	-	6,688.27	-	
		ELECTRIC OPERATIONS ENGINEER/ASSOC/SR/EXP/PRN	131,154.96		-	6,357.02	-	
		CUSTOMER CARE AND CRE ANALYST/SPECIALIST, SR/EXP/PRN	44,797.37	16,740.01	-	58,487.01	-	
	_	GAS OPERATIONS SR. MGR/MANAGER/SUPERVISOR	177,453.14	22,989.34	1,808.91	100.00	26,079.54	1
		GENERATION PROCEDUE WRITER/PLANNER/SR/EXP/PRN	136,248.68		· -	40,153.08	_	
	8	ELECTRIC OPERATIONS LINEMAN/TROUBLEMAN	106,561.42	_	-	154,452.16	-	
	8	ELECTRIC OPERATIONS COORDINATOR/SR/EXP/PRN	119,782.16	_	-	130,788.61	-	
		ELECTRIC OPERATIONS SR. MGR/MANAGER/SUPERVISOR	150,025.46	15,538.72	_	1,250.00	7,081.83	2
	4	T ASSISTANT/ANALYST/SPECIALIST/SR/EXP/PRN	152,797.96	13,196.82	_	500.00	· -	
		GAS OPERATIONS ANALYST/SPECIALIST, SR/EXP/PRN	129,434.03	11,249.40	_	2,147.14	7,756.65	5
		GAS OPERATIONS ANALYST/SPECIALIST, SR/EXP/PRN	138,717.64	11,976.67	_	20.00	191.4	
		STRATEGY & POLICY SR. MGR/MANAGER/SUPERVISOR	150,767.64	19,189.18	_	9,619.04	-	
		FINANCE AND RISK ASSISTANT/ANALYST/SPECIALIST, SR/EXP/PRN	155,789.98	20,188.17	_	6,861.98	5,701.54	1
		GAS OPERATIONS SR. MGR/MANAGER/SUPERVISOR	152,347.80	15,793.69	_	7,145.87	235.72	
		GENERATION LEAD/FOREMAN	127,977.55		_	144,738.76		
		GENERATION LEAD/FOREMAN	127,625.90		_	83,381.49	_	
		GAS OPERATIONS ANALYST/SPECIALIST, SR/EXP/PRN	162,266.40	13,864.47	-	4,521.85	1,850.3	5
		FINANCE AND RISK ASSISTANT/ANALYST/SPECIALIST, SR/EXP/PRN	117,209.44	12,320.14	- -	18,496.85	1,050.5.	-
		T SR. MGR/MANAGER/SUPERVISOR	140,584.82	14,549.44	-	37,233.85	1,434.78	3
		ELECTRIC OPERATIONS ANALYST/SPECIALIST, SR/EXP/PRN	130,322.36	11,259.52	- -	37,233.03	1,434.70	-
		HUMAN RESOURCES SR. MGR/MANAGER/SUPERVISOR	138,740.50	17,993.28	_			
		GAS OPERATIONS SR. MGR/MANAGER/SUPER VISOR	126,385.54	13,101.53		6,458.53		
		CUSTOMER CARE AND CRE SR. PROGRAM/PROJECT MGR/MGR/SUPERVISOR	53,223.11	7,612.79	2,883.51	1,693.60		
		GENERATION SR. MGR/MANAGER/SUPERVISOR	166,387.52	17,246.89	2,003.31	100,105.18		
		T ENGINEER/SR/EXP/PRN	120,298.68	17,240.07	-	100,103.10	_	
		ELECTRIC OPERATIONS SR. MGR/MANAGER/SUPERVISOR	105,028.47		-	36,220.17	43,315.1	7
		GENERATION PROCEDUE WRITER/PLANNER/SR/EXP/PRN	141,126.96	_	-	48,674.96	43,313.11	,
		ELECTRIC OPERATIONS ENGINEER/ASSOC/SR/EXP/PRN	125,738.60	-	-	4,380.79	-	
		T ASSISTANT/ANALYST/SPECIALIST/SR/EXP/PRN	149,072.36	19,314.70	-	4,360.79	676.0-	
		U ASSISTANT/ANALYST/SPECIALIST/SK/EXP/PKN CUSTOMER CARE AND CRE ANALYST/SPECIALIST, SR/EXP/PRN	149,072.36	19,314./0	-	11,908.77	1,592.50	
					-		1,592.50	,
		ELECTRIC OPERATIONS OPERATOR/DISPATCHER/OPERATOR/SR/EXP/PRN	120,745.18	•	-	79,550.70	-	
	اري	GENERATION TECHNICIAN/OPERATOR	28,331.88	10.400.55	-	29,909.51	-	
		GAS OPERATIONS ANALYST/SPECIALIST, SR/EXP/PRN	43,093.15	10,400.55	-	9,434.88		
		GAS OPERATIONS SR. MGR/MANAGER/SUPERVISOR	174,924.70	22,644.13	358.20	6,085.11	5,438.84	
		GENERATION ANALYST/SPECIALIST, SR/EXP/PRN	158,422.11	13,640.57	-	5,184.88	3,147.7	
			158,422.11 139,068.62 130,236.49	13,640.57 15,871.82	-	5,184.88 - 17,742.44	3,147.7: 7,791.18 3,449.5:	3

ST NAME	INITIALS	OCCUPATION	BASE COMPENSATION PAYMENTS (1)	INCENTIVE PAYMENTS (2)	LONG TERM INCENTIVE PROGRAM PAYMENTS (3)	OTHER PAYMENTS (4)	EXPENSE REIMBURSEMENTS (5)	NOTES
		SAFETY, HEALTH, ECAP & DOT ASSISTANT/ANALYST/SPECIALIST, SR/EXP/PRN	150,949.01	20,404.63	5,050.62	6,000.00	577.63	
		GAS OPERATIONS ENGINEER/ASSOC/SR/EXP/PRN	14,803.17		-	431.64	-	
		FINANCE AND RISK SR. MGR/MANAGER/SUPERVISOR	15,712.75		7,477.20	15,831.12		
		ELECTRIC OPERATIONS LINEMAN/TROUBLEMAN	123,637.93		-	73,400.37	122.54	
		ELECTRIC OPERATIONS JOURNEYMAN/TECHNICIAN/SR/EXP/PRN ELECTRIC OPERATIONS ESTIMATOR/SR/EXP/PRN	118,111.02 107,287,31		-	102,898.68 5,097.86	123.54 263.24	
		T SR. MGR/MANAGER/SUPERVISOR	146,621.04	15,196.00	-	3,097.80	203.24	
		ELECTRIC OPERATIONS ANALYST/SPECIALIST, SR/EXP/PRN	150,737.66	19,533.47		6,000.00	682.84	
		ELECTRIC OPERATIONS LINEMAN/TROUBLEMAN	103,578.13		_	119,081.72	-	
		GAS OPERATIONS SR. MGR/MANAGER/SUPERVISOR	195,184.20	25,260.29	1,872.90		4,688.00	
		SAFETY, HEALTH, ECAP & DOT SR. MGR/MANAGER/SUPERVISOR	208,887.97	28,125.22	-	35,363.86	8,634.29	
		CUSTOMER CARE AND CRE SR. MGR./MGR/SUPV/DIR/SR. DIR/CHIEF	117,591.18	64,974.24	14,101.62	84,825.72	441.70	
		ELECTRIC OPERATIONS LINEMAN/TROUBLEMAN	95,665.88		-	92,007.20	1,173.85	
		GENERATION PROTECT TECHNICIAN	124,182.59		-	74,516.12	38.33	
		SUPPLY CHAIN/MATERIALS ANALYST/SPECIALIST, SR/EXP/PRN	145,130.04	12,537.87	-	49,698.01	6,103.18	
		T CREW FOREMAN/LEADER/CREW/FOREMAN	95,454.25		-	43,242.29	-	
		T SR. MGR/MANAGER/SUPERVISOR	170,237.66	22,048.81	5,799.78	5,000.00	5,693.59	
		ELECTRIC OPERATIONS LINEMAN/TROUBLEMAN	86,835.51	-	-	156,570.35	-	
		ELECTRIC OPERATIONS SR. MGR/MANAGER/SUPERVISOR	120,879.41	13,658.81	-	109,979.33	12,446.83	
		GENERATION SR. MGR/MANAGER/SUPERVISOR	208,737.11	26,800.96	358.20	11,687.94	2,376.75	
		ELECTRIC OPERATIONS SR. MGR/MANAGER/SUPERVISOR	139,945.50	14,435.43	-	614.52	5,447.06	
		SAFETY, HEALTH, ECAP & DOT DIRECTOR/SR. DIRECTOR/CHIEF	161,738.16	86,074.43	20,981.53	356,610.58	17,529.34	
		GENERATION TECHNICIAN/OPERATOR	12,557.78	10 022 92	-	22,726.02	6 607 62	
		SAFETY, HEALTH, ECAP & DOT ASSISTANT/ANALYST/SPECIALIST, SR/EXP/PRN GENERATION SR. MGR/MANAGER/SUPERVISOR	153,750.00 138,775.66	19,923.82 16,011.24	-	9,200.00 4,751.90	6,697.63	
		FINANCE AND RISK ASSISTANT/ANALYST/SPECIALIST, SR/EXP/PRN	97,105.61	18,209.63	-	3,579.27	•	
		CUSTOMER CARE AND CRE SR. PROGRAM/PROJECT MGR/MGR/SUPER VISOR	158,947.80	24,156.18	8,048.79	4,500.00	1,084.84	
		ELECTRIC OPERATIONS ENGINEER/ASSOC/SR/EXP/PRN	129,764.96	24,130.18	0,048.79	70,140.55	4,645.86	
		CUSTOMER CARE AND CRE ANALYST/SPECIALIST, SR/EXP/PRN	126,882.90	10,919.05	-		-,045.00	
		ELECTRIC OPERATIONS SR. MGR/MANAGER/SUPERVISOR	167,768.04	21,734.63	5,050.62	12,750.00	4,632.78	
		ELECTRIC OPERATIONS ANALYST/SPECIALIST, SR/EXP/PRN	122,358.79	16,240.42	-	55,615.83	2,413.77	
		ELECTRIC OPERATIONS ENGINEER/ASSOC/SR/EXP/PRN	130,278.06		-	33,645.39	388.00	
		SHARED SERVICES ANALYST/SPECIALIST, SR/EXP/PRN	160,552.86	20,778.38	-	17,351.01	15,024.43	
		T ASSISTANT/ANALYST/SPECIALIST/SR/EXP/PRN	138,942.54	17,986.21	749.16	900.00	133.22	
		GAS OPERATIONS ANALYST/SPECIALIST, SR/EXP/PRN	142,587.90	12,163.94	-	1,623.66	2,844.10	
		ELECTRIC OPERATIONS LINEMAN/TROUBLEMAN	124,918.59	-	-	99,088.00		
		CUSTOMER CARE AND CRE ANALYST/SPECIALIST, SR/EXP/PRN	129,479.97	12,558.94	-	17,639.78	119.15	
		ELECTRIC OPERATIONS ESTIMATOR/SR/EXP/PRN	104,894.53	-	-	12,530.95	-	
		GAS/ELECTRIC OPERATIONS SPECIALIST/SR/EXP/PRN	121,453.90	-	-	21,536.15	336.68	
		GENERATION SR. MGR/MANAGER/SUPERVISOR	182,898.86	18,960.88	-	97,478.38	•	
		ELECTRIC OPERATIONS LINEMAN/TROUBLEMAN	118,630.19		-	117,278.29		
		ELECTRIC OPERATIONS SR. MGR/MANAGER/SUPERVISOR	149,353.54	15,459.26	-	127,063.21	1,819.79	
		ELECTRIC OPERATIONS ANALYST/SPECIALIST, SR/EXP/PRN	28,853.39	-	-	4,519.31	-	
		ELECTRIC OPERATIONS CREW FOREMAN/LEADER	64,267.51	•	-	64,503.36	71.00	
		ELECTRIC OPERATIONS CREW FOREMAN/LEADER ELECTRIC OPERATIONS LINEMAN/TROUBLEMAN	115,321.75 60,655.04	-	-	83,466.77 61,136.70	71.82	
		ELECTRIC OPERATIONS LINEMAN/TROUBLEMAN ELECTRIC OPERATIONS ANALYST/SPECIALIST, SR/EXP/PRN	37,167.33	8,239.25	-	25,251.19	552.60	
		GAS OPERATIONS LEADER/CREW/FOREMAN	137,550.40	8,239.23	-	29,219.81	332.00	
		ELECTRIC OPERATIONS LINEMAN/TROUBLEMAN	112,195.42			197,388.62	3,313.18	
		ELECTRIC OPERATIONS ENGENALVIROUSEEMAN ELECTRIC OPERATIONS ANALYST/SPECIALIST, SR/EXP/PRN	138,031.83	13,607.95		405.40	2,320.00	
		FINANCE AND RISK ASSISTANT/ANALYST/SPECIALIST, SR/EXP/PRN	111,733.99	19,152.86	749.16	8,300.80	2,320.00	
		GAS OPERATIONS ANALYST/SPECIALIST, SR/EXP/PRN	157,964.04	15,181.51	-	8,350.03	8,745.98	
		GAS OPERATIONS DIRECTOR/SR. DIRECTOR/CHIEF	213,747.50	78,010.58	21,564.61	7,500.00	9,688.32	
		SHARED SERVICES ANALYST/SPECIALIST, SR/EXP/PRN	173,796.00	15,038.80		3,782.93	2,573.20	
		ELECTRIC OPERATIONS ANALYST/SPECIALIST, SR/EXP/PRN	124,250.80	10,725.68	-	1,000.00	2,321.07	
		CUSTOMER CARE AND CRE ANALYST/SPECIALIST, SR/EXP/PRN	134,081.26	11,456.26	-	8,426.62	29.43	
		ELECTRIC OPERATIONS SR. MGR/MANAGER/SUPERVISOR	165,686.04	19,068.25	-	3,253.89	4,194.67	
		POWER GENERATION TECHNICIAN/SR/EXP/PRN	28,853.80		-	2,925.12	-	
		FINANCE AND RISK SR. MGR/MANAGER/SUPERVISOR	114,440.29	11,761.08	-	50.00	-	
		FINANCE AND RISK ASSISTANT/ANALYST/SPECIALIST, SR/EXP/PRN	86,920.72	6,218.32	-	100.00	-	
		HUMAN RESOURCES ANALYST/SPECIALIST, SR/EXP/PRN	124,639.96	10,767.72	-	1,000.00	-	
		POWER GENERATION PROGRAM/PROJECT MGR/SR/EXP/PRN	139,406.56	11,975.53	-	1,880.48	4,962.96	
		ELECTRIC OPERATIONS ANALYST/SPECIALIST, SR/EXP/PRN	159,654.00	13,841.87	-	37,143.04	3,468.26	

NAME	INITIALS	OCCUPATION	BASE COMPENSATION PAYMENTS (1)	INCENTIVE PAYMENTS (2)	LONG TERM INCENTIVE PROGRAM PAYMENTS (3)	OTHER PAYMENTS (4)	EXPENSE REIMBURSEMENTS (5)	NOTES
		GAS OPERATIONS SR. MGR/MANAGER/SUPERVISOR	150,485.64	15,597.34	-		6,956.01	
		ELECTRIC OPERATIONS LINEMAN/TROUBLEMAN	109,044.37		-	151,958.25	-	
		ELECTRIC OPERATIONS LINEMAN/TROUBLEMAN	123,251.28	-	-	105,429.05		
		ELECTRIC OPERATIONS SR. MGR/MANAGER/SUPERVISOR	158,475.50	16,420.32	-	45,016.67	9,517.97	
		GENERATION SR. MGR/MANAGER/SUPERVISOR	160,426.84	16,649.15	-	98,784.05		
		IT ASSISTANT/ANALYST/SPECIALIST/SR/EXP/PRN	123,708.19	10,974.47		6,997.71	-	
		FINANCE AND RISK DIRECTOR/SR. DIRECTOR/CHIEF ELECTRIC OPERATIONS SR. MGR/MANAGER/SUPER VISOR	197,485.70 143,737.30	65,363.98	12,975.57	479.85	512.74	
		GAS OPERATIONS SR. MGR/MANAGER/SUPERVISOR	143,/3/.30	18,624.36 22,088.69	749.16	32,652.25	7,264.37 2,379.54	
		ELECTRIC OPERATIONS ESTIMATOR/SR/EXP/PRN	95,821.51	22,088.09	749.16	40,909.99	2,379.34	
		SAFETY, HEALTH, ECAP & DOT ASSISTANT/ANALYST/SPECIALIST, SR/EXP/PRN	195,342.96	26,436.71	1,498.32	18,383.93	2,566.39	
		ELECTRIC OPERATIONS SR. MGR/MANAGER/SUPERVISOR	137,950.96	14,304.99	1,450.32	85,893.47	2,010.83	
		SHARED SERVICES ANALYST/SPECIALIST, SR/EXP/PRN	141,257.96	18,305.04	_	-	2,899.19	
		ELECTRIC OPERATIONS ESTIMATOR/SR/EXP/PRN	127,408.69	-	_	109,597.77	2,077.17	
		ELECTRIC OPERATIONS JOURNEYMAN/TECHNICIAN/SR/EXP/PRN	20,076.48	-	_	904.08	-	
		SHARED SERVICES ANALYST/SPECIALIST, SR/EXP/PRN	136,916.00	11,815.91	-	720.37	3,729.77	
		GAS OPERATIONS ANALYST/SPECIALIST, SR/EXP/PRN	158,645.87	13,518.60	-	200.00	4,945.44	
		GAS OPERATIONS SR. MGR/MANAGER/SUPERVISOR	127,687.38	12,787.92	-	1,457.28	1,487.72	
		GENERATION SR. MGR/MANAGER/SUPERVISOR	160,221.78	15,763.19	-	27,428.78	340.49	
		CUSTOMER CARE AND CRE ANALYST/SPECIALIST, SR/EXP/PRN	30,557.66	4,684.35	-	4,929.84		
		ELECTRIC OPERATIONS SR. MGR/MANAGER/SUPERVISOR	131,396.24	13,281.40	-	18,837.62	2,545.59	
		ELECTRIC OPERATIONS ANALYST/SPECIALIST, SR/EXP/PRN	167,202.00	14,429.62	-	14,833.39	5,685.28	
		SHARED SERVICES SR. MGR/MANAGER/SUPERVISOR	161,175.76	20,782.02	4,334.22	-	15,032.36	
		ELECTRIC OPERATIONS SR. MGR/MANAGER/SUPERVISOR	108,919.14	15,851.85	-	5,434.46	579.40	
		HUMAN RESOURCES ANALYST/SPECIALIST, SR/EXP/PRN	137,685.00	12,390.63	-	4,130.55	-	
		ELECTRIC OPERATIONS SR. MGR/MANAGER/SUPERVISOR	29,449.16	-	-	2,393.89	930.04	
		GENERATION PROTECT TECHNICIAN	119,718.32	-	-	77,732.25	41.57	
		POWER GENERATION LEAD TECHNICIAN/OPERATOR	73,149.14	•	-	32,674.15	480.88	
		ELECTRIC OPERATIONS SR. MGR/MANAGER/SUPERVISOR	140,286.42	14,415.22	-	112,641.65	744.61	
		IT CREW FOREMAN/LEADER/CREW/FOREMAN	127,221.47	-	-	39,326.98	-	
		STRATEGY & POLICY ASST/TRADER/POLICY ANALYST/SPECIALIST, SR/EXP/PRN	58,263.96	4,253.68	-	13,313.74		
		ELECTRIC OPERATIONS JOURNEYMAN/TECHNICIAN/SR/EXP/PRN	130,369.22	-	-	131,544.48	1,738.29	
		ELECTRIC OPERATIONS LINEMAN/TROUBLEMAN	23,065.32	•	-	53,773.20	212.93	
		ELECTRIC OPERATIONS CREW FOREMAN/LEADER	14,653.16	-	-	21,589.94	-	
		HUMAN RESOURCES ANALYST/SPECIALIST, SR/EXP/PRN	165,659.89	22,049.46 13.493.72	-	20,445.48	-	
		ELECTRIC OPERATIONS ANALYST/SPECIALIST, SR/EXP/PRN	127,022.29	.,	-	41,989.43	11,325.96	
		ELECTRIC OPERATIONS SR. MGR/MANAGER/SUPER VISOR GENERATION ANALYST/SPECIALIST. SR/EXP/PRN	143,158.16 151,116.20	3,248.11 13,067.29	-	104,165.30 38,994.75	335.82 3,926.46	
		ELECTRIC OPERATIONS OPERATOR/DISPATCHER/OPERATOR/SR/EXP/PRN	132,112.19	13,007.29	-	56,162.21	3,920.40	
		T PROGRAM/PROJECT MGR/SR/EXP/PRN	125,884.96	10,875.27	-	30,102.21	1,978.54	
		ELECTRIC OPERATIONS SR. MGR/MANAGER/SUPER VISOR	194,664.80	25,205.99	-	9,789.64	2,893.73	
		ELECTRIC OPERATIONS ANALYST/SPECIALIST, SR/EXP/PRN	152,000.30	13,111.02	-	64,508.93	2,516.51	
		GAS OPERATIONS ENGINEER/ASSOC/SR/EXP/PRN	31,082.00	13,111.02		3,173.95	2,510.51	
		ELECTRIC OPERATIONS ANALYST/SPECIALIST, SR/EXP/PRN	174,509.30	15,266.47	-	500.00	8,618.87	
		GAS OPERATIONS ESTIMATOR/SR/EXP/PRN	115,511.63		-	31,692.92	-	
		ELECTRIC OPERATIONS LINEMAN/TROUBLEMAN	81,836.91		-	269,252.30		
		GAS OPERATIONS SR. MGR/MANAGER/SUPERVISOR	127,748.04	12,979.69	-	19,467.80		
		GENERATION TECHNICIAN/OPERATOR	27,837.00	-	-	29,723.91		
		ELECTRIC OPERATIONS LINEMAN/TROUBLEMAN	119,105.54	-	-	106,022.16		
		SUPPLY CHAIN/MATERIALS ANALYST/SPECIALIST, SR/EXP/PRN	163,703.84	21,202.57	-	20,002.50	14,202.23	
		GAS/ELECTRIC OPERATIONS SPECIALIST/SR/EXP/PRN	121,290.86		-	105,379.62		
		ELECTRIC OPERATIONS ANALYST/SPECIALIST, SR/EXP/PRN	142,035.68		-	22,419.44	124.12	
		GENERATION OPERATOR/PLANNER/SR	116,331.40	-	-	69,577.54		
		GENERATION SR. MGR/MANAGER/SUPERVISOR	194,697.36	20,184.01	-	84,782.48		
		ELECTRIC OPERATIONS SR. MGR/MANAGER/SUPERVISOR	178,936.66	19,161.76	-	320,364.18	4,062.64	
		CUSTOMER CARE AND CRE ANALYST/SPECIALIST, SR/EXP/PRN	132,557.66	11,338.80	-	3,000.00	784.43	
		ELECTRIC OPERATIONS SR. MGR/MANAGER/SUPERVISOR	140,738.58	14,378.27	-	51,310.87	480.93	
		IT DIRECTOR/SR. DIRECTOR/CHIEF	205,911.50	76,919.59	5,483.24	-		
		ELECTRIC OPERATIONS SR. MGR/MANAGER/SUPERVISOR	140,616.21	22,171.76	-	127,079.92	26,924.48	
		SHARED SERVICES ANALYST/SPECIALIST, SR/EXP/PRN	141,876.00	12,276.72	-	16,381.46	1,918.45	
		SAFETY, HEALTH, ECAP & DOT SR. MGR/MANAGER/SUPERVISOR	156,302.12	17,015.38	-	-	1,987.43	
		GENERATION TECHNICIAN/OPERATOR	13,485.48		-	14,436.69		
		GAS OPERATIONS LEADER/FOREMAN	58,633.94	-	-	72,123.68	50.00	

Œ	INITIALS	OCCUPATION	BASE COMPENSATION PAYMENTS (1)	INCENTIVE PAYMENTS (2)	LONG TERM INCENTIVE PROGRAM PAYMENTS (3)	OTHER PAYMENTS (4)	EXPENSE REIMBURSEMENTS (5)	NOTES
		POWER GENERATION SR. MGR/MANAGER/SUPERVISOR	136,106.00	14,109.94	-	80,739.15	28,339.0	1
		ELECTRIC OPERATIONS LINEMAN/TROUBLEMAN	120,803.69		-	55,084.88	-	
		SUPPLY CHAIN/MATERIALS ANALYST/SPECIALIST, SR/EXP/PRN	137,203.55	12,065.54	-	14,317.73	-	
		ELECTRIC OPERATIONS OPERATOR/DISPATCHER/OPERATOR/SR/EXP/PRN	135,252.74		-	171,564.61	85.00	
		CUSTOMER CARE AND CRE SR. PROGRAM/PROJECT MGR/MGR/SUPERVISOR	130,490.50	13,527.77	-	1,341.67	8,048.00	
		CUSTOMER CARE AND CRE SR. PROGRAM/PROJECT MGR/MGR/SUPERVISOR	152,258.64	20,026.19	-	17,322.59	10,739.22	
		GENERAL COUNSEL SR. MGR/MANAGER/SUPERVISOR	141,165.00	27,525.19	7,672.68	215,102.67	3,324.64	
		GAS OPERATIONS ENGINEER/ASSOC/SR/EXP/PRN	129,556.09		-	91,477.51	222.10	6
		GENERATION TECHNICIAN/OPERATOR	16,083.60		-	16,010.04	-	
		SHARED SERVICES ANALYST/SPECIALIST, SR/EXP/PRN	139,428.00	12,064.89	-	3,970.53	9,335.7	1
		ELECTRIC OPERATIONS LINEMAN/TROUBLEMAN	128,611.96	-	-	65,443.24	-	
		T SR. MGR/MANAGER/SUPERVISOR	150,984.04	15,868.83	-	5,664.32	-	
		T ASSISTANT/ANALYST/SPECIALIST/SR/EXP/PRN	148,206.04	12,780.52	-	44,556.62	6,682.25	5
		ELECTRIC OPERATIONS ESTIMATOR/SR/EXP/PRN	119,018.05	-	-	1,848.13	-	
		CUSTOMER CARE AND CRE ANALYST/SPECIALIST, SR/EXP/PRN	133,334.54	11,518.84	-	250.00	-	
		GENERATION SR. MGR/MANAGER/SUPERVISOR	191,992.49	19,854.75	-	101,881.83	2,432.0	7
		SAFETY, HEALTH, ECAP & DOT ASSISTANT/ANALYST/SPECIALIST, SR/EXP/PRN	181,502.84	23,517.09	-	1,600.00	5,312.83	2
		IT ASSISTANT/ANALYST/SPECIALIST/SR/EXP/PRN	142,629.54	12,318.60	-	2,000.00	-	
		ELECTRIC OPERATIONS COORDINATOR/SR/EXP/PRN	127,858.52		-	86,663.22	154.28	8
		ELECTRIC OPERATIONS LINEMAN/TROUBLEMAN	86,707.07			239,893.09	-	
		STRATEGY & POLICY DIR/SUPPLY CHAIN/MATERIALS DIR./SR. DIR./CHIEF	189,112.50	64,213.80	7,930.93	3,000.00	2,602.76	6
		ELECTRIC OPERATIONS ANALYST/SPECIALIST, SR/EXP/PRN	150,826.52	23,551.90	-	102,873.27	5,213.8	7
		GENERATION TECHNICIAN/OPERATOR	9,279.00	-	-	16,286.83	-	
		GAS OPERATIONS SR. MGR/MANAGER/SUPERVISOR	146,097.36	15,145.72	-	19,875.75	-	
		GENERATION SR. MGR/MANAGER/SUPERVISOR	157,875.83	16,366.78	-	84,551.68	-	
		ELECTRIC OPERATIONS ANALYST/SPECIALIST, SR/EXP/PRN	143,629.58	13,737.71	_	30,347.23	7,487.46	6
		GENERATION ANALYST/SPECIALIST, SR/EXP/PRN	151,140.00	13,078.35	-	17,438.40	· -	
		FINANCE AND RISK SR. MGR/MANAGER/SUPERVISOR	126,746.74	18,744.75	_	3,240.00	495.00	0
		ELECTRIC OPERATIONS SR. MGR/MANAGER/SUPERVISOR	143,092.96	14,834.25	-	34,217.42	795.10	
		ELECTRIC OPERATIONS SR. MGR/MANAGER/SUPERVISOR	168,475.08	22,604.42	-	8,327.96	9,203.08	
		GAS/ELECTRIC OPERATIONS SPECIALIST/SR/EXP/PRN	125,270.25		-	37,442.77	1,003.62	
		SHARED SERVICES ANALYST/SPECIALIST, SR/EXP/PRN	159,192.00	13,775.08	-	21,372.90	12,236.90	
		GENERATION SR. MGR/MANAGER/SUPERVISOR	189,346.88	24,426.60	_		5,638.79	
		SUPPLY CHAIN/MATERIALS ANALYST/SPECIALIST, SR/EXP/PRN	153,396.84	19,878.06		6,623.20	769.60	
		ELECTRIC OPERATIONS OPERATOR/DISPATCHER/OPERATOR/SR/EXP/PRN	120,773.30	15,570.00		31,636.64	457.30	
		SUPPLY CHAIN/MATERIALS ANALYST/SPECIALIST, SR/EXP/PRN	47,979.12	7,611.98		3,806.50	-	
		GENERATION ANALYST/SPECIALIST, SR/EXP/PRN	172,966.00	14,943.04		37,193.93	3,416.59	Q
		GENERATION ANALYST BELALIST, SIGNATURE GENERATION SR. MGR/MANAGER/SUPERVISOR	152,000.04	15,783.30		54,462.96	1,871.74	
		CUSTOMER CARE INVESTIGATOR/SR/EXP/PRN	38,988.08	2,866.90	-	2,831.13	415.14	
		ELECTRIC OPERATIONS ENGINEER/ASSOC/SR/EXP/PRN	70,805.32	2,800.90	-	24,811.58	717.40	
		ELECTRIC OPERATIONS ENGINEER/ASSOC/SR/EXP/PRN	133,603.96	-	-	107.629.58	/1/.44	U
		ELECTRIC OPERATIONS ENGINEER/ASSOC/SR/EXP/PRN ELECTRIC OPERATIONS DIRECTOR/SR. DIRECTOR/CHIEF		24 254 12	2 147 11	,	= = 254.2°	7
		ELECTRIC OPERATIONS DIRECTOR/SR. DIRECTOR/CHIEF ELECTRIC OPERATIONS SR. MGR/MANAGER/SUPERVISOR	144,109.95	24,354.13	2,167.11	2,993.43 3.149.56	5,254.2	,
			7,247.54	10 505 25	-	.,	0.150.00	,
		SUPPLY CHAIN/MATERIALS ANALYST/SPECIALIST, SR/EXP/PRN	143,663.66	18,597.37	-	15,715.00	9,470.2	
		ELECTRIC OPERATIONS SR. MGR/MANAGER/SUPER VISOR	8,342.22	12 505 60	-	3,206.29	288.24	4
		GENERATION ANALYST/SPECIALIST, SR/EXP/PRN	157,937.23	13,595.60	-	299.00		-
		GENERATION SR. MGR/MANAGER/SUPERVISOR	184,500.00	19,126.87	-	104,266.09	2,486.1	
		ELECTRIC OPERATIONS LINEMAN/TROUBLEMAN	119,499.41		-	173,947.27	102.29	8
		GENERATION PROCEDUE WRITER/PLANNER/SR/EXP/PRN	140,528.26	-	-	33,103.65		
		GENERAL COUNSEL COUNSEL	135,334.45	28,486.35	7,445.97	18,176.57		
		ELECTRIC OPERATIONS SR. MGR/MANAGER/SUPERVISOR	144,530.75	14,995.33	-	82,608.68	-	
		ELECTRIC OPERATIONS JOURNEYMAN/TECHNICIAN/SR/EXP/PRN	125,361.22	-	-	32,131.80	-	
		ELECTRIC OPERATIONS CREW FOREMAN/LEADER	130,758.00	-	-	82,250.97	-	
		GAS OPERATIONS LEADER/CREW/FOREMAN	136,701.75	-	-	85,602.84	-	
		ELECTRIC OPERATIONS ANALYST/SPECIALIST, SR/EXP/PRN	130,362.75	12,223.63	-	16,903.82	6,378.79	
		STRATEGY & POLICY ASST./TRADER/POLICY ANALYST/SPECIALIST, SR/EXP/PRN	118,898.92	13,416.77	-	2,902.32	101.86	6
		GAS OPERATIONS ANALYST/SPECIALIST, SR/EXP/PRN	142,721.16	12,335.01	-	3,701.23	330.00	2
		SHARED SERVICES PLANNER/SURVEYOR/SENIOR/PRINCIPAL	159,192.00	13,775.08	-	4,656.16	2,185.15	5
		GENERATION ANALYST/SPECIALIST, SR/EXP/PRN	144,324.00	12,552.57	-	8,643.28	-	
		GENERATION PROCEDUE WRITER/PLANNER/SR/EXP/PRN	133,071.08		-	47,020.92	-	
		ELECTRIC OPERATIONS SR. MGR/MANAGER/SUPERVISOR	125,675.04	14,019.59	-	10,883.71	7,652.6	1
		GAS OPERATIONS SR. MGR/MANAGER/SUPERVISOR	164,691.46	21,336.05	_	7,675.92	5,973.40	6

E INI	TIALS OCCUPATION	BASE COMPENSATION PAYMENTS (1)	INCENTIVE PAYMENTS (2)	LONG TERM INCENTIVE PROGRAM PAYMENTS (3)	OTHER PAYMENTS (4)	EXPENSE REIMBURSEMENTS (5)	NOTES
	ELECTRIC OPERATIONS SR. MGR/MANAGER/SUPERVISOR	183,082.77	23,690.54	-	15,126.00	15,600.35	5
	ELECTRIC OPERATIONS SR. MGR/MANAGER/SUPERVISOR	108,521.02	13,438.33	-	52,599.24	13,304.10)
	ELECTRIC OPERATIONS SR. MGR/MANAGER/SUPERVISOR	130,439.16	13,520.67	-	63,164.04	1,508.19	9
	ELECTRIC OPERATIONS CREW FOREMAN/LEADER	137,913.67	-	-	64,966.82	-	
	GAS OPERATIONS ANALYST/SPECIALIST, SR/EXP/PRN	185,218.84	24,013.26	-	-	655.00)
	ELECTRIC OPERATIONS LINEMAN/TROUBLEMAN	125,717.86			88,048.21		
	GAS OPERATIONS SR. MGR/MANAGER/SUPERVISOR	204,910.94	26,539.60	7,235.64	10,667.31	1,979.20	
	ELECTRIC OPERATIONS SR. MGR/MANAGER/SUPERVISOR	121,863.05	10,941.99	-	10,002.43	8,569.28	3
	ELECTRIC OPERATIONS LINEMAN/TROUBLEMAN	118,615.98		-	108,576.20	-	
	ELECTRIC OPERATIONS ENGINEER/ASSOC/SR/EXP/PRN	135,829.67	•	-	86,190.18	-	_
	GENERATION LEAD/FOREMAN SHARED SERVICES ANALYST/SPECIALIST, SR/EXP/PRN	129,397.28 147,966.20	19.174.32	-	152,333.55 5,099.43	64.95 2,757.36	
	GENERATION OPERATOR/PLANNER/SR	124,982.76	19,174.32	-	166,891.95	2,737.30)
	STRATEGY & POLICY DIRECTOR/SR. DIRECTOR/CHIEF	85,005.75	29,209.22	12.324.86	13,403.95	-	
	GAS OPERATIONS ANALYST/SPECIALIST, SR/EXP/PRN	141,320.62	12,208.76	12,324.00	30,543.78	8,711.99)
	HUMAN RESOURCES DIRECTOR/SR. DIRECTOR/CHIEF	217,926.56	78,219.74	26,028.93	4,847.40	1,466.19	
	GAS OPERATIONS DIRECTOR/SR. DIRECTOR/CHIEF	51,049.35	29,754.41	17,485.72	168,615.77	1,400.13	,
	GENERATIONS DIRECTOR'S BLRECTOR SELECTION OF THE SELECTIO	183,737.50	23,803.50	17,463.72	11,100.00	19,466.09)
	GENERATION SR. MGR/MANAGER/SUPER VISOR ELECTRIC OPERATIONS ANALYST/SPECIALIST, SR/EXP/PRN	183,737.50 120,855.98	10,280.60	-	4,884.80	1,855.71	
	GAS/ELECTRIC OPERATIONS ANALTS1/SPECIALIST, SR/EAP/PRN	39,357.08	10,280.00	-	11,383.64	497.37	
	ELECTRIC OPERATIONS SPECIALIST/SWEAP/PRN ELECTRIC OPERATIONS ESTIMATOR/SR/EXP/PRN	73,610.41	•	-	10,527.12	18.37	
	POWER GENERATION SR. MGR/MANAGER/SUPERVISOR	192,200.86	24,911.81	5,068.53	10,327.12	12,057.28	
	SHARED SERVICES ANALYST/SPECIALIST, SR/EXP/PRN	131,506.79	11,746.77	5,006.55	5,344.57	5,199.85	
	GAS OPERATIONS ANALYST/SPECIALIST, SR/EXP/PRN	176,238.76	15,034.05		500.00	7,482.67	
	GAS OPERATIONS SR. MGR/MANAGER/SUPERVISOR	150,931.04	15,650.97		12,199.67	18,200.08	
	HUMAN RESOURCES ANALYST/SPECIALIST, SR/EXP/PRN	128,378.86	11,090.73		12,177.07	10,200.00	,
	GENERATION PROTECT TECHNICIAN	117,236.40	11,070.73		71,605.98		
	ELECTRIC OPERATIONS LINEMAN/TROUBLEMAN	116,228.43			124,286.89	430.66	5
	CUSTOMER CARE AND CRE ANALYST/SPECIALIST, SR/EXP/PRN	121,683.51	11,534.08		11,873.79	6,792.97	
	GAS OPERATIONS SR. MGR/MANAGER/SUPERVISOR	129,529.99	16,758.14		4,000.00	1,339.25	
	T ASSISTANT/ANALYST/SPECIALIST/SR/EXP/PRN	160,728.00	13,906.61		1,390.83	1,555.22	
	ELECTRIC OPERATIONS SR. MGR/MANAGER/SUPERVISOR	119,814.54	13,700.01	_	66,702.83	1,487.70)
	HUMAN RESOURCES ANALYST/SPECIALIST, SR/EXP/PRN	169,862.16	22,000.18		2,510.00	15,737.24	
	ELECTRIC OPERATIONS ANALYST/SPECIALIST, SR/EXP/PRN	65,004.49	8,964.86		3,690.86	8,934.73	
	GAS OPERATIONS LEAD TECHNICIAN	127,967.40	-	_	93,467.32	-	,
	T SR. MGR/MANAGER/SUPERVISOR	76,672.63	11,110.78		3,772.97	12,206.70)
	STRATEGY & POLICY ASST./TRADER/POLICY ANALYST/SPECIALIST, SR/EXP/PRN	127,350.70	10,866.38	-	2,525.00	1,016.54	
	GAS OPERATIONS SR. MGR/MANAGER/SUPERVISOR	152,310.68	15,685.20	_	3,097.22	805.23	
	ELECTRIC OPERATIONS OPERATOR/DISPATCHER/OPERATOR/SR/EXP/PRN	129,335.80	-	-	133,719.23	-	
	SUPPLY CHAIN/MATERIALS ANALYST/SPECIALIST, SR/EXP/PRN	84,092.82	9,063.45	-	5,124.84	_	
	IT ASSISTANT/ANALYST/SPECIALIST/SR/EXP/PRN	126,145.04	10,894.87	_		5,601.95	5
	ELECTRIC OPERATIONS DIRECTOR/SR. DIRECTOR/CHIEF	192,747.30	80,170.84	23,745.04	140,149.08	-,,,,,,,,,,	
	GAS OPERATIONS LEADER/FOREMAN	127,157.30	-	-	63,217.26		
	GAS OPERATIONS OPERATOR/DISPATCHER	126,015.89		-	57,417.56		
	GENERATION ANALYST/SPECIALIST, SR/EXP/PRN	32,167.20		-	34,239.82		
	ELECTRIC OPERATIONS SR. MGR/MANAGER/SUPERVISOR	152,466.00	16,359.41	-	80,391.88	53.86	5
	GAS OPERATIONS LEADER/CREW/FOREMAN	132,454.54		-	27,440.46	_	
	GAS OPERATIONS PROGRAM/PROJECT MGR/SR/EXP/PRN	144,438.35	12,738.26	-	7,073.49	7,785.75	5
	ELECTRIC OPERATIONS LINEMAN/TROUBLEMAN	122,383.95		-	288,926.77	_	
	IT ASSISTANT/ANALYST/SPECIALIST/SR/EXP/PRN	147,154.36	12,716.13	-	4,435.20	_	
	GAS OPERATIONS ANALYST/SPECIALIST, SR/EXP/PRN	160,776.00	13,912.15	-	986.45	2,840.87	7
	FINANCE AND RISK ASSISTANT/ANALYST/SPECIALIST, SR/EXP/PRN	144,121.04	18,676.05	-	1,200.00	400.00)
	FINANCE AND RISK ASSISTANT/ANALYST/SPECIALIST, SR/EXP/PRN	132,877.64	11,557.51	-	2,650.83	-	
	ELECTRIC OPERATIONS ENGINEER/SR/EXP/PRN	122,751.62		-	3,051.33	195.24	1
	FINANCE AND RISK ASSISTANT/ANALYST/SPECIALIST, SR/EXP/PRN	134,397.25	13,173.72	-	2,500.00	1,685.38	3
	GAS OPERATIONS/FINANCE AND RISK ENGINEER/SR/EXP/PRN	131,916.30	11,393.32		-	2,347.77	7
	ELECTRIC OPERATIONS SR. MGR/MANAGER/SUPERVISOR	168,353.84	17,443.85	-	21,562.56	6,097.66	5
	ELECTRIC OPERATIONS ANALYST/SPECIALIST, SR/EXP/PRN	147,791.96	12,767.83		4,159.20	6,472.34	
	FINANCE AND RISK ASSISTANT/ANALYST/SPECIALIST, SR/EXP/PRN	135,871.82	13,393.90		7,200.00	835.21	1
	T SR. MGR/MANAGER/SUPERVISOR	178,361.16	23,597.15		7,178.30		
	GAS OPERATIONS/FINANCE AND RISK ENGINEER/SR/EXP/PRN	132,726.60	11,320.71	-	50.00		
	GAS OPERATIONS ANALYST/SPECIALIST, SR/EXP/PRN	159,614.35	16,828.64	_	8,295.03	5,809.55	5

ME	INITIALS	OCCUPATION	BASE COMPENSATION PAYMENTS (1)	INCENTIVE PAYMENTS (2)	LONG TERM INCENTIVE PROGRAM PAYMENTS (3)	OTHER PAYMENTS (4)	EXPENSE REIMBURSEMENTS (5)	NOTES
		CUSTOMER CARE AND CRE ANALYST/SPECIALIST, SR/EXP/PRN	168,548.88	21,720.77	3,159.36	-	-	
		GAS/ELECTRIC OPERATIONS SPECIALIST/SR/EXP/PRN	120,012.08	•	-	200.00	-	
		IT ASSISTANT/ANALYST/SPECIALIST/SR/EXP/PRN	133,848.64	11,641.97	-	655.59	-	
		GAS OPERATIONS SR. MGR/MANAGER/SUPERVISOR	179,662.66	18,620.48	-	922.65	15,264.73	
		SUPPLY CHAIN/MATERIALS SR. MGR/MANAGER/SUPERVISOR	168,159.50	21,757.30	7,281.72	16,738.92	763.92	
		CUSTOMER CARE AND CRE ANALYST/SPECIALIST, SR/EXP/PRN	152,709.96	13,390.38	-	1,552.10	442.38	
		CUSTOMER CARE AND CRE ANALYST/SPECIALIST, SR/EXP/PRN	151,547.70	19,612.94	-	4,168.09	561.76	
		ELECTRIC OPERATIONS ANALYST/SPECIALIST, SR/EXP/PRN	186,492.00	24,206.07	-	7,190.17	3,225.63	3
		ELECTRIC OPERATIONS CREW FOREMAN/LEADER	51,489.63	- 11 722 41	-	3,458.97	-	
		IT ASSISTANT/ANALYST/SPECIALIST/SR/EXP/PRN	135,776.04	11,723.61	-	2,700.00	-	
		STRATEGY & POLICY ASST./TRADER/POLICY ANALYST/SPECIALIST, SR/EXP/PRN SHARED SERVICES LAND AGENT/CONSULTANT/SENIOR/EXPERT/PRINCIPAL	66,539.57 48,114.70	13,547.38	-	19,019.58 49,722.25	533.78	
		GAS/ELECTRIC OPERATIONS SPECIALIST/SR/EXP/PRN	125,683.12	•	-	9,133.85	1,671.92	
		IT ASSISTANT/ANALYST/SPECIALIST/SR/EXP/PRN	179,286.96	15,476.55	-	13,551.16	7,359.89	
		CUSTOMER CARE AND CRE ANALYST/SPECIALIST, SR/EXP/PRN	145,170.32	14,243.62	-	125.00	340.06	
		ELECTRIC OPERATIONS SR. MGR/MANAGER/SUPER VISOR	184,385.66	23,749.05	-	21,700.00	2,795.55	
		ELECTRIC OPERATIONS PROGRAM/PROJECT MGR/SR/EXP/PRN	118,451.47	23,747.03		9,661.23	2,773.33	,
		SHARED SERVICES ANALYST/SPECIALIST, SR/EXP/PRN	179,462.50	23,261.98	8,030.88	2,368.92	1,621.95	5
		STRATEGY & POLICY SR. MGR/MANAGER/SUPERVISOR	144,957.04	17,288.39	0,030.88	1,542.76	1,021.93	,
		GAS OPERATIONS ANALYST/SPECIALIST, SR/EXP/PRN	191,637.70	25,173.01		8,862.70	•	
		GAS OPERATIONS ANALYST/SPECIALIST, SR/EXP/PRN GAS OPERATIONS ANALYST/SPECIALIST, SR/EXP/PRN	16,433.00	23,173.01	-	11,197.55		
		ELECTRIC OPERATIONS PROGRAM/PROJECT MGR/SR/EXP/PRN	129,143.20		-	40,678.37	•	
		HUMAN RESOURCES SR. MGR/MANAGER/SUPERVISOR	57,652.42	7,774.26	8,310.24	16,923.61		
		ELECTRIC OPERATIONS ANALYST/SPECIALIST, SR/EXP/PRN	130,578.00	11,291.29	0,310.21	6,138.15	826.56	5
		IT ASSISTANT/ANALYST/SPECIALIST/SR/EXP/PRN	92,178.14	17,927.38	1,988.01	29,834.59	90.00	
		POWER GENERATION SR. MGR/MANAGER/SUPERVISOR	142,853.16	14,809.41	1,700.01	552.08	2,994.89	
		ELECTRIC OPERATIONS ENGINEER/SR/EXP/PRN	126,508.87	11,007.11		27,507.99	2,55 1.05	
		ELECTRIC OPERATIONS ANALYST/SPECIALIST, SR/EXP/PRN	173,796.00	15,038.80	_	500.00	_	
		ELECTRIC OPERATIONS ESTIMATOR/SR/EXP/PRN	119,989.08		_	13,101.86	360.94	1
		GAS OPERATIONS ANALYST/SPECIALIST, SR/EXP/PRN	134,353.66	11,606.88	_		1,036.76	
		STRATEGY & POLICY ASST/TRADER/POLICY ANALYST/SPECIALIST, SR/EXP/PRN	157,057.34	20,355.11	_	3,962.25	186.18	
		GAS OPERATIONS ENGINEER/ASSOC/SR/EXP/PRN	122,776.10	-	-	95,584.99	670.20	
		GAS OPERATIONS COORDINATOR/SR/EXP/PRN	118,485.43	10,933.89	-	12,028.52	1,228.86	
		ELECTRIC OPERATIONS ANALYST/SPECIALIST, SR/EXP/PRN	186,492.00	24,206.07	-	14,519.37	3,337.00)
		FINANCE AND RISK ASSISTANT/ANALYST/SPECIALIST, SR/EXP/PRN	131,668.64	16,797.41	-	1,500.00	3,578.74	
		CUSTOMER CARE AND CRE ANALYST/SPECIALIST, SR/EXP/PRN	163,544.04	21,227.51	-	2,650.00	59.00)
		CUSTOMER CARE INVESTIGATOR/SR/EXP/PRN	52,975.04	4,261.40	-	3,424.18	325.12	2
		GAS OPERATIONS ANALYST/SPECIALIST, SR/EXP/PRN	129,213.23	11,264.91	-		1,481.65	5
		IT ASSISTANT/ANALYST/SPECIALIST/SR/EXP/PRN	153,690.54	13,550.78	-	5,979.94	158.46	5
		IT ASSISTANT/ANALYST/SPECIALIST/SR/EXP/PRN	133,922.76	12,013.43	-	3,682.88	-	
		IT ASSISTANT/ANALYST/SPECIALIST/SR/EXP/PRN	138,423.59	11,912.85	-		-	
		GENERATION ANALYST/SPECIALIST, SR/EXP/PRN	142,322.80	12,301.61	-	25,949.47	1,665.97	7
		STRATEGY & POLICY ASST/TRADER/POLICY ANALYST/SPECIALIST, SR/EXP/PRN	162,790.54	21,092.56	-	1,533.88	451.00)
		GAS OPERATIONS/FINANCE AND RISK ENGINEER/SR/EXP/PRN	140,925.82	12,044.37	-	500.00	2,047.74	1
		ELECTRIC OPERATIONS ENGINEER/ASSOC/SR/EXP/PRN	132,088.31	-	-	18,248.52	-	
		ELECTRIC OPERATIONS LINEMAN/TROUBLEMAN	119,390.78	-	-	151,960.16	186.00)
		POWER GENERATION ANALYST/SPECIALIST, SR/EXP/PRN	137,611.54	11,889.60	-	4,279.00	-	
		ELECTRIC OPERATIONS CREW FOREMAN/LEADER	47,459.15		-	53,589.47	-	
		ELECTRIC OPERATIONS LINEMAN/TROUBLEMAN	124,214.88		-	144,587.46	2,751.11	
		SHARED SERVICES ANALYST/SPECIALIST, SR/EXP/PRN	151,116.00	13,076.27	-	1,507.63	2,177.74	1
		ELECTRIC OPERATIONS LINEMAN/TROUBLEMAN	133,054.74	•	-	83,258.92	-	
		ELECTRIC OPERATIONS ESTIMATOR/SR/EXP/PRN	120,306.01		-	21,382.36	-	
		ELECTRIC OPERATIONS ESTIMATOR/SR/EXP/PRN	116,488.43	•	-	17,615.97	-	
		ELECTRIC OPERATIONS ESTIMATOR/SR/EXP/PRN	88,668.68		-	2,276.34	•	
		GAS OPERATIONS SR. MGR/MANAGER/SUPERVISOR	160,390.47	16,594.40	-	2,000.00	-	
		ELECTRIC OPERATIONS SR. MGR/MANAGER/SUPERVISOR	113,331.87	15,657.65	-	90,427.47	5,209.89	9
		ELECTRIC OPERATIONS LINEMAN/TROUBLEMAN	114,662.90	•	-	110,836.30	•	_
		ELECTRIC OPERATIONS LINEMAN/TROUBLEMAN	119,462.65		-	125,959.86	385.12	
		FINANCE AND RISK SR. MGR/MANAGER/SUPERVISOR	2,015.22	•	-	2,900.62	101.58	
		ELECTRIC OPERATIONS LINEMAN/TROUBLEMAN	116,080.17	-	-	169,254.55	1,533.83	3
		IT ASSISTANT/ANALYST/SPECIALIST/SR/EXP/PRN	137,986.49	11,907.96	-	10,592.00		
		T ASSISTANT/ANALYSTISPECIALIST/SR/EXP/PRN ELECTRIC OPERATIONS ANALYST/SPECIALIST, SR/EXP/PRN GAS OPERATIONS SR. MGR/MANAGER/SU/PERVISOR	137,986.49 121,535.87 150,947.44	11,907.96 - 20,327.03	-	10,592.00 37,680.27 11,978.53	3,297.77 10,267.19	

ME	INITIALS	OCCUPATION	BASE COMPENSATION PAYMENTS (1)	INCENTIVE PAYMENTS (2)	LONG TERM INCENTIVE PROGRAM PAYMENTS (3)	OTHER PAYMENTS (4)	EXPENSE REIMBURSEMENTS (5)	NOTES
		POWER GENERATION ENGINEER/ASSOC/SR/EXP/PRN	142,440.01	12,392.58	-	15,358.13	4,541.9)2
		ELECTRIC OPERATIONS LEAD TECHNICIAN/OPERATOR	126,223.88	-	-	41,873.44	-	
		IT ASSISTANT/ANALYST/SPECIALIST/SR/EXP/PRN	162,151.98	14,847.42	-	13,516.45	165.30	
		CUSTOMER CARE AND CRE SR. PROGRAM/PROJECT MGR/MGR/SUPERVISOR	145,826.38	18,689.68	4,334.22	4,100.00	1,577.4	17
		GAS OPERATIONS LEAD TECHNICIAN/OPERATOR	128,422.65	-	-	65,291.78	-	
		IT SR. MGR/MANAGER/SUPERVISOR	140,128.90	14,351.72	-	-	360.0	00
		ELECTRIC OPERATIONS CREW FOREMAN/LEADER	141,954.39	-	-	64,984.17	-	
		ELECTRIC OPERATIONS LEAD TECHNICIAN/OPERATOR	146,536.98		-	70,347.32	-	
		STRATEGY & POLICY ASST./TRADER/POLICY ANALYST/SPECIALIST, SR/EXP/PRN	129,275.34	11,134.08	-	3,308.88	-	
		GAS OPERATIONS SR. MGR/MANAGER/SUPERVISOR	133,166.38	14,422.40	-	46,987.28	27,237.7	13
		ELECTRIC OPERATIONS ESTIMATOR/SR/EXP/PRN	33,535.80		-	20,795.83	-	
		SAFETY, HEALTH, ECAP & DOT ASSISTANT/ANALYST/SPECIALIST, SR/EXP/PRN	146,650.66	12,669.24	-	3,838.04	5,811.3	88
		GENERATION ANALYST/SPECIALIST, SR/EXP/PRN	27,218.40		-	28,968.50	-	
		ELECTRIC OPERATIONS SR. MGR/MANAGER/SUPERVISOR	147,507.04	15,295.93	-	105,098.59	403.3	34
		ELECTRIC OPERATIONS CREW FOREMAN/LEADER	130,856.15		-	25,915.08	-	
		SAFETY, HEALTH, ECAP & DOT ASSISTANT/ANALYST/SPECIALIST, SR/EXP/PRN	162,716.30	21,085.73	2,978.73	4,873.92	14,102.5	56
		STRATEGY & POLICY ASST./TRADER/POLICY ANALYST/SPECIALIST, SR/EXP/PRN	131,887.83	11,880.63	-	61,564.71	108.8	31
		GAS OPERATIONS CREW FOREMAN/LEADER	118,917.70		-	55,784.04	-	
		ELECTRIC OPERATIONS SR. MGR/MANAGER/SUPERVISOR	181,164.36	29,617.26	4,334.22	17,190.72	5,750.9	01
		GAS OPERATIONS ANALYST/SPECIALIST, SR/EXP/PRN	194,124.82	25,076.73	-	-	2,021.7	19
		ELECTRIC OPERATIONS SR. MGR/MANAGER/SUPERVISOR	148,581.46	15,407.33	-	9,918.56	4,587.2	20
		SUPPLY CHAIN/MATERIALS ANALYST/SPECIALIST, SR/EXP/PRN	132,738.11	12,400.13	-	57,232.95	270.3	88
		GENERATION ANALYST/SPECIALIST, SR/EXP/PRN	185,824.00	24,090.47	-	5,781.85	392.70	70
		SAFETY, HEALTH, ECAP & DOT SR. MGR/MANAGER/SUPERVISOR	212,479.30	27,955.95	6,207.12	5,308.42	7,374.4	14
		CUSTOMER CARE AND CRE SR. MGR./MGR/SUPV/DIR/SR. DIR/CHIEF	227,562.86	79,895.82	36,094.88	6,600.00	2,310.4	10
		IT ASSISTANT/ANALYST/SPECIALIST/SR/EXP/PRN	149,078.54	12,882.40	-	-	3,146.3	32
		ELECTRIC OPERATIONS PROGRAM/PROJECT MGR/SR/EXP/PRN	152,940.00	13,858.73	-	12,134.04	376.6	
		ELECTRIC OPERATIONS DIRECTOR/SR. DIRECTOR/CHIEF	219,511.14	79,293.57	21,530.32	10,800.00	5,013.0)3
		GENERATION OPERATOR/PLANNER/SR	125,653.50	-	-	46,037.69	135.7	12
		ELECTRIC OPERATIONS CREW FOREMAN/LEADER	131,572.90		-	113,658.48	-	
		ELECTRIC OPERATIONS ANALYST/SPECIALIST, SR/EXP/PRN	171,105.00	14,789.75	-	4,686.87	849.0	08
		GAS OPERATIONS SR. MGR/MANAGER/SUPERVISOR	178,385.69	21,524.13	-	-	486.6	68
		GAS OPERATIONS ANALYST/SPECIALIST, SR/EXP/PRN	134,130.17	11,380.17	-	608.90	464.5	52
		ELECTRIC OPERATIONS ANALYST/SPECIALIST, SR/EXP/PRN	128,011.40	11,001.24	-	10,474.20	9,024.0	07
		POWER GENERATION SR. MGR/MANAGER/SUPERVISOR	190,676.84	25,272.41	8,390.61	3,255.46	4,853.8	
		IT PROGRAM/PROJECT MGR/SR/EXP/PRN	132,397.20	11,437.88	-	825.00	2,456.9	94
		ELECTRIC OPERATIONS LINEMAN/TROUBLEMAN	124,890.23		-	93,069.44	_	
		SHARED SERVICES ANALYST/SPECIALIST, SR/EXP/PRN	142,656.00	12,344.20	-	200.00	1,085.6	53
		CUSTOMER CARE AND CRE ANALYST/SPECIALIST, SR/EXP/PRN	91,651.47	11,683.38	-	15,322.89	731.1:	
		ELECTRIC OPERATIONS COORDINATOR/SR/EXP/PRN	130,026.56		-	33,314.27	_	
		T ADMINISTRATOR/SPECIALIST/SR/EXP/PRN	120,707.92	10.957.18	_	4.987.60	216.3	32
		GENERATION ANALYST/SPECIALIST, SR/EXP/PRN	160,776.00	13,912.15	-	2,938.78	2,244.1	
		SUPPLY CHAIN/MATERIALS ANALYST/SPECIALIST, SR/EXP/PRN	123,748.43	10,527.77	_		82.3	
		FINANCE AND RISK ASSISTANT/ANALYST/SPECIALIST, SR/EXP/PRN	140,896.52	16,205.37	-	4,130.00	464.3	
		IT ASSISTANT/ANALYST/SPECIALIST/SR/EXP/PRN	132,666.46	11,470.34	_	-	90.0	
		ELECTRIC OPERATIONS ANALYST/SPECIALIST, SR/EXP/PRN	136,278.29	13,598.54	-		1,221.0	
		CUSTOMER CARE AND CRE ANALYST/SPECIALIST, SR/EXP/PRN	134,579.04	11,645.31	_	455.00	1,085.3	
		GAS OPERATIONS ANALYST/SPECIALIST, SR/EXP/PRN	156,579.41	13,926.70	_	-	12,744.0	
		ELECTRIC OPERATIONS SR. MGR/MANAGER/SUPERVISOR	139,745.50	15,132.70	-		2,468.7	
		ELECTRIC OPERATIONS OPERATOR/DISPATCHER/OPERATOR/SR/EXP/PRN	95,169.05	13,132.70	-	194,103.62	50.0	
		ELECTRIC OPERATIONS ANALYST/SPECIALIST, SR/EXP/PRN	125,527.73		-	36,473.04	-	-
		ELECTRIC OPERATIONS SR. MGR/MANAGER/SUPERVISOR	185,699.72	25,117.16	5,262.48	6,224.58	_	
		GAS OPERATIONS DIRECTOR/SR. DIRECTOR/CHIEF	192,613.34	77,177.34	20,794.47	6,236.46	9,421.3	86
		GAS OPERATIONS ANALYST/SPECIALIST, SR/EXP/PRN	79,870.00	12,035.51		5,813.65	.,	
		ELECTRIC OPERATIONS ENGINEER/ASSOC/SR/EXP/PRN	136,004.54	12,035.51	-	78,270.39	5,288.6	57
		GAS OPERATIONS ENGINEER/ASSOC/SR/EXP/PRN	127,107.00			747.52	5,200.0	
		GAS OPERATIONS SR. MGR/MANAGER/SUPERVISOR	134,927.00	13,967.78	-	44,851.14	4,326.7	74
		CUSTOMER CARE AND CRE SR. PROGRAM/PROJECT MGR/MGR/SUPERVISOR	168,348.24	17,413.48	-	250.00	1,624.3	
		ELECTRIC OPERATIONS SR. MGR/MANAGER/SUPERVISOR	189,454.86	33,078.99	7,298.10	3,000.00	1,024.3.	,2
		GENERATION ANALYST/SPECIALIST, SR/EXP/PRN	189,454.86 137,524.10	11,868.40	7,298.10	3,000.00 884.82		
		OLIVERATION AWALTS 1/ST ECIALIST, SINEAF/FRIN	157,324.10	11,000.40	-		-	
		CUSTOMED CARE AND CRESS. BROCK AM/DROJECT MCD/MCD/SUBERVISOR	121 051 47	12 595 04		10.025.00	10.700 €	6
		CUSTOMER CARE AND CRE SR. PROGRAM/PROJECT MGR/MGR/SUPERVISOR GAS OPERATIONS ANALYST/SPECIALIST, SR/EXP/PRN	131,051.67 122,846.16	13,585.94 12,458.73	-	10,925.00 4,278.52	10,790.6 1,805.7	

NAME	INITIALS	OCCUPATION	BASE COMPENSATION PAYMENTS (1)	INCENTIVE PAYMENTS (2)	LONG TERM INCENTIVE PROGRAM PAYMENTS (3)	OTHER PAYMENTS (4)	EXPENSE REIMBURSEMENTS (5)	NOTES
		CUSTOMER CARE AND CRE SR. PROGRAM/PROJECT MGR/MGR/SUPERVISOR	118,856.02	10,673.02	-	5,976.54	995.08	
		ELECTRIC OPERATIONS ENGINEER/SR/EXP/PRN	150,804.00	13,049.27	-	1,015.00	-	
		ELECTRIC OPERATIONS ANALYST/SPECIALIST, SR/EXP/PRN	105,468.89	10,884.25	-	21,320.57	125.48	
		GAS OPERATIONS SR. MGR/MANAGER/SUPERVISOR	165,043.64	21,359.53	-	-	7,014.08	
		CUSTOMER CARE AND CRE ANALYST/SPECIALIST, SR/EXP/PRN	156,357.16	19,948.14	-	30.00	230.16	
		ELECTRIC OPERATIONS LINEMAN/TROUBLEMAN	119,813.24	•	-	166,776.67		
		GAS OPERATIONS SR. MGR/MANAGER/SUPERVISOR	126,903.91		-	44,531.77	834.10	
		ELECTRIC OPERATIONS CREW FOREMAN/LEADER	140,009.97	-	-	124,900.78	37.77	
		ELECTRIC OPERATIONS ANALYST/SPECIALIST, SR/EXP/PRN	126,154.99	13,162.30	-	316.09	-	
		ELECTRIC OPERATIONS CREW FOREMAN/LEADER	124,935.09	12.005.02	-	125,991.66	1.025.50	
		POWER GENERATION ANALYST/SPECIALIST, SR/EXP/PRN	160,776.00	13,965.03	-	2,468.05	1,036.60	
		ELECTRIC OPERATIONS LINEMAN/TROUBLEMAN ELECTRIC OPERATIONS ANALYST/SPECIALIST, SR/EXP/PRN	63,251.56 148,431.36	•	-	68,018.47 142,522.54	18.00	
		GAS/ELECTRIC OPERATIONS SPECIALIST/SR/EXP/PRN	126,162.28	•	-	40,766.04	992.10	
		GAS OPERATIONS SR. MGR/MANAGER/SUPER VISOR	176,047.66	18,230.66	-	5,259.20	2,316.56	
		GENERAL COUNSEL ANALYST/SPECIALIST, SR/EXP/PRN	145,112.50	12,533.05	-	3,239.20	3,600.39	
		ELECTRIC OPERATIONS ENGINEER/ASSOC/SR/EXP/PRN	131,396.97	12,555.05	-	105,733.17	3,000.39	
		GAS OPERATIONS/FINANCE AND RISK ENGINEER/SR/EXP/PRN	140,000.00	12,082.07	-	400.00	332.20	
		FINANCE AND RISK ASSISTANT/ANALYST/SPECIALIST, SR/EXP/PRN	132,627.02	17,186.57	-	3,200.00	260.00	
		T ASSISTANT/ANALYST/SPECIALIST/SR/EXP/PRN	55,645.96	4,773.23	-	26,983.49	404.26	
		GAS OPERATIONS SR. MGR/MANAGER/SUPERVISOR	174,599.86	22,620.88	•	2,500.00	3,148.43	
		IT ASSISTANT/ANALYST/SPECIALIST/SR/EXP/PRN	136,168.86	11,773.16	_	2,500.00	3,140.43	
		GAS OPERATIONS ANALYST/SPECIALIST, SR/EXP/PRN	145,261.19	12,309.62		100.00	435.03	
		SHARED SERVICES ANALYST/SPECIALIST, SR/EXP/PRN	73,828.73	5,126.92		21,774.72	2,539.82	
		FINANCE AND RISK ASSISTANT/ANALYST/SPECIALIST, SR/EXP/PRN	135,951.80	11,744.95	_	800.00	2,337.62	
		IT ASSISTANT/ANALYST/SPECIALIST/SR/EXP/PRN	106,903.15	10,914.95		5,882.93		
		CUSTOMER CARE AND CRE ANALYST/SPECIALIST, SR/EXP/PRN	157,681.12	20,366.20		7,500.00	792.41	
		FINANCE AND RISK ASSISTANT/ANALYST/SPECIALIST, SR/EXP/PRN	156,398.52	20,166.05	_	4,800.00	4,706.44	
		STRATEGY & POLICY ASST./TRADER/POLICY ANALYST/SPECIALIST, SR/EXP/PRN	137,420.62	11,871.84	-	1,500.00	2,364.10	
		ELECTRIC OPERATIONS ENGINEER/SR/EXP/PRN	135,788.47	11,942.79	-	8,284.46	1,164.54	
		IT ASSISTANT/ANALYST/SPECIALIST/SR/EXP/PRN	143,580.00	12,424.17	-	828.36	_	
		IT SR. MGR/MANAGER/SUPERVISOR	196,781.20	25,500.05	6,548.94	5,000.00	1,393.58	
		ELECTRIC OPERATIONS JOURNEYMAN/TECHNICIAN/SR/EXP/PRN	129,011.88		-	79,475.79	-	
		IT ASSISTANT/ANALYST/SPECIALIST/SR/EXP/PRN	49,601.14	4,833.02	-	10,705.21	-	
		GENERATION ANALYST/SPECIALIST, SR/EXP/PRN	129,380.89	13,293.91	-	20,149.82	1,691.30	
		ELECTRIC OPERATIONS ANALYST/SPECIALIST, SR/EXP/PRN	140,425.04	12,131.40	-	1,500.00	3,217.04	
		IT ASSISTANT/ANALYST/SPECIALIST/SR/EXP/PRN	129,921.95	12,850.93	-	14,274.67	123.36	
		ELECTRIC OPERATIONS ANALYST/SPECIALIST, SR/EXP/PRN	125,784.00	10,884.25	-	110.00	1,297.15	
		GAS OPERATIONS SR. MGR/MANAGER/SUPERVISOR	159,859.28	14,585.41	-	3,384.88	2,545.73	
		GAS OPERATIONS ANALYST/SPECIALIST, SR/EXP/PRN	125,784.00	10,886.88	-	422.79	-	
		SHARED SERVICES LAND AGENT/CONSULTANT/SENIOR/EXPERT/PRINCIPAL	117,131.68	-	-	12,273.80	2,174.33	
		ELECTRIC OPERATIONS OPERATOR/DISPATCHER/OPERATOR/SR/EXP/PRN	117,554.31	-	-	35,657.68		
		FINANCE AND RISK ASSISTANT/ANALYST/SPECIALIST, SR/EXP/PRN	139,368.94	17,937.28	-	5,958.16	2,493.34	
		IT ADMINISTRATOR/SPECIALIST/SR/EXP/PRN	120,455.64	10,921.70	-	4,481.11	111.56	
		ELECTRIC OPERATIONS SR. MGR/MANAGER/SUPERVISOR	146,054.59	17,583.09	-	5,761.60	2,817.02	
		ELECTRIC OPERATIONS ANALYST/SPECIALIST, SR/EXP/PRN	159,690.00	14,351.64	-	24,949.28	14,149.22	
		ELECTRIC OPERATIONS LINEMAN/TROUBLEMAN	131,330.37	-	-	89,364.45	-	
		ELECTRIC OPERATIONS ANALYST/SPECIALIST, SR/EXP/PRN	197,196.00	17,063.63	-	19,733.32	2,630.71	
		ELECTRIC OPERATIONS LINEMAN/TROUBLEMAN	106,665.57	14.750.21	-	53,042.42	64.94	
		ELECTRIC OPERATIONS SR. MGR/MANAGER/SUPERVISOR	142,978.17	14,759.21	-	81,717.42	387.22	
		ELECTRIC OPERATIONS ANALYST/SPECIALIST, SR/EXP/PRN	154,774.00	13,357.09	-	575.00	3,613.40	
		GAS OPERATIONS ANALYST/SPECIALIST, SR/EXP/PRN FINANCE AND RISK ASSISTANT/ANALYST/SPECIALIST, SR/EXP/PRN	158,025.46 133,981.70	13,594.48 11,571.71	-	4,752.52	2,136.72	
					-		796.20	
		IT ASSISTANT/ANALYST/SPECIALIST/SR/EXP/PRN ELECTRIC OPERATIONS ANALYST/SPECIALIST, SR/EXP/PRN	36,672.05 157,392.00	11,659.82 13,583.00	-	59,673.93 6,148.18	9,287.42	
		GAS OPERATIONS ANALYSI/SPECIALISI, SK/EXP/PRN	157,392.00	13,583.00	-	5,321.03	9,287.42 5,873.36	
		GAS OPERATIONS PROGRAM/PROJECT MGR/SR/EAP/PRN GENERAL COUNSEL SENIOR COUNSEL	127,720.73	65,460.52	13,678.37	1,750.00		
		GENERAL COUNSEL SENIOR COUNSEL ELECTRIC OPERATIONS ANALYST/SPECIALIST, SR/EXP/PRN	197,809.81 163,095.40	65,460.52 20,888.71	13,6/8.3/ 5,098.23	1,/50.00	538.13 1,155.98	
		ELECTRIC OPERATIONS ANALYST/SPECIALIST, SR/EXP/PRN CUSTOMER CARE AND CRE ANALYST/SPECIALIST, SR/EXP/PRN	60,841.05	4,244.10	3,098.23	13,212.63		
		SHARED SERVICES ANALYST/SPECIALIST, SR/EXP/PRN	158,706.20	4,244.10 20,427.07	-	2,368.92	92.45	
		ELECTRIC OPERATIONS ANALYST/SPECIALIST, SR/EXP/PRN	2,981.08	20,427.07	-	34,939.69		
		CUSTOMER CARE AND CRE ANALYST/SPECIALIST, SR/EXP/PRN	118,397.76	10,517.65	-	13,863.33	62.78	
		ELECTRIC OPERATIONS ANALYST/SPECIALIST, SR/EXP/PRN	149,686.84	12,931.53	_	2,500.00	1,374.02	
		The state of the s	177,000.04	12,731.33	•	2,500.00	1,374.02	

HALTING OPERATIONS ANALYSISPECIALIST SEREPPENN 19,744.00 12,814.05 7,900.00	4,017.31
TISK MGREMANGESUPERVISIOR ARTEFY, IRLAITH, EACH PA OT ASSISTANTANALYSTSPECIALIST, SREXPIPRN 132,1444 11,120,09 12,1330 20,1832 11,127,24 11,120,09 12,1330 20,1832 11,120,00 13,1511 12,151,00 13,1511 12,151,00 13,151,11 13,151,11 14,151,11 14,151,11 14,151,11 15,151,	7,627.51 361.47 492.08 - - 432.00 - - 14,407.86 - - 10,293.01 1,427.73 18,293.86
SAFETY, HEALTH, EAP & DOTASSITANT/SACLYSTSPECIALIST, SREENPPRN 13,244.44 11,200.9	361.47 492.08 - - 432.00 - - 14,407.86 - 10,293.01 1,427.73 18,293.86 - - 638.55
1.0.0.00 1.0.0.00	361.47 492.08 - - 432.00 - - 14,407.86 - 10,293.01 1,427.73 18,293.86 - - 638.55
TASISTANTANALYSTSPECIALISTS REEXPPEN 19,015.80 20,18.32 1,08.72	361.47 492.08 - - 432.00 - - 14,407.86 - 10,293.01 1,427.73 18,293.86 - - 638.55
BLECTRIC OPERATIONS ANALYSTSPECIALIST, SREXPPRN 15,614200 11,07600	492.08 - - - - - - - - - - - - - - - - - - -
PINANCE AND RISK ASSISTANTAALLYSTSPECIALIST, SREXPPEN 12,800.04 1,107.00	14,407.86
ELECTRIC OPERATIONS ENGINEERASSOCS SEXPPEN 8,33318	14,407.86 - 10,293.01 1,427.73 18,293.86 - 638.55 -
## PRANCE AND RISK ASSISTANTANALYSTSPECIALIST, SREXPPEN STRATEGY & POLICY SR. MORIMANAGRESUPERVISOR 196,99714 25,179.5 11,287.44 22,76	14,407.86 - 10,293.01 1,427.73 18,293.86 - 638.55 -
STRATEGY & POLICY SK MIGRMANAGERSUPERVISOR GENERATION IN STRUCTEON TRAINBURF TECHNICIAN SEEPPRN 124.897 LECTRIC OPERATIONS S. MIGRMANAGERSUPERVISOR 1810772 LAS OPERATIONS S. MIGRMANAGERSUPERVISOR 1810773 SAFETY, HEALTH, ECAP & DOT SR, MIGRMANAGERSUPERVISOR 18151386 23,78879 3,617.82 15,900.00 GENERATION SEM, MIGRMANAGERSUPERVISOR 18151386 23,78879 3,617.82 15,900.00 GENERATION SEM, MIGRMANAGERSUPERVISOR 175,411.36 22,730.83 1,900.00 GENERATION SEM, MIGRMANAGERSUPERVISOR 175,411.36 11,287.46 11,390.46 11,390.46 11,390.46 11,390.46 11,390.46 11,390.46 11,390.46 11,390.46 11,390.47 11,390.4	14,407.86 - 10,293.01 1,427.73 18,293.86 - 638.55 -
SENERATION NNTRUCTOKTEANNERTECHNICLANSKEEXPPRN	14,407.86 - 10,293.01 1,427.73 18,293.86 - 638.55 -
ELCTRIC OPERATIONS S.R. MGRMANAGER.SUPERVISOR	10,293.01 1,427.73 18,293.86 - 638.55 -
DAS OPERATIONS LEADINSPETCING 130,077 2, 2780,79 3,167.82 15,000	10,293.01 1,427.73 18,293.86 - 638.55 -
SAFETY, HEALTH, ECAP & DOTTSR, MGRMANAGGERSUPERVISOR 183,513.86 23,780.79 3,617.82 1,500.00 GENERATION ANALYSTSPECIALIST, SREXPJPRN 173,796.00 15,879.53 6,501.33 1,000.00 GAS OPERATIONS LEADINSPECTOR 173,491.66 22,730.83 6,501.33 1,000.00 FINANCE AND RISK SASISTANTANALYSTSPECIALIST, SREXPJPRN 131,287.86 11,339.04 3 3,000.00 ELECTRIC OPERATIONS LINEMAN/TROUBLEMAN 120,470.88 - 6 3,790.75 GAS OPERATIONS SAN MICRAMANAGERSUPERVISOR 124,773.34 12,914.36 - 38,400.69 ELECTRIC OPERATIONS SAN MALYSTSPECIALIST, SREXPPRN 171,83.86 15,038.80 - 4,887.87 GENERATION ANALYSTSPECIALIST, SREXPPRN 171,183.86 15,038.80 - 4,887.87 GENERATION SISTRUCTORESREXPPERN 153,967.59 12,286.42 - 2,715.72 ELECTRIC OPERATIONS SR. MGRMANAGERSUPERVISOR 115,907.41 - 9,969.88 ELECTRIC OPERATIONS SR. MGRMANAGERSUPERVISOR 115,907.41 - 9,969.88 ELECTRIC OPERATIONS SR. MGRMANAGERSUPERVISOR 18,141.12 17,310.61	1,427.73 18,293.86
SENERATION ANALYSTSPECIALIST, SREXPPRN 173,796.00 15,087.95 18,082.10	1,427.73 18,293.86
FINANCE AND RISK SR. MGR.MANAGER.SUPERVISOR	18,293.86 - 638.55 - -
GAS OPERATIONS LEADINSPECTOR 127,860.63 - 115,507.66 FINANCE AND RISK ASSISTANT/ANALYSTSPECIALIST, SR.EXP.PRN 131,287.86 11,39,04 - 30,000.00 ELECTRIC OPERATIONS LINEMAN/TROUBLEMAN 120,470,88 - - 63,979.75 GAS OPERATIONS S. MGRAMANGERSUPERVISOR 138,727.70 - - 63,979.75 GAS OPERATIONS S. MGRAMANGERSUPERVISOR 144,573.34 12,94.36 - 2,715.72 GENERATION SANALYSTSPECIALIST, SR.EXP.PRN 135,062.96 11,683.94 - 2,715.72 GENERATION SANALYSTSPECIALIST, SR.EXP.PRN 171,183.86 15,038.90 - 4,887.87 GENERATION STRUCTOR SR.EX.PPRN 142,265.90 12,286.42 - 27,531.77 ELECTRIC OPERATIONS ANALYSTSPECIALIST, SR.EX.PPRN 153,987.50 19,976.08 2,199.87 - GAS OPERATIONS SR. MGRAMANGERSUPERVISOR 111,500.27 11,751.17 - - 10,239.87 GAS OPERATIONS SR. MGRAMANGERSUPERVISOR 183,417.12 173,106.1 - 10,239.87 GENERATION SR. MGRAMANGERSUPERVISOR 180,561.6 16,588.85	638.55
FINANCE AND RISK ASSISTANT/ANALYSTSPECIALIST, SR'EXPPRN	-
ELECTRIC OPERATIONS LINEMAN/TROUBLEMAN 120,470.98 -	-
ELECTRIC OPERATIONS CREW FOREMANLEADER 138,727.0 - 63,979.75 GAS OPERATIONS SR. MGRMANAGERSUPERVISOR 124,573.34 1,983.94 - 38,400.69 ELECTRIC OPERATIONS ANALYSTSPECIALIST, SREXPPRN 135,062.96 11,683.94 - 2,715.72 GENERATION ANALYSTSPECIALIST, SREXPPRN 171,183.86 15,038.80 - 4,887.87 GENERATION INSTRUCTOR/SREXPYPRN 142,265.90 12,286.42 - 27,531.77 ELECTRIC OPERATIONS ANALYSTISPECIALIST, SREXPPRN 135,987.50 19,976.08 2,199.87 - GAS OPERATIONS SER MGRMANAGER/SUPERVISOR 111,500.27 11,751.17 - 9,969.88 ELECTRIC OPERATIONS SER MGRMANAGER/SUPERVISOR 183,471.2 17,310.61 - 10,239.87 GAS OPERATIONS SER, MGRMANAGER/SUPERVISOR 184,147.2 17,310.61 - 1,000.00 T SR, MGRMANAGER/SUPERVISOR 184,147.2 17,310.61 - - - GAS OPERATIONS INSK ESK ESKEYPERN 182,084.63 15,088.97 - - - GENERATION SR, MGRMANAGER/SUPERVISOR 156,134.04 20,227.43 </td <td>682.54</td>	682.54
GAS OPERATIONS SR. MGR/MANAGER/SUPERVISOR ELECTRIC OPERATIONS ANALYSTSPECLALIST, SR.EXPJPRN 135,062.96 11,683.94 - 2,715.72 GENERATION ANALYSTSPECLALIST, SR.EXPJPRN 111,83.86 15,083.80 - 4,887.87 GENERATION INSTRUCTOR/SR/EXPJPRN 142,655.90 12,286.42 - 27,531.77 ELECTRIC OPERATIONS ANALYSTSPECLALIST, SR.EXPJPRN 153,987.50 19,976.08 2,199.87 - 36AS OPERATIONS ANALYSTSPECLALIST, SR.EXPJPRN 11,500.27 GAS OPERATIONS SST MGGR/MANGER/SUPERVISOR 11,500.27 GAS OPERATIONS SST MGGR/MANGER/SUPERVISOR 12,094.13 - 10,239.87 GAS OPERATIONS ST, MGGR/MANGER/SUPERVISOR 18,417.12 17,310.61 18,858.55 - 10,000 T SR. MGR/MANAGER/SUPERVISOR 18,906.16 16,588.55 - 10,000 T SR. MGR/MANAGER/SUPERVISOR 19,06.16 16,588.55 - 10,000 T SR. MGR/MANAGER/SUPERVISOR 19,06.16 16,589.39 - 10,000 GENERATION SR, MGR/MANALYSTSPECIALIST, SR/EXPJPRN 15,496 15,000 GENERATION SR, MGR/MANAGER/SUPER VISOR 16,140.14 20,227.43 - 1 GENERATION SR, MGR/MANAGER/SUPER VISOR 16,140.14 20,227.43 - 1 GENERATION SR, MGR/MANAGER/SUPER VISOR 15,000 GENERATION SR, MGR/MANAGER/SUPER VISOR 15,000 15,140.14 20,227.43 - 1 GENERATION SR, MGR/MANAGER/SUPER VISOR 15,140.14 20,227.43 - 2 GENERATION SR, MGR/MANAGER/SUPER VISOR 15,140.14 20,227.43 - 1 GENERATION SR, MGR/MANAGER/SUPER VISOR 15,140.14 20,227.43 - 2 GENERATION SR, MGR/MANAGER/SUPER VISOR 15,140.14 20,227.43 - 2 GENERATION SR, MGR/MANAGER/SUPER VISOR 15,150.80 15,150.80 15,100.00 15,100.00 15,100.00 15,100.00 15,100.00 15,100.00 15,100.00 15,100.00 15,100.00 15,100.00 15,100.00 15,100.00 11,150.11 10,100.00 11,150.11 10,100.00 11,150.11 10,100.00 11,150.11 10,100.00 11,150.11 10,100.00 11,150.00 11,150.00 11,150.00 11,150.00 11,150.00 11,150.00 11,150.00 11,150.00 11,150.00 11,150.00 11,150.00 11,150.00 11,150.00 11,100.00 11,150.00 11,150.00 11,150.00 11,150.00 11,150.00 11,150.00 11,150.00 11,150.00 11,150.00 11,150.00 11,150.00 11,150.00 11,150.00 11,150.00 11,150.00 11,150.00 11,150.00	682.54
ELECTRIC OPERATIONS ANALYST/SPECIALIST, SREXP/PRN 135,062.96 11,683.94 - 2,715.72 GENERATION ANALYST/SPECIALIST, SREXP/PRN 171,183.86 15,038.80 - 4,887.87 GENERATION INSTRUCTOR/SREXP/PRN 142,65.90 12,286.42 - - 2,753.17 ELECTRIC OPERATIONS ANALYST/SPECIALIST, SREXP/PRN 135,987.50 19,976.08 2,199.87 - GAS OPERATIONS SR. MGR/MANAGER/SUPERVISOR 111,500.27 11,751.17 - 9,969.88 ELECTRIC OPERATIONS SR. MGR/MANAGER/SUPERVISOR 168,147.12 17,310.61 - 15,000.00 IT SR. MGR/MANAGER/SUPERVISOR 149,056.16 16,585.85 - - GAS OPERATIONS/FINANCE AND RISK ENGINEER/SREXP/PRN 128,285.00 11,089.39 - 329.30 FINANCE AND RISK ASSISTANT/ANALYST/SPECIALIST, SR/EXP/PRN 156,140.44 20,227.43 - - GENERATION SR. MGR/MANAGER/SUPERVISOR 145,549.96 15,088.97 - 67,570.71 GENERATION SR. MGR/MANAGER/SUPERVISOR 152,084.63 13,126.79 - 67,570.71 GENERATION SR. MGR/MANAGER/SUPERVISOR	682.54
GENERATION ANALYST/SPECIALIST, SR/EXP/PRN 171,183.86 15,038.80 - 4,887.87 GENERATION INSTRUCTOR/SR/EXP/PRN 142,265.90 12,286.42 - 2,7531.77 ELECTRIC OPERATIONS ANALYST/SPECIALIST, SR/EXP/PRN 153,987.50 19,976.08 2,199.87 - GAS OPERATIONS SR. MGR/MANAGER/SUPERVISOR 111,500.27 11,751.17 - 9,969.88 ELECTRIC OPERATIONS SR. MGR/MANAGER/SUPERVISOR 168,147.12 17,310.61 - 10,239.87 GAS OPERATIONS SR. MGR/MANAGER/SUPERVISOR 168,147.12 17,310.61 - 1,500.00 IT SR. MGR/MANAGER/SUPERVISOR 140,056.16 16,585.85 - - GAS OPERATION/SITNANCE AND RISK ENGINEER/SP/RN 182,885.00 11,089.39 - 329.30 FINANCE AND RISK ASSISTANT/ANALYST/SPECIALIST, SR/EXP/PRN 156,134.04 20,227.43 - 67,570.71 GENERATION ANALYST/SPECIALIST, SR/EXP/PRN 152,084.63 13,126.79 - 67,570.71 GENERATION SESTIMATOR/SR/EXP/PRN 152,084.63 13,126.79 - 59,415.81 ELECTRIC OPERATIONS ESTIMATOR/SR/EXP/PRN 126,85	682.54
GENERATION INSTRUCTOR/SR/EXP/PRN 142,265.90 12,286.42 - 27,531.77 ELECTRIC OPERATIONS ANALYST/SPECIALIST, SR/EXP/PRN 153,987.0 19,976.08 2,199.87 - 9,969.88 ELECTRIC OPERATIONS SR. MGR/MANAGER/SUPERVISOR 111,500.27 17,510.61 - 10,239.87 GAS OPERATIONS SR. MGR/MANAGER/SUPERVISOR 123,094.13 - 1	-
ELECTRIC OPERATIONS ANALYST/SPECIALIST, SR/EXP/PRN 153,887.50 19,976.08 2,199.87 - GAS OPERATIONS SR. MGRMANAGER/SUPERVISOR 111,500.27 11,751.17 - 9,969.88 ELECTRIC OPERATIONS SR. MGRMANAGER/SUPERVISOR 123,094.13 - - 10,239.87 GAS OPERATIONS SR. MGRMANAGER/SUPERVISOR 168,147.12 17,310.61 - 1,500.00 T SR. MGR/MANAGER/SUPERVISOR 149,056.16 16,585.85 - - - GAS OPERATIONS/FINANCE AND RISK ENGINEER/SR/EXP/PRN 128,285.00 11,089.39 - 329.30 FINANCE AND RISK ASSISTANT/ANALYST/SPECIALIST, SR/EXP/PRN 156,134.04 20,227.43 - - GENERATION SR. MGR/MANAGER/SUPERVISOR 145,549.96 15,088.97 - 67,570.71 GENERATION ANALYST/SPECIALIST, SR/EXP/PRN 152,084.63 13,126.79 - 67,570.71 GENERATION SESTIMATOR/SR/EXP/PRN 126,859.39 - - - - ELECTRIC OPERATIONS ESTIMATOR/SR/EXP/PRN 124,444.90 - - - 95,415.81 ELECTRIC OPERATIONS LINEMAN/TROUBLEMAN <td></td>	
GAS OPERATIONS SR. MGRMANAGER.SUPERVISOR ELECTRIC OPERATIONS ESTIMATOR.SR.EXPPRN 123,094.13 - 10,239.87 GAS OPERATIONS SR. MGRMANAGER.SUPERVISOR 168,147.12 17,310.61 16,585.85	680.00
ELECTRIC OPERATIONS ESTIMATOR/SR/EXP/PRN 123,094.13 . . 10,239.87	894.32
ELECTRIC OPERATIONS ESTIMATOR:SREXPPRN 123,094.13 - 10,239.87 GAS OPERATIONS SR. MGRMANAGERSUPERVISOR 168,147.12 17,310.61 - 1,500.00 T SR. MGRMANAGERSUPERVISOR 149,056.16 16,585.85 - - GAS OPERATIONS:FINANCE AND RISK ENGINEERS.REXP.PRN 128,285.00 11,089.39 - 329.30 FINANCE AND RISK ASSISTANT/ANALYSTSPECIALIST, SREXP.PRN 156,134.04 20,227.43 - - - GENERATION SR. MGRMANAGERS.UPERVISOR 145,549.96 15,088.97 - 67,570.71 GENERATION ANALYST.SPECIALIST, SR.EX.PPRN 152,084.63 13,126.79 - 22,560.80 ELECTRIC OPERATIONS ESTIMATOR.SREX.PEX.PPRN 126,6859.39 - - 95,415.81 ELECTRIC OPERATIONS ESTIMATOR.SREX.PPRN 124,449.0 - - 95,415.81 ELECTRIC OPERATIONS LINEMAN/TROUBLEMAN 125,770.74 - 43,082.73 CUSTOMER CARE AND CRE ANALYST.SPECIALIST. SR.EX.PPRN 130,133.34 11,248.30 - - CUSTOMER CARE AND CRE ANALYST.SPECIALIST. SR.EX.PPRN 191,133.44 24,781.40 -<	5,899.10
T SR. MGR/MANAGER/SUPERVISOR 149,056.16 16,585.85 - 329.30 FINANCE AND RISK ENGINEER/REP/PRN 156,134.04 20,227.43 GENERATION SR. MASISTANT/ANALYST/SPECIALIST, SR/EXP/PRN 156,134.04 156,134.04 150,888.97 - 67,570.71 GENERATION ANALYST/SPECIALIST, SR/EXP/PRN 152,084.63 13,126.79 - 22,560.80 ELECTRIC OPERATIONS ESTIMATOR/SR/EXP/PRN 124,444.90 - 95,415.81 ELECTRIC OPERATIONS ESTIMATOR/SR/EXP/PRN 124,444.90 - 130,150.17 ELECTRIC OPERATIONS LINEMAN/TROUBLEMAN CUSTOMER CARE AND CRE ANALYST/SPECIALIST, SR/EXP/PRN 19,13,334 11,248.30 - 43,082.73 CUSTOMER CARE AND CRE ANALYST/SPECIALIST, SR/EXP/PRN 19,13,34 ELECTRIC OPERATIONS ANALYST/SPECIALIST, SR/EXP/PRN 17,376.00 15,038.80 - 12,797.34	
GAS OPERATIONS/FINANCE AND RISK ENGINEER/SR/EXP/PRN 128,285.00 11,089.39 - 329.30 FINANCE AND RISK ASSISTANT/ANAL/YST/SPECIALIST, SR/EXP/PRN 156,134.04 20,227.43	5,266.06
FINANCE AND RISK ASSISTANT/ANALYST/SPECIALIST, SR/EXP/PRN 156,134.04 20,227.43	129.80
FINANCE AND RISK ASSISTANT/ANALYST/SPECIALIST, SR/EXP/PRN 156,134.04 20,227.43	3,228.28
GENERATION SR. MGR/MANAGER/SUPERVISOR 145,549,96 152,084,63 13,126.79 152,084,63 13,126.79 152,084,63 13,126.79 152,084,63 13,126.79 152,084,63 13,126.79 152,084,63 152,084,63 152,084,63 152,084,63 152,084,63 152,084,63 152,084,63 152,084,63 152,084,63 152,084,63 152,084,63 152,084,63 152,084,63 152,084,63 152,770,74 152,770,74 152,770,74 152,770,74 152,770,74 152,770,74 152,770,74 152,770,74 152,770,74 153,082,73 153,082,73 153,083,73 154,083,	-
GENERATION ANALYSTSPECIALIST, SR.EXP.PRN 152,084.63 13,126.79 - 22,560.80 ELECTRIC OPERATIONS ESTIMATOR/SRIEXP.PRN 126,445.90 - 95,415.81 ELECTRIC OPERATIONS ESTIMATOR/SRIEX.PPRN 124,444.90 - 6 130,150,17 ELECTRIC OPERATIONS ESTIMATOR/SRIEX.PPRN 125,770.74 - 43,082.73 CUSTOMER CARE AND CRE ANALYSTISPECIALIST, SR/EXP.PRN 191,133.34 11,248.30 - 6 17 CUSTOMER CARE AND CRE ANALYSTISPECIALIST, SR/EXP.PRN 191,133.44 24,781.40 - 6 ELECTRIC OPERATIONS ANALYSTISPECIALIST, SR/EXP.PRN 173,796.00 15,038.80 - 12,797.34	-
ELECTRIC OPERATIONS ESTIMATOR/SR/EXP/PRN 126,859,39 - - 95,415.81 ELECTRIC OPERATIONS ESTIMATOR/SR/EXP/PRN 124,444,90 - - 130,150.17 ELECTRIC OPERATIONS LINEMAN/TROUBLEMAN 125,770.74 - - 43,082.73 CUSTOMER CARE AND CRE ANALYST/SPECIALIST, SR/EXP/PRN 130,133.34 11,248.30 - - T ASSISTANT/ANALYST/SPECIALIST/SR/EXP/PRN 191,133.34 24,781.40 - - ELECTRIC OPERATIONS ANALYST/SPECIALIST, SR/EXP/PRN 173,796.00 15,038.80 - 12,797.34	_
ELECTRIC OPERATIONS ESTIMATOR/SR/EXP/PRN 124,444.90 - - 130,150,17 ELECTRIC OPERATIONS LINEMAN/TROUBLEMAN 125,770.74 - - 43,082.73 CUSTOMER CARE AND CRE ANALYSTSPECIALIST, SR/EXP/PRN 130,133.34 11,248.30 - - IT ASSISTANTIANALYSTSPECIALIST/SR/EXP/PRN 191,133.34 24,781.40 - - ELECTRIC OPERATIONS ANALYST/SPECIALIST, SR/EXP/PRN 173,796.00 15,038.80 - 12,797.34	969.76
ELECTRIC OPERATIONS LINEMAN/TROUBLEMAN 125,770.74 - 43,082.73 CUSTOMER CARE AND CRE ANALYST/SPECIALIST, SR/EXP/PRN 130,133.34 11,248.30 - - T ASSISTANT/ANALYST/SPECIALIST/SR/EXP/PRN 191,133.34 24,781.40 - - ELECTRIC OPERATIONS ANALYST/SPECIALIST, SR/EXP/PRN 173,796.00 15,038.80 - 12,797.34	200.00
CUSTOMER CARE AND CRE ANALYST/SPECIALIST, SR/EXP/PRN 130,133.34 11,248.30 - - - IT ASSISTANT/ANALYST/SPECIALIST/SR/EXP/PRN 191,133.34 24,781.40 - - - ELECTRIC OPERATIONS ANALYST/SPECIALIST, SR/EXP/PRN 173,796.00 15,038.80 - 12,797.34	
IT ASSISTANT/ANALYST/SPECIALIST/SR/EXP/PRN 191,133.34 24,781.40 - - - ELECTRIC OPERATIONS ANALYST/SPECIALIST, SR/EXP/PRN 173,796.00 15,038.80 - 12,797.34	259.46
ELECTRIC OPERATIONS ANALYST/SPECIALIST, SR/EXP/PRN 173,796.00 15,038.80 - 12,797.34	994.86
	-
17, 10, 10, 10, 10, 10, 10, 10, 10, 10, 10	
ELECTRIC OPERATIONS SR. MGR/MANAGER/SUPERVISOR 170,890.50 17,706.68	853.09
GAS OPERATIONS/FINANCE AND RISK ENGINEER/SR/EXPPRN 137,524.20 11,757,53 - 11,028.22	247.81
ELECTRIC OPERATIONS ANALYSTSPECIALIST, SR/EXP/PRN 187,519.16 16,197.30 - 11,156.24	1,766.74
STRATEGY & POLICY ASST/TRADER/POLICY ANALYST/SPECIALIST, SR/EXPPRN 160,370,94 18,465.21 - 3,258.88	420.00
ELECTRIC OPERATIONS ENGINEER/SR/EXPPRN 134.314.00 11.603.96 - 400.00	1,223.35
CUSTOMER CARE AND CRE ANALYST/SPECIALIST, SR/EXP/PRN 105.322.42 10.807.35 - 1.874.19	50.46
COSTORIA GENERATION SR. MGGRANANGER SUPERVISOR 133,888.70 16,348.99 - 3,745.63	347.49
GAS OPERATIONS ANALYSTS PECIALIST, SREXP/PRN 122,788.75 16,436.43	347.49
FINANCE AND RISK SR. MGR/MANGER/SUPERVISOR 144,945.38 17,433.79 - 8,012.80	8,403.19
FINANCE AND KIN SIN MINIMANAUGENSOUTEN FOR STATE OF THE S	
103/19/19 20/19/19 - 22/11/2 20/19/19 - 22/11/2 20/19/19 - 22/11/2 20/19/19 - 2	1,710.71 2,324.98
CUSTOMER CARE AND CRE SR. MGR/MGR/SUPV/DIR/SR. DIR/CHIEF 206,177.80 76,941.44 20,664.51 11,871.44 T ASSISTANT/ANALYST/SPECIALIST/SR/EXP/PRN 147,827.29 12,782.58 - -	3,654.10
GENERATION SR. MGR.MANAGER.SUPERVISOR 192,362.14 24,901.42 4,692.42 21,820.92	491.96
GAS OPERATIONS LEAD TECHNICIAN/OPERATOR 118,443.75 - 101,822.56	18,461.27
ELECTRIC OPERATIONS CREW FOREMAN/LEADER 131,105.49 - 91,861.94	18,461.27
ELECTRIC OPERATIONS CREW FOREMAN/LEADER 134,818.30 - 85,064.49	
ELECTRIC OPERATIONS ANALYST/SPECIALIST, SR/EXP/PRN 144,546.18 18,555.53 - 3,100.00	18,461.27 - 170.48
CUSTOMER CARE AND CRE ANALYST/SPECIALIST, SR/EXP/PRN 125,406.00 10,851.54 - 4,472.20	18,461.27 - 170.48 - 129.00
STRATEGY & POLICY ASST_TRADER_POLICY ANALYST-SPECIALIST, SR_EXPPRN 150,609.16 19.519.41 - 1,008.88	18,461.27 - 170.48
GENERAL COUNSEL ATTORNEY 136,482.66 11,632.91 - 1,500.00	18,461.27 - 170.48 - 129.00 2,435.20
STRATEGY & POLICY SR. MGR/MANAGER/SUPERVISOR 170,164.96 22,050.97 - 1,257.68	18,461.27 - 170.48 - 129.00

LAST NAME	INITIALS	OCCUPATION	BASE COMPENSATION PAYMENTS (1)	INCENTIVE PAYMENTS (2)	LONG TERM INCENTIVE PROGRAM PAYMENTS (3)	OTHER PAYMENTS (4)	EXPENSE REIMBURSEMENTS (5)	NOTES
		CUSTOMER CARE AND CRE ANALYST/SPECIALIST, SR/EXP/PRN	141,321.14	12,212.06	-	25.00	1,645.07	
		T SR. MGR/MANAGER/SUPERVISOR	151,736.86	15,728.28	-	4,261.20	764.04	
		ELECTRIC OPERATIONS ANALYST/SPECIALIST, SR/EXP/PRN	152,120.50	15,761.85	-	155,668.16	3,090.78	
		POWER GENERATION ANALYST/SPECIALIST, SR/EXP/PRN	152,714.00	13,179.29	-	2,674.84	3,172.36	
		T ASSISTANT/ANALYST/SPECIALIST/SR/EXP/PRN	138,447.02	11,966.91	-	-	-	
		ELECTRIC OPERATIONS CREW FOREMAN/LEADER	134,879.41		-	23,272.53	-	
		ELECTRIC OPERATIONS LINEMAN/TROUBLEMAN	87,863.56		-	181,633.58	-	
		CUSTOMER CARE AND CRE SR. PROGRAM/PROJECT MGR/MGR/SUPERVISOR	131,684.50	13,655.19	-	24,586.75	4,438.68	
		ELECTRIC OPERATIONS ANALYST/SPECIALIST, SR/EXP/PRN	53,087.49	1,778.21	-		378.68	

(1) BASE COMPENSATION PAYMENTS includes base compensation, workers compensation and long-term disability payments. Amounts disclosed represent actual base compensation received during the reporting year, net of any amounts repaid as a result of being overpaid during the prior reporting year. If disclosed base compensation is below \$125,000, one, or more, of the following explanations apply: a) employee was employed for a portion of the year and their base salary to exceed \$125,000; c) the employee whose annualized salary exceeds \$125,000; d) the includes employee whose annualized salary exceed \$125,000; and/or e) the employee whose annualized salary exceed \$125,000. Additionally, if an employee with base compensation that exceeded \$125,000 eased employment on 12/31 of the prior year, but received final payments, including, but not limited to, incentive awards, severance, and restricted stock, they are disclosed above.

- (2) INCENTIVE PAYMENTS includes Short Term Incentive Program payments.
- (3) LONG TERM INCENTIVE PROGRAM PAYMENTS includes savings fund plan excesses, restricted stock units and performance shares.
- (4) OTHER PAYMENTS includes performance rewards, payment for unused vacation, imputed income (other than relocation imputed income), shift scheduling premiums, relocation expenses, transitional leave, severance and other miscellaneous amounts. Payments for temporary living expenses are not included in the amounts listed above.
- (5) EXPENSE REIMBURSEMENTS do not include travel-related charges (primarily airfare) paid directly by Pacific Gas and Electric Company to the provider.
- (6) Employee moved to or from an affiliated company during 2019. Full year compensation data shown.

PACIFIC GAS AND ELECTRIC COMPANY PAYMENTS TO ATTORNEYS WHO ARE EMPLOYEES FOR THE YEAR ENDED DECEMBER 31, 2019

LAST NAME	INITIALS	OCCUPATION	BASE COMPENSATION PAYMENTS (1)	INCENTIVE PAYMENTS (2)	LONG TERM INCENTIVE PROGRAM PAYMENTS (3)	OTHER PAYMENTS (4)	EXPENSE REIMBURSEMENTS (5)	NOTES
		GENERAL COUNSEL SENIOR COUNSEL	212,942.00	77,887.49	21,208.54	-	2,897.13	
		GENERAL COUNSEL	73,738.64	4,584.19	-	465.00	1,965.23	
		GENERAL COUNSEL SENIOR COUNSEL	226,723.00	79,796.26	23,392.00	750.00	378.41	
		GENERAL COUNSEL MANAGING COUNSEL/ASSISTANT GENERAL COUNSEL	257,949.34	113,998.66	28,713.48	5,193.40	1,186.72	
		GENERAL COUNSEL MANAGING COUNSEL/ASSISTANT GENERAL COUNSEL	238,741.46	92,529.17	25,444.96	6,477.65	2,591.05	
		GENERAL COUNSEL ATTORNEY GENERAL COUNSEL CHIEF COUNSEL	86,185.99 225,294.80	11,448.50 79,594.74	24,754.00	18,381.44 3,000.00	440.75 1,915.75	
		GENERAL COUNSEL CHIEF COUNSEL GENERAL COUNSEL ATTORNEY	136,482.68		24,/54.00			
		GENERAL COUNSEL ATTORNET GENERAL COUNSEL SENIOR COUNSEL	176,175.17	11,632.91 64,628.88	14,443.91	1,000.00 1,000.00	435.63 538.13	
		GENERAL COUNSEL MANAGING COUNSEL/ASSISTANT GENERAL COUNSEL	279,882.96	118,609.76	29,270.22	1,000.00	440.75	
		GENERAL COUNSEL COUNSEL	173,054.35	22,031.62	27,270.22	47,000.00	1,379.02	
		GENERAL COUNSEL SENIOR COUNSEL	4,038.84	22,031.02	42,213.64	32,179.72	1,577.02	
		GENERAL COUNSEL COUNSEL	52,837.80	8,473.06	-	16,999.70	145.68	
		GENERAL COUNSEL CHIEF COUNSEL	222,999.96	79,331.85	25,372.52	3,546.38	452.75	
		GENERAL COUNSEL CHIEF COUNSEL	173,741.46	48,244.15	16,518.58	_	2,819.50	
		GENERAL COUNSEL SENIOR COUNSEL	3,749.75		· -	2,135.96	_	
		GENERAL COUNSEL COUNSEL	185,143.50	23,995.15	_	12,000.00	440.75	
		GENERAL COUNSEL MANAGING COUNSEL/ASSISTANT GENERAL COUNSEL	268,179.48	116,182.87	38,455.32	1,118.04	1,327.26	
		GENERAL COUNSEL CHIEF COUNSEL	256,916.86	83,969.81	28,460.26	3,500.00	575.65	
		GENERAL COUNSEL SENIOR COUNSEL	222,507.46	79,209.51	23,273.58	2,001.27	1,260.74	
		GENERAL COUNSEL CHIEF COUNSEL	209,414.36	77,411.47	19,535.33		1,258.22	
		GENERAL COUNSEL SENIOR COUNSEL	206,595.16	77,014.09	20,706.46	1,500.00	703.35	
		GENERAL COUNSEL SENIOR COUNSEL	196,516.39	65,245.32	12,782.87	1,000.00		
		GENERAL COUNSEL SENIOR COUNSEL	211,998.04	77,711.75	14,735.06	2,588.85	3,052.61	
		GENERAL COUNSEL ATTORNEY	55,572.24	-	-	-	-	
		GENERAL COUNSEL CHIEF COUNSEL	184,151.64	63,528.09	18,695.95	-	440.75	
		GENERAL COUNSEL MANAGING COUNSEL/ASSISTANT GENERAL COUNSEL	310,121.85	124,591.66	41,798.36	4,137.76	6,137.96	(7)
		GENERAL COUNSEL MANAGING COUNSEL/ASSISTANT GENERAL COUNSEL	274,689.14	117,532.74	36,973.32	4,500.00	508.32	
		GENERAL COUNSEL SENIOR COUNSEL	206,315.64	76,830.22	18,793.15	2,000.00	392.58	
		GENERAL COUNSEL MANAGING COUNSEL/ASSISTANT GENERAL COUNSEL	235,825.50	92,461.30	24,964.45	4,000.00	2,778.60	
		GENERAL COUNSEL CHIEF COUNSEL	253,820.66	83,546.48	27,562.44	3,360.00	598.30	
		GENERAL COUNSEL SENIOR COUNSEL	139,998.67	64,057.28	13,105.25	11,601.03	1,046.92	
		GENERAL COUNSEL ATTORNEY	126,238.78	10,688.20	- 10 702 15	2,234.93	1,339.66	
		GENERAL COUNSEL SENIOR COUNSEL GENERAL COUNSEL SENIOR COUNSEL	212,071.32	77,725.56	18,793.15	10,000.00 1,000.00	3,341.69	
		GENERAL COUNSEL SENIOR COUNSEL GENERAL COUNSEL SENIOR COUNSEL	210,579.58 160,981.31	77,270.25 83,118.68	24,113.75 16,021.52	26,782.38	1,168.12 666.28	
		GENERAL COUNSEL SENIOR COUNSEL GENERAL COUNSEL SENIOR COUNSEL	72,351.28	17,572.25	17,853.81	20,762.36	440.75	
		GENERAL COUNSEL CHIEF COUNSEL	287,346.96	89,699.41	22,726.10	7,902.04	440.73	
		GENERAL COUNSEL CHIEF COUNSEL	260,507.14	84,466.07	28,551.65	1,279.20	2,922.37	
		GENERAL COUNSEL SENIOR VICE PRESIDENT	516,032.62	,	102,833.63	26,860.00	827.98	(6)
		GENERAL COUNSEL CHIEF COUNSEL	221,723.20	79,093.05	9,116.19	3,835.50	4,059.95	
		GENERAL COUNSEL MANAGING COUNSEL/ASSISTANT GENERAL COUNSEL	311,224.70	126,830.14	32,867.55	12,982.46	4,072.74	
		GENERAL COUNSEL SENIOR COUNSEL	184,244.63	58,418.82	17,181.25	3,086.00	736.69	
		GENERAL COUNSEL MANAGING COUNSEL/ASSISTANT GENERAL COUNSEL	290,463.50	120,803.80	37,956.66	4,120.40	5,733.40	
		GENERAL COUNSEL CHIEF COUNSEL	298,874.04	113,836.49	30,958.00	11,954.96	1,332.25	
		GENERAL COUNSEL SENIOR COUNSEL	203,928.26	76,208.48	-	1,969.43	566.13	
		GENERAL COUNSEL CHIEF COUNSEL	271,748.36	86,024.86	24,053.53	2,415.00	6,090.78	
		GENERAL COUNSEL SENIOR COUNSEL	198,058.59	78,347.77	14,795.31	26,896.50	-	
		GENERAL COUNSEL SENIOR COUNSEL	215,708.36	78,258.10	21,190.03	802.88	3,133.03	
		GENERAL COUNSEL SENIOR COUNSEL	135,855.98	42,992.68	22,031.01	1,332.80	519.75	
		GENERAL COUNSEL CHIEF COUNSEL	224,472.96	79,485.25	24,368.83	4,000.00	8,497.81	
		GENERAL COUNSEL CHIEF COUNSEL	227,506.00	79,839.97	23,386.84	4,100.50	1,991.46	
		GENERAL COUNSEL ATTORNEY	130,374.73	11,015.30	-	-	132.12	
		GENERAL COUNSEL SENIOR COUNSEL	157,100.36	77,038.53	16,293.23	30,685.93	440.75	
		GENERAL COUNSEL SENIOR COUNSEL	210,584.46	77,569.38	19,115.53	2,415.00	1,149.27	
		GENERAL COUNSEL CHIEF COUNSEL	265,577.40	106,185.14	28,083.38	9,295.21	1,335.56	
		GENERAL COUNSEL COUNSEL	172,864.29	22,340.35	-	10,750.00	1,131.01	
		GENERAL COUNSEL SENIOR COUNSEL	200,256.80	76,359.93	11,184.57	750.00	392.58	
		GENERAL COUNSEL CHIEF COUNSEL	247,224.30	82,634.59	21,987.36	2,000.00	1,634.85 873.65	
		GENERAL COUNSEL SENIOR COUNSEL	223,062.54	79,266.09	20 204 00	3,750.00		
		GENERAL COUNSEL CHIEF COUNSEL GENERAL COUNSEL SENIOR COUNSEL	219,749.00 206,778.50	78,828.26 77,005.98	20,204.98 18,575.17	125.00 750.00	392.58 32,372.91	
		GENERAL COUNSEL SENIOR COUNSEL GENERAL COUNSEL ATTORNEY	206,778.50 22,250.80	//,005.98	18,5/5.17		32,372.91 440.75	
		GENERAL COUNSEL ATTORNEY GENERAL COUNSEL SENIOR COUNSEL	123,282.31	77,251.45	20,684.60	3,086.86 51,653.87	645.75	
		GENERAL COUNSEL SENIOR COUNSEL GENERAL COUNSEL SENIOR COUNSEL	171,784.16	52,153.78	16,921.07	1,000.00	440.75	
			,.01.10	,	10,721.07	-,5.00	110.75	

PACIFIC GAS AND ELECTRIC COMPANY PAYMENTS TO ATTORNEYS WHO ARE EMPLOYEES FOR THE YEAR ENDED DECEMBER 31, 2019

LAST NAME IN	NITIALS OCCUPATION	BASE COMPENSATION PAYMENTS (1)	INCENTIVE PAYMENTS (2)	LONG TERM INCENTIVE PROGRAM PAYMENTS (3)	OTHER PAYMENTS (4)	EXPENSE REIMBURSEMENTS (5)	NOTES
	GENERAL COUNSEL ATTORNEY	41,142.86	-		41,113.91	-	
	GENERAL COUNSEL CHIEF COUNSEL	298,404.96	91,424.24	30,098.87	16,402.87	1,750.67	
	GENERAL COUNSEL SENIOR COUNSEL	126,673.40	41,724.42	19,317.15	4,065.00	440.75	
	GENERAL COUNSEL	135,334.45	28,486.35	7,445.97	18,176.57	-	
	GENERAL COUNSEL MANAGING COUNSEL/ASSISTANT GENERAL COUNSEL	299,670.70	122,672.15	26,962.62	26,500.00	1,777.13	
	GENERAL COUNSEL CHIEF COUNSEL	287,331.96	89,697.25	22,530.58	8,153.59	-	
	GENERAL COUNSEL SENIOR COUNSEL	197,809.81	65,460.52	13,678.37	1,750.00	538.13	
	GENERAL COUNSEL ATTORNEY	136,482.66	11,632.91	-	1,500.00	1,360.85	

The amounts disclosed above represent the total payments and expense reimbursements made to attorneys employed by Pacific Gas and Electric Company ("PG&E"). This includes attorneys that were hired, retired, ceased employment, or moved to non-attorney positions during the current year. Attorneys employed by the parent company of PG&E, PG&E Corporation, are listed on Attachment A of this report.

BASE COMPENSATION, INCENTIVE, and OTHER payments were primarily charged to account 920.0 and allocated as follows:

Electric	13,320,501.68
Gas	6,489,881.55
Total	19,810,383.23

- (1) BASE COMPENSATION PAYMENTS includes base compensation, workers compensation and long-term disability payments. Amounts disclosed represent actual base compensation received during the reporting year, net of any amounts repaid as a result of being overpaid during the prior reporting year.
- (2) INCENTIVE PAYMENTS includes Short Term Incentive Program payments.
- (3) LONG TERM INCENTIVE PROGRAM PAYMENTS were primarily charged to account 426.5 and includes savings fund plan excesses, restricted stock units and performance shares.
- (4) OTHER PAYMENTS includes performance rewards, payment for unused vacation, imputed income (other than relocation imputed income), shift scheduling premiums, relocation expenses, transitional leave, severance and other miscellaneous amounts. Payments for temporary living expenses are not included in the amounts listed above.
- (5) EXPENSE REIMBURSEMENTS were primarily charged to account 921.0 and do not include travel-related charges (primarily airfare) paid directly by Pacific Gas and Electric Company to the provider.
- (6) Employee moved to or from an affiliated company during 2019. Full year compensation data shown.
- (7) Employee transferred out of the General Counsel line of business during 2019. The occupation reflects this employee's title prior to the transfer out. Full year compensation data shown.

NAME	ACCOUNT	ELECTRIC AMOUNT (\$)	GAS AMOUNT (\$)	COMMON AMOUNT (\$)	ACCOUNT TOTAL (\$)	VENDOR TOTAL (\$)
ALLEN MATKINS LECK GAMBLE & MALLORY LLP	539.0	4,700.50		-	4,700.50	
	742.0 923.0	27,781.89	177,550.91 13,535.61	-	177,550.91 41,317.50	
	930.2	26,205.11	12,767.39	-	38,972.50	262,541.41
ALVARADOSMITH	923.0	4,800.55	2,338.87	-	7,139.42	7,139.42
AMANDA C LEWIS ATTORNEY AT LAW INC	583.0	4,284.00	-	-	4,284.00	
	588.0	127,953.50		-	127,953.50	
	742.0 908.0	326,667.28	8,984.50 62,222.33	-	8,984.50 388,889.61	
	923.0 930.2	227,811.47 18,443.60	110,992.03 8,985.90	-	338,803.50 27,429.50	
	561.2	61,523.00	-	-	61,523.00	957,867.61
ARGUEDAS CASSMAN & HEADLEY LLP	923.0	98,826.75	48,149.38	-	146,976.13	146,976.13
ARMBRUSTER GOLDMSITH & DELVAC LLP	930.2	23,598.82	11,497.59		35,096.41	
	SAP Clearing*			1,042.50	1,042.50	36,138.91
BAKER & HOSTETLER LLP	923.0	11,488,850.10	5,597,482.59	-	17,086,332.69	17,086,332.69
BARG COFFIN LEWIS & TRAPP LLP	539.0	28,081.50	_	-	28,081.50	
	742.0	-	277,129.99	-	277,129.99	
	923.0 930.2	3,065.47 9,065.97	1,493.53 4,417.03	-	4,559.00 13,483.00	323,253.49
BERMAN AND TODDERUD PLLP	923.0	476,305.25	232,060.68		708,365.93	708,365.93
BEVINSLAW PROFESSIONAL CORPORATION	923.0	251.48	122.52	_	374.00	374.00
BOERSCH SHAPIRO LLP	923.0	7,735.65	3,768.89		11.504.54	11,504.54
BOXER & GERSON LLP	923.0	2,283.13	1,112.37		3,395.50	3,395.50
BRAYTON PURCELL LLP	923.0	941.36	458.64	_	1,400.00	1,400.00
		941.30	438.04	-		1,400.00
BROWN RUDNICK LLP	426.5 923.0	- 16,177.27	7,881.73	3,118.00	3,118.00 24,059.00	27,177.00
BRYAN K LEISER LAW OFFICES OF BRYAN K LEISER	923.0	4,434.68	2,160.64	-	6,595.32	6,595.32
BURKE WILLIAMS & SORENSON LLP	930.2	625,780.98	304,886.74	-	930,667.72	930,667.72
CASTELLON & FUNDERBURK LLP	742.0	-	7,315.00	-	7,315.00	
	923.0	1,741.52	848.48	-	2,590.00	9,905.00
CHOU LAW GROUP LLP	923.0	12,205.64	5,946.71	-	18,152.35	18,152.35
CHRISTOPHER J GONZALEZ DBA CJG LEGAL	923.0	139.86	68.14	-	208.00	208.00
CLARENCE DYER & COHEN LLP	923.0	721,597.34	351,569.44	-	1,073,166.78	1,073,166.78
COBLENTZ PATCH DUFFY & BASS LLP	426.5 539.0	453,440.46	-	59,586.07	59,586.07 453,440.46	
	742.0	-	4,859.76	-	4,859.76	
	923.0 930.2	471,270.68 44,704.42	229,607.79 21,780.44		700,878.47 66,484.86	1,285,249.62
COLE FISHER BOSQUEZ-FLORES COLE & OKEEFE INC.	923.0	1,126.27	548.73	-	1,675.00	1,675.00
COLEMAN CHAVEZ & ASSOCIATES LLP	923.0	409,531.27	199,527.73	-	609,059.00	609,059.00
COX CASTLE & NICHOLSON LLP	742.0	-	29,164.10	-	29,164.10	29,164.10
CRAVATH SWAINE & MOORE LLP	923.0	43,754,431.94	21,317,596.51	-	65,072,028.45	65,072,028.45
DAVIS POLK & WARDWELL LLP	923.0	7,794.32	3,797.48	-	11,591.80	11,591.80
DAY CARTER & MURPHY LLP	539.0	5,760.00	-	-	5,760.00	
	557.0 930.2	2,745.00	4 920 62	-	2,745.00	22 220 00
		9,894.37	4,820.63	-	14,715.00	23,220.00
DURIE TANGRI LLP	923.0	120,722.78	58,817.34	-	179,540.12	179,540.12
EASON & TAMBORNINI ALC	923.0	762.05	371.28	-	1,133.33	1,133.33
EBBIN MOSER + SKAGGS LLP	923.0 930.2	12,326.10 11,033.04	6,005.40 5,375.42	-	18,331.50 16,408.46	34,739.96
ERICKSEN ARBUTHNOT KILDUFF DAY & LINDSTROM INC	923.0	20,784.28	10,126.31	-	30,910.59	30,910.59
FARBER & COMPANY ATTORNEYS PC	923.0	1,344.80	655.20	-	2,000.00	2,000.00
FARELLA BRAUN & MARTEL LLP	426.5 923.0	- 58,412.22	28,459.03	3,804.90	3,804.90 86,871.25	90,676.15
FERCHLAND LAW PC	923.0	682.49	332.51	-	1,015.00	1,015.00
FETTNER & LEMMON INC	923.0	1,143.08	556.92	-	1,700.00	1,700.00
FLESHER SCHAFF & SCHROEDER INC	923.0	15,159.93	7,386.07	_	22,546.00	22,546.00
FLUSS & WILLIAMS	923.0	907.74	442.26	-	1,350.00	1,350.00
					,	,

NAME	ACCOUNT	ELECTRIC AMOUNT (\$)	GAS AMOUNT (\$)	COMMON AMOUNT (\$)	ACCOUNT TOTAL (\$)	VENDOR TOTAL (\$)
FRIEDMAN & SPRINGWATER LLP	923.0	45,888.06	22,357.12	-	68,245.18	68,245.18
FUTTERMAN DUPREE DODD CROLEY MAIER LLP	923.0	1,143.08	556.92	-	1,700.00	1,700.00
GARY J HILL LAW OFFICES OF GARY J HILL	923.0	645.50	314.50	-	960.00	960.00
GHITTERMAN GHITTERMAN AND FELD	923.0	322.75	157.25	-	480.00	480.00
GORDON-CREED KELLEY HOLL & SUGERMAN LLP	923.0	86,140.54	41,968.54	-	128,109.08	128,109.08
GOUGH & HANCOCK LLP	923.0	478,440.52	233,101.01	-	711,541.53	711,541.53
GREENBERG TRAURIG LLP	524.0 588.0	1,050.00 137,600.03	-	-	1,050.00 137,600.03	
	923.0	19,541.63	9,520.87	-	29,062.50	167,712.53
GROOM LAW GROUP CHARTERED	923.0	659,620.86	321,373.88	-	980,994.74	980,994.74
HANNA BROPHY MACLEAN MCLEER & JENSEN LLP	923.0	3,768.13	1,835.87	-	5,604.00	5,604.00
HANSON BRIDGETT LLP	426.5 923.0	40,277.88	19,623.77	892.50	892.50 59,901.65	
	930.2	77,940.95	37,973.65	-	115,914.60	176,708.75
HARRIS WILTSHIRE & GRANNIS LLP	923.0	72,787.97	35,463.03	-	108,251.00	108,251.00
HELENA S YOUNOSSI YOUNOSSI LAW	923.0	815.28	397.22	-	1,212.50	1,212.50
HORVITZ & LEVY LLP	923.0	44,435.29	21,649.31	-	66,084.60	66,084.60
HUANG YBARRA GELBERG & MAY LLP	923.0	108,698.36	52,958.93	-	161,657.29	161,657.29
HUNTON ANDREW KURTH LLP	923.0	513,570.99	250,216.95	-	763,787.94	763,787.94
HWANG LAW GROUP LLP	859.0 923.0	1,997.03	10,157.95 972.97	-	10,157.95 2,970.00	
	930.2	96,978.59	47,248.93	-	144,227.52	157,355.47
JACKSON LEWIS PC	923.0	34,732.80	16,922.18	-	51,654.98	51,654.98
JENNER & BLOCK LLP	923.0	4,685,755.40	2,282,946.86	-	6,968,702.26	6,968,702.26
JENNIE LEE LAW OFFICES OF JENNIE LEE	923.0	259,387.72	126,376.28	-	385,764.00	385,764.00
JO LYNN LAMBERT LAMBERT LAW	539.0 588.0	2,448.95 1,750.00	-	-	2,448.95 1,750.00	
	923.0 930.2	57,349.01 287,469.24	27,941.01 140,057.88	-	85,290.02 427,527.12	
	SAP Clearing*	287,409.24	140,037.88	2,190.40	2,190.40	519,206.49
JOHN H KENNEY	923.0 930.2	20,266.14 4,201.16	9,873.86 2,046.84	-	30,140.00 6,248.00	36,388.00
JON CARL MARLOWE DBA LAW OFFICE OF JON MARLOWE	923.0	1,739.83	847.67		2,587.50	2,587.50
JOSEPH BOZANT KATZAKIAN LAW OFFICES OF BO KATZAKIAN	923.0	1,470.87	716.63		2,187.50	2,187.50
KANE & KIMBALL LLP	923.0	320,178.85	155,994.33		476,173.18	476,173.18
KELLER & BENVENUTTI LLP	923.0	1,126,389.82	548,788.38		1,675,178.20	
	930.2	9,101.31	4,434.23	-	13,535.54	1,688,713.74
KENDALL BRILL & KELLY LLP	923.0	140,892.51	68,644.23	-	209,536.74	209,536.74
KING & SPALDING LLP	923.0	606,758.21	295,618.66	-	902,376.87	902,376.87
KRONENBERG LAW PC	923.0	32,466.59	15,818.06	-	48,284.65	48,284.65
LATHAM & WATKINS	426 742.0	-	- 77,647.00	50,000.00	50,000.00 77,647.00	
	923.0	859.33	418.67	-	1,278.00	128,925.00
LAW OFFICE OF J DREW PAGE	426.5 742.0	-	5,831.50	27,071.28	27,071.28 5,831.50	32,902.78
LAW OFFICE OF KOLLITZ & KOLLITZ LLP	923.0	85,547.33	41,679.52		127,226.85	127,226.85
LAW OFFICES OF JENNIFER L DODGE INC	923.0	12.889.23	6,279.77		19,169.00	19,169.00
LAW OFFICES OF JOHN KAGEL	923.0	1,176.70	573.30		1,750.00	1,750.00
LAW OFFICES OF JOSEPH T TODOROFF PC	923.0				2,400.00	2,400.00
LAW OFFICES OF JUSEPH 1 TODOROFF PC LAW OFFICES OF LUCINDA L STORM ESQ	923.0	1,613.76 391,039.46	786.24 190,518.34	-	581,557.80	581,557.80
LEE LAW OFFICES	923.0	15,538.52	7,570.53	•	23,109.05	561,557.60
ALLES ALLES CALL ACTION	930.2	20,157.46	9,820.92	-	29,978.38	53,087.43
LIMNEXUS LLP	923.0	89,680.96	43,693.46	-	133,374.42	133,374.42
LINCOLN INTERNATIONAL LP LINCOLN PARTNERS ADVISORS LLC	923.0	3,549,945.94	1,729,569.13	-	5,279,515.07	5,279,515.07
LINDSEY HOW DOWNING	923.0 930.2	44,108.76 87,210.25	21,490.24	-	65,599.00	
	930.2 SAP Clearing*	87,210.25 -	42,489.69	5,635.00	129,699.94 5,635.00	200,933.94
LITTLER MENDELSON PC	923.0	237,356.10	115,642.26	-	352,998.36	352,998.36

NAME	ACCOUNT	ELECTRIC AMOUNT (\$)	GAS AMOUNT (\$)	COMMON AMOUNT (\$)	ACCOUNT TOTAL (\$)	VENDOR TOTAL (\$)
MANATT PHELPS & PHILLIPS LLP	923.0	9,700.71	4,726.29	-	14,427.00	14,427.00
MARIO A MOYA LAW OFFICE OF MARIO A MOYA	923.0	15,362.66	7,484.84	-	22,847.50	22,847.50
MARK BECK LAW	923.0	209,013.76	101,833.59	-	310,847.35	310,847.35
MARK WEINBERGER ATTORNEY AT LAW	923.0	1,075.84	524.16	-	1,600.00	1,600.00
MARTHA J SIMON LAW OFFICES OF MARTHA J SIMON	923.0	21,027.29	10,244.71	-	31,272.00	31,272.00
MASTAGNI HOLSTEDT AMICK MILLER JOHNSEN & UHRHAMMER	923.0	3,394.53	1,653.84	-	5,048.37	5,048.37
MATTHEW GOLDBERG	923.0	3,765.44	1,834.56	-	5,600.00	5,600.00
MAYER BROWN LLP	923.0	126,868.16	61,811.44	-	188,679.60	188,679.60
MCCLELLAN AND CORREN A LAW CORPORATION	923.0	204,328.82	99,551.03	-	303,879.85	303,879.85
MCDERMOTT WILL & EMERY LLP	930.2 921.0	55.44 3,306.56	27.01 1,610.99	-	82.45 4,917.55	5,000.00
MICHAEL GALLO	923.0	268,407.97	130,771.03	-	399,179.00	399,179.00
MICHELLE D BRODIE LAW OFFICE OF MICHELLE D BRODIE	923.0	504.30	245.70	-	750.00	750.00
MILBANK LLP	923.0	8,539,287.08	4,160,426.00		12,699,713.08	12,699,713.08
MILLER CHEVALIER CHARTERED	923.0	83,052.82	40,464.17		123,516.99	123,516.99
MILLER STARR REGALIA A PROFESSIONAL LAW CORPORATION	539.0	10,995.00	-		10,995.00	
	742.0 859.0	-	2,902.50 257,038.07	-	2,902.50 257,038.07	
	923.0 930.2	54,447.35 33,720.76	26,527.29 16,429.08	-	80,974.64 50,149.84	402,060.05
MORRISON & FOERSTER LLP	923.0	837,352.24	407,966.37		1,245,318.61	1,245,318.61
MUNGER TOLLES & OLSON LLP	923.0	11,512,004.99	5,608,763.88	_	17.120.768.87	17.120.768.87
MURPHY PEARSON BRADLEY & FEENEY INC	923.0	13,424.47	6,540.53	_	19,965.00	19,965.00
NIELSEN MERKSAMER PARRINELLO GROSS & LEONI LLP		13,424.47	0,340.33	246 624 70	246,634.79	19,963.00
NIELSEN MERKSAMER PAKRINELLU URUSS & LEUNI LLP	426 426.5 923.0	104,226.88 187,070.42	50,780.38 91,142.58	246,634.79 - -	155,007.26 278,213.00	679,855.05
NOLAND HAMERLY ETIENNE & HOSS	923.0	27,204.69	13,254.42	-	40,459.11	40,459.11
NOSSAMAN LLP	930.2	2,488.55	1,212.45	-	3,701.00	3,701.00
OGLETREE DEAKINS NASH SMOAK AND STEWART PC	923.0	4,822.45	2,349.55	-	7,172.00	7,172.00
PARAGON LEGAL GROUP LLC	426.5	-	-	197,099.79	197,099.79	
	571.0 742.0	28,750.00	603,662.63	-	28,750.00 603,662.63	
	859.0 923.0	- 78,015.21	99,000.00 38,009.79		99,000.00 116,025.00	
	930.2	235,951.87	114,958.13	-	350,910.00	1,395,447.42
PASICH LLP	923.0	88,655.94	43,194.06	-	131,850.00	131,850.00
PAUL HASTINGS LLP	923.0	7,249.62	3,532.09	-	10,781.71	10,781.71
PERKINS COIE LLP	903.0	54,318.00	44,442.00	-	98,760.00	98,760.00
PETER MAURICE GIMBEL LAW OFFICES OF PETER M GIMBEL	923.0	818.98	399.02	-	1,218.00	1,218.00
PETERS HABIB MCKENNA AND JUHL-RHODES LLP	539.0	5,537.00 9,379.43	4 560 75	-	5,537.00 13,949.18	
	923.0 930.2	59,725.83	4,569.75 29,099.00	-	88,824.83	108,311.01
PILLSBURY WINTHROP SHAW PITTMAN LLP	557.0	3,539.20	- 122.05	-	3,539.20	
	923.0 SAP Clearing*	4,379.75	2,133.85	55,651.34	6,513.60 55,651.34	65,704.14
QUINN EMANUEL URQUHART & SULLIVAN LLP	923.0	1,196,855.34	583,119.88	-	1,779,975.22	1,779,975.22
RAINS LUCIA STERN ST PHALLE & SILVER PC	923.0	605.16	294.84	-	900.00	900.00
RALLS GRUBER & NIECE LLP	566.0	4,878.70	-	-	4,878.70	
	923.0 930.2	4,476.68 140,899.22	2,181.07 68,647.51	-	6,657.75 209,546.73	221,083.18
RAMSEY & EHRLICH LLP	923.0	113,903.22	55,494.78	-	169,398.00	169,398.00
RATTO LAW FIRM	923.0	907.74	442.26	-	1,350.00	1,350.00
REDGRAVE LLP	923.0	378,528.56	184,422.88	-	562,951.44	562,951.44
REGULATORY LAW CHAMBERS	557.0 923.0	36,509.07 2,092.46	- 1,019.47	-	36,509.07 3,111.93	39,621.00
ROBBINS STRUNK & CRAMER	923.0	998.51	486.49	-	1,485.00	1,485.00
ROCHELLE MCCULLOUGH LLP	923.0	6,754.66	3,290.94	-	10,045.60	10,045.60
ROSEN BIEN GALVAN & GRUNFELD LLP	923.0	109,068.17	53,139.10	-	162,207.27	162,207.27
ROVENS LAMB LLP	923.0	16,896.87	8,232.30		25,129.17	25,129.17
		.,	-,		,	.,

NAME	ACCOUNT	ELECTRIC AMOUNT (\$)	GAS AMOUNT (\$)	COMMON AMOUNT (\$)	ACCOUNT TOTAL (\$)	VENDOR TOTAL (\$)
RUCKA OBOYLE LOMBARDO & MCKENNA A PROFESSIONAL CORPORATION	923.0	1,143.08	556.92	-	1,700.00	1,700.00
SAMUELSEN GONZALEZ VALENZUELA & BROWN LLP	923.0	435,485.29	212,172.77	-	647,658.06	647,658.06
SANCHEZ & AMADOR LLP	923.0	11,125.67	5,420.54	-	16,546.21	16,546.21
SCHEPER KIM & HARRIS LLP	923.0	63,906.89	31,136.07		95,042.96	95,042.96
SCOT D SHOEMAKER SHOEMAKER LAW OFFICES	923.0	1,295.84	631.35		1,927.19	1,927.19
SHEARMAN & STERLING LLP	923.0	363,950.20	177,320.17		541,270.37	541,270.37
SHEPPARD MULLIN RICHTER & HAMPTON LLP ATTORNEYS AT LAW	539.0	17,797.47	_		17,797.47	
	930.2	274,392.86	133,686.97	-	408,079.83	425,877.30
SIDLEY AUSTIN LLP	923.0	43,962.86	21,419.14	-	65,382.00	65,382.00
SINNOTT PUEBLA CAMPAGNE & CURET APLC	923.0	6,658.84	3,244.27	-	9,903.11	9,903.11
SPRENKLE & GEORGARIOU LLP	923.0	779.98	380.02		1,160.00	1,160.00
STEPTOE & JOHNSON LLP	923.0	410,891.31	200,190.35	-	611,081.66	611,081.66
SWANSON & MCNAMARA LLP	923.0	154,779.49	75,410.11		230,189.60	230,189.60
TAMARA GABEL LAW OFFICES OF TAMARA GABEL	742.0	-	1,782.00		1,782.00	1,782.00
THE MONGE LAW FIRM A PROFESSIONAL CORPORATION	923.0	1,781.86	868.14		2,650.00	2,650.00
TRACY J EGOSCUE EGOSCUE LAW GROUP INC	426.5	-	_	28,040.00	28,040.00	,
INACI Y LOGSCOLLOGSCOLLAW GROOT INC	742.0	-	9,905.00	20,040.00	9,905.00	37,945.00
TROUTMAN SANDERS LLP	930.2 921.0	27.30 1,831.88	13.31 892.51	-	40.61 2,724.39	2,765.00
VEDDER PRICE PC	524.0	5,781.55	-	-	5,781.55	
	539.0 549.0	2,260.63 962.27	-	-	2,260.63 962.27	
	566.0 571.0	8,775.39 145.73	-	-	8,775.39 145.73	
	583.0	12.56	-	-	12.56	
	588.0 859.0	7,932.21	1,397.55	-	7,932.21 1,397.55	
	880.0 923.0	- 270.17	2,498.98 131.63	-	2,498.98 401.80	
	930.2	8,178.63	3,984.70	-	12,163.33	
	538.0 543.0	13.13 6.02	-	-	13.13 6.02	
	563.0	42.37	-	-	42.37	
	593.0 856.0	26,327.54	6.01	-	26,327.54 6.01	
	863.0 893.0	-	4.47 1.41	-	4.47 1.41	68,732.95
WAI & CONNOR LLP	923.0	28,573.87	13,921.49		42,495.36	42,495.36
WEIL GOTSHAL & MANGES LLP	923.0 930.2	12,572,457.48 109,195.70	6,125,426.93 53,201.23	-	18,697,884.41 162,396.93	18,860,281.34
WELLS LAW A PROFESSIONAL CORP DBA WELLS LAW	923.0	1,143.08	556.92		1,700.00	1,700.00
WFBM LLP	742.0 923.0	70,418.03	464,137.77 34,308.38	-	464,137.77 104,726.41	568,864.18
WHITE & CASE LLP	923.0	91.45	44.55		136.00	136.00
WILMER CUTLER PICKERING HALE AND DORR LLP DBA WILMER HALE	923.0	1,920.71	935.79		2,856.50	2,856.50
WILSON ELSER MOSKOWITZ EDELMAN & DICKER LLP	923.0	7,167.78	3,492.22		10,660.00	10,660.00
WILSON SONSINI GOODRICH & ROSATI PC	923.0	1,856,835.56	904,668.84		2,761,504.40	2,761,504.40
			904,008.84		68,215.70	2,701,304.40
WINSTON & STRAWN LLP	539.0 923.0 930.2	68,215.70 166,426.95 211,167.71	81,084.88 102,882.99	- - -	247,511.83 314,050.70	629,778.23
YOUNOSSI LAW	426.4	-		0.58	0.58	
	426.5 524.0	946.22	-	93.30	93.30 946.22	
	539.0 549.0	503.66 3.15	-	-	503.66 3.15	
	557.0	645.93	-	-	645.93	
	566.0 571.0	1,578.59 3.85	-	-	1,578.59 3.85	
	583.0	371.51	-	-	371.51	
	588.0 859.0	3,364.52	1,723.44	-	3,364.52 1,723.44	
	880.0 903.0	7,593.57	4,406.48 5,615.06	-	4,406.48 13,208.63	
	908.0	7,975.39	1,590.00	-	9,565.39	
	930.2 935.0	14,232.24 0.05	6,934.11 0.03	-	21,166.35 0.08	
	SAP Clearing*	-	-	2,386.08	2,386.08	
	543.0 593.0	0.61 367.60	-	-	0.61 367.60	
	856.0 863.0	-	87.89 554.33	-	87.89 554.33	
	005.0	-	224.23	-	JJ+.JJ	

NAME	ACCOUNT	ELECTRIC AMOUNT (\$)	GAS AMOUNT (\$)	COMMON AMOUNT (\$)	ACCOUNT TOTAL (\$)	VENDOR TOTAL (\$)
	561.2	28.33			28.33	
	921.0	34,180.57	16,653.12	-	50,833.69	
	512.0	0.04	-	-	0.04	
	513.0	0.03	-	-	0.03	
	514.0	0.03	-	-	0.03	
	519.0	27.03	-	-	27.03	
	523.0	0.03	-	-	0.03	
	529.0	0.52	-	-	0.52	
	530.0	5.07	-	-	5.07	
	531.0	4.37	-	-	4.37	
	532.0	17.72	-	-	17.72	
	544.0	0.27	-	-	0.27	
	548.0	0.10	-	-	0.10	
	562.0	4.36	-	-	4.36	
	570.0	0.14	-	-	0.14	
	582.0	0.50	-	-	0.50	
	584.0	6.21	-	-	6.21	
	592.0	1.03	-	-	1.03	
	594.0	0.04	-	-	0.04	
	596.0	0.03	-	-	0.03	
	598.0	3.25	-	-	3.25	
	766.0	-	13.34	-	13.34	
	824.0	-	30.59	-	30.59	
	834.0	-	158.54	-	158.54	
	843.7	-	0.02	-	0.02	
	850.0	-	163.32	-	163.32	
	851.0	-	457.80	-	457.80	
	857.0	-	165.77	-	165.77	
	859.1	-	316.83	-	316.83	
	861.0	-	100.89	-	100.89	
	864.0	-	12.43	-	12.43	
	865.0	-	197.07	-	197.07	
	867.0	-	310.83	-	310.83	
	870.0	-	60.49	-	60.49	
	874.0	-	3.81	-	3.81	
	879.0	-	38.04	-	38.04	
	880.1	-	475.17	-	475.17	
	885.0	-	27.58	-	27.58	
	886.0	-	0.01	-	0.01	
	887.0	-	27.38	-	27.38	
	889.0	-	14.08	-	14.08	
	890.0		2.60	-	2.60	
	902.0	5.12	4.17	-	9.29	
	905.0	36.04	29.48	-	65.52	
	912.0	6.80	-	-	6.80	
	926.0	0.28	0.14	-	0.42	114,569.60
TOTAL PAYMENTS TO OUTSIDE ATTORNEYS & LAW FIRMS **		116,159,028.77	58,044,644.40	683,246.53	_	174,886,919.70

 $[\]ensuremath{^{*}}$ Costs charged to some departments are spread to various FERC accounts.

^{**} Gas and Electric amounts are the result of the allocation of expenses, not the direct assignment of specific activities. In some instances, allocations were updated during the course of the year.

NAME	ACCOUNT	ELECTRIC AMOUNT (\$)	GAS AMOUNT (\$)	COMMON AMOUNT (\$)	TOTAL AMOUNT (\$)	VENDOR AMOUNT (\$)
ALPINE COUNTY CHAMBER OF COMMERCE INTERAGENCY VISITORS CENTER	426.4	-	-	250.00	250.00	250.00
AMADOR COUNTY CHAMBER OF COMMERCE	426.4	-	-	400.00	400.00	400.00
AMERICAN CANYON CHAMBER OF COMMERCE	426.4	-	-	2,380.00	2,380.00	2,380.00
AMERICAN COUNCIL FOR AN ENERGY EFFICIENT ECONOMY	908.0	16,799.99	3,200.00	-	19,999.99	19,999.99
AMERICAN GAS ASSOCIATION	426.4	-	-	154,917.67	154,917.67	
	426.5 859.0	-	231,658.86	26.43	26.43 231,658.86	
	880.0	-	231,658.89	-	231,658.89	
	921.0	467.41	227.73	-	695.14	618,956.99
AMERICAN PRODUCTIVITY & QUALITY CTR INC	921.0 930.2	7,224.70 171.70	3,519.95 83.65	-	10,744.65 255.35	11,000.00
AMERICAN SOCIETY FOR QUALITY INC	426.5	-	_	0.06	0.06	,
AMERICAN SOCIETY FOR QUALITY INC	512.0	0.14	-	-	0.14	
	513.0 514.0	0.46 0.33	-	-	0.46 0.33	
	519.0	0.01	-	-	0.01	
	523.0	0.02 0.02	-	-	0.02 0.02	
	524.0 530.0	0.02	-	-	0.02	
	532.0	0.03	-	-	0.03	
	537.0 538.0	0.04 0.14	-	-	0.04 0.14	
	539.0	0.09	-	-	0.09	
	542.0	0.16	-	-	0.16	
	543.0 544.0	0.37 0.41		-	0.37 0.41	
	548.0	0.50	-	-	0.50	
	553.0 563.0	0.15 0.02	-	-	0.15 0.02	
	566.0	383.36	-	-	383.36	
	569.0	0.84	-	-	0.84	
	570.0 571.0	1.98 155.69		-	1.98 155.69	
	582.0	0.21	-	-	0.21	
	583.0 584.0	0.01 0.15	-	-	0.01 0.15	
	588.0	1,331.19	-	-	1,331.19	
	592.0 593.0	3.04 8.79	-	-	3.04 8.79	
	594.0	4.91	-	-	4.91	
	595.0	0.05	-	-	0.05	
	596.0 597.0	0.72 0.01	-	-	0.72 0.01	
	824.0	-	0.22	-	0.22	
	834.0 843.7		2.38 1.87	-	2.38 1.87	
	856.0		1.65	-	1.65	
	857.0	-	0.32	-	0.32	
	859.0 863.0		1,443.24 33.72	-	1,443.24 33.72	
	864.0	-	1.02	-	1.02	
	865.0 874.0	-	1.92 0.02	-	1.92 0.02	
	879.0		0.02	-	0.01	
	880.0	-	217.00	-	217.00	
	886.0 887.0	-	0.32 0.98	-	0.32 0.98	
	889.0	-	5.56	-	5.56	
	890.0 892.0	-	0.42 0.18	-	0.42 0.18	
	893.0	-	0.10	-	0.10	
	903.0	0.64	0.40	-	1.04	
	908.0 910.0	0.61 0.02	0.13	-	0.74 0.02	
	912.0	-	0.01	-	0.01	
	921.0 930.2	1.71 937.78	0.84 456.91	-	2.55 1,394.69	
	935.0	0.01	-50.71	-	0.01	5,003.92
ANDERSON CHAMBER OF COMMERCE	426.4	-	-	250.00	250.00	250.00
APTOS CHAMBER OF COMMERCE	426.4	-	-	1,000.00	1,000.00	1,000.00
ASSOCIATION OF CORPORATE CONTRIBUTIONS PROFESSIONALS	426.4	-	-	6,250.00	6,250.00	6,250.00
ATASCADERO CHAMBER OF COMMERCE	426.4	-	-	500.00	500.00	500.00
ATWATER CHAMBER OF COMMERCE	426.4	-	-	250.00	250.00	250.00
AUBURN CHAMBER OF COMMERCE	426.4	-	-	1,250.00	1,250.00	1,250.00
AVILA BEACH CIVIC ASSOCIATION	426.4	-	-	500.00	500.00	500.00
BARSTOW AREA CHAMBER OF COMMERCE	426.4	-	-	360.00	360.00	360.00
BASS LAKE CHAMBER OF COMMERCE BAY AREA COUNCIL	426.4 426.4	-	-	175.00 150,000.00	175.00 150,000.00	175.00 150,000.00
BAY PLANNING COALITION	426.4 426.4	-	-	1,100.00	1,100.00	1,100.00
DATI LANDING COALITION	420.4	-	-	1,100.00	1,100.00	1,100.00

NAME	ACCOUNT	ELECTRIC AMOUNT (\$)	GAS AMOUNT (\$)	COMMON AMOUNT (\$)	TOTAL AMOUNT (\$)	VENDOR AMOUNT (\$)
BERKELEY CHAMBER OF COMMERCE	426.4	-	-	6,000.00	6,000.00	6,000.00
BUELLTON CHAMBER OF COMMERCE	426.4	-	-	350.00	350.00	350.00
BUILDING INDUISTRY ASSOCIATION OF TULARE KINGS COUNTIES INC	426.4	-	-	675.00	675.00	675.00
BUILDING INDUSTRY ASSOCIATION OF FRESNO MADERA COUNTIES	426.4	-		1,000.00	1,000.00	1,000.00
BUILDING OWNERS AND MANAGERS ASSOCIATION OF SAN FRANCISCO	426.4	-		6,000.00	6,000.00	6,000.00
BURLINGAME CHAMBER OF COMMERCE	426.4	-	-	600.00	600.00	600.00
BURNEY CHAMBER OF COMMERCE	426.4	-	-	170.00	170.00	170.00
BUTTE COUNTY FARM BUREAU	426.4	-	-	275.00	275.00	275.00
BUTTONWILLOW CHAMBER OF COMMERCE	426.4	-	-	50.00	50.00	50.00
CALAVERAS COUNTY CHAMBER OF COMMERCE	426.4 912.0	2,960.00	1,040.00	300.00	300.00 4,000.00	4,300.00
CALIFORNIA BUILDING INDUSTRY ASSN	426.4	-	-	25,000.00	25,000.00	25,000.00
CALIFORNIA CENTRAL VALLEY ECONOMIC DEVELOPMENT CORP	912.0	13,690.00	4,810.00	-	18,500.00	18,500.00
CALIFORNIA CHAMBER OF COMMERCE	426.4	-	-	69,000.00	69,000.00	69,000.00
CALIFORNIA CITRUS MUTUAL	426.4	-	-	1,000.00	1,000.00	1,000.00
CALIFORNIA COALITION WORKERS COMPENSATION	921.0	8,068.80	3,931.20	-	12,000.00	12,000.00
CALIFORNIA COUNCIL FOR ENVIRONMENTL & ECONOMIC BALANCE	426.4 426.5 921.0	- - 19,499.60	- - 9,500.40	53,000.00 58,000.00	53,000.00 58,000.00 29,000.00	140,000.00
CALIFORNIA ELECTRIC TRANSPORTATION COALITION	912.0	97,800.00			97,800.00	97,800.00
CALIFORNIA FRESH FRUIT ASSOCIATION	426.4	-		600.00	600.00	600.00
CALIFORNIA INSTITUTE OF TECHNOLOGY	908.0	45,360.00	8,640.00	-	54,000.00	54,000.00
CALIFORNIA TAXPAYERS ASSOCIATION	426.5	-		59,435.00	59,435.00	59,435.00
CALIFORNIA WORKERS COMPENSATION INSTITUTE	921.0	2,837.15	1,382.29	-	4,219.44	4,219.44
CALSTART INC	912.0	7,950.00	-	-	7,950.00	7,950.00
CAMPBELL CHAMBER OF COMMERCE	426.4	-		495.00	495.00	495.00
CARMEL CHAMBER OF COMMERCE	426.4	-	-	350.00	350.00	350.00
CEATI INTERNATIONAL INC	535.0	11,818.00	-		11,818.00	
	539.0 541.0	14,772.50 7,182.00	-	-	14,772.50 7,182.00	
	549.0	777.50		-	777.50	34,550.00
CENTER FOR ENERGY EFFICIENCY & RENEWABLE TECHNOLOGY	588.0	50,000.00	-	-	50,000.00	50,000.00
CENTER FOR WORKPLACE COMPLIANCE	921.0	9,077.40	4,422.60	-	13,500.00	13,500.00
CENTRAL COAST MARKETING TEAM	912.0	8,140.00	2,860.00	-	11,000.00	11,000.00
CENTRAL VALLEY ASIAN-AMERICAN CHAMBER OF COMMERCE	426.4	-	-	500.00	500.00	500.00
CENTRAL VALLEY HISPANIC CHAMBER OF COMMERCE	426.4	-	-	200.00	200.00	200.00
CERES AREA CHAMBER OF COMMERCE	426.4	-	-	650.00	650.00	650.00
CHICO CHAMBER OF COMMERCE	426.4	-	-	3,000.00	3,000.00	3,000.00
CHINESE CHAMBER OF COMMERCE	426.4	-	-	21,000.00	21,000.00	21,000.00
CHOWCHILLA DISTRICT CHAMBER OF COMMERCE	426.4	-	-	150.00	150.00	150.00
CIOSE LLC	921.0	53,792.00	26,208.00	-	80,000.00	80,000.00
CIVIL JUSTICE ASSOCIATION OF CALIFORNIA	426.4	-	-	27,500.00	27,500.00	27,500.00
CLOVIS DISTRICT CHAMBER OF COMMERCE	426.4	-		1,300.00	1,300.00	1,300.00
COALINGA AREA CHAMBER OF COMMERCE	426.4	-		300.00	300.00	300.00
COALITION OF LABOR AGRICULTURE & BUSINESS	426.4	-	-	2,500.00	2,500.00	2,500.00
COLAB OF SAN LUIS OBISPO COUNTY	426.4	-	-	2,500.00	2,500.00	2,500.00
COMMITTEE ON JOBS	426.4	-	-	40,000.00	40,000.00	40,000.00
COMMON GROUND ALLIANCE	863.0	-	100,000.00	-	100,000.00	100,000.00
CONCORD CHAMBER OF COMMERCE	426.4	-	-	1,500.00	1,500.00	1,500.00

NAME	ACCOUNT	ELECTRIC AMOUNT (\$)	GAS AMOUNT (\$)	COMMON AMOUNT (\$)	TOTAL AMOUNT (\$)	VENDOR AMOUNT (\$)
CONSERVATION COMMITTEE OF CA OIL AND GAS PRODUCERS	426.5	- 0.00	-	0.05	0.05	
	566.0 583.0	0.03 0.42	-	-	0.03 0.42	
	588.0 593.0	0.86 0.07	-	-	0.86 0.07	
	863.0	-	0.04	-	0.04	
	887.0 903.0	46.66	0.03 37.99	-	0.03 84.65	
	908.0	38.18	7.65	-	45.83	
	912.0 921.0	0.19 11.71	0.07 5.71	-	0.26 17.42	
CONSORTIUM FOR ENERGY EFFICIENCY INC	930.2 908.0	0.22 8,400.00	0.10 1,600.00	-	0.32	149.98 10,000.00
CORCORAN CHAMBER OF COMMERCE	426.4	-	-	550.00	550.00	550.00
CORNING CHAMBER OF COMMERCE	426.4	-	-	68.75	68.75	68.75
CUPERTINO CHAMBER OF COMMERCE	426.4	-	-	1,000.00	1,000.00	1,000.00
DAVIS CHAMBER OF COMMERCE	426.4	-	-	1,000.00	1,000.00	1,000.00
DINUBA CHAMBER OF COMMERCE	426.4	-	-	325.00	325.00	325.00
DISTRIBUTED ENERGY FINANCIAL GROUP LLC	908.9	8,250.00	6,750.00	-	15,000.00	15,000.00
DOWNTOWN BUSINESS ASSOCIATION INC	426.4	-	-	580.00	580.00	580.00
DOWNTOWN CHICO BUSINESS ASSOCIATION	426.4	-	-	2,000.00	2,000.00	2,000.00
DUBLIN CHAMBER OF COMMERCE	426.4	-	-	2,000.00	2,000.00	2,000.00
EAST BAY LEADERSHIP COUNCIL ECONOMIC DEVELOPMENT CORP OF MARIPOSA CO	426.4	2 000 00	1.040.00	5,000.00	5,000.00	5,000.00
ECONOMIC DEVELOPMENT CORPORATION OF SHASTA COUNTY	912.0 912.0	2,960.00 2,220.00	1,040.00 780.00	-	4,000.00 3,000.00	4,000.00 3,000.00
ECONOMIC DEVELOPMENT CORPORATION SERVING FRESNO COUNTY	912.0	14,800.00	5,200.00		20,000.00	20,000.00
EEI EDISON ELECTRIC INSTITUTE	426.5			1,034,509.97	1,034,509.97	
	524.0	260,975.93	-	-	260,975.93	
	539.0 557.0	103,621.60 40,016.30	-	-	103,621.60 40,016.30	
	562.0 566.0	284.84 408,868.27	-	-	284.84 408,868.27	
	570.0	120.43	-	-	120.43	
	571.0 583.0	27.06 36.54	-	-	27.06 36.54	
	588.0	406,379.75	-	-	406,379.75	
	592.0 921.0	642.75 25,685.68	12,514.32		642.75 38,200.00	
	930.2	247.53	120.60	-	368.13	2,294,051.57
EFFICIENCY FORWARD INC	908.0	25,200.00	4,800.00	-	30,000.00	30,000.00
EL DORADO COUNTY CHAMBER OF COMMERCE	426.4	-	-	2,500.00	2,500.00	2,500.00
EL DORADO HILLS CHAMBER OF COMMERCE	426.4	-	-	1,000.00	1,000.00	1,000.00
ELECTRIC AUTO ASSOCIATION	908.0	7,950.00	-	-	7,950.00	7,950.00
ELECTRIC POWER RESEARCH INSTITUTE	524.0 912.0	1,460,704.00 141,689.00	-	-	1,460,704.00 141,689.00	
	921.0	216,160.52	105,315.57	-	321,476.09	
ELK GROVE CHAMBER OF COMMERCE	930.2 426.4	60,977.21	29,708.71	2,500.00	90,685.92 2,500.00	2,014,555.01 2,500.00
ENERGY STORAGE ASSOCIATION INC DBA	426.5			4.03	4.03	2,500.00
Elektron of the Control of the Contr	557.0	11,916.03	-	-	11,916.03	
	588.0 903.0	1,372.63 44.35	-	-	1,372.63 44.35	
	908.0	1,328.85	-	-	1,328.85	
	921.0 930.2	37.96 186.69	18.49 90.95	-	56.45 277.64	14,999.98
ENTERPRISE ETHEREUM ALLIANCE INC	588.0	25,000.00	-	-	25,000.00	25,000.00
EUCG INC	539.0	20,750.00	-	-	20,750.00	20,750.00
FAIRFIELD-SUISUN CHAMBER OF COMMERC	426.4	-	-	3,000.00	3,000.00	3,000.00
FILIPINO-AMERICAN CHAMBER SOLANO CO FOLSOM CHAMBER OF COMMERCE	426.4 426.4	-		1,500.00 2,850.00	1,500.00 2,850.00	1,500.00 2,850.00
FREMONT CHAMBER OF COMMERCE	426.4 426.4			1,500.00	1,500.00	1,500.00
FRESNO CHAMBER OF COMMERCE	426.4	-	-	7,800.00	7,800.00	7,800.00
FRESNO COUNTY FARM BUREAU	426.4	-		300.00	300.00	300.00
FRESNO METRO BLACK CHAMBER OF COMMERCE	426.4	-		1,200.00	1,200.00	1,200.00
GALT DISTRICT CHAMBER OF COMMERCE	426.4	-	-	600.00	600.00	600.00
GREATER BAKERSFIELD CHAMBER OF COMM	426.4	-	-	5,600.00	5,600.00	5,600.00

NAME.	ACCOUNT	ELECTRIC AMOUNT (\$)	GAS AMOUNT (\$)	COMMON AMOUNT (\$)	TOTAL AMOUNT (\$)	VENDOR AMOUNT (\$)
GREATER EUREKA CHAMBER OF COMMERCE	426.4	-	-	2,500.00	2,500.00	2,500.00
GREATER GRASS VALLEY CHAMBER OF COMMERCE	426.4	-	-	599.00	599.00	599.00
GREATER LAMONT CHAMBER OF COMMERCE	426.4	-	-	100.00	100.00	100.00
GREATER REDDING CHAMBER OF COMMERCE	426.4	-	-	915.00	915.00	915.00
GREATER REEDLEY CHAMBER OF COMMERCE	426.4	-	-	400.00	400.00	400.00
GREATER SACRAMENTO AREA ECONOMIC COUCIL	912.0	7,400.00	2,600.00		10,000.00	10,000.00
GREATER STOCKTON CHAMBER OF COMMERC	426.4	-	-	1,980.00	1,980.00	1,980.00
GREENBIZ GROUP INC	921.0	10,086.00	4,914.00	-	15,000.00	15,000.00
GROWER SHIPPER VEGETABLE ASSOCIATION OF CENTRAL CALIFORNIA	426.4	-	-	350.00	350.00	350.00
GUSTINE CHAMBER OF COMMERCE	426.4	-	-	100.00	100.00	100.00
HANFORD CHAMBER OF COMMERCE	426.4	-	-	500.00	500.00	500.00
HAYWARD CHAMBER OF COMMERCE	426.4	-	-	5,000.00	5,000.00	5,000.00
HISPANIC CHAMBER OF COMMERCE OF SONOMA COUNTY	426.4	-	-	500.00	500.00	500.00
HISPANIC CHAMBER OF COMMERCE-MARIN	426.4	-	-	300.00	300.00	300.00
HOME BUILDERS ASSN OF CENTRAL COAST	426.4	-	-	500.00	500.00	500.00
HOTEL COUNCIL OF SAN FRANCISCO	426.4	-	-	5,500.00	5,500.00	5,500.00
HUGHSON CHAMBER OF COMMERCE	426.4	_	_	100.00	100.00	100.00
HUMBOLDT COUNTY FARM BUREAU	426.4	_	_	150.00	150.00	150.00
INSTITUTE OF NUCLEAR PWR OPERATIONS	524.0	1,706,234.00		_	1,706,234.00	1,706,234.00
INTERSTATE NATURAL GAS ASSOC OF AMERICA	769.0	1,700,231.00	173,088.39		173,088.39	173,088.39
JOBS AND HOUSING COALITION	426.4		173,000.37	7,500.00	7,500.00	7,500.00
KERMAN CHAMBER OF COMMERCE	426.4	_	_	85.00	85.00	85.00
KERN COUNTY BLACK CHAMBER OF COMMERCE	426.4	-	-	600.00		600.00
		-	-		600.00	
KERN COUNTY HISPANIC CHAMBER OF COMMERCE	426.4	-	-	1,000.00	1,000.00	1,000.00
KERN COUNTY TAXPAYERS ASSOCIATION	426.4	-	-	3,200.00	3,200.00	3,200.00
KERN ECONOMIC DEVELOPMENT CORP	912.0	14,800.00	5,200.00	-	20,000.00	20,000.00
KING CITY CHAMBER OF COMMERCE AND AGRICULTURE	426.4	-	-	350.00	350.00	350.00
KINGS COUNTY EDC	912.0	5,920.00	2,080.00	-	8,000.00	8,000.00
KINGS COUNTY FARM BUREAU	426.4	-	-	400.00	400.00	400.00
LAKE COUNTY FARM BUREAU	426.4	-	-	200.00	200.00	200.00
LAKEPORT REGIONAL CHAMBER OF COMMERCE	426.4	-	-	817.00	817.00	817.00
LEMOORE CHAMBER OF COMMERCE	426.4	-	-	515.00	515.00	515.00
LINCOLN AREA CHAMBER OF COMMERCE	426.4	-	-	2,500.00	2,500.00	2,500.00
LIVERMORE CHAMBER OF COMMERCE	426.4	-	-	5,000.00	5,000.00	5,000.00
LOCAL GOVERNMENT COMMISSION	921.0	4,034.40	1,965.60	-	6,000.00	6,000.00
LODI DISTRICT CHAMBER OF COMMERCE	426.4	-	-	419.00	419.00	419.00
LOS BANOS CHAMBER OF COMMERCE	426.4	-	-	330.00	330.00	330.00
M J BRADLEY & ASSOCIATES LLC	426.4 921.0	13,448.00	6,552.00	125,000.00	125,000.00 20,000.00	145,000.00
MADERA CHAMBER OF COMMERCE	426.4	13,440.00	-	1,250.00	1,250.00	1,250.00
MADERA COUNTY FARM BUREAU	426.4	-	-	100.00	100.00	100.00
	903.0					2,000.00
MAJOR MAILERS ASSOC MANTECA CHAMBER OF COMMERCE	903.0 426.4	1,100.00	900.00	- (40.00	2,000.00 649.00	2,000.00
		-	-	649.00		
MARIN BUILDERS ASSOCIATION	426.4	-	-	5,000.00	5,000.00	5,000.00
MARIPOSA COUNTY CHAMBER OF COMMERCE	426.4	-	-	200.00	200.00	200.00
MCKINLEYVILLE CHAMBER OF COMMERCE	426.4	-	-	2,000.00	2,000.00	2,000.00
MENDOCINO COUNTY EMPLOYERS COUNCIL	426.4	-	-	1,200.00	1,200.00	1,200.00
MENDOCINO COUNTY FARM BUREAU	426.4	-	-	175.00	175.00	175.00
MERCED CHAMBER OF COMMERCE	426.4	-	-	956.00	956.00	956.00
MERCED COUNTY FARM BUREAU	426.4	-	-	2,500.00	2,500.00	2,500.00
MERCED COUNTY HISPANIC CHAMBER OF COMMERCE	426.4	-	-	500.00	500.00	500.00
MILL VALLEY CHAMBER OF COMMERCE	426.4	-	-	2,500.00	2,500.00	2,500.00

NAME	ACCOUNT	ELECTRIC AMOUNT (\$)	GAS AMOUNT (\$)	COMMON AMOUNT (\$)	TOTAL AMOUNT (\$)	VENDOR AMOUNT (\$)
MODESTO CHAMBER OF COMMERCE	426.4	- AMOCKI (φ)	Α.ΜΟΕΙ(Ι (ψ)	1,200.00	1,200.00	1,200.00
MONTEREY COUNTY BUSINESS COUNCIL	426.4		-	1,500.00	1,500.00	1,500.00
MONTEREY COUNTY FARM BUREAU	426.4	_	_	350.00	350.00	350.00
MONTEREY PENINSULA CHAMBER OF COMMMERCE	426.4	_	_	500.00	500.00	500.00
MORGAN HILL CHAMBER OF COMMERCE	426.4			810.00	810.00	810.00
MORRO BAY CHAMBER OF COMMERCE	426.4			350.00	350.00	350.00
MOUNTAIN VIEW CHAMBER OF COMMERCE	426.4			1,000.00	1,000.00	1,000.00
			-	1,000.00		1,000.00
NACE INTERNATIONAL	549.0 583.0	4.02 1.00	-	-	4.02 1.00	
	584.0 593.0	9.66 3.27	-		9.66 3.27	
	856.0 859.0	-	2,126.22 1,703.14	-	2,126.22 1,703.14	
	863.0 867.0	-	633.25 663.41	-	633.25 663.41	
	874.0 880.0	-	29.92 4,657.08	-	29.92 4,657.08	
	887.0 889.0		9,969.92 0.50		9,969.92 0.50	
	892.0 894.0	-	4.53 663.41	-	4.53 663.41	
	921.0	1.13	0.55		1.68	21.576.00
	930.2	743.66	362.32		1,105.98	21,576.99
NAPA CHAMBER OF COMMERCE	426.4	-	-	10,000.00	10,000.00	10,000.00
NATIONAL HYDROPOWER ASSOC	539.0	60,764.00	-	-	60,764.00	60,764.00
NATURAL GAS ROUNDTABLE AMERICAN GAS ASSOCIATION	426.4 426.5		-	35.64 3.16	35.64 3.16	
	921.0	27.71	13.50	-	41.21	80.01
NEEDLES CHAMBER OF COMMERCE	426.4	-	-	150.00	150.00	150.00
NEEDLES DOWNTOWN BUSINESS ALLIANCE	426.4	-	-	50.00	50.00	50.00
NEVADA CITY CHAMBER OF COMMERCE	426.4	-	-	370.00	370.00	370.00
NEWARK CHAMBER OF COMMERCE	426.4	-	-	1,000.00	1,000.00	1,000.00
NISEI FARMERS LEAGUE	426.4			1,000.00	1,000.00	1,000.00
NORTH BAY COUNCIL	426.4	-	-	7,500.00	7,500.00	7,500.00
NORTH COAST BUILDERS EXCHANGE INC	426.4			516.00	516.00	516.00
NORTH OF THE RIVER CHAMBER OF COMMERCE	426.4	_	_	250.00	250.00	250.00
NORTHEAST GAS ASSOCIATION NYSEARCH	426.5	_	_	0.06	0.06	
	850.0 861.0	:	1.33 0.82		1.33 0.82	
	870.0 885.0	-	1.61 0.73	-	1.61 0.73	
	887.0 892.0	-	0.28	-	0.28	£ 72
ATTOCK DATE OF THE PARTY OF THE PARCY.		-	0.90		0.90	5.73
NUCLEAR ENERGY INSTITUTE INC	426.5 524.0	584,297.00	-	515,635.00	515,635.00 584,297.00	1,099,932.00
OAKDALE DISTRICT CHAMBER OF COMMERCE	426.4			390.00	390.00	390.00
OAKLAND AFRICAN AMERICAN CHAMBER OF COMMERCE	426.4	-	-	3,000.00	3,000.00	3,000.00
OAKLAND BUILDERS ALLIANCE	426.4			600.00	600.00	600.00
OAKLAND CHINATOWN CHAMBER OF COMMERCE	426.4	_	_	1,000.00	1,000.00	1,000.00
OAKLAND METROPOLITAN CHAMBER OF COMMERCE	426.4	_	_	8,745.00	8,745.00	8,745.00
OREGON STATE UNIVERSITY OSRAA	588.0	15,000.00		-	15,000.00	15,000.00
OROVILLE AREA CHAMBER OF COMMERCE	426.4	13,000.00		1,000.00	1,000.00	1,000.00
		-	-		350.00	350.00
PACIFIC GROVE CHAMBER OF COMMERCE	426.4	-	-	350.00		
PAJARO VALLEY CHAMBER OF COMMERCE	426.4	-	-	810.00	810.00	810.00
PARADISE RIDGE CHAMBER COMMERCE	426.4	-	-	1,000.00	1,000.00	1,000.00
PASO ROBLES CHAMBER OF COMMERCE	426.4	-	-	610.00	610.00	610.00
PIPELINE ASSOCIATION FOR PUBLIC AWARENESS	863.0	-	74,440.00	-	74,440.00	74,440.00
PISMO BEACH CHAMBER OF COMMERCE	426.4	-	-	500.00	500.00	500.00
PITTSBURG CHAMBER OF COMMERCE	426.4	-	-	2,000.00	2,000.00	2,000.00
PLEASANT HILL CHAMBER OF COMMERCE	426.4	-	-	5,000.00	5,000.00	5,000.00
PLEASANTON CHAMBER OF COMMERCE	426.4	-	-	750.00	750.00	750.00
PODS ASSOCIATION INC	859.0	-	3,547.27	-	3,547.27	
	880.0 887.0		3,408.16 44.56		3,408.16 44.56	6,999.99
						.,

NAME	ACCOUNT	ELECTRIC AMOUNT (\$)	GAS AMOUNT (\$)	COMMON AMOUNT (\$)	TOTAL AMOUNT (\$)	VENDOR AMOUNT (\$)
QUINCY CHAMBER OF COMMERCE	426.4	-	-	350.00	350.00	350.00
RANCHO CORDOVA CHAMBER OF COMMERCE	426.4	-	-	3,000.00	3,000.00	3,000.00
RED BLUFF-TEHAMA COUNTY CHAMBER OF COMMERCE	426.4	-	-	1,510.00	1,510.00	1,510.00
REDWOOD CITY-SAN MATEO COUNTY CHAMBER OF COMMERCE	426.4	-	-	1,000.00	1,000.00	1,000.00
REGENTS OF THE UNIVERSITY OF CALIFORNIA AT BERKELEY	921.0	80,688.00	39,312.00	-	120,000.00	120,000.00
REGION BUSINESS	426.4	-	-	1,500.00	1,500.00	1,500.00
RENAISSANCE ENTREPRENEURSHIP CTR	903.0	5,500.00	4,500.00	-	10,000.00	10,000.00
RICHMOND CHAMBER OF COMMERCE	426.4	-	-	1,500.00	1,500.00	1,500.00
RIDGECREST CHAMBER OF COMMERCE	426.4	-	-	600.00	600.00	600.00
RIPON CHAMBER OF COMMERCE	426.4	-	-	340.00	340.00	340.00
RIVERBANK CHAMBER OF COMMERCE	426.4	-	-	275.00	275.00	275.00
ROCKLIN AREA CHAMBER OF COMMERCE	426.4	-	-	1,000.00	1,000.00	1,000.00
ROHNERT PARK CHAMBER OF COMMERCE	426.4		-	850.00	850.00	850.00
ROSEVILLE CHAMBER OF COMMERCE	426.4	-	-	1,000.00	1,000.00	1,000.00
ROTARY CLUB OF CHICO	426.4	-	-	395.00	395.00	395.00
RURAL COUNTY REPRESENTATIVES OF CALIFORNIA	426.4	-		10,000.00	10,000.00	10,000.00
SACRAMENTO ASIAN PACIFIC CHAMBER OF COMMERCE	426.4	-	-	25,000.00	25,000.00	25,000.00
SACRAMENTO METROPOLITAN CHAMBER OF COMMERCE (METRO-CHAMBER)	426.4	_	_	23,648.00	23,648.00	23,648.00
SALINAS VALLEY CHAMBER OF COMMERCE	426.4	_		1,900.00	1,900.00	1,900.00
SAN BENITO COUNTY BUSINESS COUNCIL	426.4			1,500.00	1,500.00	1,500.00
SAN BENITO COUNTY CHAMBER OF COMMERCE	426.4			600.00	600.00	600.00
SAN CARLOS CHAMBER OF COMMERCE			-			887.00
	426.4	-	-	887.00	887.00	
SAN FRANCISCO APARTMENT ASSOC	426.4	-	-	3,000.00	3,000.00	3,000.00
SAN FRANCISCO CHAMBER OF COMMERCE	426.4	-	-	73,755.00	73,755.00	73,755.00
SAN FRANCISCO COUNCIL OF DISTRICT MERCHANTS ASSOCIATION	426.4	-	-	2,500.00	2,500.00	2,500.00
SAN JOAQUIN FARM BUREAU FEDERATION	426.4	-	-	3,175.00	3,175.00	3,175.00
SAN JOAQUIN PARTNERSHIP INC	912.0	7,400.00	2,600.00	-	10,000.00	10,000.00
SAN JOSE SILICON VALLEY CHAMBER OF COMMERCE	426.4	-	-	30,235.00	30,235.00	30,235.00
SAN LEANDRO CHAMBER OF COMMERCE	426.4	-	-	1,675.00	1,675.00	1,675.00
SAN LUIS OBISPO CHAMBER OF COMMERCE INC	426.4	-	-	1,500.00	1,500.00	1,500.00
SAN LUIS OBISPO COUNTY BUILDERS EXCHANGE	426.4	-	-	350.00	350.00	350.00
SAN LUIS OBISPO COUNTY FARM BUREAU	426.4	-	-	350.00	350.00	350.00
SAN MATEO CHAMBER OF COMMERCE LEADERSHIP	426.4	-	-	575.00	575.00	575.00
SAN MATEO COUNTY ECONONMIC DEVELOPMENT ASSOCIATION	426.4	-	-	10,000.00	10,000.00	10,000.00
SAN RAFAEL CHAMBER OF COMMERCE	426.4	-	-	5,000.00	5,000.00	5,000.00
SAN RAMON CHAMBER OF COMMERCE	426.4	-	-	5,000.00	5,000.00	5,000.00
SANTA BARBARA COUNTY FARM BUREAU	426.4	-	-	350.00	350.00	350.00
SANTA CRUZ CHAMBER OF COMMERCE	426.4	-	-	1,000.00	1,000.00	1,000.00
SANTA CRUZ COUNTY BUSINESS COUNCIL	426.4	-	-	1,410.00	1,410.00	1,410.00
SANTA CRUZ COUNTY FARM BUREAU	426.4	-	-	250.00	250.00	250.00
SANTA MARIA VALLEY CHAMBER OF COMMERCE	426.4	-	-	3,000.00	3,000.00	3,000.00
SANTA ROSA CHAMBER OF COMMERCE SANTA ROSA METRO CHAMBER	426.4	-	-	9,000.00	9,000.00	9,000.00
SCOTTS VALLEY CHAMBER OF COMMERCE	426.4	-	-	350.00	350.00	350.00
SEASIDE CHAMBER OF COMMERCE	426.4	-	-	250.00	250.00	250.00
SELMA DISTRICT CHAMBER OF COMMERCE	426.4	-		450.00	450.00	450.00
SHAFTER CHAMBER OF COMMERCE	426.4	-	-	100.00	100.00	100.00
SHASTA LAKE CHAMBER OF COMMERCE	426.4	-		300.00	300.00	300.00
SHINGLE SPRINGS/CAMERON PARK CHAMBER OF COMMERCE	426.4	_	_	316.00	316.00	316.00
SILICON VALLEY LEADERSHIP GROUP	426.4	_	_	67,100.00	67,100.00	67,100.00
SOLANO EDC	912.0	7,400.00	2,600.00	-	10,000.00	10,000.00
SOLVANG CHAMBER OF COMMERCE	426.4	7,400.00	2,000.00	350.00	350.00	350.00
SOLVANO CHAMBER OF COMMERCE SONOMA COUNTY ECONOMIC DEV BOARD	912.0	3,700.00	1,300.00	330.00	5,000.00	5,000.00
The state of the s	/ 12.0	3,700.00	1,500.00	-	2,000.00	5,000.00

NAME	ACCOUNT	ELECTRIC AMOUNT (\$)	GAS AMOUNT (\$)	COMMON AMOUNT (\$)	TOTAL AMOUNT (\$)	VENDOR AMOUNT (\$)
SONOMA COUNTY FARM BUREAU	426.4	-	-	730.00	730.00	730.00
SONOMA VALLEY CHAMBER OF COMMERCE	426.4	-	-	1,475.00	1,475.00	1,475.00
SOUTH COUNTY CHAMBERS OF COMMERCE	426.4	-	-	2,500.00	2,500.00	2,500.00
STANISLAUS COUNTY FARM BUREAU	426.4	-	-	1,500.00	1,500.00	1,500.00
TAFT DISTRICT CHAMBER OF COMMERCE	426.4	-	-	400.00	400.00	400.00
TEAMCALIFORNIA ECONOMIC DEVELOPMENT CORP	912.0	7,400.00	2,600.00	-	10,000.00	10,000.00
TEMPLETON CHAMBER OF COMMERCE	426.4	-	-	150.00	150.00	150.00
THE ECONOMIC ALLIANCE FOUNDATION	912.0	3,700.00	1,300.00	-	5,000.00	5,000.00
THE REGENTS OF THE UNIVERSITY OF CALIFORNIA	908.0	29,400.00	5,600.00	-	35,000.00	35,000.00
TRACY CHAMBER OF COMMERCE	426.4	-	-	675.00	675.00	675.00
TRAINING INSTITUTE FOR LEADERSHIP ENRICHMENT	426.4	-	-	1,000.00	1,000.00	1,000.00
TULARE COUNTY ECONOMIC DEVELOPMENT CORP	912.0	1,850.00	650.00	-	2,500.00	2,500.00
TULARE COUNTY FARM BUREAU	426.4	-	-	400.00	400.00	400.00
TULARE KINGS HISPANIC CHAMBER OF COMMERCE	426.4	-	-	500.00	500.00	500.00
TUOLUMNE COUNTY CHAMBER OF COMMERCE	426.4	-	-	330.00	330.00	330.00
TURLOCK CHAMBER OF COMMERCE	426.4	-	-	550.00	550.00	550.00
VACAVILLE CHAMBER OF COMMERCE	426.4	-	-	2,500.00	2,500.00	2,500.00
VALLEJO CHAMBER OF COMMERCE	426.4	-	-	1,000.00	1,000.00	1,000.00
VELOZ	426.5	-	-	5,274.22	5,274.22	100 000 01
	921.0	63,693.62	31,032.17	-	94,725.79	100,000.01
VIADATA LP	859.0 880.0	-	11,443.01 8,286.32	-	11,443.01 8,286.32	19,729.33
VICTOR VALLEY CHAMBER OF COMMERCE	426.4	-	-	405.00	405.00	405.00
WALNUT CREEK CHAMBER OF COMMERCE	426.4	-	-	685.00	685.00	685.00
WEST SACRAMENTO CHAMBER OF COMMERCE	426.4	-	-	6,000.00	6,000.00	6,000.00
WESTERN ASSOCIATION OF CHAMBER EXECUTIVES	426.4	-	-	100.00	100.00	100.00
WESTERN ENERGY INSTITUTE	560.0	4,316.79	-	-	4,316.79	
	568.0 580.0	11,790.64 15,575.89		-	11,790.64 15,575.89	
	588.0 590.0	6,174.34 22,008.13	-	-	6,174.34 22,008.13	
	593.0	7,772.40	-		7,772.40	67,638.19
WESTERN POWER TRADING FORUM	566.0 921.0	579.70 3,308.41	- 1,611.89	-	579.70 4,920.30	5,500.00
WILLIAM H BERKMEIER UTILITY PENSION FUND STUDY GROUP	921.0	2,218.92	1,011.89		3,300.00	3,300.00
		2,216.92	1,081.08		.,	.,
WILLITS CHAMBER OF COMMERCE WILLOWS AREA CHAMBER OF COMMERCE	426.4 426.4	-	-	800.00 175.00	800.00 175.00	800.00 175.00
		-	-			
WINDSOR CHAMBER OF COMMERCE	426.4	-	-	429.00	429.00	429.00
WINE INSTITUTE	426.4 426.5	-	-	668.13 59.20	668.13 59.20	
	921.0	519.54	253.13		772.67	1,500.00
WOMENS BUSINESS ENTERPRISE NATIONAL COUNCIL	921.0	10,758.40	5,241.60	-	16,000.00	16,000.00
WOODLAND CHAMBER OF COMMERCE	426.4	-	-	860.00	860.00	860.00
YOUNTVILLE CHAMBER OF COMMERCE	426.4	-	-	1,000.00	1,000.00	1,000.00

VENDOR DUES 10,441,265.27

DUES PURCHASED BY EMPLOYEES 693,414.65

TOTAL DUES* 11,134,679,92

 $^{* \} Dues \ include \ items \ such \ as, \ but \ not \ limited \ to, \ association \ and \ club \ dues, \ professional \ certifications, \ and \ memberships.$

NAME	ACCOUNT	ELECTRIC AMOUNT (\$)	GAS AMOUNT (\$)	COMMON AMOUNT (\$)	ACCOUNT AMOUNT (\$)	VENDOR AMOUNT (\$)
ALM MEDIA LLC THE RECORDER	921.0	4,215.95	2,054.05	-	6,270.00	6,270.00
AMEREX BROKERS LLC	557.0	31,200.00	=	-	31,200.00	31,200.00
BLOOMBERG FINANCE LP	426.4	-	-	17,205.00	17,205.00	
	426.5	-	-	1,452.68	1,452.68	
	557.0 571.0	20,001.72 64.82	-	-	20,001.72 64.82	
	908.0	120.19	23.78	-	143.97	
	921.0	33,832.18	16,483.36	-	50,315.54	89,183.73
BOARDVANTAGE INC	921.0	28,706.58	13,986.14	-	42,692.72	42,692.72
CANADIAN ENERDATA LTD	557.0	6,730.00	-	-	6,730.00	6,730.00
CCH INCORPORATED	921.0 930.2	22,564.97 212.51	10,993.88 103.54	-	33,558.85 316.05	33,874.90
CHARTWELL INC THE UTILITY INFORMATION SOURCE	921.0	20,168.64	9,826.36	-	29,995.00	29,995.00
CHICAGO MERCANTILE EXCHANGE INC	426.5	-	-	9.74	9.74	
	557.0 583.0	5,241.45 5.27	-	-	5,241.45 5.27	
	588.0	78.50	-	-	78.50	
	807.5	-	7,042.64	-	7,042.64	
	859.0 903.0	0.44	6.97	-	6.97 0.44	
	908.0	29.95	0.46	-	30.41	
	921.0	1,617.36	788.00	-	2,405.36	
	930.2	19.58	9.53	-	29.11	14,849.89
COLUMBIA BOOKS INC	426.4	-	-	106.81	106.81	
	426.5 921.0	59.27	28.88	4.56	4.56 88.15	199.52
COMPUTERSHARE INC	426.5	-	-	50.42	50.42	
	921.0 930.2	2,987.94 3.96	1,455.75 1.93	-	4,443.69 5.89	4,500.00
COURTHOUSE NEWS SERVICE	921.0	3,188.51	1,553.49	-	4,742.00	4,742.00
ENERGY INTELLIGENCE GROUP INC	426.5	_	_	11.62	11.62	
ENERGY INTERESTREE GROOT INC	557.0	9,179.79	-	-	9,179.79	
	566.0	707.62	-	-	707.62	
	903.0 908.0	71.67 349.30	-	-	71.67 349.30	10,320.00
ENERGY WEB AG	588.0	27,422.90	-	-	27,422.90	27,422.90
ENVIRONMENT & ENERGY PUBLISHING LLC	426.4	-	-	7,390.40	7,390.40	
	426.5 921.0	4,371.81	2,129.99	487.79	487.79 6,501.80	14,379.99
EP EXECUTIVE PRESS INC	921.0	5,638.75	2,747.25	-	8,386.00	8,386.00
FIS KIODEX LLC	426.5	-	-	25.96	25.96	
	557.0	20,505.11	-	-	20,505.11	
	566.0 903.0	1,580.63 160.08	-	-	1,580.63 160.08	
	908.0	780.22	-	-	780.22	23,052.00
FREEDOM SOLUTIONS GROUP LLC LITERA MICROSYSTEMS	921.0	4,356.79	2,122.67	-	6,479.46	6,479.46
GARMIN SERVICES INC	571.0	12,655.10	-	-	12,655.10	12,655.10
GETFEEDBACK INC	921.0	13,669.84	6,660.08	-	20,329.92	20,329.92
IHS GLOBAL INC	908.0 921.0	2,120.40 4,987.95	235.60 2,430.18	-	2,356.00 7,418.13	9,774.13
INSTANT TRANSACTIONS CORPORATION	921.0	3,066.16	1,493.84	-	4,560.00	4,560.00
INTELLIGIZE INC	921.0	11,296.32	5,503.68	-	16,800.00	16,800.00
ISS CORPORATE SERVICES RISK METRICS MSCI	426.5	_	-	88.60	88.60	
	908.0	57.48	10.95	-	68.43	
	921.0 930.2	26,304.00 15.73	12,815.57 7.67	-	39,119.57 23.40	39,300.00
JAMES LONGTIN LOCAL GOVERNMENT PUBLICATIONS	921.0	96.53	47.03	-	143.56	143.56
LEXIS NEXIS RISK SOLUTIONS BUREAU	426.5	-	-	0.73	0.73	
	921.0	5,482.26	2,671.01	-	8,153.27	8,154.00
LINES UP INC	921.0	26,896.00	13,104.00	-	40,000.00	40,000.00
MARTINDALE LLC	921.0	4,706.86	2,293.22	-	7,000.08	7,000.08
MATTHEW BENDER & COMPANY INC	921.0 930.2	53,369.36 4.92	26,002.09 2.39	-	79,371.45 7.31	79,378.76
MERGENT INC	930.2 921.0	36.82 1,593.00	17.94 776.12	-	54.76 2,369.12	2,423.88

NAME	ACCOUNT	ELECTRIC AMOUNT (\$)	GAS AMOUNT (\$)	COMMON AMOUNT (\$)	ACCOUNT AMOUNT (\$)	VENDOR AMOUNT (\$)
MCDERMOTT WILL & EMERY LLP	921.0	3,306.56	1,610.99	-	4,917.55	
	930.2	55.44	27.01	-	82.45	5,000.00
NATIONAL JOURNAL GROUP, INC	426.4	_	_	92,489.41	92,489.41	
	426.5	_	_	8,546.58	8,546.58	
	921.0	74,813.26	36,449.77	-	111,263.03	212,299.02
PACER SERVICE CENTER	921.0	37.65	18.35	-	56.00	56.00
REGENTS OF THE UNIVERSITY OF CALIFORNIA (CEB)	921.0	4,903.28	2,388.93	-	7,292.21	7,292.21
RELX INC	921.0	74,406.43	36,251.58	-	110,658.01	110,658.01
ROWMAN & LITTLEFIELD PUBLISHING GROUP INC	921.0	1,823.88	888.62	-	2,712.50	2,712.50
S&P GLOBAL MARKET INTELLIGENCE LLC	908.0	685.10	174.92	-	860.02	
	921.0	83,471.72	40,668.26	-	124,139.98	125,000.00
SCIENTECH A DIVISION OF CURTISS-WRIGHT	921.0	19,697.29	9,596.71	-	29,294.00	29,294.00
SHI INTERNATIONAL CORP	930.2	97,844.96	47,671.04	-	145,516.00	145,516.00
SUPER DERIVATIVES INC	426.5	_	_	28.88	28.88	
	557.0	34,345.71	_	_	34,345.71	
	583.0	93.99	_	_	93.99	
	588.0	985.44	-	_	985.44	
	807.5	_	11,980.77	_	11,980.77	
	903.0	7.83		_	7.83	
	908.0	877.74	1.96	-	879.70	
	930.2	73.08	35.60	-	108.68	48,431.00
TFS ENERGY FUTURES LLC	557.0	8,400.00	-	-	8,400.00	8,400.00
THE BUREAU OF NATIONAL AFFAIRS INC	921.0	31,831.72	15,508.73	-	47,340.45	
	930.2	107.28	52.27	-	159.55	47,500.00
THOMSON REUTERS TAX & ACCOUNTING INC	921.0	9,640.92	4,697.16	_	14,338.08	
	930.2	40.25	19.61	-	59.86	14,397.94
THOMSON WEST	921.0	247,904.34	120,781.48	-	368,685.82	368,685.82
TROUTMAN SANDERS LLP	921.0	1,831.88	892.51	-	2,724.39	
	930.2	27.30	13.31	-	40.61	2,765.00
TULLETT PREBON AMERICAS CORP	557.0	18,000.00	-	-	18,000.00	18,000.00
VENDOR SUBSCRIPTIONS						1,740,805.04
SUBSCRIPTIONS PURCHASED BY EMPLOYEES					_	823,974.19
TOTAL SUBSCRIPTIONS*						2,564,779.23

st Subscriptions include items such as, but not limited to, online and print publications.

CHARITABLE ORGANIZATION	UTILITY (\$)	FOUNDATION* (\$)	TOTAL (\$)
140 SQUAD CLUB	2,500.00	***	2,500.00
3 CORE, INC.	10,000.00		10,000.00
A PHILLIP RANDOLPH INSTITUTE SAN FRANCISCO CHAPTER ACTION COUNCIL OF MONTEREY COUNTY INC		40,000.00 2,500.00	40,000.00 2,500.00
AFRICAN AMERICAN COMMUNITY SERVICE AGENCY		3,000.00	3,000.00
AFRICAN AMERICAN WELLNESS PROJECT	10,000.00	3,000.00	10,000.00
AG INNOVATIONS NETWORK	25,000.00	100,000.00	125,000.00
AIM HIGH FOR HIGH SCHOOL	15,000.00		15,000.00
ALAMEDA COUNTY AGRICULTURAL FAIR ASSOCIATION ALAMEDA COUNTY COMMUNITY FOOD BANK	10,000.00 35,000.00		10,000.00 35,000.00
ALISA ANN RUCH BURN FOUNDATION	55,000.00	2,000.00	2,000.00
ALIVE & FREE- OMEGA BOYS CLUB OF SAN FRANCISCO	3,000.00		3,000.00
ALLAN HANCOCK COLLEGE FOUNDATION ALLIANCE TO SAVE ENERGY	5,000.00 10,000.00	15 000 00	5,000.00 25,000.00
AMADOR TUOLUMNE COMMUNITY RESOURCES	10,000.00	15,000.00	10,000.00
AMERICAN ASSOCIATION OF BLACKS IN ENERGY	10,000.00		10,000.00
AMERICAN CONSERVATORY THEATER	5,000.00		5,000.00
AMERICAN FOREST FOUNDATION AMERICAN INDIAN CHAMBER SCHOLARSHIP FUND	12,500.00 2,500.00	12,500.00 9,500.00	25,000.00 12,000.00
AMERICAN LEADERSHIP FORUM - MOUNTAIN VALLEY CHAPTER	10,000.00	6,000.00	16,000.00
AMERICAN LEADERSHIP FORUM-GREAT VALLEY CHAPTER INC	1,000.00	0,000.00	1,000.00
AMERICAN NATIONAL RED CROSS	200,000.00	550,000.00	750,000.00
AMERICAN PUBLIC WORKS ASSOCIATION		2,000.00	2,000.00
AMERICAN RIVER PARKWAY FOUNDATION INCORPORATED APIS MOBILIZE	5,000.00	5,000.00 50,000.00	5,000.00 55,000.00
ARCATA HOUSE PARTNERSHIP	7,500.00	50,000.00	7,500.00
ARIZONA 4-H YOUTH FOUNDATION	2,000.00		2,000.00
ASIAN ADVISORY COMMITTEE ON CRIME		2,000.00	2,000.00
ASIAN AMERICAN EDUCATION INSTITUTE	11 500 00	10,000.00	10,000.00
ASIAN AMERICANS FOR COMMUNITY INVOLVEMENT OF SANTA CLARA COUNTY ASIAN BUSINESS CENTER	11,500.00 25,000.00	5,000.00 25,000.00	16,500.00 50,000.00
ASIAN BUSINESS INSTITUTE AND RESOURCE CENTER	25,000.00	5,500.00	5,500.00
ASIAN HEALTH SERVICES		1,000.00	1,000.00
ASIAN PACIFIC AMERICAN LEADERSHIP FOUNDATION	50,000.00	100,000.00	150,000.00
ASIAN PACIFIC AMERICAN LEADERSHIP INSTITUTE ASIAN PACIFIC FUND	2,500.00 5,000.00	5,000.00	7,500.00 5,000.00
ASIAN PACIFIC FUND ASIAN PACIFIC ISLANDER AMER PUBLIC AFFAIRS-COMM EDUCATION FOUNDATION	3,000.00	25,000.00	25,000.00
ASIAN PACIFIC ISLANDER LEGISLATIVE CAUCUS FOUNDATION	25,000.00	25,000.00	50,000.00
ASIAN RESOURCES INC	5,000.00	10,000.00	15,000.00
ASTRA SOCIETY INTERNATIONAL		5,000.00	5,000.00
ATASCADERO ECONOMIC FOUNDATION AVILA BEACH CIVIC ASSOCIATION		4,000.00 1,000.00	4,000.00 1,000.00
BAGS OF HOPE-STOCKTON FOUNDATION		1,125.00	1,125.00
BARSTOW UNIFIED SCHOOL DISTRICT		1,000.00	1,000.00
BAY AREA BIKE PROJECT	25,000.00	4 000 00	25,000.00
BAY AREA BUSINESS ROUNDTABLE BAY AREA COMMUNITY RESOURCES	10,000.00	1,000.00	1,000.00 10,000.00
BAY AREA COUNCIL FOUNDATION	15,000.00	10,000.00	25,000.00
BAY AREA DISCOVERY MUSEUM		10,000.00	10,000.00
BAY ORG		10,000.00	10,000.00
BAY POINT COMMUNITY ALL N ONE BAYMEC COMMUNITY FOUNDATION		1,500.00 2,000.00	1,500.00 2,000.00
BAYVIEW HUNTERS POINT CENTER FOR ARTS AND TECHNOLOGY	10,000.00	2,000.00	10,000.00
BECOMING INDEPENDENT	2,500.00		2,500.00
BENICIA COMMUNITY ACTION COUNCIL		2,000.00	2,000.00
BEYOND DIFFERENCES BIC CUID LAND TRUCT	5,000.00 2,500.00		5,000.00
BIG SUR LAND TRUST BILINGUAL BROADCASTING FOUNDATION, INC.	10,000.00		2,500.00 10,000.00
BIPARTISAN POLICY CENTER INC	10,000.00	40,000.00	50,000.00
BLACK JOY PARADE		7,500.00	7,500.00
BLACK YOUTH LEADERSHIP PROJECT	1,500.00		1,500.00
BOB MORETTI MEMORIAL SCHOLARSHIP FOUNDATION BOOKER T WASHINGTON COMMUNITY SERVICE CENTER	5,000.00 1,500.00	8,500.00	5,000.00 10,000.00
BOYS & GIRLS CLUBS OF CENTRAL SONOMA COUNTY	1,500.00	1,000.00	1,000.00
BOYS & GIRLS CLUBS OF SILICON VALLEY	5,000.00		5,000.00
BOYS & GIRLS CLUBS OF STANISLAUS COUNTY		3,000.00	3,000.00
BOYS & GIRLS CLUBS OF THE NORTH VALLEY BUTTE AGRICULTURE FOUNDATION	10,000.00	4,000.00	14,000.00
BUTTE COMMUNITY COLLEGE FOUNDATION	10,000.00 10,000.00		10,000.00 10,000.00
BUTTE COUNTY FIRE SAFE COUNCIL	25,000.00		25,000.00
BUTTE COUNTY MOUNTED SHERIFF POSSE	10,000.00		10,000.00
BUTTE GLENN COMMUNITY COLLEGE DISTRICT	50,000.00	50,000.00	100,000.00
BUTTE HUMANE SOCIETY CAL STATE EAST BAY EDUCATIONAL FOUNDATION	5,000.00	10,000.00	5,000.00 10,000.00
CALIFORNIA 4-H FOUNDATION		1,000.00	1,000.00
CALIFORNIA ACADEMY OF SCIENCES	11,589.00	260,000.00	271,589.00
CALIFORNIA ASIAN PACIFIC CHAMBER OF COMMERCE FOUNDATION	40,000,00	50,000.00	50,000.00
CALIFORNIA ASSOCIATION OF AREA AGENCIES ON AGING CALIFORNIA CAPITOL BLACK STAFF ASSOCIATION	10,000.00 1,000.00		10,000.00 1,000.00
CALIFORNIA CAPITOL BLACK STAFF ASSOCIATION CALIFORNIA CENTER	5,000.00		5,000.00
CALIFORNIA CHANGELAWYERS	2,000.00	10,000.00	10,000.00
CALIFORNIA CHILDREN & FAMILIES FOUNDATION, INC.	10,000.00		10,000.00
CALIFORNIA COAST COPS N KIDS INC.		1,850.00	1,850.00
CALIFORNIA COUNTIES FOUNDATION INC CALIFORNIA DEPARTMENT OF FORESTRY AND FIRE PROTECTION HUMBOLDT DEL NORTE	10,000.00	25,000.00	25,000.00 10,000.00
CALIFORNIA DRAGON BOAT ASSOCIATION	10,000.00	1,000.00	1,000.00
CALIFORNIA DVBE ALLIANCE		2,500.00	2,500.00
CALIFORNIA FILM INSTITUTE		5,000.00	5,000.00

CHARITABLE ORGANIZATION	UTILITY (\$)	FOUNDATION* (\$)	TOTAL (\$)
CALIFORNIA FIRE FOUNDATION	1,000,000.00		1,000,000.00
CALIFORNIA FORWARD	25,000.00		25,000.00
CALIFORNIA FOUNDATION ON THE ENVIRONMENT AND THE ECONOMY	20,000.00	30,000.00	50,000.00
CALIFORNIA HISPANIC CHAMBERS OF COMMERCE FOUNDATION	25,000.00	50,000.00	75,000.00
CALIFORNIA JEWISH LEGISLATIVE CAUCUS LEADERSHIP FOUNDATION CALIFORNIA LEGISLATIVE BLACK CAUCUS POLICY INSTITUTE	5,000.00 55,000.00		5,000.00 55,000.00
CALIFORNIA POLYTECHNIC STATE UNIVERSITY FOUNDATION	2,500.00		2,500.00
CALIFORNIA STATE PARKS FOUNDATION	_,,,,,,,,,	50,000.00	50,000.00
CALIFORNIA STATE UNIVERSITY FRESNO FOUNDATION	2,500.00	2,000.00	4,500.00
CALIFORNIA STATE UNIVERSITY, CHICO RESEARCH FOUNDATION	15,000.00		15,000.00
CALIFORNIA WOMEN IN ENERGY CALIFORNIA WOMEN LEAD	5,000.00 20,000.00		5,000.00 20,000.00
CAMP PHOENIX	20,000.00	1,125.00	1,125.00
CAMPBELL CHAMBER COMMUNITY FOUNDATION		1,000.00	1,000.00
CANAL ALLIANCE	10,000.00		10,000.00
CAPA COMMUNITY EDUCATION FUND		1,250.00	1,250.00
CAREER TECHNICAL EDUCATION FOUNDATION SONOMA COUNTY CARL B. METOYER CENTER FOR FAMILY COUNSELING	10,000.00	2,500.00	2,500.00 10,000.00
CASA CIRCULO CULTURAL INC	10,000.00	3,000.00	3,000.00
CATHOLIC CHARITIES OF SANTA CLARA COUNTY		2,000.00	2,000.00
CATHOLIC COUNCIL FOR THE SPANISH SPEAKING OF THE DIOCESE OF STOCKTON		7,500.00	7,500.00
CDF FIREFIGHTERS BENEVOLENT FOUNDATION	20,000.00		20,000.00
CDP NORTH AMERICA, INC CELEBRATE ANTIOCH FOUNDATION	20,000.00 1,000.00		20,000.00 1,000.00
CENTER FOR ASIAN AMERICANS UNITED FOR SELF-EMPOWERMENT INC	10,000.00		10,000.00
CENTER FOR CLIMATE AND ENERGY SOLUTIONS INC.	25,000.00		25,000.00
CENTER FOR ENERGY WORKFORCE DEVELOPMENT	10,000.00		10,000.00
CENTER FOR FATHERS AND FAMILIES	5,000.00		5,000.00
CENTER FOR IMMIGRANT PROTECTION CENTER FOR VOLUNTEER AND NONPROFIT LEADERSHIP OF MARIN	7,250.00	1,125.00 5,000.00	1,125.00 12,250.00
CENTER FOR VOLUNTEER AND NONPROPIT LEADERSHIP OF MARIN CENTRAL CALIFORNIA ANIMAL DISASTER TEAM	10,000.00	3,000.00	10,000.00
CENTRAL CALIFORNIA ASTHMA COLLABORATIVE	11,500.00	2,000.00	13,500.00
CENTRAL COAST ECONOMIC FORECAST	5,000.00		5,000.00
CENTRAL COAST ENERGY SERVICES INC	25,000.00		25,000.00
CENTRAL VALLEY COMMUNITY FOUNDATION CENTRAL VALLEY HISPANIC FOUNDATION	2,500.00	2 000 00	2,500.00
CENTRAL VALLEY OPPORTUNITY CENTER (CVOC)	10,000.00	3,000.00	3,000.00 10,000.00
CERES CHAMBER OF COMMERCE SCHOLARSHIP FOUNDATION	10,000.00	3,000.00	3,000.00
CERES, INC.	35,000.00		35,000.00
CHABOT SPACE & SCIENCE CENTER FOUNDATION		4,300.00	4,300.00
CHARITABLE FUND BENEFITTING GARDENA	2,500.00		2,500.00
CHICANA FOUNDATION OF NORTHERN CALIFORNIA CHICO COMMUNITY SHELTER PARTNERSHIP	9,000.00 5,000.00		9,000.00 5,000.00
CHICO HOUSING ACTION TEAM	10,000.00		10,000.00
CHICO ROTARY CLUB FOUNDATION	2,500.00		2,500.00
CHILDRENS MUSEUM OF SONOMA COUNTY	2,500.00		2,500.00
CHINATOWN COMMUNITY DEVELOPMENT CENTER		10,000.00	10,000.00
CHINESE HOSPITAL ASSOCIATION CHOICE IN AGING	6,000.00 19,181.00	5,000.00	6,000.00 24,181.00
CHOICE IN AGING CHP 11 99 FOUNDATION	2,500.00	3,000.00	2,500.00
CHRISTMAS IN THE PARK	_,,,,,,,,,	5,000.00	5,000.00
CITY OF EUREKA	15,000.00		15,000.00
CITY OF FRESNO	20,000.00	2,000.00	22,000.00
CITY OF KING CITY OF LOS BANOS	1,000.00	2,500.00	2,500.00 1,000.00
CITY OF MADERA	4.000.00		4,000.00
CITY OF SANGER	1,000.00	2,500.00	2,500.00
CITYSERVE NETWORK	2,500.00		2,500.00
CLEAR CREEK COMMUNITY SERVICES DISTRICT	10,000.00		10,000.00
CLOVIS EMERGENCY RESPONSE TEAM		5,000.00	5,000.00
COLAB FOUNDATION COLLECTIVE IMPACT	13,000.00	3,000.00	3,000.00 13,000.00
COMMUNITY ACTION AGENCY OF BUTTE COUNTY INC	105,000.00		105,000.00
COMMUNITY ACTION OF NAPA VALLEY	50,000.00		50,000.00
COMMUNITY ACTION PARTNERSHIP OF KERN	5,000.00		5,000.00
COMMUNITY ACTION PARTNERSHIP OF SONOMA COUNTY	10,000.00	1 000 00	10,000.00
COMMUNITY CHILD CARE COUNCIL OF SONOMA COUNTY COMMUNITY ECONOMIC DEVELOPMENT ASSOCIATION OF POLLOCK PINES	10.000.00	1,000.00	1,000.00 10,000.00
COMMUNITY EDUCATION PARTNERSHIPS	10,000.00	5,000.00	5,000.00
COMMUNITY EMERGENCY RESPONSE VOLUNTEERS OF THE MONTEREY PENINSULA	10,000.00		10,000.00
COMMUNITY FAMILY GUIDANCE CENTER	5,000.00		5,000.00
COMMUNITY FOOD BANK OF SAN BENITO COUNTY	5,000.00	51 000 00	5,000.00
COMMUNITY FOUNDATION OF THE NAPA VALLEY COMMUNITY FOUNDATION SONOMA COUNTY	50,000.00 102,500.00	51,000.00	101,000.00 102,500.00
COMMUNITY HOUSING IMPROVEMENT PROGRAM	5,000.00		5,000.00
COMMUNITY INITIATIVES	10,000.00		10,000.00
COMMUNITY MATTERS		1,000.00	1,000.00
COMMUNITY OVERCOMING RELATIONSHIP ABUSE	100 000 00	1,000.00	1,000.00
COMMUNITY PARTNERS COMMUNITY YOUTH CENTER OF SAN FRANCISCO	100,000.00	10,000.00	100,000.00 10,000.00
COMMUNITY YOUTH CENTER OF SAN FRANCISCO CONGRESS OF CALIFORNIA SENIORS EDUCATION & RESEARCH FUND	2,500.00	17,500.00	20,000.00
CONGRESSIONAL BLACK CAUCUS FOUNDATION, INC.	10,000.00	10,000.00	20,000.00
CONGRESSIONAL CLUB MUSEUM AND FOUNDATION	5,000.00		5,000.00
CONGRESSIONAL HISPANIC CAUCUS INSTITUTE, INC.	25,000.00	15,000.00	40,000.00
CONGRESSIONAL HISPANIC LEADERSHIP INSTITUTE INC	30,000.00	30,000.00	60,000.00
CONGRESSIONAL MANAGEMENT FOUNDATION CONSERVATION SOCIETY OF CALIFORNIA	1,000.00	72,500.00	1,000.00 72,500.00
CONTEMPORARY JEWISH MUSEUM	22,900.00	72,300.00	22,900.00
	-,		,

CHARITABLE ORGANIZATION	UTILITY (\$)	FOUNDATION* (\$)	TOTAL (\$)
CONTRA COSTA ECONOMIC PARTNERSHIP INC	5,000.00		5,000.00
CORO NORTHERN CALIFORNIA	10,000.00		10,000.00
COUNCIL ON AGING SERVICES FOR SENIORS	5,000.00		5,000.00
COUNTY OF KINGS	2,500.00		2,500.00
COUNTY OF MENDOCINO	50,000.00		50,000.00
COUNTY OF MONTEREY		2,500.00	2,500.00
COUNTY OF SAN MATEO		3,500.00	3,500.00
COUNTY OF TUOLUMNE	2,500.00		2,500.00
CUESTA COLLEGE FOUNDATION CYPRESS MANDELA TRADING CENTER, INC.	5,000.00	100,000,00	5,000.00
CYPRESS MANDELA TRAINING CENTER, INC. DELTA RESEARCH AND EDUCATIONAL FOUNDATION		100,000.00 2,500.00	100,000.00 2,500.00
DEMEO TEEN CLUB INC		3,400.00	3,400.00
DIABLO BALLET		2,050.00	2,050.00
DISABILITY: IN	30,000.00	2,050.00	30,000.00
DOLLAR ENERGY FUND	200,000.00		200,000.00
DOWNTOWN AND COMMUNITY PARTNERSHIP INC		4,000.00	4,000.00
EARTHQUAKE ENGINEERING RESEARCH INSTITUTE INC	500.00		500.00
EAST BAY COLLEGE FUND	60,000.00	350,000.00	410,000.00
EAST OAKLAND YOUTH DEVELOPMENT CENTER		103,500.00	103,500.00
ECONOMIC DEVELOPMENT & FINANCING CORPORATION	10,000.00		10,000.00
ECONOMIC DEVELOPMENT CORPORATION OF MADERA COUNTY		2,500.00	2,500.00
ECONOMIC DEVELOPMENT ON THIRD	2,500.00	5 000 00	2,500.00
ECONOMIC VITALITY RESEARCH & EDUCATION FOUNDATION EDEN COMMUNITY FOUNDATION		5,000.00 2,500.00	5,000.00 2,500.00
EDEN COMMUNITY FOUNDATION EDEN INFORMATION & REFERRAL SERVICE, INC.	25,000.00	25,000.00	50,000.00
EDGEWOOD CENTER FOR CHILDREN AND FAMILIES	1,000.00	23,000.00	1,000.00
EL CONCILIO OF SAN MATEO COUNTY	10.000.00		10,000.00
EL DORADO COUNTY HEALTH AND HUMAN SERVICES AGENCY ANIMAL SERVICES	3,000.00		3,000.00
ELSIE ALLEN HIGH SCHOOL FOUNDATION	3,000.00		3,000.00
EMERGENCY FOOD BANK	5,000.00		5,000.00
ENLOE HEALTH FOUNDATION	18,000.00		18,000.00
EQUALITY CALIFORNIA INSTITUTE	50,000.00		50,000.00
ESTERO RADIO CLUB INC.		2,000.00	2,000.00
ETHICS RESOURCE CENTER INC		25,000.00	25,000.00
EUREKA RESCUE MISSION	10,000.00		10,000.00
EXPLORATORIUM	10,750.00	75,000.00	85,750.00
FOODINC	5,000,00	2,500.00	2,500.00
FAMILY PROMISE OF SACRAMENTO	5,000.00		5,000.00
FBI NATIONAL ACADEMY ASSOCIATES INC. CALIFORNIA CHAPTER FBIAA MEMORIAL COLLEGE FUND	2,500.00	2,500.00	2,500.00 2,500.00
FILIPINO AMERICAN DEVELOPMENT FOUNDATION		1,200.00	1,200.00
FIRE CHIEFS ASSOCIATION OF HUMBOLDT COUNTY		5,000.00	5,000.00
FIRE CHIEF'S ASSOCIATION OF SHASTA COUNTY		2,500.00	2,500.00
FOOD BANK CONTRA COSTA AND SOLANO	20,000.00	2,500.00	20,000.00
FOOD BANK OF EL DORADO COUNTY	20,000.00		20,000.00
FOOD BANK OF MONTEREY COUNTY	10,000.00		10,000.00
FOOD BANK OF NEVADA COUNTY INC.	10,000.00		10,000.00
FOOD BANK OF SANTA BARBARA COUNTY		2,000.00	2,000.00
FOOD FOR PEOPLE, INC.	25,000.00		25,000.00
FOOTHILL-DE ANZA COMMUNITY COLLEGES FOUNDATION	3,000.00	2,100.00	5,100.00
FORESTRY EDUCATORS INCORPORATED		5,000.00	5,000.00
FORWARD FRESNO FOUNDATION, INC.		5,000.00	5,000.00
FOUNDATION FOR CALIFORNIA'S TECHNOLOGY AND INNOVATION ECONOMY FOUNDATION FOR LEADERSHIP CALIFORNIA		25,000.00	25,000.00
FOUNDATION FOR LEADERSHIP CALIFORNIA FOUNDATION FOR NAPA RECREATION	5,000.00	25,000.00	25,000.00 5,000.00
FRANCISCAN ACTION NETWORK	27,500.00		27,500.00
FRANKLIN WILDCATS YOUTH FOOTBALL & CHEER	2,500.00		2,500.00
FREED CENTER FOR INDEPENDENT LIVING	5,000.00		5,000.00
FREMONT OPERA INC.	1,250.00		1,250.00
FRESNO AREA HISPANIC FOUNDATION		5,000.00	5,000.00
FRESNO COUNTY ECONOMIC OPPORTUNITIES COMMISSION		1,500.00	1,500.00
FRESNO FIRE CHIEF'S FOUNDATION		5,000.00	5,000.00
FRESNO METRO BLACK CHAMBER FOUNDATION		5,000.00	5,000.00
FRESNO POLICE AND NEIGHBORHOOD WATCH ASSOCIATION	2,500.00		2,500.00
FRESNO'S CHAFFE ZOO CORPORATION	2,000.00		2,000.00
FRIENDS OF FIVE CITIES FIRE AUTHORITY		3,000.00	3,000.00
FRIENDS OF MARIPOSA COUNTY SHERIFFS SEARCH AND RESCUE	2,500.00	1 000 00	2,500.00
FRIENDS OF THE BILL WILLIAMS RIVER AND HAVASU NATIONAL WILDLIFE REFUGES	2.500.00	1,000.00	1,000.00
FRIENDS OF THE MORRO BAY FIRE DEPARTMENT FULL CIRCLE FUND	2,500.00	10,000.00	2,500.00 10,000.00
G E M S INC		2,375.00	2,375.00
GALLO CENTER FOR THE ARTS INC	5,000.00	2,373.00	5,000.00
GENERATION CITIZEN	5,000.00	1,125.00	1,125.00
GIANTS COMMUNITY FUND	50,000.00	-,	50,000.00
GIRLS INCORPORATED OF ALAMEDA COUNTY		17,250.00	17,250.00
GIRLS ON THE RUN OF BUTTE COUNTY	2,500.00		2,500.00
GLOBAL WOMENS INNOVATION NETWORK	25,000.00		25,000.00
GLOBALSF		15,000.00	15,000.00
GOLD NUGGET DAYS, INC.	10,000.00		10,000.00
GOLDEN GATE BUSINESS ASSOCIATION FOUNDATION		2,500.00	2,500.00
GOLDEN STATE WARRIORS COMMUNITY FOUNDATION	100,000.00		100,000.00
GOVERNOR'S CUP FOUNDATION, INC.	40,000.00		40,000.00
GREATER BAKERSFIELD VISION 2000, INC.	10.000.00	4,000.00	4,000.00
GREATER HAYWARD AREA RECREATION AND PARK FOUNDATION	10,000.00		10,000.00
GREATER SACRAMENTO URBAN LEAGUE, INC.	5,000.00	2 000 00	5,000.00
GREATER VALLEJO PARK RECREATION AND OPEN SPACE FOUNDATION GREEN FOOTHILLS FOUNDATION		3,000.00 1,000.00	3,000.00 1,000.00
GROVER BEACH COMMUNITY FOUNDATION	6,500.00	1,000.00	6,500.00
	0,500.00		0,500.00

CHARITABLE ORGANIZATION	UTILITY (\$)	FOUNDATION* (\$)	TOTAL (\$)
GROWING MERCED FOUNDATION	2,500.00		2,500.00
HABITAT FOR HUMANITY FRESNO INC.	5,000.00		5,000.00
HABITAT FOR HUMANITY GREATER SAN FRANCISCO INC.		65,000.00	65,000.00
HABITAT FOR HUMANITY OF BUTTE COUNTY	10,000.00	5,000.00	15,000.00
HABITAT FOR HUMANITY OF SONOMA COUNTY HABITAT FOR HUMANITY WESTSIDE MERCED COUNTY	5,000.00 2,000.00	5,000.00	10,000.00 2,000.00
HABITAT FOR HUMANITY, EAST BAY & SILICON VALLEY	2,000.00	85,000.00	85,000.00
HABITAT FOR HUMANITY, GOLDEN EMPIRE		5,000.00	5,000.00
HABITAT FOR HUMANITY, MARIPOSA COUNTY		5,000.00	5,000.00
HABITAT FOR HUMANITY, SAN LUIS OBISPO COUNTY	5,000.00		5,000.00
HABITAT FOR HUMANITY, STANISLAUS COUNTY		5,000.00	5,000.00
HABITAT FOR HUMANITY, TUOLUMNE COUNTY HAMILTON FAMILIES		5,000.00 5,000.00	5,000.00 5,000.00
HANDI RIDERS	2,500,00	5,000.00	2,500.00
HEALY SENIOR CENTER OF SOUTHERN HUMBOLDT INC	7,500.00		7,500.00
HINKLEY SENIOR CITIZENS		3,000.00	3,000.00
HISPANAS ORGANIZED FOR POLITICAL EQUALITY	75,000.00	4 700 00	75,000.00
HISPANIC CHAMBER FOUNDATION OF TULARE-KINGS COUNTIES HISPANIC FOUNDATION OF SILICON VALLEY	5,000.00	1,500.00 8,000.00	1,500.00 13,000.00
HISPANICS IN ENERGY	20,000.00	10,000.00	30,000.00
HISTORY CENTER OF SAN LUIS OBISPO COUNTY	,,	1,000.00	1,000.00
HONEY RUN COVERED BRIDGE ASSOCIATION	20,000.00		20,000.00
HOPLAND BAND OF POMO INDIANS	100,000.00		100,000.00
HORIZONS FOUNDATION	4,000.00		4,000.00 5,000.00
HOSPICE OF SAN JOAQUIN HUMAN INVESTMENT PROJECT INC HIP HOUSING	5,000.00	1.000.00	1,000.00
HUMBOLDT SENIOR RESOURCE CENTER	7,500.00	1,000.00	7,500.00
IAFF LOCAL 1507 CHARITY FOUNDATION		1,000.00	1,000.00
IMPRINT CITY		10,000.00	10,000.00
INNOVATIVE HEALTH CARE SERVICES		2,250.00	2,250.00
INSTITUTE OF ELECTRICAL AND ELECTRONICS ENGINEERING INTERFACE CHILDREN & FAMILY SERVICES	3,000.00 250,000.00		3,000.00 250,000.00
INTERFACE CHILDREIN & FAMILT SERVICES INTERFAITH FOODBANK AMADOR	5,000.00	5,000.00	10,000.00
INTERNATIONAL OCEAN FILM FESTIVAL INC	2,500.00	5,000.00	2,500.00
INVICTUS FOUNDATION		5,000.00	5,000.00
IRANIAN SCHOLARSHIP FOUNDATION, INC.		10,000.00	10,000.00
JACK AND JILL OF AMERICA FOUNDATION	5,000.00		5,000.00
JAPANESE CULTURAL & COMMUNITY CENTER OF NORTHERN CALIFORNIA JAPANTOWN TASK FORCE INC	2,500.00	3,500.00	2,500.00 3,500.00
JESUS PROVIDES OUR DAILY BREAD	10,000.00	3,300.00	10,000.00
JOHN BURTON FOUNDATION	10,000.00	25,000.00	25,000.00
JOHN MUIR LAND TRUST	10,000.00		10,000.00
JUNIOR ACHIEVEMENT OF NORTHERN CALIFORNIA	10,000.00		10,000.00
JUNIOR CENTER OF ART & SCIENCE	15,000.00		15,000.00
KARUK TRIBE KERN COUNTY TAXPAYERS EDUCATION FUND INC	25,000.00	4,400.00	25,000.00 4,400.00
KERN ECONOMIC DEVELOPMENT CORPORATION	10,000.00	4,400.00	10,000.00
KIDS AGAINST HUNGER BAY AREA	,	2,000.00	2,000.00
KIMOCHI, INC.	1,500.00	25,000.00	26,500.00
KIVA MICROFUNDS		28,000.00	28,000.00
KWMR - WEST MARIN COMMUNITY RADIO LA COCINA INC	10,000.00 5,000.00		10,000.00 5,000.00
LA COOPERATIVA CAMPESINA DE CALIFORNIA	10,000.00		10,000.00
LAKE COUNTY OFFICE OF EDUCATION	5,000.00		5,000.00
LAKESHORE LIONS FOUNDATION INC		1,000.00	1,000.00
LATINA COALITION OF SILICON VALLEY		1,000.00	1,000.00
LATINO LEADERS NETWORK INC	5,000.00	2 000 00	5,000.00
LATINO LEADERSHIP ALLIANCE LATINO SERVICE PROVIDERS	5,000.00	3,000.00	3,000.00 5,000.00
LEADERSHIP FOR URBAN RENEWAL NETWORK, INC.	3,000.00	25,000.00	25,000.00
LEADERSHIP MONTEREY COUNTY		2,000.00	2,000.00
LGBTQ VICTORY INSTITUTE INC.	25,000.00		25,000.00
LIFE STEPS FOUNDATION INC.		1,050.00	1,050.00
LIGHTHOUSE FOR THE BLIND AND VISUALLY IMPAIRED	15,000.00		15,000.00
LITERACY LAB LITTLE LAKE FIRE PROTECTION DISTRICT	20,000.00	7,500.00	20,000.00 7,500.00
LOCAL GOVERNMENT COMMISSION	5,000.00	7,300.00	5,000.00
LOS ANGELES CLEANTECH INCUBATOR	20,000.00		20,000.00
LOS CIEN SONOMA COUNTY INC	1,000.00	2,500.00	3,500.00
LUTHER BURBANK MEMORIAL FOUNDATION	2,500.00		2,500.00
MADERA COUNTY SHERIFF'S FOUNDATION	5,000,00	5,000.00	5,000.00
MAGALIA COMMUNITY CHURCH MAKE-A-WISH FOUNDATION	5,000.00	1,000.00	5,000.00 1,000.00
MANNA HOUSE OF MARIPOSA COUNTY	5,000,00	1,000.00	5,000.00
MARIN CULTURAL ASSOCIATION	5,000.00		5,000.00
MARIN ECONOMIC FORUM		2,000.00	2,000.00
MARIN SENIOR COORDINATING COUNCIL INCORPORATED	5,000.00		5,000.00
MARIPOSA COUNTY MARIPOSA COUNTY	50,000.00	2 100 00	50,000.00
MARIPOSA COUNTY MARIPOSA COUNTY RESOURCE CONSERVATION DISTRICT	10,000.00	2,100.00	2,100.00 10,000.00
MATH/SCIENCE NUCLEUS	1,250.00		1,250.00
MCHCC SCHOLARSHIP FOUNDATION	1,230.00	2,500.00	2,500.00
MENDOCINO COUNTY SUPERINTENDENT OF SCHOOLS	10,000.00		10,000.00
MENDOCINO FOOD & NUTRITION PROGRAM INC	5,000.00		5,000.00
MERCED COUNTY SPRING FAIR HERITAGE FOUNDATION	2,000.00		2,000.00
MERCY FOUNDATION NORTH MERCY PEDALERS, INC.	15,000.00 2,000.00		15,000.00 2,000.00
MILL VALLEY ASSOCIATION OF VOLUNTEER FIREFIGHTERS	5,000.00 5,000.00		5,000.00
	5,000.00		5,000.00

PACIFIC GAS AND ELECTRIC COMPANY DONATIONS FOR THE YEAR ENDED DECEMBER 31, 2019

CHARITABLE ORGANIZATION	UTILITY (\$)	FOUNDATION* (\$)	TOTAL (\$)
MIRA THEATRE GUILD, INC	5,000.00		5,000.00
MONTEREY COUNTY SYMPHONY ASSOCIATION	1,250.00		1,250.00
MONTEREY FIRE SAFE COUNCIL INC	8,000.00	2 000 00	8,000.00
MOUNTAIN VIEW PUBLIC SAFETY FOUNDATION MUSEUM OF THE AFRICAN DIASPORA	25,000.00	3,000.00	3,000.00 25,000.00
NALEO EDUCATIONAL FUND	45,000.00	30,000.00	75,000.00
NAPA COUNTY HISPANIC NETWORK	5,000.00	,	5,000.00
NAPA VALLEY UNIFIED SCHOOL DISTRICT		2,000.00	2,000.00
NATIONAL ASIAN AMERICAN COALITION	5,000.00	5,000.00	10,000.00
NATIONAL CENTER FOR LESBIAN RIGHTS NATIONAL COALITION OF 100 BLACK WOMEN-SACRAMENTO CHAPTER	35,000.00 2,500.00		35,000.00 2,500.00
NATIONAL COALITION OF TOO BEACK WOMEN-SACKAMENTO CHAFTER NATIONAL ENERGY AND UTILITY AFFORDABILITY COALITION	25,000.00	15,000.00	40,000.00
NATIONAL ENERGY EDUCATION DEVELOPMENT PROJECT, INC.	50,000.00	,	50,000.00
NATIONAL ENERGY RESOURCES ORGANIZATION	1,000.00		1,000.00
NATIONAL MINORITY SUPPLIER DEVELOPMENT COUNCIL, INC.		9,000.00	9,000.00
NATIONAL SAFETY COUNCIL	15,000.00		15,000.00
NATIONAL SOCIETY OF BLACK ENGINEERS NATUREBRIDGE	10,000.00	10,000.00	10,000.00 10,000.00
NAWBO-CALIFORNIA EDUCATION FUND		1,500.00	1,500.00
NEEDLES UNIFIED SCHOOL DISTRICT		1,000.00	1,000.00
NEHEMIAH COMMUNITY FOUNDATION INC	10,000.00		10,000.00
NEW DAY FOR CHILDREN	100,000,00	1,125.00	1,125.00
NEW PARADIGM COLLEGE NGLCC FOUNDATION	100,000.00 35,000.00		100,000.00 35,000.00
NIHONMACHI STREET FAIR INCORPORATED	33,000.00	2,500.00	2,500.00
NORCAL SERVICES FOR DEAF AND HARD OF HEARING		1,250.00	1,250.00
NORTH BAY ORGANIZING PROJECT	25,000.00		25,000.00
NORTH PENINSULA FOOD PANTRY & DINING CENTER OF DALY CITY		1,000.00	1,000.00
NORTH VALLEY ANIMAL DISASTER GROUP NORTH VALLEY COMMUNITY FOUNDATION	5,000.00		5,000.00
NORTH VALLEY COMMUNITY FOUNDATION NORTHERN CALIFORNIA GRANTMAKERS	80,000.00 50,000.00		80,000.00 50,000.00
NORTHERN CALLI ORGAN MARKERS NORTHERN CIRCLE INDIAN HOUSING AUTHORITY	20,000.00		20,000.00
NORTHERN RURAL COMMUNITIES DEVELOPMENT INC	10,000.00		10,000.00
NOVATO FIRE FOUNDATION	5,000.00		5,000.00
NOVATO FIRE PROTECTION DISTRICT	50,000.00	4 000 00	50,000.00
NUESTRA CASA DE EAST PALO ALTO	20,000,00	1,000.00	1,000.00 20,000.00
NUESTRA COMUNIDAD OAKLAND ATHLETICS COMMUNITY FUND	20,000.00	15,000.00	15,000.00
OAKLAND JOBS FOUNDATION		2,000.00	2,000.00
OAKLAND METROPOLITAN CHAMBER OF COMMERCE FOUNDATION		2,500.00	2,500.00
OAKLAND MUSEUM OF CALIFORNIA FOUNDATION	6,700.00		6,700.00
OAKLAND NATIVES GIVE BACK FUND	5 000 00	5,000.00	5,000.00
OAKLAND PARKS AND RECREATION FOUNDATION OAKLAND POLICE FOUNDATION	5,000.00	1,500.00 2,500.00	6,500.00 2,500.00
OAKLAND PUBLIC EDUCATION FUND	50,000.00	165,000.00	215,000.00
OLE HEALTH FOUNDATION	5,000.00	,	5,000.00
ONE HUNDRED CLUB OF SAN MATEO COUNTY EDWIN JOHNSON		1,500.00	1,500.00
O'NEILL SEA ODYSSEY	1,250.00		1,250.00
OPEN DOOR LEGAL OPERATION FREEDOMS PAWS		10,000.00	10,000.00
PACIFIC ASIAN AMERICAN WOMEN BAY AREA COALITION	5,450.00	2,250.00	2,250.00 5,450.00
PACIFIC BRIDGE ARTS FOUNDATION	3,430.00	20,000.00	20,000.00
PARADISE CHOCOLATE FEST INC	2,500.00		2,500.00
PARADISE PERFORMING ARTS CENTER	5,000.00		5,000.00
PARADISE ROTARY FOUNDATION	5,000.00		5,000.00
PARADISE UNIFIED SCHOOL DISTRICT PASO ROBLES ACORN	25,000.00	2.000.00	25,000.00 2,000.00
PASTOR OF ST FRANCIS OF ASSISI PARISH SACRAMENTO A CORPORATION SOLE	2,500.00	2,000.00	2,500.00
PENINSULA FIRE PROTECTION DISTRICT	10,000.00		10,000.00
PEPPERWOOD FOUNDATION	100,000.00		100,000.00
PERSIAN WOMEN IN TECH		1,125.00	1,125.00
PITTSBURG UNIFIED SCHOOL DISTRICT PLACER FOOD BANK	100,000.00	20,000.00	20,000.00
PLACER FOOD BANK PLACER LAND TRUST	100,000.00	5,000.00	100,000.00 5,000.00
PLAYWORKS EDUCATION ENERGIZED		15,000.00	15,000.00
PLEASANT VALLEY HIGH SCHOOL SPORTS BOOSTERS	2,500.00		2,500.00
PLUMAS COUNTY		2,250.00	2,250.00
PLUMAS COUNTY FIRE SAFE COUNCIL INC		2,000.00	2,000.00
POINT SAN LUIS LIGHTHOUSE KEEPERS POLICE ATHLETIC LEAGUE OF DALY CITY		1,000.00 2,000.00	1,000.00 2,000.00
PUENTE DE LA COSTA SUR		2,000.00	2,000.00
RANCHO CIELO	2,000.00	2,000.00	2,000.00
REBUILDING TOGETHER SAN FRANCISCO		7,500.00	7,500.00
REDWOOD COAST SENIORS, INC.	7,500.00		7,500.00
REDWOOD COMMUNITY ACTION AGENCY	25,000.00		25,000.00
REDWOOD EMPIRE FOOD BANK REEDLEY PARKS RECREATION FOUNDATION	500,000.00	1,200.00	500,000.00 1,200.00
REGENTS OF THE UNIVERSITY OF CALIFORNIA	5,000.00	1,200.00	5,000.00
REGENTS OF THE UNIVERSITY OF CALIFORNIA, UNIVERSITY OF CALIFORNIA, DAVIS	2,000.00	20,000.00	20,000.00
REGIONAL PARKS FOUNDATION	3,250.00		3,250.00
REINVENT STOCKTON FOUNDATION	50,000.00	100,000.00	150,000.00
RICHMOND DISTRICT NEIGHBORHOOD CENTER, INC.	10,000.00	5,000.00	15,000.00
RIVER CATS FOUNDATION ROSE PAK COMMUNITY FUND	5,000.00	10,000.00	5,000.00 10,000.00
RUNNING START	12,000.00	38,000.00	50,000.00
RUSSIAN RIVER ROTARY FOUNDATION	12,000.00	1,000.00	1,000.00
RUSSIAN RIVERKEEPER	5,000.00	,	5,000.00
SACRAMENTO BLACK CHAMBER OF COMMERCE FOUNDATION INC.	5,000.00	10,000.00	15,000.00

PACIFIC GAS AND ELECTRIC COMPANY DONATIONS FOR THE YEAR ENDED DECEMBER 31, 2019

CHARITABLE ORGANIZATION	UTILITY (\$)	FOUNDATION* (\$)	TOTAL (\$)
SACRAMENTO BUSINESS SERVICES CENTER	υπειτ (ψ)	7,500.00	7,500.00
SACRAMENTO BUSINESS SERVICES CERVIER SACRAMENTO METRO CHAMBER FOUNDATION	19,750.00	7,500.00	19,750.00
SACRAMENTO REGIONAL CONSERVATION CORPS INC	2,500.00		2,500.00
SACRAMENTO TREE FOUNDATION		5,000.00	5,000.00
SALINAS AREA CHAMBER OF COMMERCE FOUNDATION		2,000.00	2,000.00
SALINAS BIZCOM SAMARITAN HOUSE		2,000.00	2,000.00 1,000.00
SAN CARLOS EDUCATIONAL FOUNDATION		1,000.00 1,000.00	1,000.00
SAN FRANCISCO AIDS FOUNDATION		1,125.00	1,125.00
SAN FRANCISCO ASSOCIATION OF REALTORS FOUNDATION		5,000.00	5,000.00
SAN FRANCISCO CHAMBER OF COMMERCE FOUNDATION	10,500.00		10,500.00
SAN FRANCISCO COMMUNITY AGENCIES RESPONDING TO DISASTER		20,000.00	20,000.00
SAN FRANCISCO FIREFIGHTERS TOY PROGRAM SAN FRANCISCO FIRST TEE	25,000.00	25,000.00	25,000.00 25,000.00
SAN FRANCISCO FLEET WEEK ASSOCIATION	23,000.00	25,000.00	25,000.00
SAN FRANCISCO FOOD BANK	125,000.00	25,000.00	150,000.00
SAN FRANCISCO PLANNING AND URBAN RESEARCH ASSOCIATION	15,000.00	3,000.00	18,000.00
SAN FRANCISCO POLICE ACTIVITIES LEAGUE	2,500.00		2,500.00
SAN FRANCISCO ZOOLOGICAL SOCIETY SAN JOAQUIN COUNTY HISPANIC FOUNDATION INC	15,000.00	5,000.00	15,000.00 5,000.00
SAN JOAQUIN COUNTY OFFICE OF EDUCATION EDUCATIONAL FOUNDATION	5,000.00	5,000.00	5,000.00
SAN JOSE PARKS FOUNDATION		3,000.00	3,000.00
SAN LEANDRO EDUCATION FOUNDATION		2,500.00	2,500.00
SAN LUIS OBISPO COMMUNITY LEADERSHIP FOUNDATION	25 000 00	3,000.00	3,000.00
SAN LUIS OBISPO COUNTY SHERIFF'S ADVISORY COUNCIL SAN MATEO COUNTY PARKS AND RECREATION FOUNDATION	25,000.00	1,000.00	25,000.00 1,000.00
SAN MATEO COUNTY SHERIFFS ACTIVITIES LEAGUE		2,000.00	2.000.00
SAN MATEO COUNTY UNION COMMUNITY ALLIANCE		1,000.00	1,000.00
SAN MATEO POLICE ACTIVITIES LEAGUE		3,000.00	3,000.00
SANTA BARBARA COUNTY FIRE SAFE COUNCIL		5,000.00	5,000.00
SANTA MARIA VALLEY COMMUNITY FOUNDATION SANTA MARIA VALLEY YOUNG MENS CHRISTIAN ASSOCIATION		3,000.00	3,000.00
SANTA MARIA VALLET TOUNG MENS CHRISTIAN ASSOCIATION SANTA ROSA ACTIVE 20-30 50 FOUNDATION		2,000.00 2,500.00	2,000.00 2,500.00
SANTA ROSA SYMPHONY	5,000.00	2,500.00	5,000.00
SATELLITE AFFORDABLE HOUSING ASSOCIATES		3,500.00	3,500.00
SAVE THE BAY		10,000.00	10,000.00
SCHOLARSHIP AMERICA INC	2.500.00	500,000.00	500,000.00
SCHOOL OF ARTS AND CULTURE AT MHP SCOPA HAS A DREAM INC.	2,500.00 35,000.00		2,500.00 35,000.00
SECOND HARVEST FOOD BANK OF SAN JOAQUIN & STANISLAUS COUNTY INC	5,000.00	5,000.00	10,000.00
SECOND HARVEST FOOD BANK SANTA CRUZ COUNTY	20,000.00	,,,,,,,,,,,,,,,,,,,,,,,,,,,,,,,,,,,,,,,	20,000.00
SECOND HARVEST OF SILICON VALLEY	7,500.00		7,500.00
SELF-HELP FOR THE ELDERLY	50,000.00	25,000.00	75,000.00
SENTINELS OF FREEDOM SCHOLARSHIP FOUNDATION SERVICE LEAGUE OF SAN MATEO COUNTY		20,000.00 2,000.00	20,000.00 2,000.00
SHANNON NICOLE LEMIEUX MEMORIAL FUND		1,000.00	1,000.00
SHANTI PROJECT		5,000.00	5,000.00
SHEPHERD'S GATE		1,000.00	1,000.00
SHERWOOD VALLEY RANCHERIA	15,000.00	2 000 00	15,000.00
SHOP WITH A COP FOUNDATION OF SILICON VALLEY SIERRA INSTITUTE FOR COMMUNITY AND ENVIRONMENT	25,000.00	3,000.00	3,000.00 25,000.00
SIERRA SENIOR PROVIDERS INC	16,000.00		16,000.00
SILICON VALLEY COUNCIL OF NONPROFITS	20,000	3,000.00	3,000.00
SILICON VALLEY LEADERSHIP GROUP FOUNDATION	10,000.00		10,000.00
SJFB FOUNDATION FOR AGRICULTURAL EDUCATION	5,000.00		5,000.00
SOCIETY OF HISPANIC PROFESSIONAL ENGINEERS FOUNDATION SOCIETY OF WETLAND SCIENTISTS INC	15,500.00		15,500.00 4,000.00
SOCIETY OF WOMEN ENGINEERS	4,000.00 11,780.00		11,780.00
SOLANO COMMUNITY COLLEGE EDUCATIONAL FOUNDATION	5,000.00		5,000.00
SOLANO COMMUNITY FOUNDATION	15,000.00		15,000.00
SOMOS MAYFAIR INC.		6,500.00	6,500.00
SONOMA COUNTY FAMILY YMCA SONOMA COUNTY FIRE CHIEFS ASSOCIATION	2,500.00	25,000.00	2,500.00 25,000.00
SONOMA COUNTY INDIAN HEALTH PROJECT INC.	15,000.00	25,000.00	15,000.00
SPANISH SPEAKING UNITY COUNCIL OF ALAMEDA COUNTY INC	30,000.00		30,000.00
SPIRIT OF UNITY IN NAPA DBA PUERTAS ABIERTAS COMMUNITY RESOURCE CENTER	10,000.00		10,000.00
SPOKES	2,500.00		2,500.00
ST. VINCENT DE PAUL SOCIETY STOCKTON UNIFIED SCHOOL DISTRICT	1,800.00	5 000 00	1,800.00 5,000.00
STORYLAND AND PLAYLAND INC		5,000.00 1,500.00	1,500.00
STREET SOCCER USA INC	27,500.00	1,500.00	27,500.00
SUSTAINABLE CONSERVATION	5,000.00	12,500.00	17,500.00
SUSTAINABLE SAN MATEO COUNTY		1,000.00	1,000.00
SWORDS TO PLOWSHARES VETERANS RIGHTS ORGANIZATION	5,000.00		5,000.00
TECHBRIDGE GIRLS THE AFRICAN AMERICAN NETWORK OF KERN COUNTY, INC	7,500.00	2,000.00	7,500.00 2,000.00
THE ASSOCIATION OF WOMEN IN WATER ENERGY AND ENVIRONMENT INC	2,100.00	2,000.00	2,100.00
THE BAKERSFIELD FOUNDATION	,	6,000.00	6,000.00
THE CALIFORNIA INSTITUTE FOR FEDERAL POLICY RESEARCH	10,000.00		10,000.00
THE CALIFORNIA MUSEUM FOR HISTORY, WOMEN AND THE ARTS	25,000.00		25,000.00
THE CLIMATE REGISTRY THE CONFERENCE BOARD	19,500.00 7,500.00		19,500.00 7,500.00
THE CRUCIBLE	7,300.00	1,500.00	1,500.00
THE DARIUS TURNER FOUNDATION	2,500.00	-,500.00	2,500.00
THE ECONOMIC ALLIANCE FOUNDATION		2,000.00	2,000.00
THE FOUNDATION AT FCOE	A-00000	5,000.00	5,000.00
THE FUTURE TALENT OF SILICON VALLEY THE GREENLINING INSTITUTE	26,000.00	40,000.00	26,000.00 40,000.00
THE ORDERNEO ENGITIONS		40,000.00	40,000.00

PACIFIC GAS AND ELECTRIC COMPANY DONATIONS FOR THE YEAR ENDED DECEMBER 31, 2019

CHARITABLE ORGANIZATION	UTILITY (\$)	FOUNDATION* (\$)	TOTAL (\$)
THE HEALTH TRUST		5,000.00	5,000.00
THE LAND CONSERVANCY OF SAN LUIS OBISPO COUNTY		2,500.00	2,500.00
THE LATINO COALITION FOUNDATION	15,000.00	40,000.00	55,000.00
THE LIME FOUNDATION		6,000.00	6,000.00
THE MARINE MAMMAL CENTER		35,000.00	35,000.00
THE MEXICAN MUSEUM	5,000.00	40.000.00	5,000.00
THE NAPA COMMUNITIES FIREWISE FOUNDATION	15 000 00	10,000.00	10,000.00
THE PANETTA INSTITUTE FOR PUBLIC POLICY THE RESOURCE CONNECTION OF AMADOR AND CALAVERAS COUNTIES	15,000.00 10,000.00		15,000.00 10,000.00
THE SALVATION ARMY	10,000.00		10,000.00
THE UNIVERSITY FOUNDATION CALIFORNIA STATE UNIVERSITY CHICO	10,000.00	4,000.00	4,000.00
THEATRE ON THE RIDGE	5,000.00		5,000.00
THIRD BAPTIST FOUNDATION INC.		5,000.00	5,000.00
THOMAS ALVA EDISON FOUNDATION	50,000.00		50,000.00
THRIVE ALLIANCE	10,000.00	1,000.00	11,000.00
TOPOCK COMMUNITY PRIDE, INC. TOPOCK ELEMENTARY SCHOOL DISTRICT #12		1,000.00	1,000.00 1,000.00
TOPOCK ELEMENTART SCHOOL DISTRICT #12 TOURO UNIVERSITY CALIFORNIA		1,000.00 2,500.00	2,500.00
TOWER FOUNDATION OF SAN JOSE STATE UNIVERSITY		26,000.00	26,000.00
TRADESWOMEN INCORPORATED	5,000.00		5,000.00
TRAINING INSTITUTE FOR LEADERSHIP ENRICHMENT	10,000.00	2,500.00	12,500.00
TREE FOUNDATION OF KERN		1,000.00	1,000.00
TREE FRESNO		2,500.00	2,500.00
TRI-COUNTY INDEPENDENT LIVING	1,000.00	4.500.00	1,000.00
TRI-VALLEY CONSERVANCY TUOLUMNE COUNTY ALLIANCE FOR RESOURCES AND ENVIRONMENT INC		4,500.00 2,100.00	4,500.00 2,100.00
TUOLUMNE COUNTT ALLIANCE FOR RESOURCES AND ENVIRONMENT INC TUOLUMNE HOSE COMPANY NO 1	2,500.00	2,100.00	2,500.00
TWAIN HARTE VOLUNTEER FIRE DEPARTMENT	2,500.00		2,500.00
UC SANTA CRUZ FOUNDATION	10,000.00		10,000.00
UNITED NEGRO COLLEGE FUND	5,000.00	15,000.00	20,000.00
UNITED WAY OF FRESNO COUNTY	10,000.00		10,000.00
UNITED WAY OF SAN JOAQUIN COUNTY	5,000.00		5,000.00
UNITED WAY OF SANTA CRUZ COUNTY	100,000,00	2,500.00	2,500.00
UNITED WAY OF THE BAY AREA UNITED WAY OF THE WINE COUNTRY	100,000.00 12,500.00	100,000.00	200,000.00
UNIVERSITY OF SAN FRANCISCO	2,500.00	2,500.00	15,000.00 2,500.00
UP VALLEY FAMILY CENTERS OF NAPA COUNTY	25,000.00		25,000.00
UPSTATE COMMUNITY ENHANCEMENT FOUNDATION INC	2,500.00		2,500.00
USA CARES CORPORATION		50,000.00	50,000.00
VACAVILLE CHAMBER EDUCATION FOUNDATION		2,450.00	2,450.00
VALLEJO EDUCATION BUSINESS ALLIANCE FOUNDATION INC		5,000.00	5,000.00
VALLEY CHILDRENS MUSEUM	5,000.00		5,000.00
VALLEY CHURCHES UNITED	10,000.00		10,000.00
VALLEY VISION INC VENTANA WILDLIFE SOCIETY	15,000.00	7,500.00	15,000.00 7,500.00
VENTANA WILDEITE SOCIETT VETSINTECH	5,000.00	7,500.00	5,000.00
VMC FOUNDATION	1,000.00		1,000.00
VOLUNTEER CENTER OF KERN COUNTY INC	-,	5,000.00	5,000.00
VOLUNTEER CENTER OF SONOMA COUNTY INC	1,000.00		1,000.00
VOLUNTEERS IN MEDICINE SAN FRANCISCO	5,000.00		5,000.00
VOTO LATINO INC		100,000.00	100,000.00
WE CARE SOLAR, INC.	35,000.00	15,000.00	50,000.00
WEEMBRACE WENDER WEIS FOUNDATION FOR CHILDREN	12,500.00	1,000.00	1,000.00 12,500.00
WEST BAY LOCAL DEVELOPMENT CORPORATION	7,500.00		7,500.00
WEST OAKLAND ENVIRONMENTAL INDICATORS PROJECT	11,500.00		11,500.00
WEST VALLEY COMMUNITY SERVICES OF SANTA CLARA COUNTY INC	10,000.00		10,000.00
WESTERN REGIONAL MINORITY SUPPLIER DEVELOPMENT COUNCIL		6,000.00	6,000.00
WESTSIDE DOMESTIC VIOLENCE SHELTER		2,000.00	2,000.00
WHITMORE VOLUNTEER FIRE COMPANY, INC.	10,000.00		10,000.00
WILDFLOWER OPEN CLASSROOM	2,500.00		2,500.00
WILLIE L. BROWN JR.INSTITUTE ON POLITICS AND PUBLIC SERVICE	25,000.00		25,000.00
WILLITS SENIORS INC WILLOWS WAGS AND WHISKERS	7,500.00 5,000.00		7,500.00 5,000.00
WOMEN IN CALIFORNIA LEADERSHIP INC.	25,000.00		25,000.00
WOMEN'S BUSINESS ENTERPRISE NATIONAL COUNCIL	25,500.00	9,000.00	9,000.00
WOMENS POLICY, INC.	5,500.00	10,000.00	15,500.00
WORKING PARTNERSHIPS USA		3,000.00	3,000.00
YANKEE HILL FIRE SAFE COUNCIL	5,000.00		5,000.00
YMCA OF SAN FRANCISCO	15,000.00	15,000.00	30,000.00
YOLO FOOD BANK	5,000.00	2 000 00	5,000.00
YOUNG MENS CHRISTIAN ASSOCIATION SAN LUIS OBISPO YOURCAUSE, LLC		2,000.00 4,887,750.00	2,000.00 4,887,750.00
YOUTH ALIVE		4,887,750.00 2,800.00	4,887,750.00 2,800.00
YOUTH FOR CHANGE	5,000.00	2,000.00	5,000.00
YUBA-SUTTER GLEANERS FOOD BANK INC	7,500.00		7,500.00
TOTAL CHARITABLE DONATIONS	7,500,000.00	10,000,000.00	17,500,000.00

 $^{{\}rm *PG\&E\ Corporation\ Foundation\ donations\ are\ funded\ by\ PG\&E\ Corporation\ and\ not\ Pacific\ Gas\ and\ Electric\ Company.}$

PACIFIC GAS AND ELECTRIC COMPANY CONTRIBUTIONS FOR THE YEAR ENDED DECEMBER 31, 2019

		ELECTRIC	GAS	COMMON	OTHER	ACCOUNT
COMMITTEE NAME	ACCOUNT	AMOUNT (\$)	AMOUNT (\$)	AMOUNT (\$)	AMOUNT (\$)	TOTAL (\$)
TOTAL CONTRIBUTIONS*		-	-	-	-	-

 $[\]label{eq:pacific Gas} \mbox{*Pacific Gas and Electric Company made no contributions during the year ended December 31, 2019.}$

ATTACHMENT A

Officers¹ of Pacific Gas and Electric Company, Proxy-Listed Officers of PG&E Corporation, and Non-Officers of Pacific Gas and Electric Company with Base Salaries of \$250,000 or more

COMPENSATION GRANTED AND COMPENSATION OPPORTUNITY

Base	Short-Term		Other	Other
Salary	Incentive Plan	Long-Term Incentive Plan	Annual	One-Time

Part				Restricted Stock Units ⁴ Perfo		Performar	erformance Shares ⁵ Stock Options ⁶		otions ⁶				
						Shares	Value at	Shares	Value at	Shares	Value at	Other	Other
Marcian Water Clear President Place Companies \$1,000,000 \$1,000				Salary ²	Target Value ³	Granted	Grant	Granted	Grant	Granted	Grant	Annual ⁷	One-Time ⁸
Marie California	Officers Name	ed in Publicly Disclosed Proxy State	<u>ment</u>										
Moneson Duris	Johnson	William	CEO and President, PG&E Corporation	\$2,500,000	\$0	31,413	\$583,339	94,239	\$1,750,018	2,866,667	\$11,102,001	\$35,000	\$3,000,000
Domain	Vesey	Andrew	CEO and President, Pacific Gas and Electric Company	\$1,000,000	\$0	12,004	\$208,389	36,012	\$625,168	0	\$0	\$12,500	\$1,000,000
Simular John	Wells	Jason	EVP and Chief Financial Officer	\$630,000	\$0	0	\$0	0	\$0	0	\$0	\$25,000	
	Thomason	David	VP, Controller and Chief Financial Officer	\$325,000	\$0	0	\$0	0	\$0	0	\$0	\$15,000	
Week Markes SVP, Certer Skin and Cheek Nuclear Officer \$545,000 \$124,621 \$0 \$0 \$0 \$0 \$0 \$0 \$0 \$	Simon	John	EVP, Law, Strategy & Policy	\$695,000	\$0	0	\$0	0	\$0	0	\$0	\$25,000	
	Loduca	Janet	SVP and General Counsel	\$575,000	\$0	0	\$0	0	\$0	0	\$0	\$25,000	\$120,194
Miles CEO and Penialides , FOSE Carporation \$1,085,000 \$0 \$0 \$0 \$0 \$0 \$0 \$0	Welsch	James	SVP, Generation and Chief Nuclear Officer	\$545,000	\$124,621	0	\$0	0	\$0	0	\$0	\$20,000	
Solution Server	Lewis	Michael	SVP, Electric Operations	\$530,000	\$0	0	\$0	0	\$0	0	\$0	\$20,000	\$125,000
Melvin Melvin SVP, Gas Openations S40,000 \$115,820 0 \$0 \$0 \$0 \$0 \$0 \$713,724 Hogam Patrick SVP, Electric Openations S42,000 \$30 0 \$0 \$0 \$0 \$0 \$0	Williams	Geisha	CEO and President, PG&E Corporation	\$1,085,000	\$0	0	\$0	0	\$0	0	\$0	\$0	\$2,634,856
Public Public SVP, Enerting Companions \$423,000 \$0 \$0 \$0 \$0 \$0 \$0 \$0	Soto	Jesus	SVP, Gas Operations	\$575,000	\$0	0	\$0	0	\$0	0	\$0	\$20,000	\$968,939
Mainight Sleven Sleven Sleven SyP, Energy Supply & Policy S\$25,000 \$50 \$0 \$0 \$0 \$0 \$0 \$0	Christopher	Melvin	SVP, Gas Operations	\$400,000	\$115,620	0	\$0	0	\$0	0	\$0	\$17,500	\$713,794
Other Officers of Pacific Gas and Electric Company P	Hogan	Patrick	SVP, Electric Operations	\$429,000	\$0	0	\$0	0	\$0	0	\$0	\$0	\$716,276
NP	Malnight	Steven	SVP, Energy Supply & Policy	\$525,000	\$0	0	\$0	0	\$0	0	\$0	\$25,000	
NP													
VP S390,000 S175,500 0 S0 0 S0 0 S0 S15,000 VP S366,000 S122,750 0 S0 0 S0 0 S0 S15,000 VP S366,000 S122,750 0 S0 0 S0 0 S0 S15,000 VP S366,000 S162,000 0 S0 0 S0 0 S0 S15,000 VP S306,000 S139,275 0 S0 0 S0 0 S0 S15,000 VP S308,000 S190,000 0 S0 0 S0 0 S0 S15,000 VP S308,000 S190,000 0 S0 0 S0 0 S0 S15,000 VP S396,000 S197,500 0 S0 0 S0 0 S0 S15,000 VP S396,000 S197,500 0 S0 0 S0 0 S0 S15,000 VP S396,000 S197,500 0 S0 0 S0 0 S0 S15,000 VP S396,600 S197,500 0 S0 0 S0 0 S0 S15,000 VP S347,625 S166,431 0 S0 0 S0 0 S0 S15,000 VP S327,000 S147,150 0 S0 0 S0 0 S0 S15,000 VP S327,000 S147,150 0 S0 0 S0 0 S0 S15,000 VP S320,000 S144,750 0 S0 0 S0 0 S0 S15,000 VP S320,000 S144,750 0 S0 0 S0 0 S0 S15,000 VP S315,000 S144,750 0 S0 0 S0 0 S0 S15,000 VP S315,000 S144,750 0 S0 0 S0 S15,000 VP S315,000 S147,750 0 S0 0 S0 S15,000 VP S300,000 S136,000 S136,000 S0 S0 S0 S0 S15,000 VP S300,000 S136,000 S136,000 S0 S0 S0 S0 S15,000 VP S300,000 S136,000 S136,000 S0 S0 S0 S0 S15,000 VP S300,000 S136,000 S136,000 S0 S0 S0 S0 S0 S15,000 VP S300,000 S136,000 S136,000	Other Officers	s of Pacific Gas and Electric Compa	<u>ny</u>										
\$295,000		VP		\$345,100	\$155,295	0	\$0	0	\$0	0	\$0	\$15,000	\$2,500
VP \$360,000 \$162,000 0 \$0 0 \$0 0 \$0 \$0 \$		VP		\$390,000	\$175,500	0	\$0	0	\$0	0	\$0	\$15,000	
\$50F.000 \$50 \$0 \$0 \$0 \$0 \$0 \$0 \$0 \$0 \$0 \$0 \$0 \$0 \$0		VP		\$295,000	\$132,750	0	\$0	0	\$0	0	\$0	\$15,000	
\$309,500		VP		\$360,000	\$162,000	0	\$0	0	\$0	0	\$0	\$15,000	
VP		SVP		\$505,000	\$0	0	\$0	0	\$0	0	\$0	\$20,000	
\$300,000 \$135,000 0 \$0 0 \$0 0 \$0 0 \$0 \$15,000 PP \$331,000 \$197,500 0 \$0 \$0 0 \$0 0 \$0 \$15,000 PP \$331,000 \$197,500 0 \$0 0 \$0 0 \$0 0 \$0 \$15,000 PP \$331,000 \$190,300 0 \$0 0 \$0 0 \$0 \$0 \$15,000 PP \$347,625 \$156,431 0 \$0 0 \$0 0 \$0 \$15,000 PP \$327,000 \$147,150 0 \$0 0 \$0 0 \$0 \$0 \$15,000 PP \$327,000 \$147,150 0 \$0 0 \$0 0 \$0 \$0 \$15,000 PP \$320,000 \$144,000 0 \$0 \$0 0 \$0 0 \$0 \$15,000 PP \$331,500 \$144,000 0 \$0 \$0 0 \$0 0 \$0 \$15,000 PP \$3315,000 \$141,750 0 \$0 \$0 0 \$0 0 \$0 \$15,000 PP \$3315,000 \$141,750 0 \$0 0 \$0 0 \$0 \$0 \$15,000 PP \$3315,000 \$141,750 0 \$0 \$0 0 \$0 \$0 \$15,000 PP \$3315,000 \$141,750 0 \$0 \$0 0 \$0 \$0 \$0 \$15,000 PP \$3315,000 \$141,750 0 \$0 \$0 0 \$0 \$0 \$0 \$15,000 PP \$3315,000 \$141,750 0 \$0 \$0 0 \$0 \$0 \$0 \$15,000 PP \$3315,000 \$141,750 0 \$0 \$0 \$0 \$0 \$0 \$0 \$15,000 PP \$3315,000 \$141,750 0 \$0 \$0 \$0 \$0 \$0 \$0 \$0 \$15,000 PP \$3315,000 \$141,750 0 \$0 \$0 \$0 \$0 \$0 \$0 \$0 \$15,000 PP \$3315,000 \$141,750 0 \$0 \$0 \$0 \$0 \$0 \$0 \$0 \$15,000 PP \$3303,400 \$135,000 0 \$0 \$0 \$0 \$0 \$0 \$0 \$0 \$0 \$0 \$0 \$15,000 PP \$3304,000 \$135,000 0 \$0 \$0 \$0 \$0 \$0 \$0 \$0 \$0 \$0 \$0 \$15,000 PP \$3304,000 \$136,500 0 \$0 \$0 \$0 \$0 \$0 \$0 \$0 \$0 \$0 \$0 \$15,000 PP \$3304,000 \$135,000 0 \$135,000 0 \$0 \$0 \$0 \$0 \$0 \$0 \$0 \$0 \$0 \$15,000 PP \$3304,000 \$135,000 0 \$135,000 0 \$0 \$0 \$0 \$0 \$0 \$0 \$0 \$0 \$0 \$0 \$15,000 PP \$3304,000 \$135,000 0 \$135,000 0 \$0 \$0 \$0 \$0 \$0 \$0 \$0 \$0 \$0 \$0 \$0 \$		VP		\$309,500	\$139,275	0	\$0	0	\$0	0	\$0	\$15,000	\$20
VP		VP		\$380,000	\$190,000	0	\$0	0	\$0	0	\$0	\$15,000	
VP		VP		\$300,000	\$135,000	0	\$0	0	\$0	0	\$0	\$15,000	
S88,600 S190,300 O S0 O S0 O S0 S15,000		VP		\$395,000	\$197,500	0	\$0	0	\$0	0	\$0	\$15,000	
\$347,625 \$156,431 0 \$0 \$0 0 \$0 0 \$0 \$0 \$15,000 \$15,000 \$27,000 \$327,000 \$147,150 0 \$0 \$0 \$0 \$0 \$0 \$0 \$0 \$0 \$15,000 \$15,000 \$147,150 \$15,000 \$147,150 \$15,000 \$		VP		\$351,600	\$158,220	0	\$0	0	\$0	0	\$0	\$15,000	\$513,277
\$327,000 \$147,150 0 \$0 \$0 0 \$0 0 \$0 \$0 \$0 \$0 \$0 \$15,000 \$0 \$0 \$0 \$0 \$0 \$0 \$0 \$0 \$0 \$0 \$0 \$0		VP		\$380,600	\$190,300	0	\$0	0	\$0	0	\$0	\$15,000	
\$VP \$320,000 \$144,000 0 \$0 0 \$0 0 \$0 0 \$0 \$20,000 VP \$351,750 \$158,288 0 \$0 0 \$0 \$0 0 \$0 \$15,000 VP \$315,000 \$141,750 0 \$0 \$0 0 \$0 0 \$0 \$15,000 VP \$315,000 \$141,750 0 \$0 \$0 0 \$0 0 \$0 \$15,000 VP \$315,000 \$141,750 0 \$0 \$0 0 \$0 0 \$0 \$15,000 VP \$339,600 \$199,800 0 \$0 \$0 0 \$0 0 \$0 \$15,000 VP \$330,000 \$135,000 0 \$0 0 \$0 0 \$0 0 \$0 \$15,000 VP \$300,000 \$135,000 0 \$0 0 \$0 0 \$0 0 \$0 \$15,000 VP \$300,000 \$135,000 0 \$0 0 \$0 0 \$0 0 \$0 \$15,000 VP \$300,000 \$135,000 0 \$0 0 \$0 0 \$0 0 \$0 \$15,000 VP \$300,000 \$135,000 0 \$0 0 \$0 0 \$0 0 \$0 \$15,000 VP \$300,000 \$135,000 0 \$0 0 \$0 0 \$0 0 \$0 \$15,000 VP \$300,000 \$135,000 0 \$0 0 \$0 0 \$0 0 \$0 \$0 \$0 \$15,000 VP \$300,000 \$135,000 0 \$0 0 \$0 0 \$0 0 \$0 \$0 \$15,000 VP		VP		\$347,625	\$156,431	0	\$0	0	\$0	0	\$0	\$15,000	
\$320,000 \$144,000 0 \$0 0 \$0 0 \$0 0 \$0 \$15,000 VP \$351,750 \$158,288 0 \$0 \$0 \$0 \$0 \$0 \$0 \$15,000 VP \$315,000 \$141,750 0 \$0 \$0 0 \$0 0 \$0 \$15,000 VP \$315,000 \$141,750 0 \$0 \$0 0 \$0 0 \$0 \$15,000 VP \$399,600 \$199,800 0 \$0 \$0 0 \$0 0 \$0 \$15,000 VP \$300,000 \$135,000 0 \$0 0 \$0 0 \$0 0 \$0 \$15,000 VP \$303,400 \$136,530 0 \$0 \$0 0 \$0 0 \$0 \$0 \$0 \$0 \$515,000 VP \$300,000 \$135,000 0 \$0 0 \$0 0 \$0 0 \$0 \$0 \$0 \$0 \$515,000 VP \$300,000 \$135,000 0 \$0 0 \$0 0 \$0 0 \$0 \$0 \$0 \$515,000 VP \$300,000 \$135,000 0 \$0 0 \$0 0 \$0 0 \$0 \$0 \$0 \$515,000 VP \$300,000 \$135,000 0 \$0 0 \$0 0 \$0 0 \$0 \$0 \$0 \$15,000 VP \$300,000 \$135,000 0 \$0 0 \$0 0 \$0 0 \$0 \$0 \$15,000 VP		VP		\$327,000	\$147,150	0	\$0	0	\$0	0	\$0	\$15,000	
\$351,750 \$158,288 0 \$0 \$0 \$0 \$0 \$0 \$0 \$15,000 \$15,000 \$141,750 0 \$0 \$0 \$0 \$0 \$0 \$0 \$0 \$15,000 \$141,750 \$0 \$0 \$0 \$0 \$0 \$0 \$0 \$0 \$0 \$0 \$0 \$0 \$0		SVP		\$473,200	\$0	0	\$0	0	\$0	0	\$0	\$20,000	
\$315,000 \$141,750 0 \$0 0 \$0 0 \$0 \$0 \$15,000 PP \$315,000 \$141,750 0 \$0 \$0 0 \$0 0 \$0 \$15,000 PP \$399,600 \$199,800 0 \$0 \$0 0 \$0 0 \$0 \$0 \$0 \$15,000 \$663,075 PP \$300,000 \$135,000 0 \$0 0 \$0 0 \$0 0 \$0 \$15,000 PP \$303,400 \$136,530 0 \$0 \$0 \$0 0 \$0 \$0 \$0 \$0 \$517,600 PP \$300,000 \$135,000 0 \$0 0 \$0 0 \$0 0 \$0 \$0 \$15,000 PP \$300,000 \$135,000 0 \$0 0 \$0 0 \$0 0 \$0 \$15,000 PP		VP		\$320,000	\$144,000	0	\$0	0	\$0	0	\$0	\$15,000	
\$315,000 \$141,750 0 \$0 0 \$0 0 \$0 \$15,000 \$663,075 \$15,000 \$141,750 \$15,000 \$141,750 \$15,000 \$141,750 \$15,000 \$141,750 \$15,000 \$141,750 \$15,000 \$141,750 \$15,000 \$141,750 \$15,000 \$141,750 \$15,000 \$141,750 \$15,000 \$141,750 \$15,000 \$141,750 \$15,000 \$141,750 \$15,000 \$141,750 \$15,000 \$141,750 \$15,000 \$141,750 \$15,000 \$141,750 \$15,000 \$15,		VP		\$351,750	\$158,288	0	\$0	0	\$0	0	\$0	\$15,000	
\$399,600 \$199,800 0 \$0 0 \$0 0 \$0 \$0 \$15,000 \$663,075 VP \$300,000 \$135,000 0 \$0 0 \$0 0 \$0 \$0 \$15,000 VP \$303,400 \$136,530 0 \$0 \$0 0 \$0 0 \$0 \$0 \$517,600 VP \$360,400 \$162,180 0 \$0 0 \$0 0 \$0 \$0 \$15,000 VP \$300,000 \$135,000 0 \$0 0 \$0 0 \$0 \$0 \$15,000		VP		\$315,000	\$141,750	0	\$0	0	\$0	0	\$0	\$15,000	
\$300,000 \$135,000 0 \$0 0 \$0 0 \$0 \$15,000 VP \$303,400 \$136,530 0 \$0 \$0 0 \$0 0 \$0 \$0 \$517,600 VP \$360,400 \$162,180 0 \$0 0 \$0 0 \$0 \$0 \$15,000 VP \$300,000 \$135,000 0 \$0 0 \$0 0 \$0 \$0 \$15,000		VP		\$315,000	\$141,750	0	\$0	0	\$0	0	\$0	\$15,000	
\$303,400 \$136,530 0 \$0 0 \$0 0 \$0 \$0 \$0 \$517,600 P \$300,400 \$162,180 0 \$0 0 \$0 0 \$0 \$15,000 P \$300,000 \$135,000 0 \$0 0 \$0 0 \$0 \$15,000		VP		\$399,600	\$199,800	0	\$0	0	\$0	0	\$0	\$15,000	\$663,075
\$360,400 \$162,180 0 \$0 0 \$0 0 \$15,000 P \$300,000 \$135,000 0 \$0 0 \$0 0 \$0 \$15,000		VP		\$300,000	\$135,000	0	\$0	0	\$0	0	\$0	\$15,000	
\$300,000 \$135,000 0 \$0 0 \$0 \$0 \$15,000		VP		\$303,400	\$136,530	0	\$0	0	\$0	0	\$0	\$0	\$517,600
		VP		\$360,400	\$162,180	0	\$0	0	\$0	0	\$0	\$15,000	
VP \$335,000 \$150,750 0 \$0 0 \$0 0 \$15,000 \$104,351		VP		\$300,000	\$135,000	0	\$0	0	\$0	0	\$0	\$15,000	
		VP		\$335,000	\$150,750	0	\$0	0	\$0	0	\$0	\$15,000	\$104,351

Officers of Pacific Gas and Electric Company, Proxy-Listed Officers of PG&E Corporation, and Non-Officers of Pacific Gas and Electric Company with Base Salaries of \$250,000 or more

COMPENSATION GRANTED AND COMPENSATION OPPORTUNITY

Base	Short-Term		Other	Other
Salary	Incentive Plan	Long-Term Incentive Plan	Annual	One-Time

			Shares	Value at	Shares
	Salary ²	Target Value ³	Granted	Grant	Granted
VP	\$360,000	\$180,000	0	\$0	
VP	\$376,320	\$169,344	0	\$0	
SVP	\$415,000	\$0	0	\$0	
VP	\$353,800	\$159,210	0	\$0	
VP	\$326,500	\$146,925	0	\$0	
SVP	\$565,000	\$0	0	\$0	
VP	\$322,600	\$145,170	0	\$0	
VP	\$362,250	\$163,013	0	\$0	
SVP	\$413,800	\$0	0	\$0	
VP	\$357,300	\$160,785	0	\$0	
VP	\$370,600	\$166,770	0	\$0	
and Electric Company with Base Salaries of \$250,000 or more Senior Director	\$296 024	\$88 807	0	\$0	
Senior Director	\$296,024	\$88,807	0	\$0	
Senior Director	\$261,718	\$78,515	0	\$0	
Senior Director	\$271,080	\$81,324	0	\$0	
Senior Director	\$279,045	\$83,714	0	\$0	
Senior Director	\$271,810	\$81,543	0	\$0	
Senior Director	\$275,773	\$82,732	0	\$0	
Senior Director	\$258,822	\$77,647	0	\$0	
Director	\$254,658	\$50,932	0	\$0	
Senior Director	\$274,479	\$82,344	0	\$0	
Managing Counsel	\$275,920	\$82,776	0	\$0	
Senior Director	\$310,950	\$93,285	0	\$0	
Director	\$256,446	\$51,289	0	\$0	
Senior Director	\$284,346	\$85,304	0	\$0	
Senior Director	\$273,133	\$81,940	0	\$0	
Senior Director	\$271,456	\$81,437	0	\$0	
Chief Counsel	\$295,086	\$88,526	0	\$0	
Chief Counsel	\$261,778	\$52,356	0	\$0	
Director	\$258,881	\$51,776	0	\$0	
Senior Director	\$310,500	\$93,150	0	\$0	
Senior Director	\$291,052	\$87,316	0	\$0	
Senior Director	\$287,100	\$86,130	0	\$0	
Senior Director	\$266,359	\$79,908	0	\$0	
Chief Counsel	\$298,405	\$59,681	0	\$0	
Chief Counsel	\$287,332	\$57,466	0	\$0	

Senior Director Director Managing Counsel

		Restricted St	ock Units ⁴	Performan	ice Shares⁵	Stock Op	tions ⁶		
		Shares	Value at	Shares	Value at	Shares	Value at	Other	Other
Salary ²	Target Value ³	Granted	Grant	Granted	Grant	Granted	Grant	Annual ⁷	One-Time ⁸
\$360,000	\$180,000	0	\$0	0	\$0	0	\$0	\$15,000	
\$376,320	\$169,344	0	\$0	0	\$0	0	\$0	\$15,000	
\$415,000	\$0	0	\$0	0	\$0	0	\$0	\$15,000	
\$353,800	\$159,210	0	\$0	0	\$0	0	\$0	\$15,000	
\$326,500	\$146,925	0	\$0	0	\$0	0	\$0	\$0	\$553,281
\$565,000	\$0	0	\$0	0	\$0	0	\$0	\$20,000	
\$322,600	\$145,170	0	\$0	0	\$0	0	\$0	\$15,000	
\$362,250	\$163,013	0	\$0	0	\$0	0	\$0	\$15,000	
\$413,800	\$0	0	\$0	0	\$0	0	\$0	\$20,000	
\$357,300	\$160,785	0	\$0	0	\$0	0	\$0	\$15,000	
\$370,600	\$166,770	0	\$0	0	\$0	0	\$0	\$15,000	
\$296,024	\$88,807	0	\$0	0	\$0	0	\$0		
\$261,718	\$78,515	0	\$0	0	\$0	0	\$0		
\$271,080	\$81,324	0	\$0	0	\$0	0	\$0		\$34,965
\$279,045	\$83,714	0	\$0	0	\$0	0	\$0		\$150,600
\$271,810	\$81,543	0	\$0	0	\$0	0	\$0		\$8,700
\$275,773	\$82,732	0	\$0	0	\$0	0	\$0		\$375,363
\$258,822	\$77,647	0	\$0	0	\$0	0	\$0		\$5,000
\$254,658	\$50,932	0	\$0	0	\$0	0	\$0		\$16,500
\$274,479	\$82,344	0	\$0	0	\$0	0	\$0		\$7,500
\$275,920	\$82,776	0	\$0	0	\$0	0	\$0		\$4,500
\$310,950	\$93,285	0	\$0	0	\$0	0	\$0		\$20,212
\$256,446	\$51,289	0	\$0	0	\$0	0	\$0		
\$284,346	\$85,304	0	\$0	0	\$0	0	\$0		\$16,200
\$273,133	\$81,940	0	\$0	0	\$0	0	\$0		\$3,000
\$271,456	\$81,437	0	\$0	0	\$0	0	\$0		\$89,000
\$295,086	\$88,526	0	\$0	0	\$0	0	\$0		\$9,295
\$261,778	\$52,356	0	\$0	0	\$0	0	\$0		\$750
\$258,881	\$51,776	0	\$0	0	\$0	0	\$0		\$7,652
\$310,500	\$93,150	0	\$0	0	\$0	0	\$0		
\$291,052	\$87,316	0	\$0	0	\$0	0	\$0		
\$287,100	\$86,130	0	\$0	0	\$0	0	\$0		\$600
\$266,359	\$79,908	0	\$0	0	\$0	0	\$0		
\$298,405	\$59,681	0	\$0	0	\$0	0	\$0		\$9,952
\$287,332	\$57,466	0	\$0	0	\$0	0	\$0		\$7,902
\$325,225	\$97,568	0	\$0	0	\$0	0	\$0		\$26,740
\$253,733	\$50,747	0	\$0	0	\$0	0	\$0		\$609
\$260,013	\$78,004	0	\$0	0	\$0	0	\$0		

Officers¹ of Pacific Gas and Electric Company, Proxy-Listed Officers of PG&E Corporation, and Non-Officers of Pacific Gas and Electric Company with Base Salaries of \$250,000 or more

COMPENSATION GRANTED AND COMPENSATION OPPORTUNITY

Base	Short-Term		Other	Other
Salary	Incentive Plan	Long-Term Incentive Plan	Annual	One-Time

Performance Shares⁵

Stock Options⁶

Restricted Stock Units⁴

				reconnected C	otook oilito	<u>i cirorina</u>	ioc onarco	OLOGIC OF	J. 10110		
				Shares	Value at	Shares	Value at	Shares	Value at	Other	Other
		Salary ²	Target Value ³	Granted	Grant	Granted	Grant	Granted	Grant	Annual ⁷	One-Time ⁸
Senior Director		\$270,321	\$81,096	0	\$0	0	\$0	0	\$0		\$28,800
Senior Director		\$299,502	\$89,851	0	\$0	0	\$0	0	\$0		\$17,022
Director		\$251,128	\$50,226	0	\$0	0	\$0	0	\$0		
Senior Director		\$303,361	\$91,008	0	\$0	0	\$0	0	\$0		\$9,461
Senior Director		\$276,210	\$82,863	0	\$0	0	\$0	0	\$0		\$133,004
Senior Director		\$272,381	\$81,714	0	\$0	0	\$0	0	\$0		\$6,000
Senior Director		\$250,000	\$75,000	0	\$0	0	\$0	0	\$0		\$50,000
Senior Director		\$273,310	\$81,993	0	\$0	0	\$0	0	\$0		
Senior Director		\$277,472	\$83,242	0	\$0	0	\$0	0	\$0		
Senior Director		\$277,333	\$83,200	0	\$0	0	\$0	0	\$0		
Senior Director		\$296,547	\$88,964	0	\$0	0	\$0	0	\$0		\$29,310
Managing Counsel		\$269,381	\$80,814	0	\$0	0	\$0	0	\$0		\$600
Senior Director		\$252,895	\$75,869	0	\$0	0	\$0	0	\$0		
Senior Director		\$312,245	\$93,674	0	\$0	0	\$0	0	\$0		\$150,409
Senior Director		\$275,013	\$82,504	0	\$0	0	\$0	0	\$0		\$10,550
Senior Director		\$264,576	\$79,373	0	\$0	0	\$0	0	\$0		\$161,065
Director		\$251,826	\$50,365	0	\$0	0	\$0	0	\$0		\$6,600
Chief Counsel		\$287,347	\$57,469	0	\$0	0	\$0	0	\$0		\$7,902
Director		\$254,428	\$50,886	0	\$0	0	\$0	0	\$0		\$5,000
Senior Director		\$274,384	\$82,315	0	\$0	0	\$0	0	\$0		\$8,500
Senior Director		\$275,834	\$82,750	0	\$0	0	\$0	0	\$0		
Director		\$262,325	\$52,465	0	\$0	0	\$0	0	\$0		\$8,509
Senior Director		\$256,868	\$77,060	0	\$0	0	\$0	0	\$0		\$10,800
Assistant General Co	unsel	\$291,765	\$87,530	0	\$0	0	\$0	0	\$0		\$2,000
Chief Counsel		\$298,874	\$89,662	0	\$0	0	\$0	0	\$0		\$11,955
Chief Counsel		\$254,958	\$50,992	0	\$0	0	\$0	0	\$0		\$1,500
Director		\$269,560	\$53,912	0	\$0	0	\$0	0	\$0		\$10,800
Senior Director		\$260,100	\$78,030	0	\$0	0	\$0	0	\$0		
Senior Director		\$277,961	\$83,388	0	\$0	0	\$0	0	\$0		\$150,600
Director		\$255,361	\$51,072	0	\$0	0	\$0	0	\$0		
Senior Director		\$288,895	\$86,669	0	\$0	0	\$0	0	\$0		\$33,419
Senior Director		\$293,259	\$87,978	0	\$0	0	\$0	0	\$0		\$5,009
Senior Director		\$259,535	\$77,861	0	\$0	0	\$0	0	\$0		\$120,889
Senior Director		\$273,000	\$81,900	0	\$0	0	\$0	0	\$0		\$6,000
Senior Director		\$285,656	\$85,697	0	\$0	0	\$0	0	\$0		\$1,700
Senior Director		\$278,465	\$83,540	0	\$0	0	\$0	0	\$0		
Director		\$252,733	\$50,547	0	\$0	0	\$0	0	\$0		\$2,430
Senior Director		\$315,680	\$94,704	0	\$0	0	\$0	0	\$0		•
Senior Director		\$269,700	\$80,910	0	\$0	0	\$0	0	\$0		\$26,572
Senior Director		\$250,727	\$75,218	0	\$0	0	\$0	0	\$0		\$28,826
•			0.6								

Officers¹ of Pacific Gas and Electric Company, Proxy-Listed Officers of PG&E Corporation, and Non-Officers of Pacific Gas and Electric Company with Base Salaries of \$250,000 or more

COMPENSATION GRANTED AND COMPENSATION OPPORTUNITY

Base	Short-Term		Other	Other
Salary	Incentive Plan	Long-Term Incentive Plan	Annual	One-Time

Senior Director	
Senior Director	
Chief Counsel	
Senior Director	
Senior Director	
Chief	
Senior Director	
Senior Director	
Senior Director	
Director	
Senior Director	
Senior Director	
Interim Lead	
Senior Director	
Managing Counsel	
Senior Director	
Senior Director	
Chief Counsel	
Director	
Senior Director	
Managing Counsel	
Senior Director	

		Restricted St	tock Units ⁴	Performar	nce Shares⁵	Stock Op	tions ⁶		
		Shares	Value at	Shares	Value at	Shares	Value at	Other	Other
Salary ²	Target Value ³	Granted	Grant	Granted	Grant	Granted	Grant	Annual ⁷	One-Time ⁸
\$270,017	\$81,005	0	\$0	0	\$0	0	\$0		\$240,914
\$266,000	\$79,800	0	\$0	0	\$0	0	\$0		\$44,559
\$258,170	\$51,634	0	\$0	0	\$0	0	\$0		\$3,500
\$299,367	\$89,810	0	\$0	0	\$0	0	\$0		\$21,735
\$287,554	\$86,266	0	\$0	0	\$0	0	\$0		\$79,765
\$250,688	\$50,138	0	\$0	0	\$0	0	\$0		\$12,521
\$277,410	\$83,223	0	\$0	0	\$0	0	\$0		\$129,543
\$276,572	\$82,972	0	\$0	0	\$0	0	\$0		
\$270,066	\$81,020	0	\$0	0	\$0	0	\$0		\$4,800
\$269,623	\$53,925	0	\$0	0	\$0	0	\$0		
\$255,000	\$76,500	0	\$0	0	\$0	0	\$0		\$37,153
\$271,374	\$81,412	0	\$0	0	\$0	0	\$0		
\$304,357	\$91,307	0	\$0	0	\$0	0	\$0		\$132,018
\$278,085	\$83,426	0	\$0	0	\$0	0	\$0		\$2,400
\$257,500	\$77,250	0	\$0	0	\$0	0	\$0		
\$255,000	\$76,500	0	\$0	0	\$0	0	\$0		\$29,321
\$300,625	\$90,188	0	\$0	0	\$0	0	\$0		
\$250,000	\$75,000	0	\$0	0	\$0	0	\$0		\$83,621
\$301,604	\$90,481	0	\$0	0	\$0	0	\$0		\$154,500
\$266,000	\$79,800	0	\$0	0	\$0	0	\$0		\$32,574
\$258,484	\$77,545	0	\$0	0	\$0	0	\$0		
\$272,966	\$54,593	0	\$0	0	\$0	0	\$0		
\$265,813	\$53,163	0	\$0	0	\$0	0	\$0		\$122,696
\$250,081	\$75,024	0	\$0	0	\$0	0	\$0		
\$281,137	\$84,341	0	\$0	0	\$0	0	\$0		
\$316,538	\$94,961	0	\$0	0	\$0	0	\$0		

Officers¹ of Pacific Gas and Electric Company, Proxy-Listed Officers of PG&E Corporation, and Non-Officers of Pacific Gas and Electric Company with Base Salaries of \$250,000 or more

Base	Short-Term		Other	Other	
Salary	Incentive Plan	Long-Term Incentive Plan	Annual	One-Time	Total

				Salary ⁹	Short-Term Incentive Payout ¹⁰	Vested Restricted Stock Units ¹¹	Vested Performance Shares ¹²	Other Annual ¹³	Other One-Time ¹⁴	Total Received or Deferred
	-	sclosed Proxy Stateme			•	•	•	*****		
Johnson	William		EO and President, PG&E Corporation	\$1,657,609	\$0	\$0	\$0	\$35,000	\$3,000,000	\$4,692,609
Vesey	Andrew		EO and President, Pacific Gas and Electric Company	\$371,212	\$0	\$0	\$0	\$12,500	\$1,000,000	\$1,383,712
Wells	Jason		VP and Chief Financial Officer	\$630,000	\$0	\$341,551	\$75,504	\$25,000		\$1,072,055
Thomason	David		P, Controller and Chief Financial Officer	\$325,000	\$0	\$47,326	\$10,755	\$15,000		\$398,081
Simon	John		VP, Law, Strategy & Policy	\$664,270	\$0	\$299,908	\$56,623	\$25,000		\$1,045,801
Loduca	Janet		VP and General Counsel	\$516,033	\$0	\$84,513	\$13,217	\$25,000	\$120,194	\$758,956
Welsch	James		VP, Generation and Chief Nuclear Officer	\$521,771	\$143,563	\$66,379	\$15,105	\$20,000		\$766,819
Lewis	Michael		VP, Electric Operations	\$474,855	\$0	\$17,509	\$0	\$20,000	\$125,000	\$637,364
Williams	Geisha		EO and President, PG&E Corporation	\$35,380	\$0	\$886,257	\$84,924	\$0	\$2,634,856	\$3,641,417
Soto	Jesus		VP, Gas Operations	\$287,319	\$0	\$134,584	\$32,098	\$20,000	\$968,939	\$1,442,940
Christopher	Melvin		VP, Gas Operations	\$263,404	\$133,194	\$39,351	\$7,553	\$17,500	\$713,794	\$1,174,796
Hogan	Patrick		VP, Electric Operations	\$31,087	\$0	\$109,584	\$22,658	\$0	\$716,276	\$879,605
Malnight	Steven	S	VP, Energy Supply & Policy	\$151,136	\$0	\$127,589	\$28,322	\$25,000		\$332,047
Other Officers	s of Pacific Gas a	VP VP VP VP SVP VP V		\$342,883 \$281,314 \$285,155 \$320,945 \$496,576 \$307,867 \$369,792 \$285,210 \$388,333 \$118,222	\$201,767 \$179,303 \$162,285 \$191,107 \$0 \$190,919 \$228,077 \$162,061 \$272,093 \$76,740	\$41,803 \$42,808 \$30,904 \$41,696 \$130,112 \$38,655 \$55,707 \$23,733 \$58,323 \$53,162	\$10,586 \$11,329 \$7,553 \$5,664 \$30,210 \$9,441 \$13,217 \$5,304 \$13,217	\$15,000 \$15,000 \$15,000 \$15,000 \$20,000 \$15,000 \$15,000 \$15,000 \$15,000	\$2,500 \$20 \$513,277	\$614,539 \$529,754 \$500,897 \$574,413 \$676,898 \$561,901 \$681,793 \$491,307 \$746,966 \$787,729
		VP		\$377,850	\$268,916	\$63,856	\$13,217	\$15,000		\$738,839
		VP		\$191,018	\$168,430	\$50,639	\$9,441	\$15,000		\$434,527
		VP		\$325,233	\$196,315	\$48,891	\$13,217	\$15,000		\$598,656
		SVP		\$473,200	\$0	\$109,584	\$22,658	\$20,000		\$625,442
		VP		\$310,248	\$169,280	\$29,951	\$7,553	\$15,000		\$532,032
		VP		\$348,958	\$203,599	\$44,734	\$11,329	\$15,000		\$623,621
		VP		\$312,500	\$192,272	\$30,139	\$6,046	\$15,000		\$555,958
		VP		\$136,500	\$73,722	\$30,904	\$7,553	\$15,000		\$263,679
		VP		\$199,148	\$241,247	\$39,566	\$0	\$15,000	\$663,075	\$1,158,036
		VP		\$289,026	\$163,277	\$25,705	\$6,046	\$15,000		\$499,055
		VP		\$9,893	\$0	\$35,195	\$5,664	\$0	\$517,600	\$568,353
		VP		\$348,944	\$206,664	\$44,111	\$10,395	\$15,000		\$625,115
		VP		\$291,022	\$163,923	\$24,414	\$5,664	\$15,000		\$500,023
		VP		\$315,807	\$170,375	\$25,552	\$5,304	\$15,000	\$146,017	\$678,055
				+- · - , 50 ·	Ţ,J.O	Ţ_5,00 2	42,00 .	Ţ,.OO	Ţ,J.,	+

Officers¹ of Pacific Gas and Electric Company, Proxy-Listed Officers of PG&E Corporation, and Non-Officers of Pacific Gas and Electric Company with Base Salaries of \$250,000 or more

Base	Short-Term		Other	Other	
Salary	Incentive Plan	Long-Term Incentive Plan	Annual	One-Time	Total

		Short-Term Incentive	Vested Restricted	Vested Performance	Other	Other	Total Received or
	Salary ⁹	Payout ¹⁰	Stock Units ¹¹	Shares ¹²	Annual ¹³	One-Time ¹⁴	Deferred
VP	\$349,979	\$221,694	\$44,111	\$10,395	\$15,000		\$641,180
VP	\$360,863	\$205,993	\$48,891	\$13,217	\$15,000		\$643,964
SVP	\$415,000	\$0	\$60,110	\$9,441	\$15,000		\$499,551
VP	\$350,983	\$204,228	\$40,284	\$9,441	\$15,000		\$619,936
VP	\$10,647	\$0	\$41,896	\$9,441	\$0	\$553,281	\$615,265
SVP	\$547,141	\$0	\$217,186	\$22,658	\$20,000		\$806,985
VP	\$299,260	\$194,612	\$39,351	\$7,553	\$15,000		\$555,776
VP	\$359,375	\$206,836	\$34,430	\$6,619	\$15,000		\$622,260
SVP	\$413,800	\$0	\$108,151	\$26,434	\$20,000		\$568,385
VP	\$354,467	\$205,311	\$55,707	\$13,217	\$15,000	\$50,000	\$693,702
VP	\$368,800	\$209,883	\$102,146	\$11,329	\$15,000		\$707,158
Non-Officers of Pacific Gas and Electric Company with Base Sala	ries of \$250.000 or more						
Senior Director	\$77,944	\$46,017	\$30,904	\$7,553			\$162,417
Senior Director	\$73,266	\$43,170	\$25,705	\$6,046			\$148,188
Senior Director	\$265,552	\$123,026	\$47,234	\$7,553		\$34,965	\$478,329
Senior Director	\$276,264	\$117,968	\$28,885	\$7,553		\$600	\$431,269
Senior Director	\$269,859	\$116,480	\$29,951	\$7,553		\$8,700	\$432,542
Senior Director	\$3,997	\$0	\$0	\$0		\$375,363	\$379,360
Senior Director	\$257,363	\$113,919	\$28,349	\$0		\$5,000	\$404,632
Director	\$252,637	\$83,715	\$20,671	\$4,731		\$66,500	\$428,253
Senior Director	\$271,788	\$116,829	\$23,405	\$5,664		\$7,500	\$425,187
Managing Counsel	\$274,689	\$117,533	\$27,381	\$6,619		\$4,500	\$430,722
Senior Director	\$310,950	\$130,745	\$32,534	\$7,553		\$20,212	\$501,993
Director	\$254,249	\$83,557	\$22,036	\$5,304			\$365,146
Senior Director	\$282,966	\$119,241	\$29,274	\$7,553		\$16,200	\$455,234
Senior Director	\$239,747	\$80,110	\$18,959	\$4,158		\$3,000	\$345,974
Senior Director	\$252,731	\$102,812	\$14,948	\$0		\$89,000	\$459,491
Chief Counsel	\$265,577	\$106,185	\$22,234	\$4,731		\$9,295	\$408,022
Chief Counsel	\$260,507	\$84,466	\$20,972	\$3,776		\$750	\$370,472
Director	\$258,243	\$85,594	\$20,364	\$4,349		\$7,652	\$376,203
Senior Director	\$308,750	\$124,570	\$19,089	\$0			\$452,409
Senior Director	\$145,995	\$100,127	\$44,008	\$7,553			\$297,682
Senior Director	\$267,636	\$95,276	\$25,705	\$6,046		\$600	\$395,264
Senior Director	\$264,245	\$115,303	\$21,912	\$4,922			\$406,382
Chief Counsel	\$298,405	\$91,424	\$20,985	\$5,304		\$9,952	\$426,070
Chief Counsel	\$287,332	\$89,697	\$19,445	\$4,158		\$7,902	\$408,534
Senior Director	\$322,644	\$127,398	\$30,904	\$7,553		\$26,740	\$515,239
Director	\$252,541	\$83,367	\$20,374	\$4,922		\$609	\$361,813
Managing Counsel	\$257,949	\$113,999	\$25,384	\$6,237			\$403,569

Officers of Pacific Gas and Electric Company, Proxy-Listed Officers of PG&E Corporation, and Non-Officers of Pacific Gas and Electric Company with Base Salaries of \$250,000 or more

Base	Short-Term		Other	Other	
Salary	Incentive Plan	Long-Term Incentive Plan	Annual	One-Time	Total

	Short-Term	Vested	Vested			Total
	Incentive	Restricted	Performance	Other	Other	Received or
Salary ⁹	Payout ¹⁰	Stock Units ¹¹	Shares ¹²	Annual ¹³	One-Time ¹⁴	Deferred
\$270,321	\$108,625	\$26,475	\$6,619		\$28,800	\$440,840
\$294,047	\$100,904	\$27,108	\$5,304		\$17,022	\$444,385
\$250,509	\$83,112	\$22,139	\$5,664			\$361,425
\$302,370	\$124,533	\$40,333	\$0		\$9,461	\$476,697
\$259,993	\$94,117	\$25,991	\$7,553		\$133,004	\$520,658
\$270,219	\$116,540	\$22,375	\$4,922		\$6,000	\$420,056
\$135,417	\$43,746	\$0	\$0		\$50,000	\$229,163
\$199,316	\$92,296	\$25,776	\$5,664			\$323,053
\$275,693	\$117,703	\$27,335	\$6,046			\$426,778
\$16,077	\$0	\$0	\$0			\$16,077
\$293,749	\$121,383	\$29,951	\$7,553		\$29,310	\$481,945
\$268,179	\$116,183	\$28,694	\$7,192		\$600	\$420,848
\$64,182	\$43,129	\$24,965	\$6,810			\$139,086
\$311,225	\$126,830	\$27,811	\$6,810		\$150,409	\$623,086
\$262,757	\$104,649	\$21,647	\$5,304		\$5,550	\$399,907
\$219,834	\$115,048	\$15,882	\$0		\$211,065	\$561,829
\$250,019	\$82,989	\$20,211	\$5,113		\$6,600	\$364,932
\$287,347	\$89,699	\$19,631	\$4,731		\$7,902	\$409,310
\$253,353	\$83,485	\$20,869	\$5,304		\$5,000	\$368,011
\$243,879	\$80,815	\$23,070	\$5,304		\$8,500	\$361,568
\$16,990	\$0	\$0	\$0			\$16,990
\$260,847	\$84,503	\$23,173	\$5,664		\$8,509	\$382,696
\$255,420	\$113,516	\$22,815	\$5,304		\$10,800	\$407,855
\$290,464	\$120,804	\$27,980	\$6,046		\$2,000	\$447,293
\$298,874	\$113,836	\$26,181	\$6,810		\$11,955	\$457,657
\$253,821	\$83,546	\$23,819	\$5,855		\$1,500	\$368,541
\$268,251	\$85,537	\$75,330	\$5,664		\$10,800	\$445,583
\$193,915	\$115,408	\$24,738	\$6,046			\$340,107
\$275,755	\$117,687	\$38,515	\$6,810		\$600	\$439,367
\$254,121	\$83,583	\$20,488	\$4,731			\$362,924
\$287,267	\$121,277	\$22,784	\$5,664		\$33,419	\$470,411
\$290,932	\$120,830	\$28,678	\$6,046		\$5,009	\$451,495
\$238,780	\$90,586	\$14,245	\$573		\$120,889	\$465,073
\$270,833	\$116,667	\$21,780	\$5,113		\$6,000	\$420,393
\$283,389	\$119,268	\$28,361	\$6,619		\$1,700	\$439,336
\$276,255	\$117,790	\$35,237	\$6,046			\$435,328
\$251,113	\$83,598	\$20,752	\$4,158		\$2,430	\$362,051
\$310,122	\$124,592	\$29,083	\$7,192			\$470,989
\$259,435	\$113,739	\$21,647	\$5,304		\$26,572	\$426,697
\$243,979	\$112,711	\$21,312	\$3,776		\$28,826	\$410,604
190						

Senior Director			
Senior Director Director Senior Director Managing Counsel Senior Director Senior Director Senior Director Senior Director Director Chief Counsel Director Senior Director Senior Director Senior Director Senior Director Director Senior Director	Senior Director		
Director Senior Director Managing Counsel Senior Director Senior Director Senior Director Senior Director Senior Director Director Senior Director Senior Director Senior Director Senior Director Director Senior Director			
Senior Director Managing Counsel Senior Director Senior Director Senior Director Senior Director Director Chief Counsel Director Senior Director Senior Director Senior Director Senior Director Director Senior Director	Director		
Senior Director Managing Counsel Senior Director Senior Director Senior Director Senior Director Senior Director Director Director Senior Director Senior Director Senior Director Senior Director Director Senior Director Director Senior Director			
Senior Director Senior Director Senior Director Senior Director Senior Director Senior Director Managing Counsel Senior Director Senior Director Senior Director Senior Director Senior Director Director Director Senior Director Senior Director Senior Director Director Senior Director Senior Director Senior Director Director Senior Director Assistant General Counsel Chief Counsel Director Senior Director	Senior Director		
Senior Director Senior Director Senior Director Senior Director Managing Counsel Senior Director Senior Director Senior Director Senior Director Senior Director Director Director Senior Director Senior Director Senior Director Senior Director Director Senior Director Director Senior Director Senior Director Senior Director Assistant General Counsel Chief Counsel Director Senior Director	Senior Director		
Senior Director Senior Director Senior Director Managing Counsel Senior Director Senior Director Senior Director Senior Director Senior Director Director Director Senior Director Senior Director Senior Director Senior Director Director Senior Director Senior Director Assistant General Counsel Chief Counsel Director Senior Director	Senior Director		
Senior Director Senior Director Managing Counsel Senior Director Senior Director Senior Director Senior Director Senior Director Director Chief Counsel Director Senior Director Senior Director Senior Director Director Senior Director Assistant General Counsel Chief Counsel Director Senior Director	Senior Director		
Senior Director Managing Counsel Senior Director Senior Director Senior Director Senior Director Director Chief Counsel Director Senior Director Senior Director Senior Director Senior Director Director Senior Director Assistant General Counsel Chief Counsel Director Senior Director	Senior Director		
Managing Counsel Senior Director Senior Director Senior Director Director Chief Counsel Director Senior Director Senior Director Senior Director Senior Director Director Senior Director Senior Director Assistant General Counsel Chief Counsel Director Senior Director	Senior Director		
Senior Director Senior Director Senior Director Senior Director Director Chief Counsel Director Senior Director Senior Director Senior Director Director Senior Director Senior Director Assistant General Counsel Chief Counsel Director Senior Director	Senior Director		
Senior Director Senior Director Senior Director Director Chief Counsel Director Senior Director Senior Director Senior Director Director Senior Director Senior Director Assistant General Counsel Chief Counsel Chief Counsel Director Senior Director	Managing Counsel		
Senior Director Senior Director Director Chief Counsel Director Senior Director Senior Director Senior Director Director Senior Director Senior Director Assistant General Counsel Chief Counsel Chief Counsel Director Senior Director	Senior Director		
Senior Director Director Chief Counsel Director Senior Director Senior Director Senior Director Assistant General Counsel Chief Counsel Director Senior Director Senior Director Senior Director Senior Director Director Director Senior Director	Senior Director		
Director Chief Counsel Director Senior Director Senior Director Senior Director Senior Director Assistant General Counsel Chief Counsel Director Senior Director Senior Director Senior Director Director Director Director Senior Director	Senior Director		
Chief Counsel Director Senior Director Senior Director Director Senior Director Senior Director Assistant General Counsel Chief Counsel Director Senior Director Senior Director Director Director Director Director Senior Director	Senior Director		
Director Senior Director Senior Director Director Senior Director Assistant General Counsel Chief Counsel Chief Counsel Director Senior Director Senior Director Director Director Senior Director	Director		
Senior Director Senior Director Director Senior Director Assistant General Counsel Chief Counsel Chief Counsel Director Senior Director Senior Director Director Director Senior Director	Chief Counsel		
Senior Director Director Senior Director Assistant General Counsel Chief Counsel Chief Counsel Director Senior Director Senior Director Director Director Senior Director	Director		
Director Senior Director Assistant General Counsel Chief Counsel Chief Counsel Director Senior Director Senior Director Director Senior Director	Senior Director		
Senior Director Assistant General Counsel Chief Counsel Chief Counsel Director Senior Director Senior Director Director Senior Director	Senior Director		
Assistant General Counsel Chief Counsel Chief Counsel Director Senior Director Senior Director Director Senior Director	Director		
Chief Counsel Chief Counsel Director Senior Director Senior Director Director Senior Director	Senior Director		
Chief Counsel Director Senior Director Senior Director Director Director Senior Director Director Senior Director Senior Director Senior Director	Assistant General Cour	sel	
Director Senior Director Senior Director Director Senior Director Director Senior Director Senior Director Senior Director	Chief Counsel		
Senior Director Senior Director Director Senior Director	Chief Counsel		
Senior Director Director Senior Director Director Senior Director Senior Director Senior Director	Director		
Director Senior Director Director Senior Director Senior Director Senior Director	Senior Director		
Senior Director Senior Director Senior Director Senior Director Senior Director Senior Director Director Director Senior Director Senior Director Senior Director	Senior Director		
Senior Director Senior Director Senior Director Senior Director Senior Director Director Senior Director Senior Director Senior Director	Director		
Senior Director Senior Director Senior Director Senior Director Director Senior Director Senior Director Senior Director	Senior Director		
Senior Director Senior Director Senior Director Director Senior Director Senior Director	Senior Director		
Senior Director Senior Director Senior Director Senior Director	Senior Director		
Senior Director Director Senior Director Senior Director	Senior Director		
Director Senior Director Senior Director	Senior Director		
Senior Director Senior Director	Senior Director		
Senior Director	Director		
	Senior Director		
Senior Director			
	Senior Director		

Officers of Pacific Gas and Electric Company, Proxy-Listed Officers of PG&E Corporation, and Non-Officers of Pacific Gas and Electric Company with Base Salaries of \$250,000 or more

Base	Short-Term		Other	Other	
Salary	Incentive Plan	Long-Term Incentive Plan	Annual	One-Time	Total

Senior Director
Senior Director
Chief Counsel
Senior Director
Senior Director
Chief
Senior Director
Senior Director
Senior Director
Director
Senior Director
Senior Director
Interim Lead
Senior Director
Managing Counsel
Senior Director
Senior Director
Chief Counsel
Director
Senior Director
Managing Counsel
Senior Director

	Short-Term	Vested	Vested			Total
	Incentive	Restricted	Performance	Other	Other	Received or
Salary ⁹	Payout ¹⁰	Stock Units ¹¹	Shares ¹²	Annual ¹³	One-Time ¹⁴	Deferred
\$195,012	\$121,242	\$24,738	\$6,046		\$240,914	\$587,953
\$240,865	\$97,788	\$18,909	\$3,416		\$44,559	\$405,536
\$256,917	\$83,970	\$22,809	\$5,304		\$3,500	\$372,499
\$296,322	\$118,845	\$27,108	\$5,304		\$21,735	\$469,314
\$285,711	\$120,545	\$26,289	\$6,046		\$4,765	\$443,356
\$188,016	\$85,877	\$21,647	\$5,304		\$12,521	\$313,365
\$257,184	\$104,506	\$22,263	\$6,046		\$129,543	\$519,543
\$167,216	\$97,690	\$29,878	\$6,810			\$301,594
\$269,401	\$116,474	\$23,173	\$5,664		\$4,800	\$419,512
\$268,103	\$85,506	\$19,227	\$3,776			\$376,612
\$240,394	\$104,141	\$23,173	\$5,664		\$37,153	\$410,526
\$262,739	\$105,035	\$22,528	\$5,664			\$395,967
\$301,486	\$122,984	\$26,914	\$5,304		\$132,018	\$588,706
\$276,955	\$118,010	\$26,802	\$6,428		\$2,400	\$430,595
\$252,791	\$113,383	\$24,187	\$4,922			\$395,283
\$238,842	\$94,254	\$25,061	\$6,046		\$29,321	\$393,524
\$148,618	\$102,911	\$30,259	\$7,553			\$289,341
\$239,229	\$103,819	\$19,558	\$3,310		\$33,621	\$399,536
\$299,671	\$122,672	\$26,963	\$0		\$24,500	\$473,805
\$234,285	\$89,607	\$14,085	\$2,652		\$32,574	\$373,203
\$0	\$0	\$0	\$0			\$0
\$271,748	\$86,025	\$20,082	\$4,922			\$382,777
\$254,774	\$83,222	\$21,647	\$5,304		\$122,696	\$487,643
\$20,840	\$0	\$26,618	\$6,810			\$54,268
\$279,883	\$118,610	\$26,028	\$6,046			\$430,567
\$308,267	\$125,953	\$110,048	\$6,810			\$551,078

Officers¹ of Pacific Gas and Electric Company, Proxy-Listed Officers of PG&E Corporation, and Non-Officers of Pacific Gas and Electric Company with Base Salaries of \$250,000 or more

BENEFITS OPPORTUNITY RECEIVED

Health and Welfare

Other

Total

			Defined Benefit Plans ¹⁵	Defined Contribution Plans ¹⁶	Post- Retirement Medical ¹⁷	Post- Retirement Life ¹⁸	Medical ¹⁹	Dental ¹⁹	Vision ¹⁹	AD&D/ Life ¹⁹	Executive Health ²⁰	Fitness ²¹	Other Benefits ²²	Benefit Total
	ed in Publicly Disclosed P													
Johnson	William	CEO and President, PG&E Corporation	\$22,400	\$215,490	\$1,117	\$112		\$863	\$95				\$277,355	
Vesey	Andrew	CEO and President, Pacific Gas and Electric Company	\$22,400	\$48,258	\$698	\$70		\$539		\$28			\$87,059	
Wells	Jason	EVP and Chief Financial Officer	\$459,900	\$28,350	\$1,675	\$169	\$18,366	\$1,294	\$143	\$66	* -		\$9,322	* - ,
Thomason	David	VP, Controller and Chief Financial Officer	\$204,400	\$37,375	\$1,675	\$169	\$18,366	\$1,294	\$143				\$8,654	
Simon	John	EVP, Law, Strategy & Policy	\$484,917	\$29,892	\$1,675	\$169	\$18,366	\$1,294	\$143	\$66	\$0		\$101,372	\$636
oduca	Janet	SVP and General Counsel	\$376,704	\$23,221	\$1,675	\$169	\$18,366	\$1,294	\$143	\$66	\$5,707		\$7,077	\$432
Velsch	James	SVP, Generation and Chief Nuclear Officer	\$204,400	\$70,053	\$1,675	\$169	\$18,366	\$1,294	\$143	\$66	\$5,300		\$11,411	\$311
ewis	Michael	SVP, Electric Operations	\$19,600	\$61,731	\$1,675	\$169	\$18,366	\$1,294	\$143	\$66	\$0		\$0	\$101
Villiams	Geisha	CEO and President, PG&E Corporation	\$25,828	\$1,592	\$140	\$14	\$1,530	\$108	\$12	\$6	\$0		\$155,260	\$184
oto	Jesus	SVP, Gas Operations	\$209,743	\$12,929	\$977	\$98	\$10,713	\$755	\$83	\$39	\$5,421		\$135,498	\$375
hristopher	Melvin	SVP, Gas Operations	\$192,285	\$39,615	\$1,535	\$155	\$16,835	\$1,186	\$131	\$61	\$0		\$27,101	\$277
logan	Patrick	SVP, Electric Operations	\$2,487	\$4,041	\$140	\$14	\$1,530	\$108	\$12	\$6	\$0		\$61,872	\$70
lalnight	Steven	SVP, Energy Supply & Policy	\$110,330	\$6,801	\$558	\$56	\$6,122	\$431	\$48	\$22	\$0		\$65,864	\$189
	VP VP		\$336,251 \$204,400	\$12,659 \$44,153	\$1,256 \$1,675	\$126 \$169	\$13,774 \$18,366	\$970 \$1,294	\$107 \$143	\$50 \$66			\$19,036 \$0	
	VP		\$204,400	\$50,287	\$1,675	\$169	\$18,366	\$1,294	\$143	\$66	\$0		\$1,860	\$276
	SVP		\$362,501	\$22,346	\$1,675	\$169	\$18,366	\$1,294	\$143	\$66	\$0		\$1,860	\$406
	VP		\$364,114	\$13,854	\$1,675	\$169	\$18,366	\$1,294	\$143	\$66	\$0		\$0	\$397
	VP		\$204,400	\$58,492	\$1,675	\$169	\$18,366	\$1,294	\$143	\$66	\$0		\$21,537	\$304
	VP		\$19,600	\$48,422	\$1,675	\$169	\$18,366	\$1,294	\$143	\$66	\$0		\$0	\$87
	VP		\$19,600	\$69,530	\$1,675	\$169	\$18,366	\$1,294	\$143	\$66	\$0	\$966	\$40,127	\$150
	VP		\$142,322	\$5,320	\$698	\$70	\$7,652	\$539	\$59	\$28	\$0		\$92,431	\$248
	VP		\$472,139	\$17,003	\$1,675	\$169	\$18,366	\$1,294	\$143	\$66	\$0	\$170	\$1,860	\$51
	VP		\$15,281	\$36,622	\$977	\$98	\$10,713	\$755	\$83	\$39	\$0		\$84,898	\$148
	VP		\$204,400	\$51,144	\$1,675	\$169	\$18,366	\$1,294	\$143	\$66	\$0	\$535	\$3,383	\$279
	SVP		\$22,400	\$61,516	\$1,675	\$169	\$18,366	\$1,294	\$143	\$66	\$5,847	\$7,999	\$1,860	\$119
	VP		\$204,400	\$47,528	\$1,675	\$169	\$18,366	\$1,294	\$143	\$66	\$0	\$147	\$6,494	\$278
	VP		\$403,367	\$15,703	\$1,675	\$169	\$18,366	\$1,294	\$143	\$66	\$0	\$1,068	\$1,860	\$441
	VP		\$204,400	\$49,397	\$1,675	\$169	\$18,366	\$1,294	\$143	\$66	\$0	\$1,611	\$577	\$275
	VP		\$9,555	\$22,906	\$838	\$84	\$9,183	\$647	\$71	\$33	\$0		\$27,372	\$69
	VP		\$13,940	\$42,777	\$977	\$98	\$10,713	\$755		\$39			\$21,132	
	VP		\$204,400	\$44,667	\$1,675	\$169	\$18,366	\$1,294	\$143	\$66	\$0		\$3,545	\$272
	VP		\$7,222	\$445	\$140	\$14		\$108						
	VP		\$405,594	\$15,702	\$1,675	\$169		\$1,294	\$143					
	VP		\$204,400	\$44,942	\$1,675	\$169		\$1,294	\$143					
	VP		\$204,400	\$48,244	\$1,675	\$169		\$1,294	\$143	\$66			\$0	
	VP		\$417,322	\$15,749	\$1,675	\$169		\$1,294	\$143	\$66				
	VF		Ψ+17,322	102	Ψ1,073	Ψ109	ψ10,300	Ψ1,234	ψ143	ψΟΟ	φυ	ψυσυ	ΦΟ	ψ+33,

Post-Retirement

Officers of Pacific Gas and Electric Company, Proxy-Listed Officers of PG&E Corporation, and Non-Officers of Pacific Gas and Electric Company with Base Salaries of \$250,000 or more

BENEFITS OPPORTUNITY RECEIVED

Health and Welfare

Other

Total

	•										•		
		Defined	Defined	Post-	Post-								
		Benefit	Contribution	Retirement	Retirement				AD&D/	Executive		Other	Benefits
		Plans ¹⁵	Plans ¹⁶	Medical ¹⁷	Life ¹⁸	Medical ¹⁹	Dental ¹⁹	Vision ¹⁹	Life ¹⁹	Health ²⁰	Fitness ²¹	Benefits ²²	Total
VP		\$413,805	\$16,239	\$1,675	\$169	\$18,366	\$1,294	\$143	\$66	\$0	\$3,424	\$15,982	\$469,319
SVP		\$22,400	\$53,950	\$1,675	\$169	\$18,366	\$1,294	\$143	\$66	\$0	\$737	\$1,860	\$98,816
VP		\$405,304	\$15,794	\$1,675	\$169	\$18,366	\$1,294	\$143	\$66	\$0	\$123	\$5,783	\$446,873
VP		\$7,772	\$1,224	\$140	\$14	\$1,530	\$108	\$12	\$6	\$0		\$99,342	\$109,994
SVP		\$399,413	\$24,621	\$1,675	\$169	\$18,366	\$1,294	\$143	\$66	\$5,683	\$332	\$25,106	\$475,024
VP		\$204,400	\$48,038	\$1,675	\$169	\$18,366	\$1,294	\$143	\$66	\$0		\$57,959	\$330,265
VP		\$19,600	\$61,198	\$1,675	\$169	\$18,366	\$1,294	\$143	\$66	\$0		\$1,860	\$102,527
SVP		\$302,074	\$18,621	\$1,675	\$169	\$18,366	\$1,294	\$143	\$66	\$5,992	\$628	\$13,045	\$360,228
VP		\$204,400	\$55,135	\$1,675	\$169	\$18,366	\$1,294	\$143	\$66	\$0		\$0	\$279,404
VP		\$422,439	\$16,596	\$1,675	\$169	\$18,366	\$1,294	\$143	\$66	\$0		\$1,860	\$460,764
Non-Officers of Pacific Gas and Electric Compan	v with Base Salaries of \$250,000 or more												
Senior Director		\$56,899	\$3,507	\$558	\$56	\$6,122	\$431	\$48	\$22	\$0		\$32,427	\$99,456
Senior Director		\$53,484	\$3,297	\$558	\$56	\$6,122	\$431	\$48	\$22	\$0		\$36,456	\$99,860
Senior Director		\$18,589	\$15,933	\$1,675	\$169	\$18,366	\$1,294	\$143	\$66	\$0		\$11,403	\$65,794
Senior Director		\$201,672	\$12,432	\$1,675	\$169	\$18,366	\$1,294	\$143	\$66	\$0	\$246	\$0	\$234,219
Senior Director		\$196,997	\$12,144	\$1,675	\$169	\$18,366	\$1,294	\$143	\$66	\$0		\$1,860	\$230,870
Senior Director		\$2,918	\$180	\$140	\$14	\$1,530	\$108	\$12	\$6	\$0		\$49,056	\$53,810
Senior Director		\$187,875	\$11,581	\$1,675	\$169	\$18,366	\$1,294	\$143	\$66	\$0		\$1,860	\$221,185
Director		\$184,425	\$11,369	\$1,675	\$169	\$18,366	\$1,294	\$143	\$66	\$0		\$10,727	\$226,390
Senior Director		\$283,691	\$12,230	\$1,675	\$169	\$18,366	\$1,294	\$143	\$66	\$0		\$0	\$315,790
Managing Counse		\$200,523	\$12,361	\$1,675	\$169	\$18,366	\$1,294	\$143	\$66	\$0		\$0	\$232,753
Senior Director		\$204,400	\$13,993	\$1,675	\$169	\$18,366	\$1,294	\$143	\$66	\$0		\$0	\$238,262
Director		\$185,601	\$11,441	\$1,675	\$169	\$18,366	\$1,294	\$143	\$66	\$0	\$1,578	\$0	\$218,489
Senior Director		\$204,400	\$12,733	\$1,675	\$169	\$18,366	\$1,294	\$143	\$66	\$0		\$2,522	\$239,524
Senior Director		\$175,015	\$10,789	\$1,675	\$169	\$18,366	\$1,294	\$143	\$66	\$0		\$0	\$205,673
Senior Director		\$15,164	\$15,164	\$1,675	\$169	\$18,366	\$1,294	\$143	\$66	\$0	\$425	\$2,088	\$52,710
Chief Counsel		\$193,872	\$11,951	\$1,675	\$169	\$18,366	\$1,294	\$143	\$66	\$0		\$0	\$225,692
Chief Counsel		\$18,235	\$15,630	\$1,675	\$169	\$18,366	\$1,294	\$143	\$66	\$0	\$529	\$0	\$54,264
Director		\$188,518	\$11,621	\$1,675	\$169	\$18,366	\$1,294	\$143	\$66	\$0		\$0	\$220,008
Senior Director		\$22,400	\$18,525	\$1,675	\$169	\$18,366	\$1,294	\$143	\$66	\$0		\$30,000	\$90,794
Senior Director		\$8,760	\$8,760	\$977	\$98	\$10,713	\$755	\$83	\$39	\$0		\$4,608	\$33,717
Senior Director		\$195,374	\$12,044	\$1,675	\$169	\$18,366	\$1,294	\$143	\$66	\$0		\$6,743	\$234,029
Senior Director		\$192,899	\$11,891	\$1,675	\$169	\$18,366	\$1,294	\$143	\$66	\$0		\$0	\$224,659
Chief Counsel		\$284,575	\$13,428	\$1,675	\$169	\$18,366	\$1,294	\$143	\$66	\$0		\$6,451	\$324,323
Chief Counsel		\$204,400	\$12,930	\$1,675	\$169	\$18,366	\$1,294	\$143	\$66	\$0	\$252	\$0	\$237,451
Senior Director		\$204,400	\$14,519	\$1,675	\$169	\$18,366	\$1,294	\$143	\$66	\$0	\$288	\$1,251	\$240,327
Director		\$184,355	\$11,364	\$1,675	\$169	\$18,366	\$1,294	\$143	\$66	\$0	\$269	\$0	\$215,857
Managing Counse		\$188,303	\$11,608	\$1,675	\$169	\$18,366	\$1,294	\$143	\$66	\$0		\$5,193	\$224,973
Senior Director		\$197,334	\$12,164	\$1,675	\$169	\$18,366	\$1,294	\$143	\$66	\$0		\$0	\$229,367
Senior Director		\$16,800	\$17,643	\$1,675	\$169	\$18,366	\$1,294	\$143	\$66	\$0		\$9,190	\$63,501

Post-Retirement

Officers of Pacific Gas and Electric Company, Proxy-Listed Officers of PG&E Corporation, and Non-Officers of Pacific Gas and Electric Company with Base Salaries of \$250,000 or more

BENEFITS OPPORTUNITY RECEIVED

Health and Welfare

Other

Total

		Defined	Defined	Post-	Post-								
		Benefit	Contribution	Retirement	Retirement				AD&D/	Executive		Other	Benefits
		Plans ¹⁵	Plans ¹⁶	Medical ¹⁷	Life ¹⁸	Medical ¹⁹	Dental ¹⁹	Vision ¹⁹	Life ¹⁹	Health ²⁰	Fitness ²¹	Benefits ²²	Total
Director		\$22,546	\$15,031	\$1,675	\$169	\$18,366	\$1,294	\$143	\$66	\$0		\$0	\$57,446
Senior Director		\$19,600	\$18,142	\$1,675	\$169	\$18,366	\$1,294	\$143	\$66	\$0		\$0	\$57,611
Senior Director		\$189,795	\$11,700	\$1,675	\$169	\$18,366	\$1,294	\$143	\$66	\$0	\$1,225	\$1,123	\$223,712
Senior Director		\$197,260	\$12,160	\$1,675	\$169	\$18,366	\$1,294	\$143	\$66	\$0	\$332	\$6,485	\$236,106
Senior Director		\$9,479	\$8,125	\$977	\$98	\$10,713	\$755	\$83	\$39	\$0		\$72,290	\$101,484
Senior Director		\$145,501	\$8,969	\$1,675	\$169	\$18,366	\$1,294	\$143	\$66	\$0		\$0	\$174,339
Senior Director		\$201,256	\$12,406	\$1,675	\$169	\$18,366	\$1,294	\$143	\$66	\$0		\$0	\$233,531
Senior Director		\$11,736	\$723	\$140	\$14	\$1,530	\$108	\$12	\$6	\$0		\$8,238	\$22,354
Senior Director		\$19,600	\$17,625	\$1,675	\$169	\$18,366	\$1,294	\$143	\$66	\$0		\$0	\$57,094
Managing Counsel		\$195,771	\$12,068	\$1,675	\$169	\$18,366	\$1,294	\$143	\$66	\$0		\$518	\$228,226
Senior Director		\$46,853	\$2,888	\$558	\$56	\$6,122	\$431	\$48	\$22	\$0	\$73	\$7,447	\$63,884
Senior Director		\$204,400	\$14,005	\$1,675	\$169	\$18,366	\$1,294	\$143	\$66	\$0		\$1,860	\$240,134
Senior Director		\$191,813	\$11,824	\$1,675	\$169	\$18,366	\$1,294	\$143	\$66	\$0		\$0	\$223,506
Senior Director		\$15,388	\$13,190	\$1,535	\$155	\$16,835	\$1,186	\$131	\$61	\$0		\$34,766	\$81,557
Director		\$182,514	\$11,251	\$1,675	\$169	\$18,366	\$1,294	\$143	\$66	\$0	\$203	\$0	\$213,836
Chief Counsel		\$204,400	\$12,931	\$1,675	\$169	\$18,366	\$1,294	\$143	\$66	\$0		\$0	\$237,200
Director		\$20,268	\$15,201	\$1,675	\$169	\$18,366	\$1,294	\$143	\$66	\$0		\$0	\$55,338
Senior Director		\$178,031	\$10,975	\$1,675	\$169	\$18,366	\$1,294	\$143	\$66	\$0	\$551	\$3,487	\$212,913
Senior Director		\$1,019	\$1,019	\$140	\$14	\$1,530	\$108	\$12	\$6	\$0		\$35,826	\$39,520
Director		\$190,418	\$11,738	\$1,675	\$169	\$18,366	\$1,294	\$143	\$66	\$0		\$1,860	\$223,885
Senior Director		\$186,457	\$11,494	\$1,675	\$169	\$18,366	\$1,294	\$143	\$66	\$0		\$7,159	\$224,979
Assistant General Co	ounsel	\$204,400	\$13,071	\$1,675	\$169	\$18,366	\$1,294	\$143	\$66	\$0	\$260	\$1,860	\$239,460
Chief Counsel		\$204,400	\$13,449	\$1,675	\$169	\$18,366	\$1,294	\$143	\$66	\$0		\$0	\$237,718
Chief Counsel		\$185,289	\$11,422	\$1,675	\$169	\$18,366	\$1,294	\$143	\$66	\$0		\$1,860	\$218,440
Director		\$195,824	\$12,071	\$1,675	\$169	\$18,366	\$1,294	\$143	\$66	\$0		\$0	\$227,764
Senior Director		\$141,558	\$8,726	\$1,396	\$141	\$15,305	\$1,078	\$119	\$55	\$0		\$12,140	\$178,981
Senior Director		\$201,301	\$12,409	\$1,675	\$169	\$18,366	\$1,294	\$143	\$66	\$0		\$2,545	\$236,124
Director		\$185,509	\$11,435	\$1,675	\$169	\$18,366	\$1,294	\$143	\$66	\$0		\$1,860	\$218,673
Senior Director		\$204,400	\$12,927	\$1,675	\$169	\$18,366	\$1,294	\$143	\$66	\$0		\$10,064	\$247,260
Senior Director		\$204,400	\$13,092	\$1,675	\$169	\$18,366	\$1,294	\$143	\$66	\$0		\$1,395	\$238,756
Senior Director		\$174,309	\$10,745	\$1,675	\$169	\$18,366	\$1,294	\$143	\$66	\$0		\$6,796	\$211,719
Senior Director		\$197,708	\$12,188	\$1,675	\$169	\$18,366	\$1,294	\$143	\$66	\$0	\$434	\$0	\$230,198
Senior Director		\$204,400	\$12,752	\$1,675	\$169	\$18,366	\$1,294	\$143	\$66	\$0		\$0	\$237,021
Senior Director		\$16,575	\$16,575	\$1,675	\$169	\$18,366	\$1,294	\$143	\$66	\$0		\$1,395	\$54,414
Director		\$20,089	\$15,067	\$1,675	\$169	\$18,366	\$1,294	\$143	\$66	\$0		\$0	\$55,025
Senior Director		\$204,400	\$13,955	\$1,675	\$169	\$18,366	\$1,294	\$143	\$66	\$0		\$4,138	\$242,362
Senior Director		\$189,387	\$11,675	\$1,675	\$169	\$18,366	\$1,294	\$143	\$66	\$0	\$354	\$0	\$221,285
Senior Director		\$14,639	\$14,639	\$1,675	\$169	\$18,366	\$1,294	\$143	\$66	\$0		\$7,311	\$56,457
Senior Director		\$142,359	\$8,776	\$1,256	\$126	\$13,774	\$970	\$107	\$50	\$0	\$186	\$32,195	\$198,417
Senior Director		\$175,831	\$10,839	\$1,675	\$169	\$18,366	\$1,294	\$143	\$66	\$0		\$2,393	\$208,932
Chief Counsel		\$187,549	\$11,561	\$1,675	\$169	\$18,366	\$1,294	\$143	\$66	\$0		\$0	\$218,979

Post-Retirement

Officers¹ of Pacific Gas and Electric Company, Proxy-Listed Officers of PG&E Corporation, and Non-Officers of Pacific Gas and Electric Company with Base Salaries of \$250,000 or more

BENEFITS OPPORTUNITY RECEIVED

Dood Dodingwood	Haalda and Walfana	Other	Tatal
Post-Retirement	Health and Welfare	Other	Total

	В
	ы
Senior Director	\$
Senior Director	\$
Chief	\$
Senior Director	\$
Senior Director	
Senior Director	\$
Director	\$
Senior Director	\$
Senior Director	\$
Interim Lead	\$
Senior Director	\$
Managing Counsel	
Senior Director	
Senior Director	
Chief Counsel	\$
Director	\$
Senior Director	
Managing Counsel	\$
Senior Director	\$

Defined	Defined	Post-	Post-								
Benefit	Contribution	Retirement	Retirement				AD&D/	Executive		Other	Benefits
Plans ¹⁵	Plans ¹⁶	Medical ¹⁷	Life ¹⁸	Medical ¹⁹	Dental ¹⁹	Vision ¹⁹	Life ¹⁹	Health ²⁰	Fitness ²¹	Benefits ²²	Total
\$204,400	\$13,334	\$1,675	\$169	\$18,366	\$1,294	\$143	\$66	\$0		\$0	\$237,603
\$204,400	\$12,857	\$1,675	\$169	\$18,366	\$1,294	\$143	\$66	\$0		\$1,595	\$238,721
\$137,252	\$8,461	\$1,396	\$141	\$15,305	\$1,078	\$119	\$55	\$0		\$7,170	\$169,439
\$187,744	\$11,573	\$1,675	\$169	\$18,366	\$1,294	\$143	\$66	\$0		\$0	\$219,186
\$11,705	\$10,033	\$1,117	\$112	\$12,244	\$863	\$95	\$44	\$0	\$3,743	\$12,500	\$51,226
\$196,663	\$12,123	\$1,675	\$169	\$18,366	\$1,294	\$143	\$66	\$0		\$3,907	\$232,562
\$195,715	\$12,065	\$1,675	\$169	\$18,366	\$1,294	\$143	\$66	\$0		\$5,243	\$232,892
\$175,488	\$10,818	\$1,675	\$169	\$18,366	\$1,294	\$143	\$66	\$0	\$5,083	\$9,983	\$221,241
\$191,800	\$11,823	\$1,675	\$169	\$18,366	\$1,294	\$143	\$66	\$0		\$1,860	\$225,352
\$204,400	\$13,567	\$1,675	\$169	\$18,366	\$1,294	\$143	\$66	\$0		\$21,415	\$259,251
\$202,177	\$12,463	\$1,675	\$169	\$18,366	\$1,294	\$143	\$66	\$0		\$0	\$234,509
\$184,538	\$11,376	\$1,675	\$169	\$18,366	\$1,294	\$143	\$66	\$0		\$0	\$215,783
\$174,354	\$10,748	\$1,675	\$169	\$18,366	\$1,294	\$143	\$66	\$0		\$5,160	\$210,130
\$108,491	\$6,688	\$977	\$98	\$10,713	\$755	\$83	\$39	\$0	\$1,400	\$7,258	\$135,427
\$174,637	\$10,765	\$1,675	\$169	\$18,366	\$1,294	\$143	\$66	\$0	\$1,176	\$0	\$206,447
\$19,600	\$17,980	\$1,675	\$169	\$18,366	\$1,294	\$143	\$66	\$0		\$0	\$57,449
\$16,400	\$14,057	\$1,675	\$169	\$18,366	\$1,294	\$143	\$66	\$0		\$958	\$51,284
\$0	\$0	\$279	\$28	\$3,061	\$216	\$24	\$11	\$0		\$25,775	\$29,087
\$198,376	\$12,229	\$1,675	\$169	\$18,366	\$1,294	\$143	\$66	\$0	\$2,415	\$0	\$232,889
\$185,985	\$11,465	\$1,675	\$169	\$18,366	\$1,294	\$143	\$66	\$0		\$0	\$217,319
\$15,213	\$938	\$279	\$28	\$3,061	\$216	\$24	\$11	\$0		\$12,913	\$32,376
\$204,315	\$12,595	\$1,675	\$169	\$18,366	\$1,294	\$143	\$66	\$0		\$0	\$236,779
\$204,400	\$13,872	\$1,675	\$169	\$18,366	\$1,294	\$143	\$66	\$0		\$0	\$238,141

Officers of Pacific Gas and Electric Company, Proxy-Listed Officers of PG&E Corporation, and Non-Officers of Pacific Gas and Electric Company with Base Salaries of \$250,000 or more

AGGREGATE COMPENSATION

			Total Compensation Received or Deferred ²³	Total Benefits ²⁴	Expense Reimbursements	Aggregate Compensation
Officers Nam	ed in Publicly Disclosed	Proxy Statement				
Johnson	William	CEO and President, PG&E Corporation	\$4,692,609	\$528,491	\$37,279	\$5,258,378
Vesey	Andrew	CEO and President, Pacific Gas and Electric Company	\$1,383,712	\$165,995	\$5,434	\$1,555,141
Wells	Jason	EVP and Chief Financial Officer	\$1,072,055	\$517,441	\$61,739	\$1,651,235
Thomason	David	VP, Controller and Chief Financial Officer	\$398,081	\$270,298	\$12,515	\$680,894
Simon	John	EVP, Law, Strategy & Policy	\$1,045,801	\$636,050	\$23,563	\$1,705,414
Loduca	Janet	SVP and General Counsel	\$758,956	\$432,579	\$828	\$1,192,363
Welsch	James	SVP, Generation and Chief Nuclear Officer	\$766,819	\$311,032	\$22,822	\$1,100,672
Lewis	Michael	SVP, Electric Operations	\$637,364	\$101,200	\$25,562	\$764,126
Williams	Geisha	CEO and President, PG&E Corporation	\$3,641,417	\$184,336	-\$490	\$3,825,263
Soto	Jesus	SVP, Gas Operations	\$1,442,940	\$375,182	\$20,948	\$1,839,069
Christopher	Melvin	SVP, Gas Operations	\$1,174,796	\$277,214	\$17,675	\$1,469,685
Hogan	Patrick	SVP, Electric Operations	\$879,605	\$70,056	\$1,356	\$951,017
Malnight	Steven	SVP, Energy Supply & Policy	\$332,047	\$189,618	\$13,757	\$535,422
	VP		\$529,754 \$500,897 \$574,413 \$676,898 \$561,901 \$681,793 \$491,307 \$746,966 \$787,729 \$738,839 \$434,527 \$598,656 \$625,442 \$532,032 \$623,621 \$555,958 \$263,679 \$1,158,036 \$499,055 \$568,353 \$625,115	\$382,847 \$268,422 \$276,416 \$406,576 \$397,837 \$304,298 \$87,891 \$150,092 \$248,351 \$511,041 \$148,391 \$279,330 \$119,491 \$278,438 \$441,867 \$275,853 \$69,767 \$89,439 \$272,481 \$90,053 \$467,648	\$998 \$25,951 \$6,236 \$77,449 \$8,012 \$32,532 \$3,320 \$13,046 \$1,845 \$19,554 \$10,519 \$11,660 \$5,425 \$44,516 \$22,874 \$16,825 \$0 \$35,039 \$1,853 \$263 \$9,439	\$913,599 \$795,269 \$857,064 \$1,160,923 \$967,750 \$1,018,623 \$582,518 \$910,103 \$1,037,925 \$1,269,435 \$593,436 \$889,646 \$750,358 \$854,986 \$1,088,362 \$848,636 \$333,446 \$1,282,514 \$773,389 \$658,668 \$1,102,202
	VP		\$500,023	\$294,730	\$880	\$795,633
	VP		\$678,055	\$272,513	\$8,283	\$958,851
	VP		\$641,180	\$453,633	\$49,940	\$1,144,754
	VP		\$643,964	\$469,319	\$1,832	\$1,115,115

Officers¹ of Pacific Gas and Electric Company, Proxy-Listed Officers of PG&E Corporation, and Non-Officers of Pacific Gas and Electric Company with Base Salaries of \$250,000 or more

AGGREGATE COMPENSATION

Total Compensation Received or Total Expense Aggregate Deferred²³ Benefits²⁴ Reimbursements Compensation SVP \$499,551 \$98,816 \$13,010 \$611,377 VΡ \$619,936 \$446,873 \$7,748 \$1,074,557 VΡ \$615,265 \$109,994 \$2,599 \$727,857 SVP \$806,985 \$475,024 \$2,933 \$1,284,943 VΡ \$555,776 \$330,265 \$23,283 \$909,324 VΡ \$622,260 \$102,527 \$13,309 \$738,096 SVP \$568,385 \$360,228 \$5,818 \$934,431 VΡ \$2,414 \$975,520 \$693,702 \$279,404 VΡ \$707,158 \$460,764 \$2,020 \$1,169,941 Non-Officers of Pacific Gas and Electric Company with Base Salaries of \$250,000 or more \$162,417 Senior Director \$99,456 \$3,499 \$265,372 Senior Director \$148,188 \$99,860 \$583 \$248,631 Senior Director \$478,329 \$17,456 \$65,794 \$561,579 Senior Director \$431,269 \$234,219 \$8,360 \$673,848 Senior Director \$432,542 \$230,870 \$1,398 \$664,810 Senior Director \$379,360 \$53,810 \$0 \$433,170 Senior Director \$404,632 \$221,185 \$233 \$626,050 Director \$428,253 \$226,390 \$7,289 \$661,932 Senior Director \$425,187 \$315,790 \$223 \$741,200 \$430,722 Managing Counsel \$232,753 \$508 \$663,984 Senior Director \$501,993 \$238,262 \$1,336 \$741,591 Director \$365,146 \$218,489 \$14.656 \$598,291 Senior Director \$455.234 \$239,524 \$940 \$695,698 Senior Director \$345,974 \$205,673 \$2,401 \$554,048 Senior Director \$459,491 \$52,710 \$7,568 \$519,769 Chief Counsel \$408,022 \$225,692 \$1,336 \$635,050 \$2,922 \$427,658 Chief Counsel \$370,472 \$54,264 Director \$376,203 \$220,008 \$15 \$596,226 Senior Director \$452,409 \$90,794 \$9,805 \$553,008 Senior Director \$297,682 \$33,717 \$1,784 \$333,183 Senior Director \$395,264 \$234,029 \$994 \$630,287 Senior Director \$406,382 \$224,659 \$1,477 \$632,518 Chief Counsel \$426,070 \$324,323 \$1,751 \$752,143 Chief Counsel \$408,534 \$237,451 \$0 \$645,985 Senior Director \$515,239 \$240,327 \$5,015 \$760,580 Director \$361,813 \$215,857 \$7,347 \$585,017 Managing Counsel \$403,569 \$224,973 \$1,187 \$629,729 Senior Director \$440,840 \$229,367 \$1,261 \$671,468 Senior Director \$444.385 \$516.367 \$63,501 \$8,481 Director \$361,425 \$57,446 \$2,618 \$421,488 Senior Director \$476.697 \$57.611 \$2,240 \$536.549

Officers¹ of Pacific Gas and Electric Company, Proxy-Listed Officers of PG&E Corporation, and Non-Officers of Pacific Gas and Electric Company with Base Salaries of \$250,000 or more

AGGREGATE COMPENSATION

Total Compensation

_		Received or Deferred ²³	Total Benefits ²⁴	Expense Reimbursements	Aggregate Compensation
Senior Director		\$520,658	\$223,712	\$16,535	\$760,905
Senior Director		\$420,056	\$236,106	\$28,566	\$684,727
Senior Director		\$229,163	\$101,484	\$664	\$331,312
Senior Director		\$323,053	\$174,339	\$0	\$497,392
Senior Director		\$426,778	\$233,531	\$2,702	\$663,011
Senior Director		\$16,077	\$22,354	\$0	\$38,431
Senior Director		\$481,945	\$57,094	\$4,383	\$543,422
Managing Counsel		\$420,848	\$228,226	\$1,327	\$650,402
Senior Director		\$139,086	\$63,884	\$130	\$203,100
Senior Director		\$623,086	\$240,134	\$4,073	\$867,292
Senior Director		\$399,907	\$223,506	\$7,229	\$630,643
Senior Director		\$561,829	\$81,557	\$20,245	\$663,632
Director		\$364,932	\$213,836	\$3,632	\$582,400
Chief Counsel		\$409,310	\$237,200	\$0	\$646,510
Director		\$368,011	\$55,338	\$6,964	\$430,313
Senior Director		\$361,568	\$212,913	\$7,673	\$582,153
Senior Director		\$16,990	\$39,520	\$0	\$56,510
Director		\$382,696	\$223,885	\$5,792	\$612,374
Senior Director		\$407,855	\$224,979	\$7,189	\$640,023
Assistant General Cou	nsel	\$447,293	\$239,460	\$5,733	\$692,487
Chief Counsel		\$457,657	\$237,718	\$1,332	\$696,707
Chief Counsel		\$368,541	\$218,440	\$598	\$587,580
Director		\$445,583	\$227,764	\$12,764	\$686,111
Senior Director		\$340,107	\$178,981	\$5,097	\$524,185
Senior Director		\$439,367	\$236,124	\$478	\$675,970
Director		\$362,924	\$218,673	\$1,079	\$582,676
Senior Director		\$470,411	\$247,260	\$31,376	\$749,047
Senior Director		\$451,495	\$238,756	\$1,513	\$691,763
Senior Director		\$465,073	\$211,719	\$28,443	\$705,234
Senior Director		\$420,393	\$230,198	\$605	\$651,196
Senior Director		\$439,336	\$237,021	\$0	\$676,358
Senior Director		\$435,328	\$54,414	\$1,712	\$491,454
Director		\$362,051	\$55,025	\$600	\$417,676
Senior Director		\$470,989	\$242,362	\$6,138	\$719,489
Senior Director		\$426,697	\$221,285	\$2,992	\$650,974
Senior Director		\$410,604	\$56,457	\$3,809	\$470,871
Senior Director		\$587,953	\$198,417	\$3,149	\$789,519
Senior Director		\$405,536	\$208,932	\$13,722	\$628,190
Chief Counsel		\$372,499	\$218,979	\$576	\$592,054
Senior Director		\$469,314	\$237,603	\$10,395	\$717,312
Senior Director		\$443,356	\$238,721	\$1,494	\$683,571
Chief		\$313,365	\$169,439	\$9,169	\$491,973
=					


Officers¹ of Pacific Gas and Electric Company, Proxy-Listed Officers of PG&E Corporation, and Non-Officers of Pacific Gas and Electric Company with Base Salaries of \$250,000 or more

AGGREGATE COMPENSATION

Total Compensation Received or Total Expense Aggregate Deferred²³ Benefits²⁴ Reimbursements Compensation Senior Director \$519,543 \$219,186 \$10,459 \$749,188 Senior Director \$301,594 \$51,226 \$2,658 \$355,478 Senior Director \$419,512 \$232,562 \$528 \$652,602 Director \$376,612 \$232,892 \$18,150 \$627,654 Senior Director \$410,526 \$221,241 \$20,955 \$652,721 \$46,292 Senior Director \$395,967 \$225,352 \$667,612 Interim Lead \$588,706 \$259,251 \$77,693 \$925,649 Senior Director \$430,595 \$234,509 \$1,145 \$666,249 Senior Director \$395,283 \$215,783 \$3,553 \$614,619 \$2,357 \$393,524 \$606,011 Senior Director \$210,130 Senior Director \$289,341 \$135,427 \$0 \$424,768 Senior Director \$399,536 \$4,360 \$610,343 \$206,447 Managing Counsel \$473,805 \$57,449 \$1,777 \$533,032 Senior Director \$373,203 \$13,967 \$438,454 \$51,284 Senior Director \$0 \$29,087 \$0 \$29,087 Chief Counsel \$382,777 \$6,091 \$621,757 \$232,889 \$487,643 \$217,319 \$11,254 \$716,216 Director Senior Director \$54,268 \$32,376 \$0 \$86,644 Managing Counsel \$430,567 \$236,779 \$441 \$667,786 \$551,078 \$789,943 Senior Director \$238,141 \$724


Notes

- 1. Officers of Pacific Gas and Electric Company include those employees in positions with titles of Vice President or above. It does not include employees who function in an officer capacity solely for governance purposes such as assistant corporate secretary and assistant treasurer.
- 2. Reflects the annual base salary approved for March 1, 2019 or upon hire/promotion.
- 3. Represents target Short-Term Incentive Plan award based on annual salary at March 1, 2019 or upon hire/promotion. Target awards range from 20% to 135% of base salary. An overall company-wide STIP score is applied that can range from 0 to 1.5, depending on the extent to which objectives are met. 2019 objectives were based 65% on safety, 15% on customer satisfaction, and 25% on financial results. An individual performance modifier is then applied that can range from 0 to 1.5. Actual awards were paid quarterly in 2019 based on year-to-date results, with a final payment for the fourth quarter to be paid in 2020 based on final year-end results. Normally, payments for 2018 STIP would have been made in March 2019; however, the Compensation Committee of the PG&E Corporation Board of Directors exercised its discretion to adjust the STIP company score to zero and no STIP awards were paid for 2018.
- 4. Restricted stock units (RSUs) granted in 2019 to the incoming PG&E Corporation and Pacific Gas and Electric Company CEOs. No other employees received RSUs in 2019. Value for the PG&E Corporation CEO is based on the volume-weighted average price of PG&E Corporation common stock for the 15 trading days immediately preceding the announcement of the CEO's hire. Value for the Pacific Gas and Electric Company CEO is based on the average closing price of PG&E Corporation common stock for the 15 trading days immediately preceding the CEO's start date. RSUs granted in 2019 generally vest in one-third increments over the first three years following the grant. Upon vesting, the RSUs settle in net shares of PG&E Corporation common stock.
- 5. Performance shares granted in 2019 to the incoming PG&E Corporation and Pacific Gas and Electric Company CEOs. No other employees received RSUs in 2019. Generally, these performance shares vest, if at all, at the end of a performance period beginning on the first day of the quarter in which the CEO was hired and ending on December 31, 2019. The CEOs' performance shares were qualified by the same performance measures and targets as the 2019 STIP, with the exception that they were subject to a modifier imposed to ensure payouts would be reduced if important Electric Operations wildfire targets were not met; the modifier was not triggered by actual performance results. The value of all 2019 performance shares is based on the grant date closing price of PG&E Corporation common stock.
- 6. Stock options granted in 2019 to the incoming PG&E Corporation CEO. No other employees received stock options in 2019. Value is based on the grant date fair value of a stock option as determined by a Black-Scholes American Call model. Stock options granted in 2019 generally vest in one-third increments over the first three years following the grant and are exercisable for up to ten years following the grant date, or less in certain circumstances if the employee terminates before the ten-year period is over. After vesting, options may be exercised in one of three ways: 1) cashless—all shares are sold and the exercise price, taxes and brokers fees are deducted from the sale proceeds, and the remaining funds are distributed to the employee; 2) cash—the employee pays the exercise price and withholding taxes, and receives all exercised shares; 3) stock swap—the employee delivers already-owned shares of PG&E Corporation common stock to satisfy the exercise price and withholding taxes, and receives all exercised shares.
- 7. Represents the annual perquisite allowance. The annual allowance ranges from \$15,000 to \$35,000, depending on officer level and is paid in cash, net of taxes. It is intended to cover items such as insurance, dues, membership fees, and security costs.

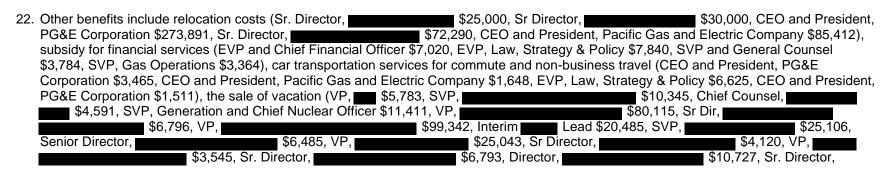


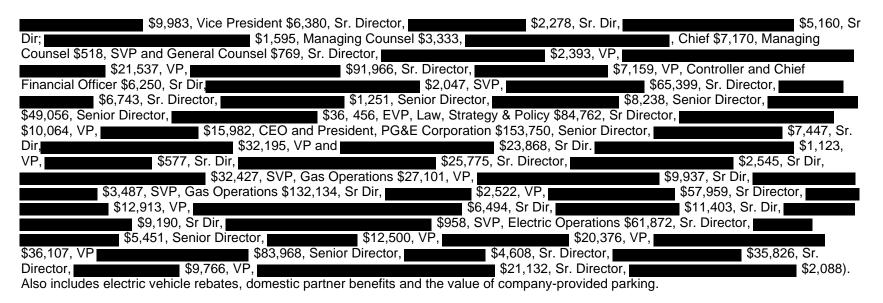
- 9. Represents actual base salary received or deferred during 2019.
- 10. Represents STIP payments received or deferred in 2019 for achievement of corporate or organizational objectives in 2019. Awards were paid quarterly in 2019 based on year-to-date results, with a final payment for the fourth quarter to be paid in 2020 based on final year-end results. Target awards range from 20% to 45% of base salary for those who received STIP. Bankruptcy insiders were not eligible to receive STIP payments in 2019. A company-wide STIP performance score is applied which can range from 0 to 1.5, depending on the extent to which objectives are met. The company score used for calculating 2019 STIP paid in 2019 was 1.056 for the first quarter, 1.152 year-to-date in the second quarter, and 0.923 year-to-date in the third quarter. The final year-end STIP score for 2019, used for payments in March 2020, was 1.184. An individual performance modifier ranging from 0 to 1.5 is also applied at year end. Normally, payments for 2018 STIP would have been made in March 2019; however, the Compensation Committee of the PG&E Corporation Board of Directors exercised its discretion to adjust the STIP company score to zero and no STIP awards were paid for 2018.
- 11. Represents the value realized from restricted stock units upon vesting in 2019. Amounts include accrued dividends that normally would have been paid at the time the awards vested; such dividend payments were suspended during the proceedings of PG&E Corporation's case under Chapter 11 of the U.S. Bankruptcy Code and are expected to be released in 2020.
- 12. Represents the value realized from performance shares vesting in 2019. Amounts include accrued dividends that normally would have been paid at the time the awards vested; such dividend payments were suspended during the proceedings of PG&E Corporation's case under Chapter 11 of the U.S. Bankruptcy Code and are expected to be released in 2020. PG&E Corporation's TSR for the three years ended December 31, 2018 ranked last relative to the 14 comparator companies, resulting in a payout factor of 0%. For performance share awards based on operational metrics, the payout factor based on results for the three years ending December 31, 2018 was 100%.
- 13. Represents the perquisite allowance received or deferred in 2019. The annual allowance ranges from \$15,000 to \$35,000, depending on officer level and is paid in cash, net of taxes. It is intended to cover items such as insurance, dues, membership fees, and security costs. The annual allowance is typically reduced by 50% in the event a new officer is hired or promoted after June 30.





- 15. Represents the value of benefits earned during 2019 under defined benefit pension plans. Values were determined by multiplying the estimated average value (73%) of benefits earned under the defined benefit pension plans using a final average pay formula by eligible earnings. For employees using the cash balance formula, values were determined by multiplying eligible earnings by the appropriate crediting rate.
- 16. Represents the maximum company contributions to defined contribution plans. For the savings plans, the value is determined by multiplying 2019 actual base salary by 4.5% or 6% for those participating in the final average pay feature and the cash balance feature of the retirement plan, respectively. The value for the Defined Contribution-Executive Supplemental Retirement plan is determined by multiplying eligible earnings by 7%.
- 17. Represents the average annual cost, per employee, of post-retirement medical benefits. Amounts are prorated for employees that were not employed for the entire year.
- 18. Represents the average cost, per employee, of post-retirement life insurance. Amounts are prorated for employees that were not employed for the entire year.
- 19. Represents the average annual cost, per employee, for wellness programs and medical, dental, vision, AD&D, and life insurance. Amounts are prorated for employees that were not employed for the entire year. Regarding disability benefits, PG&E is self-insured. Liabilities are only recorded at the time a disability occurs. As none of the employees included in the section of the report have incurred a disability, no cost is reported here.
- 20. Represents the cost of executive physicals provided to senior officers.
- 21. Represents a partial subsidy of health club dues.





- 23. Total from Compensation Received or Deferred Schedule.
- 24. Total from Benefits Opportunity Received Schedule.

ATTACHMENT B

PACIFIC GAS AND ELECTRIC COMPANY PROPORTION OF COMPENSATION PAID DIRECTLY OR INDIRECTLY BY UTILITY CUSTOMERS FOR THE YEAR ENDED DECEMBER 31, 2019

In the 2017 General Rate Cases (GRC), PG&E did not seek recovery of all the costs included in "Aggregate Compensation". The GRC requests excluded costs for the Long-Term Incentive Program, officer perquisite allowances, and the Short-Term Incentive Plan payments for officers. On the "Compensation Received or Deferred" schedule those costs are presented in the columns titled "Vested Restricted Stock Units", "Vested Performance Shares", "Other Annual", and "Other One Time." In accordance with the requirements of Public Utilities Code Section 706, PG&E has excluded from the amounts recovered from customers the compensation received by utility officers as identified in SEC Rule 240.3b-7. The calculation of the amounts for PG&E's defined benefit retirement plan is consistent with the actuarial computation required in the preparation of PG&E's proxy statement. The results of this calculation do not match the \$327 million contribution to the retirement plan trust used for rate recovery purposes. The amounts received by employees in 2019 for the Short-Term Incentive Plan reflect performance in 2019. As provided in the 2017 GRC decision, PG&E's recovery of Short-Term Incentive Plan awards for employees other than officers was reduced by \$72.3 million (49%). Assuming that the 2017 GRC and other proceedings provided for recovery of Base Salary, Total Benefits, and Expense Reimbursements, and for 51% of the Short-Term Incentive Plan payments to non-officers for 2019 performance, the proportion of "Aggregate Compensation" paid directly or indirectly by utility customers amounted to approximately 63%. Note that in computing this percentage, PG&E has not excluded the portion of "Aggregate Compensation" that is recorded below-theline.

ATTACHMENT C





To the Management of PG&E Corporation:

We have performed the procedures enumerated in the Independent Accountants' Report on Applying Agreed-Upon Procedures dated June 24, 2020 ("Report"), solely to assist the management of PG&E Corporation ("PG&E") and Greenlining Institute ("parties") in verifying the full disclosure of the elements of the Executive and Non-Officer Compensation of PG&E Corporation and Pacific Gas and Electric Company ("2019 Compensation") which includes the elements of the PG&E Corporation 2019 Compensation Supplement to the General Order 77-M Report filed with the Public Utilities Commission of the State of California containing the Compensation Granted and Compensation Opportunity and the Compensation Received or Deferred ("2019 Compensation Supplement") prepared in accordance with the criteria specified therein for the year ended December 31, 2019. PG&E Corporation's management is responsible for the 2019 Compensation Supplement.

These agreed-upon procedures enumerated in our Report were agreed to by the parties, and we make no representations on the sufficiency of the procedures described in the Report either for the purpose for which that Report is prepared or for any other purpose.

The agreed-upon procedures engagement was conducted in accordance with attestation standards established by the American Institute of Certified Public Accountants.

Based on the procedures we performed, except as described in the accompanying Report and Exhibits, we noted no exceptions as disclosed on the accompanying 2019 Compensation Supplement. The elements of the accompanying 2019 Compensation Supplement are fully disclosed and clearly described; and are consistent with the books and records of PG&E, authorization of PG&E's Compensation Committee, and the documents filed with the Securities Exchange Commission and other sources available on the internet.

mal & ausciales. Les

San Francisco, California June 24, 2020

ATTACHMENT D

PG&E Corporation Internet Links for Executive Compensation

PG&E Web Site: http://www.pgecorp.com/

Link to 2019 10-K/A Report (containing information normally reported in the 2020 proxy statement):

http://d18rn0p25nwr6d.cloudfront.net/CIK-0001004980/226417a6-85c5-4ed9-b6e1-930de34a3e5d.pdf

Page Number Reference from 2019 10-K/A Report to Internet PDF File:

Compensation Discussion and Analysis	10-K/A Report p. 10–31, PDF p. 17–39
Summary Compensation Table	10-K/A Report p. 33–34, PDF p. 41–43
Grants of Plan-Based Awards in 2019	10-K/A Report p. 36–37, PDF p. 45–47
Outstanding Equity Awards at Fiscal Year-End – 2019	10-K/A Report p. 39–40, PDF p. 49–50
Option Exercises and Stock Vested During 2019	10-K/A Report p. 41, PDF p. 51
Pension Benefits – 2019	10-K/A Report p. 41, PDF p. 51
Non-Qualified Deferred Compensation – 2019	10-K/A Report p. 43, PDF p. 53

Link to PG&E Corporation 2014 Long-Term Incentive Plan as adopted effective May 12, 2014 and as amended effective January 1, 2018:

https://www.sec.gov/Archives/edgar/data/75488/000100498018000003/exhibit1054.htm

Link to 2019 10-K Report from SEC Website:

https://www.sec.gov/Archives/edgar/data/75488/000100498020000009/pcg-20191231.htm

Link to 2019 10-K/A Report (containing information normally reported in the 2020 proxy statement) from SEC Website:

https://www.sec.gov/Archives/edgar/data/75488/000095015720000455/form10k-a.htm

Link to Restricted Stock Unit Agreement between William Johnson and PG&E Corporation for 2019 annual award under the PG&E Corporation 2014 Long-Term Incentive Plan:

https://www.sec.gov/Archives/edgar/data/75488/00010049802000009/exhibit1046-123119.htm

Link to Performance Share Award Agreement subject to safety goals between William Johnson and PG&E Corporation for 2019 annual award under the PG&E Corporation 2014 Long-Term Incentive Plan:

https://www.sec.gov/Archives/edgar/data/75488/000100498020000009/exhibit1045-123119.htm

Link to Performance Share Award Agreement subject to customer goals between William Johnson and PG&E Corporation for 2019 annual award under the PG&E Corporation 2014 Long-Term Incentive Plan:

https://www.sec.gov/Archives/edgar/data/75488/000100498020000009/exhibit1044-123119.htm

Link to Performance Share Award Agreement subject to financial goals between William Johnson and PG&E Corporation for 2019 annual award under the PG&E Corporation 2014 Long-Term Incentive Plan:

https://www.sec.gov/Archives/edgar/data/75488/00010049802000009/exhibit1043-123119.htm

Link to Performance-Based Stock Option Award Agreement between William Johnson and PG&E Corporation for 2019 annual award under the PG&E Corporation 2014 Long-Term Incentive Plan:

https://www.sec.gov/Archives/edgar/data/75488/000100498020000009/exhibit1042-123119.htm

Link to Restricted Stock Unit Agreement between Andrew Vesey and PG&E Corporation for 2019 annual award under the PG&E Corporation 2014 Long-Term Incentive Plan:

https://www.sec.gov/Archives/edgar/data/75488/000100498020000009/exhibit1047-123119.htm

Link to Performance Share Award Agreement subject to safety goals between Andrew Vesey and PG&E Corporation for 2019 annual award under the PG&E Corporation 2014 Long-Term Incentive Plan:

https://www.sec.gov/Archives/edgar/data/75488/00010049802000009/exhibit1051-123119.htm

Link to Performance Share Award Agreement subject to customer goals between Andrew Vesey and PG&E Corporation for 2019 annual award under the PG&E Corporation 2014 Long-Term Incentive Plan:

https://www.sec.gov/Archives/edgar/data/75488/000100498020000009/exhibit1050-123119.htm

Link to Performance Share Award Agreement subject to financial goals between Andrew Vesey and PG&E Corporation for 2019 annual award under the PG&E Corporation 2014 Long-Term Incentive Plan:

https://www.sec.gov/Archives/edgar/data/75488/000100498020000009/exhibit1049-123119.htm

Link to Description of Short-Term Incentive Plan for Officers for 2018: https://www.sec.gov/Archives/edgar/data/75488/000100498018000005/exhibit103-033118.htm