REDACTED VERSION

REVISED, as of July 24, 2017

R e p o r t

of

Pacific Gas and Electric Company
Pursuant to General Order No. 77-M
For the Year Ended December 31, 2016



REPORT OF PACIFIC GAS AND ELECTRIC COMPANY PURSUANT TO GENERAL ORDER NO. 77-M FOR THE YEAR ENDED DECEMBER 31, 2016

INDEX

SECTION	TITLE	PAGE NOS.
1	EMPLOYEES COMPENSATED AT THE RATE OF \$125,000 - \$249,999 PER ANNUM	1-59
2	PAYMENTS TO ATTORNEYS WHO ARE EMPLOYEES	60-61
3	PAYMENTS TO OUTSIDE ATTORNEYS AND LEGAL FIRMS	62-68
4	DUES	69-77
5	SUBSCRIPTIONS	78-80
6	CHARITABLE DONATIONS	81-96
7	CONTRIBUTIONS	97
ATTACHMENT A	OFFICERS OF PACIFIC GAS AND ELECTRIC COMPANY, PROXY- LISTED OFFICERS OF PG&E CORPORATION, AND NON-OFFICERS OF PACIFIC GAS AND ELECTRIC COMPANY WITH BASE SALARIES OF \$250,000 OR MORE	98-116
ATTACHMENT B	PROPORTION OF COMPENSATION PAID DIRECTLY OR INDIRECTLY BY UTILITY CUSTOMERS	117-118
ATTACHMENT C	MAH & ASSOCIATES, LLP INDEPENDENT AUDITOR'S LETTER	119-120
ATTACHMENT D	INTERNET LINKS FOR EXECUTIVE COMPENSATION	121-124

INITIALS	OCCUPATION	BASE COMPENSATION PAYMENTS (1)	INCENTIVE PAYMENTS (2)	LONG TERM INCENTIVE PROGRAM PAYMENTS (3)	OTHER PAYMENTS (4)	EXPENSE REIMBURSEMENTS (5)	NOTES
	ELEC TRANSMISSION & DISTRIBUTION DIRECTOR/CHIEF INFORMATION TECHNOLOGY PROJECT MANAGER. EXPERT	222,873.40 131.244.20	60,005.71 17,452.39	111,756.17	50,010.00 25.00	9,975.86 1,284.70	
	ELEC TRANSMISSION & DISTRIBUTION SUPERVISOR	151,244.20	23,080.88		7.190.55	11,771.34	
	ELEC TRANSMISSION & DISTRIBUTION TRANSM LINE ENGINEER-PRJ ENGG/SR	152,970.00	22,408.03	-	11,692.63	1,402.89	
	ELEC TRANSMISSION & DISTRIBUTION TRAINING & SIMULATION SPECIALIST/INSTR	130,031.04 142,437.34	14,775.89	-	1,520.22	4,049.32	
	GAS ENGR, CONSTR & OPS MANAGER ELEC TRANSMISSION & DISTRIBUTION TRANSM LINE ENGINEER-PRJ ENGG/SR	151,690.00	26,526.79 15,693.09	= = = = = = = = = = = = = = = = = = =	6,964.24	3,318.10 3,793.80	
	INFORMATION TECHNOLOGY PROJECT MANAGER, PRINCIPAL	168,513.00	31,085.19	6,059.20	5,858.90	6,287.51	
	ELEC TRANSMISSION & DISTRIBUTION BUSINESS ANALYST, SENIOR	129,984.96	16,254.20	-	5,417.58	801.06	
	ELEC TRANSMISSION & DISTRIBUTION SENIOR MANAGER GAS ENGR, CONSTR & OPS GAS QUALITY MANAGEMENT SPECIALIST, SR/EXP/PRIN	168,852.85 135,252.00	29,807.05	15,861.30	3,133.35	10,739.91 621.20	
	GENERATION DIRECTOR/CHIEF	204,231.64	47,222.86	112,641.91	2,921.25	10,083.81	
	GAS ENGR, CONSTR & OPS PROJECT MANAGER ESC	128,686.64		-	3,643.26	2,725.68	
	ELEC TRANSMISSION & DISTRIBUTION PROJECT MANAGER ESC CUSTOMER CARE MANAGER	139,786.00 26,075.84	16,185.89 28,388.81		4,419.77 14,793.85	2,532.30	
	GAS ENGR, CONSTR & OPS MANAGER	172,968.66	33,532.36	8,869.56		6,837.52	
	GAS ENGR, CONSTR & OPS GAS PROGRAM MANAGER, EXPERT	123,135.44	19,279.86	-	1,773.40	936.02	
	GAS ENGR, CONSTR & OPS MANAGER GAS ENGR, CONSTR & OPS SUPERVISOR	147,185.00 140,535.30	26,213.27 20,015.20		13,746.51	13,761.64 5,316.54	
	GAS ENGR, CONSTR & OPS PRINCIPAL	146,124.20	18,944.66	-		6,409.87	
	GENERATION (NUC) ENGINEER - ESC	122,393.90	12,788.24	-	34,497.02	4,819.48	
	CUSTOMER CARE TECHNICAL PROJ/TRAINING/WRITER EXP/PRIN INFORMATION TECHNOLOGY SOLUTIONS ENGINEER, SR/EXP/PRIN	148,218.24 138.554.70	21,763.76 19,214.73	-	40,355.50 1.100.00	7,250.03 1,593.99	
	SAFETY AND SHARED SERVICES DIRECTOR/CHIEF	184,408.34	49,594.23	37,370.20	10,000.00	15,702.61	
	SAFETY AND SHARED SERVICES SUPERVISOR	133,152.96	19,119.95	-	5,163.06	5,339.83	
	INFORMATION TECHNOLOGY TECHNOLOGY ARCHITECT, PRINCIPAL INFORMATION TECHNOLOGY CYBER SECURITY CONTROLS/INCIDENT	172,573.16 130.515.36	29,294.52 18,856.85	2,872.80	2,003.80 18,977.25	2,574.43 661.45	
	SAFETY AND SHARED SERVICES SENIOR MANAGER	154,933.54	29,914.90	16,931.11	6,049.04	2,114.80	
	ELEC TRANSMISSION & DISTRIBUTION MANAGER	153,006.82	28,012.30	-	-	4,710.99	
	GAS ENGR, CONSTR & OPS SUPERVISOR ELEC TRANSMISSION & DISTRIBUTION HH PROJECT, SR-ESC	133,113.34 125,986.18	21,738.39	-	32,410.92	1,003.79	
	INFORMATION TECHNOLOGY PROGRAMMER ANALYST, SENIOR	127,238.50	15,305.72	<u> </u>	59.73		
	ELEC TRANSMISSION & DISTRIBUTION PROTECTION ENGINEER, SR	159,476.00	17,715.53	-	31,708.39	5,862.66	
	GAS ENGR, CONSTR & OPS SENIOR MANAGER HUMAN RESOURCES MANAGER	4,672.29 178.111.54	41,362.17 34.374.62	24 331 09	27,897.28 3.582.95	495.49	
	CUSTOMER CARE DIRECTOR/CHIEF	238,211.84	88,402.31	171,125.80	5,450.48	5,203.43	
	ELEC TRANSMISSION & DISTRIBUTION MANAGER	163,387.46	27,414.82	-	2,150.07	8,547.39	
	ELEC TRANSMISSION & DISTRIBUTION SENIOR MANAGER INFORMATION TECHNOLOGY PROGRAMMER ANALYST. SENIOR	176,476.23 125,740,66	14 868 73	-	25,023.68 353.88	12,248.03 3.782.75	
	INFORMATION TECHNOLOGY BUSINESS ANALYST, PRINCIPAL	140,809.90	17,169.47	-	100.00	2,132.78	
	GAS ENGR, CONSTR & OPS CORROSION ENGINEER, SR/EX/PRIN	175,202.02	33,606.77	5,968.06	2,909.52	14,974.69	
	ELEC TRANSMISSION & DISTRIBUTION ELECTRIC DISTRIBUTION ENGINEER ENERGY POLICY & PROCUREMENT DAY AHEAD ANALYST, PRINCIPAL	129,474.94 141,847.52	15,824.69 18,615.35	= = = = = = = = = = = = = = = = = = = =	75.00	8.343.10	
	ELEC TRANSMISSION & DISTRIBUTION PROJECT MANAGER ESC, SR	152,970.00	17,709.57	-	8,824.50	4,031.68	
	GAS BUSINESS PROCESS ANALYST, PRINCIPAL ELEC TRANSMISSION & DISTRIBUTION RAP ENGINEER, EXPERT	51,506.34 156.173.04	20,964.73 18,552.48	1,450.75	3,210.38 5.073.46	1,648.06	
	ELEC TRANSMISSION & DISTRIBUTION RAP ENGINEER, EXPERT ELEC TRANSMISSION & DISTRIBUTION SUPERVISOR	52,347.07	13,637.84	= = = = = = = = = = = = = = = = = = =	26.105.63	= =	
	ELEC TRANSMISSION & DISTRIBUTION SUPERVISOR	139,966.66	19,360.54	=	8,168.39	10,245.06	
	CUSTOMER CARE MANAGER HUMAN RESOURCES BUSINESS ANALYST, PRINCIPAL	154,026.30 131,970.00	26,994.58 15,681.96	2,901.50	1,250.00	1,154.03 1.078.44	
	INFORMATION TECHNOLOGY DATABASE ANALYST	137,386.34	16,975.60	-	13,938.72	1,070.44	
	CUSTOMER CARE SUPERVISOR	114,793.69	-	-	1,400.56	493.27	
	FINANCE AND RISK BUSINESS FINANCE ANALYST, PRINCIPAL EXTERNAL AFFAIRS & PUBLIC POLICY CUSTOMER CARE PROGRAM MKTG	83,699.81 126.444.26	21,597.38 16,447.34		2,540.52 3.158.56	252.72 818.39	
	INFORMATION TECHNOLOGY PROGRAMMER ANALYST, SENIOR	132,018.14	17,299.17	-	2,797.08	450.00	
	ENERGY POLICY & PROCUREMENT SENIOR MANAGER	173,895.66	30,795.78	25,100.46	1,275.00	4,359.47	
	CUSTOMER CARE STRATEGIC ANALYST, EXP/PRIN CUSTOMER CARE MANAGER	135,392.88 156.480.00	26,100.09 29,293.84	-	50.00 3.926.48	6,957.42 19.688.92	
	GAS ENGR, CONSTR & OPS QUALITY OPERATIONS SPECIALIST, SR/EXP	125,000.04	-	-	24.00	2,818.69	
	INFORMATION TECHNOLOGY PROGRAMMER ANALYST, EXP/PRN	135,051.60	14,892.41	-	1,025.00	291.00	
	ELEC TRANSMISSION & DISTRIBUTION PROJECT MANAGER ESC HUMAN RESOURCES TECHNICAL TRAINING INSTRUCTOR	126,026.00 139,112.00	14,792.46 20,226.71	-	12,956.85 18.418.13	6,172.47 7.172.22	
	GENERATION MANAGER	101,614.84	30,072.70	4,444.30	198,108.04	6,003.32	
	ELEC TRANSMISSION & DISTRIBUTION INDUSTRIAL POWER ENGINEER ELEC TRANSMISSION & DISTRIBUTION SUPERVISOR	124,061.12 138,425.96	19,661.04	Ē	20,622.67 47,572.55	2,501.79 13,617.34	
	ELEC TRANSMISSION & DISTRIBUTION SUPERVISOR ELEC TRANSMISSION & DISTRIBUTION SUPERVISOR	158,880.96	23,899.06		66,557.91	13,017.34	
	GENERATION (NUC) ENGINEER - ESC	144,958.00	16,352.80	-	21,782.43		
	EXTERNAL AFFAIRS & PUBLIC POLICY GOVERNMENT RELATIONS REPR, SR/EXP/PRIN GENERAL COUNSEL ATTORNEY	146,210.80 195,675.30	25,454.87 64.819.73	5,180.28 84,522.61	44,381.18	72,518.68 5,528.88	
	INFORMATION TECHNOLOGY PRODUCT SPECIALIST, SR/EXP	134,298.66	17,329.05	04,322.01	7,565.60	· -	
	ELEC TRANSMISSION & DISTRIBUTION PROTECTION ENGINEER EXP/PRIN	141,780.00	16,417.21	-	14,277.52	7,135.58	
	CUSTOMER CARE PROGRAM MANAGER, SR/EXP/PRIN GENERATION SUPERVISOR	129,324.20 12,106.00	18,432.90 20,617.72	-	2,677.50 18 507.60	4,468.36 2.462.68	
	INFORMATION TECHNOLOGY PORTFOLIO OPERATIONS ANALYST, PRN	163,736.34	34,237.69	11,235.00	10,929.74	463.61	
	ENERGY POLICY & PROCUREMENT ENERGY POLICY & PLANNING ANALYST, EXP/PRN	131,230.74 144,958.00	22,541.93 16,352.80	-	4,800.49	79.38 3.529.83	
	GENERATION (NUC) ENGINEER - ESC ELEC TRANSMISSION & DISTRIBUTION SUPERVISOR	144,958.00 137,331.70	16,352.80 22,258.45	-	17,034.98 16,750.65	3,529.83 16,494.95	
	HUMAN RESOURCES SUPERVISOR	135,997.14	21,059.50	-	4,002.12	-	
	GAS ENGR, CONSTR & OPS GAS ENGINEER, SENIOR GENERATION (NUC) PROCEDURE WRITER- ESC/SR	135,831.32 124,610.00	16,256.07 13,971.06	-	3,579.25 8,501.00	22,539.59	
	GENERATION (NUC) PROCEDURE WRITER- ESC/SR SAFETY AND SHARED SERVICES SENIOR MANAGER	124,610.00 168,300.00	13,971.06 28,397.93	-	8,501.00	1,114.67	
	GENERATION (NUC) CONSULTING ENGINEER, SENIOR - ESC	156,130.00	17,358.90	=	17,301.87	2,316.44	
	GAS ENGR, CONSTR & OPS GAS SYSTEM COORDINATOR, SR/EXP INFORMATION TECHNOLOGY DIRECTOR/CHIEF	144,108.58 198.253.80	19,935.65 45,665.72	83,849.99	10,011.88 13,363.44	102.60 9.980.48	
	INFORMATION TECHNOLOGY DIRECTOR/CHIEF CUSTOMER CARE MANAGER	198,253.80 144,070.84	45,065.72 28,253.41	83,849.99 1,450.75	13,303.44	9,980.48 8,273.76	
	GAS ENGR, CONSTR & OPS GAS SYSTEM PLANNING ENGINEER, SENIOR	141,577.94	14,819.17		14,320.00	· -	
	ELEC TRANSMISSION & DISTRIBUTION SUPERVISOR GENERATION SUPERVISOR	130,899.80 137,501.86	9,339.63 19,518.97	-	33,648.85 32,914.01	10,484.68	
	OLITERATION DOLLAR IDOR	157,301.80	17,510.97	-	32,714.01		

LAST NAME	INITIALS	OCCUPATION	BASE COMPENSATION PAYMENTS (1)	INCENTIVE PAYMENTS (2)	LONG TERM INCENTIVE PROGRAM PAYMENTS (3)	OTHER PAYMENTS (4)	EXPENSE REIMBURSEMENTS (5)	NOTES
		ELEC TRANSMISSION & DISTRIBUTION LEAD SYSTEM OPERATOR ELEC TRANSMISSION & DISTRIBUTION SPECIALIST. EXPERT	123,924.48 124,960.16	14 646 69	-	70,515.16 500.00	600.00 5,408.79	
		ELEC TRANSMISSION & DISTRIBUTION SPECIALIST, EXPERT ELEC TRANSMISSION & DISTRIBUTION ELECTRIC DISTRIBUTION ENGINEER	136,668.00	15,824.69	- -	7,013.52	5,408.79	
		ELEC TRANSMISSION & DISTRIBUTION SUPERVISOR	141,926.50	22,045.90	-	29,588.74	7,797.85	
		INFORMATION TECHNOLOGY SYSTEMS ADMINISTRATOR, SR/EXP SAFETY AND SHARED SERVICES MANAGER	127,017.46 155,031.70	16,356.16 20,964.73	- -	20,080.35 2,631.00	23,125.63	
		INFORMATION TECHNOLOGY PROJECT MANAGER, EXPERT	133,456.34	9,451.32	-	· -	5,061.05	
		ENERGY POLICY & PROCUREMENT MANAGER ELEC TRANSMISSION & DISTRIBUTION WORK METHODS & PROCED SPCLIST PRIN	182,000.04 166 503 16	37,090.03 33,892.96	1,450.75	9,670.00 4.275.48	2,782.04 8.253.85	
		ELEC TRANSMISSION & DISTRIBUTION BUSINESS OPERATIONS SPECIALIST, EXP/PRIN	130,963.34	17,425.85	5,968.06	3,331.45	1,702.91	
		INFORMATION TECHNOLOGY PROGRAMMER ANALYST, SENIOR GAS ENGR, CONSTR & OPS SUPERVISOR	136,133.96 134,856.16	19,286.84 22,318.93	÷	11,389.88 56,618.00	1,954.20	
		CUSTOMER CARE SUPERVISOR	127,868.64	18,437.02	- -	1,493.12	579.20	
		INFORMATION TECHNOLOGY APPLICATIONS OPS ANALYST, SR-ESC ELEC TRANSMISSION & DISTRIBUTION PROTECTION ENGINEER, SR	102,293.21	16,507.13 18,596.91	-	1,101.58 50,360.29	2.542.92	
		ELEC TRANSMISSION & DISTRIBUTION PROTECTION ENGINEER, SR ELEC TRANSMISSION & DISTRIBUTION ELECTRIC PROGRAM MANAGER, EXPERT	160,608.00 124,500.96	18,596.91	- -	5,434.44	2,542.92 5,839.14	
		HUMAN RESOURCES SENIOR MANAGER	164,328.04	31,286.40	-	50.00	20,927.46	
		GAS ENGR, CONSTR & OPS PROJECT MANAGER, PRINCIPAL INFORMATION TECHNOLOGY PROGRAMMER ANALYST, SENIOR	142,475.36 56,250.00	24,503.78	-	-	4,454.43	
		SAFETY AND SHARED SERVICES SUPPLY CHAIN BUSINESS OPERATIONS, PRN	130,861.56	15,931.59	=	2,242.72	1,339.75	
		GENERATION (NUC) ADVISING ENGINEER, SENIOR - ESC INFORMATION TECHNOLOGY SYSTEMS ENGINEER, SR/PRINCIPAL	156,130.00 7,125.38	17,370.72 30,018.94	÷	22,272.59 5,794.96	=	
		INFORMATION TECHNOLOGY PRODUCT SPECIALIST, SR/EXP	159,900.00	30,016.94	- -	3,831.16	8,827.19	
		ELEC TRANSMISSION & DISTRIBUTION MANAGER	44,488.62	-	-	13,881.79	2,540.06	
		INFORMATION TECHNOLOGY DIRECTOR/CHIEF ELEC TRANSMISSION & DISTRIBUTION SUPERVISOR	50,378.78 145,970.00	20,763.24	-	30.982.23	3,032.98 1,805.15	
		GENERATION SENIOR GENERATION PLANNER - ESC	133,625.20		=	50,919.45	4,734.49	
		GENERATION CLEARANCE COORDINATOR, SR/EXP GENERATION SUPERVISOR	121,433.69 158.123.45	-	-	21,393.18 95,843.29	278.64	
		ELEC TRANSMISSION & DISTRIBUTION PROTECTION ENGINEER EXP/PRIN	169,317.70	22,429.68		6,663.24	6,568.93	
		SAFETY AND SHARED SERVICES AIRCRAFT OPS ELEC TRANSMISSION & DISTRIBUTION SUPERVISOR	151,186.36 140,638.80	22,440.89 21,854.55	-	4,524.16 59,550.95	28,689.06 2,701.20	
		ELEC TRANSMISSION & DISTRIBUTION SUPERVISOR GAS ENGR, CONSTR & OPS CONTROL SYSTEMS ENGINEER, SENIOR - ESC	140,638.80 145,022.00	21,854.55 16,326.03	-	59,550.95 16,623.68	2,701.20 7,335.98	
		GAS ENGR, CONSTR & OPS MANAGER	149,730.62	24,082.09	-	3,000.00	343.72	
		ENTERPRISE PROGRAMS MANAGER ELEC TRANSMISSION & DISTRIBUTION MANAGER	169,129.80 179,832.96	34,193.70 32,118.84	12,058.55 18,451.44	150.00 5,095.41	4,934.05 10.462.71	
		ETHICS & COMPLIANCE, PRIN/MGR	147,258.04	28,432.89	39,292.68	25.00	19,125.18	
		GENERATION PRINCIPAL ELEC ENERGY POLICY AND PROCUREMENT DIRECTOR/CHIEF	131,607.20 85,542.00	54,883.70	144,321.07	37,534.57 340,844.55	1,098.02	
		ELEC TRANSMISSION & DISTRIBUTION ELECTRIC STDS ENGINEER, JRNY/SR	85,542.00 152,970.00	54,883.70 17,709.57		340,844.55 5,167.30	764.41	
		ELEC TRANSMISSION & DISTRIBUTION PLANNER	88,508.63	16,277.66	32,589.09	25.00	765.01	
		ELEC TRANSMISSION & DISTRIBUTION SUPERVISOR ELEC TRANSMISSION & DISTRIBUTION ATS ENGINEER SR/EXP/PRIN	155,361.36 132.451.62	26,872.73 16,782.95	- -	13,237.23 7,335.78	3,038.98 1,497.03	
		INFORMATION TECHNOLOGY DATABASE ANALYST	133,665.50	15,883.09	-	2,255.38	· -	
		GAS ENGR, CONSTR & OPS GAS FIMP ASSET SPECIALIST, EXPERT GENERATION SENIOR GENERATION PLANNER - ESC	137,247.00 136,246.80	16,229.91	-	36,219.22	3,848.25	
		GENERATION PLANNER - ESC	126,650.23	-	- -	36,219.22 45,035.52	241.30	
		INFORMATION TECHNOLOGY SENIOR MANAGER	176,731.01	36,195.28	7,509.95	-	4,127.66	
		ELEC TRANSMISSION & DISTRIBUTION RAP ENGINEER, SENIOR INFORMATION TECHNOLOGY PRODUCT SPECIALIST, SR/EXP	151,488.00 143,499.64	16,569.77 18,933.43	- -	3,829.76 1,778.72	2,925.47 742.27	
		GENERATION HH (NUC) ENGINEER, ADVISING SR/PRIN - ESC	162,419.10	=	-	93,449.53	-	
		INFORMATION TECHNOLOGY DIRECTOR/CHIEF CUSTOMER CARE DIRECTOR/CHIEF	169,662.96 186.112.30	28,447.37 51,324.35	4,352.25 33,547.78	1,143.98 15,000.00	5,244.13 7,606.41	
		SAFETY AND SHARED SERVICES DIRECTOR/CHIEF	180,526.11	35,943.55	20,859.58	11,490.00	4,474.20	
		ENTERPRISE PROGRAMS CHANGE MANAGEMENT CONSULTANT ELEC TRANSMISSION & DISTRIBUTION PROJECT MANAGER ESC, SR	127,828.36 152,970.00	13,805.34 21,042.16	-	5,079.02 10.982.64	4,175.41 1,255.99	
		ELEC TRANSMISSION & DISTRIBUTION PROJECT MANAGER ESC, SR GENERATION (NUC) ADVISING ENGINEER, SENIOR - ESC	152,970.00 157,074.00	21,042.16 17,934.26	- -	10,982.64 13,567.22	1,255.99 4,343.29	
		HUMAN RESOURCES COMPENSATION CONSULTANT, PRINCIPAL	150,000.00		-	3,896.99	1,337.70	
		HUMAN RESOURCES MANAGER ENERGY POLICY & PROCUREMENT MANAGER	68,363.66 154,425.66	27,174.05	6,621.30	4,085.32	88.50 127.66	
		GAS ENGR, CONSTR & OPS MANAGER	175,235.54	33,861.19	19,110.98	-	4,165.22	
		ELEC TRANSMISSION & DISTRIBUTION SUPERVISOR	150,583.46 143,733.36	23,410.00 23,176.63	-	15,234.58 3,568.36	17,924.99	
		SAFETY AND SHARED SERVICES CORPORATE SAFETY BUSINESS PARTNER, PRN SAFETY AND SHARED SERVICES TERRESTRIAL BIOLOGIST, SENIOR - ESC	143,733.36 126,360.00	23,176.63 16,524.74	-	3,568.36 4,150.13	33,793.19 7,775.00	
		ELEC TRANSMISSION & DISTRIBUTION ELEC DISTRIBUTION OPS ENGINEER	141,528.00	16,176.53	-	20,789.31	998.64	
		GAS ENGR, CONSTR & OPS GAS IM ENGINEER, PRINCIPAL ENERGY POLICY & PROCUREMENT SETTLMNTS ANLYST/TRADER. EXP/PRIN	161,164.46 134.779.28	21,852.26 15,645,94	-	482.89 150.00	1,501.77 1,656.76	
		CUSTOMER CARE MANAGER	139,077.79	32,173.15	- -	-	916.74	
		INFORMATION TECHNOLOGY DIRECTOR/CHIEF ELEC TRANSMISSION & DISTRIBUTION SUPERVISOR	219,244.64 130,345.36	60,471.53 20,990.47	132,420.54	11,289.51 15,186.83	38,942.96 1,050.91	
		EXT AFFAIRS AND PUBLIC POLICY REPR, EXP/PRIN/MGR	97,085.62	27,149.30	= =	5,325.98	4,462.62	
		CUSTOMER CARE CUSTOMER RELATIONSHIP MANAGER, EXP/PRIN	141,909.46	18,302.61	-	9,079.64	1,677.78	
		HUMAN RESOURCES INSTRUCTIONAL DESIGNER, EXP/PRIN INFORMATION TECHNOLOGY SUPERVISOR	127,876.00 129,150.00	18,359.76 18,567.76	- -	3,778.72 12,024.36	13,627.82 5,739.34	
		GENERATION MANAGER	169,808.34	30,498.27	- -	2,150.00	6,651.85	
		ELEC TRANSMISSION & DISTRIBUTION PROTECTION ENGINEER, SR ELEC TRANSMISSION & DISTRIBUTION SUPERVISOR	160,608.00 138,378.00	18,502.21 19,844.71	-	16,362.00 9,703.94	8,749.78 3,931.63	
		ELEC TRANSMISSION & DISTRIBUTION LEAD SYSTEM OPERATOR	127,795.20	_	= =	30,889.58	1,221.28	
		GENERATION PRJ ENGINEER-ESC, SR	145,640.00	16,826.52	-	5,462.38	13,893.85	
		ELEC TRANSMISSION & DISTRIBUTION PRINCIPAL GENERATION (NUC) ENGINEER - ESC	157,122.96 124,810.00	30,141.99 8,174.69	- -	500.00 16.029.12	2,607.39 4,742.18	
		INFORMATION TECHNOLOGY PROGRAMMER ANALYST, SENIOR	126,170.00	16,305.28	-	2,313.24	-,/-12.10	
		GENERATION (NUC) SCHEDULER, SENIOR - ESC	131,327.00 84,517.76	16,411.45 21,036.08	-	36,789.18 38,980.98	70.20	
		HUMAN RESOURCES TECHNICAL TRAINING INSTRUCTOR ELEC TRANSMISSION & DISTRIBUTION SUPERVISOR	84,517.76 133,949.46	21,036.08 18,953.63	= =	38,980.98 33,778.47	70.20	
		FINANCE AND RISK MANAGER	148,342.14	31,982.01	11,107.81	· =	1,668.68	
		HUMAN RESOURCES PRINCIPAL GENERATION OUTAGE MANAGER, PRINCIPAL	136,317.50 156,355.30	33,797.65	- -	20,789.64 6,920.64	4,735.01	
		ELEC TRANSMISSION & DISTRIBUTION SUPERVISOR	10,894.33	19,006.93	· =	45,880.86	· -	
		INFORMATION TECHNOLOGY NETWORK SPECIALIST, SENIOR CUSTOMER CARE DIRECTOR/CHIEF	137,644.57 249,000,00	18,368.33 58,919.43	62.204.23	2,062.44 67.178.67	77.80 27.301.37	
		San	247,000.00	30,717.43	02,204.23	07,170.07	21,301.31	

T NAME INITIALS	OCCUPATION	BASE COMPENSATION PAYMENTS (1)	INCENTIVE PAYMENTS (2)	LONG TERM INCENTIVE PROGRAM PAYMENTS (3)	OTHER PAYMENTS (4)	EXPENSE REIMBURSEMENTS (5)	NOTES
	ELEC TRANSMISSION & DISTRIBUTION ELECTRIC DISTRIBUTION ENGINEER ELEC TRANSMISSION & DISTRIBUTION BUSINESS SYSTEM SPECIALIST, PRINCIPAL	136,668.00 169.808.66	15,824.69 30,095.71		1,513.35	554.84 9.163.90	
	CUSTOMER CARE SPECIALIST, SR/EXP	35,501.25	17,757.26	-	6,323.75	-	
	HUMAN RESOURCES SENIOR MANAGER	161,462.76	33,621.95	24,568.25	2,915.13	1,090.17	
	ELEC TRANSMISSION & DISTRIBUTION SUPERVISOR ELEC TRANSMISSION & DISTRIBUTION AUTOMATION ENGINEER-ESC	153,680.20 167,688.00	26,148.49 27,758.69		5,312.86 51.778.08	16,660.00 3,999.62	
	GAS ENGR, CONSTR & OPS SUPER VISOR	136,291.50	21,187.44	-	894.78	4,231.06	
	GAS ENGR, CONSTR & OPS GAS SYSTEM PLANNING ENGINEER, EXP/PRIN ELEC TRANSMISSION & DISTRIBUTION ELECTRIC DISTRIBUTION ENGINEER	160,216.12 136,668.00	17,777.07 15.824.69	=	1,322.83 341.45	24,643.61 738.72	
	ELEC TRANSMISSION & DISTRIBUTION ELECTRIC DISTRIBUTION ENGINEER ELEC TRANSMISSION & DISTRIBUTION SUBSTATION ENGR-PRJ ENGG, SR	150,008.00	17,635.63		3,629,92	9,337.44	
	GAS ENGR, CONSTR & OPS GAS PROCESS SAFETY ENGINEER, EXP/PRIN	143,500.04	16,687.58	-	2,278.83	684.64	
	GENERATION PRJ ENGINEER-ESC	128,332.00 124,077.17	14,328.85 15.487.19	-	13,135.24 8,717.60	14,137.05 5.381.73	
	GAS ENGR, CONSTR & OPS SUPERVISOR GENERATION PRJ ENGINEER-ESC, SR	124,077.17	13,487.19		4,632.42	12.842.41	
	GAS ENGR, CONSTR & OPS SUPERVISOR	134,095.04	17,042.33	-	2,770.17	17,222.71	
	INFORMATION TECHNOLOGY BUSINESS ARCHITECT, SR/PRINCIPAL GAS ENGR. CONSTR & OPS GAS ENGINEER. SENIOR	133,249.97 121,250.58	4,974.03 14.090.45	-	-	225.00	
	INFORMATION TECHNOLOGY PROGRAMMER ANALYST, EXP/PRN	150,022.14	18,766.55	-	1,500.00	223.00	
	ELEC TRANSMISSION & DISTRIBUTION MANAGER	135,759.86	25,936.67	-	9,171.32	8,115.61	
	INFORMATION TECHNOLOGY PROGRAMMER ANALYST, SENIOR GENERATION DIRECTOR/CHIEF	131,553.00 223,809,49	15,147.66	-	4,742.98 56.050.00	384.98 6.859.13	
	HUMAN RESOURCES SENIOR MANAGER	166,088.17	27,945.51	4,352.25	12,023.88	11,720.04	
	ELEC TRANSMISSION & DISTRIBUTION DIRECTOR/CHIEF	211,348.04	60,276.96	92,746.85	25.00	34,050.12	
	INFORMATION TECHNOLOGY SOLUTIONS ENGINEER, SR/EXP/PRIN GAS ENGR. CONSTR & OPS SUPERVISOR	163,214.84 150,827,20	26,140.63 23,774.82	-	500.00 62.773.55	396.00 1.668.29	
	ELEC TRANSMISSION & DISTRIBUTION EGI INTERCONNECTION MANAGER - ESC, SR	121,683.69	-	-	3,729.71	3,371.72	
	INFORMATION TECHNOLOGY TELECOMMUNICATIONS ENGINEER-ESC, SENIOR	142,511.20	-	-	5,368.16	-	
	ELEC TRANSMISSION & DISTRIBUTION ELECTRIC DISTRIBUTION ENGINEER GENERATION SUPERVISOR	136,254.00 177,266.34	16,138.52 25,153.94	- -	100.00 62.563.77	2,651.41	
	INFORMATION TECHNOLOGY APPLICATION SUPPORT ANALYST	2,045.76	16,320.27	=	5,625.84	-	
	INFORMATION TECHNOLOGY BUSINESS SPECIALIST, PRIN GENERATION SUPERVISOR	115,942.22 157,182.16	16,495.86 21,644.35	=	2,000.00 14.776.15	525.23 2.847.79	
	ELEC TRANSMISSION & DISTRIBUTION BUSINESS SYSTEM SPECIALIST, EXPERT	157,182.16	21,644.35 15,001.05	= =	2,223.40	2,847.79 3,191.49	
	HUMAN RESOURCES COMPENSATION CONSULTANT, PRINCIPAL	52,361.14	6,626.87	=	8,799.76	=	
	GENERAL COUNSEL ANALYST GENERATION SUPERVISOR	145,961.96 146,497.96	17,246.18 19,771.30	=	25.879.25	2,920.90 3,678.64	
	ELEC TRANSMISSION & DISTRIBUTION SUPERVISOR	139,714.02	9,278.98	- -	42,729.44	2,702.29	
	ELEC TRANSMISSION & DISTRIBUTION DIRECTOR/CHIEF	213,019.66	54,977.81	85,663.08	1,163.80	7,867.98	
	INFORMATION TECHNOLOGY PROGRAMMER ANALYST, SENIOR ELEC TRANSMISSION & DISTRIBUTION SUPERVISOR	128,610.64 138,198,46	13,698.85 10.106.43	=	806.32 56,023.04	4,527.72 2,244.89	
	SAFETY AND SHARED SERVICES REMEDIATION SPECLST, PRN	134,182.50	19,383.28	-	=	25,553.71	
	ELEC TRANSMISSION & DISTRIBUTION SUPERVISOR	132,615.80	9,560.75	-	77,409.99	4,213.22	
	ELEC TRANSMISSION & DISTRIBUTION MANAGER GENERATION SUPERVISOR	153,747.95 155,392.54	28,341.18 24,040.38	-	37,844.83 4,380.01	3,386.67 5,569.40	
	ENERGY POLICY & PROCUREMENT DAY AHEAD ANALYST, SR/EXPERT	124,440.44	14,190.83	- -	25.00	-	
	ELEC TRANSMISSION & DISTRIBUTION SCIENTIST SR/PRIN	46,060.60		-	10,000.00	1,220.13	
	ELEC TRANSMISSION & DISTRIBUTION SUPERVISOR CUSTOMER CARE SENIOR MANAGER	142,420.00 157,978.30	20,326.87 28,010.02	4.352.25	92,554.23 2,995.82	10,113.53 18,775.15	
	INFORMATION TECHNOLOGY TECHNOLOGY ARCHITECT, PRINCIPAL	187,282.19	32,792.06	14,964.53	15,294.40	14,074.31	
	INFORMATION TECHNOLOGY SUPERVISOR INFORMATION TECHNOLOGY SUPERVISOR	132,946.99	13,892.97	-	179.61	3,155.08	
	INFORMATION TECHNOLOGY SUPERVISOR CUSTOMER CARE CUSTOMER RELATIONSHIP MANAGER, EXP/PRIN	126,995.04 134,337.70	20,425.66 19,383.90	- -	1,275.00 7,525.00	687.03 6,643.84	
	GENERATION (NUC) PROJECT MANAGER, SENIOR - ESC	141,226.00	9,877.02	=	22,931.31	3,270.28	
	GENERATION DIRECTOR/CHIEF ELEC TRANSMISSION & DISTRIBUTION SUPERVISOR	206,870.80 150,793.34	48,847.34 27.417.26	37,814.08	11,497.60 117.315.62	1,494.29	
	CUSTOMER CARE DIRECTOR/CHIEF	215,878.14	68,480.40	202,208.49	13,070.01	11,245.24	
	GAS ENGR, CONSTR & OPS DIRECTOR/CHIEF	187,865.00	34,486.77	29,528.70	9,241.68	19,851.04	
	GENERATION (NUC) ADVISING ENGINEER, SENIOR - ESC ELEC TRANSMISSION & DISTRIBUTION SENIOR MANAGER	157,436.00 188.854.14	18,186.15 33,771.76	20,656.16	3,679.66	6,154.58 2,760.81	
	ELEC TRANSMISSION & DISTRIBUTION INDUSTRIAL POWER ENGINEER	133,330.56	-	20,050.10	74,154.15	966.11	
	ELEC TRANSMISSION & DISTRIBUTION INDUSTRIAL POWER ENGINEER	121,596.50	-	-	19,830.96	824.58	
	INFORMATION TECHNOLOGY DATABASE ANALYST ELEC TRANSMISSION & DISTRIBUTION ELECTRIC DISTRIBUTION ENGINEER	125,000.04 123,990.24	18.022.64	- -	3.729.93	751.28	
	ENERGY POLICY & PROCUREMENT GAS TRADER, SR/EXP	131,733.30	15,589.77	=	3,676.60	11.67	
	INFORMATION TECHNOLOGY PROJECT MANAGER, EXPERT GENERATION HH (NUC) PROCEDURE WRITER-SR-ESC	132,962.42 145,908,94	17,687.61	=	64.518.00	1,405.67	
	GENERATION SUPERVISOR	160,517.70	24,733.56	- -	18,846.64	2,128.67	
	ELEC TRANSMISSION & DISTRIBUTION MANAGER	140,781.66	28,417.86	-	1,310.00	6,406.02	
	GAS ENGR, CONSTR & OPS GAS DISTRIBUTION ENGINEER ELEC TRANSMISSION & DISTRIBUTION WORK PLAN/WKSTREAM SPCLST, EXP/PRIN	136,668.00 118,755.00	15,793.20 3.637.61	=	1,208.14 27,266.13	2,343.45 28,613.80	
	SAFETY AND SHARED SERVICES MANAGER	127,564.26	17,770.90	- -	5,313.03	3,072.02	
	GENERATION (NUC) ADVISING ENGINEER, SENIOR - ESC	149,824.00	16,420.94	-	10,349.57	7,113.81	
	EXTERNAL AFFAIRS & PUBLIC POLICY GOVERNMENT RELATIONS REPR, SR/EXP/PRIN ELEC TRANSMISSION & DISTRIBUTION SUPERVISOR	118,731.85 154.697.04	22,482.28	-	10,000.00 73,570.18	24,434.07	
	INFORMATION TECHNOLOGY ENTERPRISE CHANGE ADVISOR, EXP/PRIN/CHIEF	137,914.20	16,282.45	- -	=	4,854.41	
	INFORMATION TECHNOLOGY PROGRAM MANAGER, PRINCIPAL	170,555.20	29,927.30 15,707.15	-	4,118.40	13,810.81 4,962.58	
	INFORMATION TECHNOLOGY PRODUCT SPECIALIST, SR/EXP SAFETY AND SHARED SERVICES CATEGORY LEADER. EXPERT	139,536.84 138,877.70	15,707.15 15,614.06	= -	11,109.01 350.00	4,962.58 7.674.98	
	SAFETY AND SHARED SERVICES ENVIRONMENTAL POLICY SPECIALIST, PRN	128,770.46	15,605.94	=	889.36	17,112.64	
	GENERATION SPECIALIST JRNY/SR/EXP GAS ENGR, CONSTR & OPS DIRECTOR/CHIEF	130,490.04 221,674.16	16,039.44 59,365.95	92,237.77	4,849.45 276.75	902.52 12.971.33	
	GENERATION SUPERVISOR	221,674.16 152,249.96	59,365.95 10,587.90	92,231.77	276.75 93,697.59	12,971.33 8,264.72	
	INFORMATION TECHNOLOGY PRODUCT SPECIALIST, SR/EXP	135,613.50	16,305.72	-	=		
	CUSTOMER CARE BUSINESS ANALYST, EXP/PRIN GAS ENGR. CONSTR & OPS MANAGER	125,681.84 160.796.14	14,850.89 27,974.27	1 450 75	-	1,263.91 4.753.84	
	EXTERNAL AFFAIRS & PUBLIC POLICY SENIOR DIRECTOR	227,622.55	57,587.22	1,450.75 150,872.97	1,800.00	16,535.38	
	CUSTOMER CARE PROGRAM MANAGER, SR/EXP/PRIN	126,127.82	12,721.57		587.28	17,383.42	
	INFORMATION TECHNOLOGY SUPERVISOR GAS ENGR, CONSTR & OPS GAS SYSTEM PLANNING ENGINEER, SENIOR	141,747.96 117.420.97	23,631.28 13.944.79	= -	1,000.00 2,500.00	12,506.65 2.587.09	
	INFORMATION TECHNOLOGY SYSTEMS ENGINEER/SR	145,891.36	17,841.58	-	-	1,469.00	
	INFORMATION TECHNOLOGY PRODUCT SPECIALIST, SR/EXP	138,698.46	19,542.44	=	1,925.25	3,485.95	

LAST NAME INITIALS	OCCUPATION	BASE COMPENSATION PAYMENTS (1)	INCENTIVE PAYMENTS (2)	LONG TERM INCENTIVE PROGRAM PAYMENTS (3)	OTHER PAYMENTS (4)	EXPENSE REIMBURSEMENTS (5)	NOTES
	ELEC TRANSMISSION & DISTRIBUTION INDUSTRIAL POWER ENGINEER HUMAN RESOURCES LEARNING STRATEGIST	133,330.58 131,867,64	22.921.97	=	25,900.03 875.35	1,722.94 2.534.22	
	ELEC TRANSMISSION & DISTRIBUTION ELECTRIC DISTRIBUTION ENGINEER	136,668.00	16,105.71	-	2,855,25	866.56	
	ELEC TRANSMISSION & DISTRIBUTION PROJECT MANAGER ESC, SR	152,970.00	17,709.57	-	1,904.91	6,171.65	
	HUMAN RESOURCES MANAGER REGULATORY AFFAIRS REVENUE REQUIREMENTS ANALYST, EXP/PRIN	168,833.36 135.357.36	32,551.39 23,308.68	28,092.54	5,000.00 6.632.45	901.36	
	INFORMATION TECHNOLOGY DIRECTOR/CHIEF	205,002.96	45,548.18	4,189.50	1,800.00	4,353.10	
	GAS ENGR, CONSTR & OPS MANAGER	149,535.02	25,518.97	-		11,503.96	
	GENERATION (NUC) CONSULTING ENGINEER, SENIOR - ESC GENERATION SUPERVISOR	156,130.00 166,594.30	17,352.94 23,613.36	-	8,861.25 49,076.96	115.00	
	GENERATION (NUC) PROJECT MANAGER, SENIOR - ESC	123,384.61	7,731.05	-	13,969.53	340.04	
	ELEC TRANSMISSION & DISTRIBUTION SUPERVISOR	161,618.84	17,484.44	-	3,500.00	8,323.59	
	CUSTOMER CARE PRODUCT MANAGER, SR/EXP/PRN CUSTOMER CARE MANAGER	142,737.20 82,882.75	27,339.53 24 450 99	-	4,737.84 6.124.24	3,625.35 2.846.21	
	GAS ENGR, CONSTR & OPS SUPERVISOR	133,619.16	18,915.73	-	7,659.39	7,058.92	
	INFORMATION TECHNOLOGY CNSLTNG TELECOMMUNICATIONS ENGR-ESC, SR GENERATION PRJ ENGINEER-ESC, SR	153,678.00 145,198.00	17,429.88 16,520.25	=	3,698.65 6,885.59	5,043.31 2.800.07	
	SAFETY AND SHARED SERVICES DIRECTOR/CHIEF	94,086.09	58,903.25	89,466.27	17,625.61	2,725.00	
	ENTERPRISE PROGRAMS PROCESS IMPROVEMENT CONSULTANT, PRN	146,259.35	28,329.26	12,077.59		2,421.85	
	INFORMATION TECHNOLOGY PROJECT MANAGER, PRINCIPAL ELEC TRANSMISSION & DISTRIBUTION PROJECT MANAGER BSENGR-ESC, SR	178,009.06 160.608.00	35,132.50 24.083.78	4,352.25	22,398.75 10.740.55	1,525.00 1,635.52	
	ELEC TRANSMISSION & DISTRIBUTION BUSINESS SYSTEM SPECIALIST, EXPERT	150,434.04	21,206.85	<u> </u>	5,104.78	2,800.66	
	INFORMATION TECHNOLOGY PROJECT MANAGER, SR/EXP	23,041.55	-	-	4,666.19	315.00	
	GAS ENGR, CONSTR & OPS MANAGER ELEC TRANSMISSION & DISTRIBUTION SUPERVISOR	139,477.34 135,811.46	21,504.32 19,241.08	-	26,592.12	2,541.38 5,340.88	
	FINANCE AND RISK TAX ANALYST, EXP/PRIN	161,058.50	28,932.50	=	3,778.49	5,539.02	
	SAFETY AND SHARED SERVICES CATEGORY LEADER, SR/PRINCIPAL CUSTOMER CARE ANALYST, JRNY/SR/EX/PRIN	96,938.68 148,020.86	23,040.25 24,479.50	=	2,986.68 836.51	1,523.76	
	ELEC TRANSMISSION & DISTRIBUTION BUSINESS SYSTEM SPECIALIST, PRINCIPAL	161,874.96	28,433.51	-	9,902.18	15,264.35	
	INFORMATION TECHNOLOGY PRODUCT SPECIALIST, SR/EXP	69,336.68	16,158.44	-	25,468.50	2,088.43	
	GENERATION LICENSE PRJ MGR/SR-ESC CUSTOMER CARE MANAGER	131,094.00 135,705.04	14,629.96 26.467.01	-	7,322.87 7.364.28	7,275.93 2,205.53	
	INFORMATION TECHNOLOGY PROJECT MANAGER, EXPERT	103,006.33		-	6,500.00	1,062.63	
	HUMAN RESOURCES TECHNICAL TRAINING INSTRUCTOR HUMAN RESOURCES LABOR RELATIONS, PRINCIPAL	98,909.60 123.811.60	14,370.43	-	40,905.46 9.956.82	1,161.19 9.727.55	
	CUSTOMER CARE MANAGER	170,301.00	31,943.38	12,100.27	9,956.82 4,814.40	10,641.63	
	ELEC TRANSMISSION & DISTRIBUTION ELECTRIC DISTRIBUTION ENGINEER	136,522.00		-	1,149.75	901.61	
	REGULATORY AFFAIRS PRINCIPAL ELEC TRANSMISSION & DISTRIBUTION ELECTRIC PROGRAM MANAGER, PRINCIPAL	152,693.16 180.000.00	27,062.27 16,429.50	-	25.00 200.00	809.54 2.249.75	
	CUSTOMER CARE MANAGER	140,715.30	26,370.51	=	5,105.00	6,334.06	
	GENERATION SUPERVISOR HUMAN RESOURCES SENIOR MANAGER	163,237.86 163,799.70	26,043.09 32.603.91	12,939.50	87,635.95	12.517.02	
	GENERATION (NUC) ADVISING ENGINEER, SENIOR - ESC	156,130.00	17,426.95	12,939.30	27,174.96	6,694.01	
	GENERATION SUPERVISOR	169,049.36	23,931.40	-	49,317.41		
	GENERATION (NUC) CONSULTING ENGINEER, SENIOR - ESC ELEC TRANSMISSION & DISTRIBUTION SENIOR DIRECTOR	149,824.00 219,161.15	16,420.94 58,664.63	118,705.44	22,218.28 2,051.00	4,506.60 31,922.81	
	INFORMATION TECHNOLOGY NETWORK SPECIALIST, SENIOR	=	16,089.07	-	-	-	
	GAS ENGR, CONSTR & OPS MANAGER GENERATION SUPERVISOR	163,528.32 168,131.30	26,647.32 22,694.51	-	34,088.30	1,965.25 10.911.83	
	FINANCE AND RISK DIRECTOR/CHIEF	185,598.30	30,322.22	45,829.42	1,045.00	5,902.59	
	ELEC TRANSMISSION & DISTRIBUTION SUPERVISOR GAS ENGR, CONSTR & OPS SUPERVISOR	161,258.34 131.458.34	22,864.22 26,769.82	-	2,479.00 5,560.77	15,304.81 567.00	
	ELEC TRANSMISSION & DISTRIBUTION SUPERVISOR	144,389.54	21,399.06	-	57,851.07	5,858.28	
	GENERATION (NUC) PROJECT MANAGER - ESC	124,928.00	13,870.64		1,460.80	1,771.20	
	ELEC TRANSMISSION & DISTRIBUTION SENIOR MANAGER GENERATION (NUC) ADVISING ENGINEER, SENIOR - ESC	177,269.61 156.130.00	37,970.18 17,354.63	19,045.11	16,535.76 15,109.22	14,446.03 2,040.79	
	ELEC TRANSMISSION & DISTRIBUTION TRAINING & SIMULATION SPECIALIST/INSTR	87,482.00	· -	=	36,011.21	537.36	
	INFORMATION TECHNOLOGY PROGRAMMER ANALYST, SENIOR GAS ENGR, CONSTR & OPS MANAGER	128,596.70 171,903.16	14,598.16 33,424.49	=	2,403.80 500.00	9,951.08	
	GENERATION SENIOR MANAGER	154,718.34	16,778.56	-	-	10,109.16	
	ELEC TRANSMISSION & DISTRIBUTION SUPERVISOR	139,143.34	21,579.84	-	7,861.65	5,115.07	
	GENERATION SUPERVISOR ELEC TRANSMISSION & DISTRIBUTION PROGRAM MANAGER, EXPERT	158,840.76 129.531.96	14,655.86	-	85,996.14 3.737.88	24 509 56	
	ELEC TRANSMISSION & DISTRIBUTION SUPERVISOR	140,620.00	21,851.70	-	18,316.36	775.24	
	CUSTOMER CARE MANAGER INFORMATION TECHNOLOGY SUPERVISOR	119,651.59 146,266.04	32,945.16 23,824.22	1,450.75	4,264.06	4,718.15 815.27	
	CUSTOMER CARE MANAGER	142,222.96	18,974.66	-	5,462.13	7,541.63	
	INFORMATION TECHNOLOGY SENIOR MANAGER	101,144.33	27,269.35	-	3,738.55	20,485.46 1,580.52	
	INFORMATION TECHNOLOGY SYSTEMS ENGINEER, EXP/PRN ELEC TRANSMISSION & DISTRIBUTION MANAGER	154,934.00 142,988.30	20,193.28 24,996.66	2,147.11	3,000.00 1.090.00	1,580.52 37,532.96	
	ELEC TRANSMISSION & DISTRIBUTION SUPERVISOR	140,209.20	14,549.97	-	75,117.63	2,461.79	
	GAS ENGR, CONSTR & OPS SUPERVISOR SAFETY AND SHARED SERVICES PRINCIPAL	134,900.95 171,820.50	22,283.81 33,175.43	-	22,973.60 453.29	2,092.65 6,367.79	
	ELEC TRANSMISSION & DISTRIBUTION SUPERVISOR	130,749.00	17,861.24	-	40,878.88	20,257.81	
	CUSTOMER CARE MANAGER ELEC TRANSMISSION & DISTRIBUTION MANAGER	149,829.36 134,963.87	28,754.13 18,489.23	4,444.30	20.00 39.48	4,116.78 10.575.70	
	ELEC TRANSMISSION & DISTRIBUTION MANAGER ELEC TRANSMISSION & DISTRIBUTION SUBSTN STRATGY ENGR, SR CNSLTNG	170,208.00	19,708.95		2,550.34	5,036.21	
	INFORMATION TECHNOLOGY SUPERVISOR	23,142.66	18,162.08	-	46,347.85	586.30	
	ELEC TRANSMISSION & DISTRIBUTION INDUSTRIAL POWER ENGINEER EXTERNAL AFFAIRS & PUBLIC POLICY DIRECTOR/CHIEF	134,133.10 191.580.00	49,639,00	49.156.75	61,873.43	1,939.52 24.173.89	
	ELEC TRANSMISSION & DISTRIBUTION SUPERVISOR	119,973.46	16,422.01	-	7,899.25	1,386.54	
	HUMAN RESOURCES GENERALIST, PRINCIPAL GENERATION SUPERVISOR	168,460.54 142,324.84	32,436.11 25,107.13	17,058.30	5,400.00 8,385.36	4,722.89 1,147.74	
	GAS ENGR, CONSTR & OPS MANAGER	157,754.34	26,928.17	<u> </u>	3,500.00	29,015.40	
	SAFETY AND SHARED SERVICES CATEGORY LEADER, SR/PRINCIPAL GENERAL COUNSEL ATTORNEY	168,471.84 224,044.46	27,059.20 74.217.24	89,178.39	-	862.29 1.687.09	
	INFORMATION TECHNOLOGY SUPERVISOR	129,090.96	16,971.38	07,170.39	4,050.00	-	
	HUMAN RESOURCES TECHNICAL TRAINING INSTRUCTOR ELEC TRANSMISSION & DISTRIBUTION SUPERVISOR	138,264.10 131,860.54	19,184.07 18,797.86	-	17,310.99 21,565.90	14,550.85 5,407.14	
	FINANCE AND RISK DIRECTOR/CHIEF	242,247.50	63,123.36	173,299.60	1,826.15	13,795.06	
	CUSTOMER CARE BUSINESS ANALYST, EXP/PRIN	125,222.14	14,784.06	-	3,043.64	524.36	

LAST NAME	INITIALS	OCCUPATION	BASE COMPENSATION PAYMENTS (1)	INCENTIVE PAYMENTS (2)	LONG TERM INCENTIVE PROGRAM PAYMENTS (3)	OTHER PAYMENTS (4)	EXPENSE REIMBURSEMENTS (5)	NOTES
		GENERATION NUC OPERATIONS INSTRUCTOR - LCNSE, SR	18,164.10	14,678.86	=	26,947.57	=	,
		GAS ENGR, CONSTR & OPS GAS ENGINEER, EXP/PRN	53,320.00	28,607.02		5,540.84	59.09	
		CUSTOMER CARE SERVICE SOLUTIONS SPECIALIST, EXP/PRIN HUMAN RESOURCES PRINCIPAL	129,733.14 145,128.28	16,565.84 14,333.46		50.00 5,928.53	2,520.58 2,264.71	
		ELEC TRANSMISSION & DISTRIBUTION DIRECTOR/CHIEF	245,462.66	87,013.66	156,658.50	24,658.55	10,495.69	
		SAFETY AND SHARED SERVICES MANAGER GAS ENGR, CONSTR & OPS SUPERVISOR	176,565.00 133,586,70	31,778.11 18.635.10	48,808.13	7,620.39	3,113.11	
		GAS ENGR, CONSTR & OPS SUPERVISOR ELEC BUSINESS AND PERFORMANCE MGMT BUSINESS PROJECT MANAGER, PRINCIPAL	133,586.70	18,635.10 27,596.75	2,147.11	300.00 10.523.88	5,461.00 1,964.00	
		ELEC TRANSMISSION & DISTRIBUTION ELECTRIC STDS ENGR, SR CNSLTNG	170,208.00	19,708.95	2,147.11	2,369.53	198.17	
		ENERGY POLICY & PROCUREMENT MANAGER	169,320.00	34,222.53	1,450.75	10,255.00	1,348.11	
		EXTERNAL AFFAIRS & PUBLIC POLICY MANAGER GENERATION SUPERVISOR	136,673.34 126,919.80	22,993.84 17.669.88	19,078.64	889.36	2,122.09 3,694.49	
		GENERATION SUFERVISOR GENERATION BUSINESS PLANNER, EXPERT	10,538.67	14,989.04	-	7,782.40	3,094.49	
		ELEC TRANSMISSION & DISTRIBUTION ELECTRIC PROGRAM MANAGER, EXPERT	123,670.86	15,875.44	€	3,675.01	12,158.95	
		GAS ENGR, CONSTR & OPS GAS PROCESS SAFETY ENGINEER, EXP/PRIN ELEC TRANSMISSION & DISTRIBUTION OPERATIONS SYSTEMS ENGINEER, EXP/PRIN	172,035.72 157,697.96	29,773.42 17.879.43	€	609.20	64,958.26	
		GENERATION SUPERVISOR	144.682.16	20,530.62	= =	20.171.46	5,998.28	
		GAS ENGR, CONSTR & OPS SUPERVISOR	144,658.50	19,087.66	=	5,696.47	4,229.59	
		GAS ENGR, CONSTR & OPS MANAGER INFORMATION TECHNOLOGY PROGRAMMER ANALYST, EXP/PRN	142,475.34 150.066.46	24,256.76 24,843.79	-	7,994.37	50,035.29	
		INFORMATION TECHNOLOGY PROGRAMMER ANALYST, EXP/PRN INFORMATION TECHNOLOGY SUPERVISOR	150,066.46	24,843.79 19,622.67	-	7,994.37 2,482.64	167.92 109.23	
		CUSTOMER CARE PRINCIPAL	159,350.34	28,254.91	-	50.00	1,400.00	
		FINANCE AND RISK SENIOR MANAGER	167,171.54	29,605.02	32,558.89	÷	416.20	
		ELEC TRANSMISSION & DISTRIBUTION PROJ MGR/CONTROLS ANALYST -ESC, SR ELECTRIC SENIOR/EXP ENGINEER	160,230.51 18.871.32	19,779.17	-	5,758.20 38.10	2,009.47	
		ELEC TRANSMISSION & DISTRIBUTION SUPERVISOR	166.515.64	25,740.92	- -	400.00	7,122.42	
		GAS ENGR, CONSTR & OPS GAS PROJECT PLANT ENGINEER, SR/PRN - ESC	143,118.00	17,960.24	-	9,811.65	5,435.80	
		GAS ENGR, CONSTR & OPS ANALYST, EXPERT INFORMATION TECHNOLOGY SOLUTIONS ARCHITECT, PRINCIPAL	160,710.96 44,375.00	28,164.28	-	4,277.78	4,426.35	
		INFORMATION TECHNOLOGY SOLUTIONS ARCHITECT, PRINCIPAL GAS ENGR, CONSTR & OPS BUSINESS ANALYST, PRINCIPAL	44,375.00 141,713.45	15,331.90	-	-	105.84	
		GENERATION SENIOR GENERATION PLANNER - ESC	136,246.80	· -	=	55,709.09	150.62	
		ELEC TRANSMISSION & DISTRIBUTION MANAGER	86,877.67	27,662.50	1,450.75	8,817.39	4,784.67	
		SAFETY AND SHARED SERVICES DIRECTOR/CHIEF GAS ENGR, CONSTR & OPS DIRECTOR/CHIEF	148,405.84 207.878.70	28,815.53 53,733.32	101,551.78	2,918.09 8,000.00	23,358.19 38.675.58	
		INFORMATION TECHNOLOGY PROGRAMMER ANALYST, EXP/PRN	141,484.04	17,274.96	-	10,476.16	-	
		GAS ENGR, CONSTR & OPS DIRECTOR/CHIEF	48,253.49	50,524.22	98,557.11	30,844.81	2,681.07	
		ELEC TRANSMISSION & DISTRIBUTION FIELD TRAINING COORDINATOR, SR/EXP GENERATION CLEARANCE COORDINATOR, SR/EXP	100,653.97 140,003.78	18,088.60 16,129.21	-	19,304.82 51,282.76	190.99	
		ELEC TRANSMISSION & DISTRIBUTION MANAGER	157,193.46	26,402.41	-	6,987.25	12,341.83	
		ELEC TRANSMISSION & DISTRIBUTION PROJECT MGR ESC, SR CNSLTNG	170,208.00	24,937.85	-	20,955.03	7,103.66	
		ELEC TRANSMISSION & DISTRIBUTION PLANNER GAS ENGR, CONSTR & OPS GAS SYSTEM COORDINATOR, SR/EXP	150,803.34 120,680,66	25,442.70 16,109.77	-	150.00 14 322 50	2,093.27 305.17	
		ELEC TRANSMISSION & DISTRIBUTION MANAGER	118.779.29	18,119,12	= =	9,664.40	5.906.78	
		HUMAN RESOURCES TECHNICAL TRAINING INSTRUCTOR	131,457.76	16,051.19	€	5,621.53	102.60	
		GENERATION SUPERVISOR GENERATION (NUC) PERF IMPROVEMENT COORD-ESC	140,000.04 137,424.00	15,912.00	€	25,383.43 3,755.70	1,083.15	
		CUSTOMER CARE DIRECTOR/CHIEF	137,424.00	15,912.00	=	3,755.70 135.820.51	4,311.34	
		GENERATION SUPERVISOR	159,765.80	22,296.82	=	112,745.79	4,146.64	
		ELEC TRANSMISSION & DISTRIBUTION MANAGER	136,159.58	21,277.66		27,561.14	12,323.90	
		EXTERNAL AFFAIRS & PUBLIC POLICY DIRECTOR/CHIEF SAFETY AND SHARED SERVICES INTEGRATED DISABILITY MGMT CNSLTNT, PRN	231,412.50 144,587.15	92,771.91 25,287.89	32,761.75 3.411.45	24,419.50 1,922.98	15,319.89 5.848.39	
		GENERATION SUPERVISOR	124,225.54	17,979.49	5,411.45	49,072.06	-	
		ENERGY POLICY & PROCUREMENT SPECIALIST, EXPERT	149,389.36	17,565.91	-	75.00	1,187.92	
		CUSTOMER CARE SUPERVISOR ELEC TRANSMISSION & DISTRIBUTION SUPERVISOR	141,959.16 22,190.00	25,768.38 17.499.39	-	5,653.80 7,305.46	5,517.41	
		GENERATION (NUC) CONSULTING ENGINEER, SENIOR - ESC	156.121.27	17,354.63	= =	9,304.29	3,715,67	
		GENERATION DCPP (NUC) ENGINEER - ESC	131,508.40	-	-	24,374.08	591.02	
		REGULATORY AFFAIRS SUPV/MANAGER	79,206.98 142.085.05	28,169.74 23,756.16	=	14,766.56 56,559.45	304.75 30.284.13	
		ELEC TRANSMISSION & DISTRIBUTION SUPERVISOR SAFETY AND SHARED SERVICES BUSINESS ANALYST, PRINCIPAL	142,085.05 44,211.38	23,756.16 23,261.87	-	56,559.45 7.487.42	30,284.13 353.78	
		ELEC TRANSMISSION & DISTRIBUTION MANAGER	161,664.34	28,090.28	12,378.87	-	5,492.68	
		GAS ENGR, CONSTR & OPS GAS PROGRAM MANAGER, PRINCIPAL	153,750.00	23,602.01	-	50.00	276.15	
		ELEC TRANSMISSION & DISTRIBUTION SENIOR DIRECTOR GENERATION (NUC) ENGINEER - ESC	220,000.00 133,388.00	16,923.70	-	126,054.03 44,158.08	9,128.94 8,238.04	
		GAS ENGR, CONSTR & OPS BUSINESS PROCESS ANALYST, EXPERT	138,613.00	15,906.94		10,714.00	33,341.14	
		ELEC ENERGY POLICY AND PROCUREMENT MGR/PRIN	55,787.22	31,678.05	11,931.36	5,810.51	135.00	
		INFORMATION TECHNOLOGY SOLUTIONS ENGINEER, SR/EXP/PRIN GAS ENGR, CONSTR & OPS GAS IM ENGINEER, SENIOR	160,315.35 132,011.18	19,589.35 14,578.47		2,369.52	30,373.60 889.95	
		ELEC TRANSMISSION & DISTRIBUTION PROTECTION ENGINEER, SR	137,030.00	14,869.58	-	27,920.13	1,381.11	
		GAS ENGR, CONSTR & OPS SCADA SPECIALIST, SR/EXP	121,881.49	-	-	1,733.20	129.00	
		CUSTOMER CARE DIRECTOR/CHIEF SAFETY AND SHARED SERVICES SENIOR MANAGER	207,797.36 107.965.99	49,066.11 30,114.66	97,749.26 14,116.74	1,800.00 3,394.81	431.31 3.656.19	
		SAFETY AND SHARED SERVICES SENIOR MANAGER SAFETY AND SHARED SERVICES MANAGER	107,965.99	30,114.66 32,448.44	14,116.74	3,394.81 6,638.92	7,319.00	
		FINANCE AND RISK FINANCIAL ANALYST, EXP/PRIN	141,950.66	24,328.71	-	750.00	-	
		GENERATION (NUC) ADVISING ENGINEER, SENIOR - ESC	156,272.00	17,377.54	-	37,977.34 700.00		
		GAS ENGR, CONSTR & OPS SUPERVISOR GENERATION SUPERVISOR	136,983.80 36,606.76	18,221.75 20,457.87	-	700.00 3.570.32	20,653.41 971.41	
		SAFETY AND SHARED SERVICES SAFETY SPECIALIST, SENIOR	125,974.84	7,589.69	-	3,638.97	6,392.63	
		INFORMATION TECHNOLOGY SOLUTIONS ARCHITECT, SR/EXP	152,809.66	18,072.53	-	100.00	6,501.23	
		GAS ENGR, CONSTR & OPS BUSINESS SYSTEM SPECIALIST, SR/EXP INFORMATION TECHNOLOGY PROGRAMMER ANALYST, EXP/PRN	132,866.06 146.497.04	16,399.08 19,971.33	-	2,448.52 8.365.75	2,042.45	
		SAFETY AND SHARED SERVICES SUPPLIER QUALITY/RESP SR/EXP/PRIN	140,497.04	22,923.61		0,303.73	20,288.24	
		GENERATION (NUC) QUALITY AUDITOR - ESC/SR	141,228.00	16,383.72	-	20,659.52	5,246.87	
		ELEC TRANSMISSION & DISTRIBUTION MANAGER GENERATION SUPERVISOR	135,733.98 130.813.89	17,135.65	-	11,080.27 88,179.24	4,661.40 2.327.27	
		GENERATION SUPERVISOR GENERATION SUPERVISOR	130,813.89	16,495.02	-	88,179.24 32,928.46	2,327.27 9,563.50	
		ELEC TRANSMISSION & DISTRIBUTION DIRECTOR/CHIEF	198,391.16	46,881.87	41,037.22	100.00	23,914.16	
		ELEC TRANSMISSION & DISTRIBUTION WORK METHODS & PROCED SPCLIST/SR/EXP	134,350.66	18,246.80 18,753.16	-	9,459.18 8,390.32	33,035.65	
		ELEC TRANSMISSION & DISTRIBUTION FIELD TRAINING COORDINATOR, SR/EXP GENERATION SUPERVISOR	108,712.48 35,972.25	18,753.16 23,282.44	-	8,390.32 4.331.31	1.471.38	
		INFORMATION TECHNOLOGY BUSINESS OPS ANALYST, SR-ESC	127,675.00	16,387.29	-	989.92	5,290.09	

INITIALS	S OCCUPATION	BASE COMPENSATION PAYMENTS (1)	INCENTIVE PAYMENTS (2)	LONG TERM INCENTIVE PROGRAM PAYMENTS (3)	OTHER PAYMENTS (4)	EXPENSE REIMBURSEMENTS (5)	NOTES
	CUSTOMER CARE BUSINESS OPERATIONS SPECIALIST, EXPERT	130,800.00	11,938.77	-	3,882.37	1,656.99	
	GAS ENGR, CONSTR & OPS SUPERVISOR ELEC TRANSMISSION & DISTRIBUTION LEAD SYSTEM OPERATOR	151,647.54 127,795.20	24,417.50		56,215.39	11,006.13	
	GENERATION MANAGER	167,011.54	35,718.92	-	46,176.30	4,286.89	
	INFORMATION TECHNOLOGY PROGRAMMER ANALYST, SENIOR	116,100.82	14,871.96		2,774.50	-	
	INFORMATION TECHNOLOGY PLANNING ANALYST, PRINCIPAL GENERATION (NUC) PROJECT MANAGER, SR ADVISING-ESC	140,797.14 154,326.00	18,375.40 16.832.07	1,450.75	32,466.23	982.41	
	GAS ENGR, CONSTR & OPS GAS IM ENGINEER, SENIOR	124,550.00	9,459.41	-	1,500.00	3,582.94	
	EXTERNAL AFFAIRS & PUBLIC POLICY CHANNEL/USER MKTG MANAGER, EX/PRIN	63,636.36	6,448.78	-	-		
	INFORMATION TECHNOLOGY PROGRAMMER ANALYST, EXP/PRN ELEC TRANSMISSION & DISTRIBUTION INDUSTRIAL POWER ENGINEER	144,742.54 126,923,66	16,210.53		1,088.48 34.610.70	3,426.62 1.008.42	
	FINANCE AND RISK BUSINESS FINANCE ANALYST, PRINCIPAL	139,928.50	26,888.39	11,235.00	2,700.00	7,363.30	
	ELEC TRANSMISSION & DISTRIBUTION MAINTNCE & CONSTR ENGR, JRNY/SR	152,970.00	20,058.80 15,774.48	-	1,435.80	4,196.62	
	INFORMATION TECHNOLOGY SUPERVISOR GENERATION PRI ENGINEER-FSC SR	94,761.00 145.198.00	15,774.48 21.080.10		3,050.73 42,387,28	18,378.85 14,379.44	
	GAS ENGR, CONSTR & OPS GAS DISTRIBUTION ENGINEER	136,668.00	15,824.69	-	5,357.45	1,198.47	
	GENERATION SUPERVISOR	149,769.81	21,092.33	-	76,540.36		
	ELEC TRANSMISSION & DISTRIBUTION SUPERVISOR CUSTOMER CARE MANAGER	126,690.00 182,000.04	17,962.92		33,955.46 37,697.29	7,875.00 20,235.99	
	ELEC TRANSMISSION & DISTRIBUTION SUPERVISOR	147,792.96	24,624.24	-	29,056.91	3,241.11	
	GENERATION SUPERVISOR	136,647.70	19,484.73	-	40,925.84	1 409 98	
	INFORMATION TECHNOLOGY TECHNOLOGY ARCHITECT, SR/EXP GENERATION (NUC) ENGINEER - ESC	127,005.54 144.958.00	17,093.86 18,540.42		100.00 23.781.06	1,409.98	
	INFORMATION TECHNOLOGY SUPERVISOR	140,664.84	20,355.84	-	3,539.80	15,234.86	
	ELEC TRANSMISSION & DISTRIBUTION MANAGER	186,000.00	37,618.50	-	12,023.88	2,462.39	
	GAS ENGR, CONSTR & OPS SENIOR MANAGER HUMAN RESOURCES LABOR RELATIONS SPECIALIST, SR/EXP	164,583.34 118,749.72	31,059.36 14,905.77	-	4,280.00 10.00	14,288.03 5,355.57	
	INFORMATION TECHNOLOGY PLANNING ANALYST, EXPERT	125,536.70	13,278.23	-	5,335.80	1,836.59	
	CUSTOMER CARE STRATEGIC ANALYST, EXP/PRIN	124,537.50	4,987.53	-	35,784.53	1,654.99	
	GENERATION SUPERVISOR INFORMATION TECHNOLOGY PROJECT MANAGER, SENIOR	158,934.47 129,337.38	13,638.22		87,443.66	978.68	
	REGULATORY AFFAIRS SUPV/MANAGER	146,051.22	21,891.45	2,920.54	18,525.00	3,141.37	
	SAFETY AND SHARED SERVICES SUPERVISOR	146,231.16	22,696.77	-	4,999.66	10,910.23	
	INFORMATION TECHNOLOGY SYSTEMS ENGINEER/SR GENERATION MANAGER	127,392.30 206 984 14	13,978.09 39.830.19	13,328.98	6,621.81 8 364 40	571.60 4.582.51	
	GENERATION MANAGER	160,878.00	17,664.25		2,536.20	3,970.04	
	CUSTOMER CARE PROGRAM MANAGER, SR/EXP/PRIN	127,723.76	21,202.11	-	10.00	2,308.55	
	INFORMATION TECHNOLOGY SENIOR MANAGER ELEC TRANSMISSION & DISTRIBUTION SUPERVISOR	153,277.73 129,151.11	27,843.71	-	36,902.53	9,693.25 1.183.50	
	ENERGY POLICY & PROCUREMENT MANAGER	151,919.84	29,406.38	4,421.41	550.00	1,103.30	
	INFORMATION TECHNOLOGY PROGRAMMER ANALYST, EXP/PRN	133,124.86	14,819.36	-		-	
	GENERATION OUTAGE SPECIALIST, SR/EXP ENTERPRISE PROGRAMS BUSINESS PROJECT MANAGER. EXPERT	163,912.00 26,289.69	21,192.62	- -	30,880.49	14,420.80 215.46	
	ELEC TRANSMISSION & DISTRIBUTION PROJECT MANAGER ESC, SR	152,970.00	19,981.80	-	6,053.51	4,858.40	
	GAS ENGR, CONSTR & OPS SENIOR MANAGER	182,700.00	22,179.83	7,253.75	2,773.00	3,905.91	
	GAS ENGR, CONSTR & OPS SUPERVISOR ENERGY POLICY & PROCUREMENT ENERGY COMPLIANCE & REPORTING ANALYST, P	143,972.29 93,497.84	22,809.63 16,746.43	2,147.11	2,794.69 12.110.08	706.07	
	ELEC TRANSMISSION & DISTRIBUTION ELEC DISTRIBUTN OPS ENGR, LEAD	154,464.00	17,077.70	- -	49,204.76		
	GENERATION SUPERVISOR	143,885.04	24,432.31	-	20,954.36	585.82	
	FINANCE AND RISK MARKET & TRANSACTION RISK ANALYST ELEC TRANSMISSION & DISTRIBUTION MANAGER	126,623.68 163,255.16	7,188.16 30,927.41		4,778.72	19,334.98	
	INFORMATION TECHNOLOGY SENIOR MANAGER	164,235.96	30,587.15	- -	-	6,981.06	
	ELEC TRANSMISSION & DISTRIBUTION SUPERVISOR	66,340.68	18,912.15	46.105.15	59,528.31	1,480.49	
	INFORMATION TECHNOLOGY DIRECTOR/CHIEF GAS ENGR, CONSTR & OPS BUSINESS PROCESS ANALYST, PRINCIPAL	198,742.84 152,192.92	53,638.23 18.573.90	46,125.17	2,084.43	15,416.88	
	INFORMATION TECHNOLOGY MANAGER	151,368.64	26,848.85	10,480.61	-	15,229.03	
	GENERATION SUPERVISOR	164,869.14	26,448.58	=	56,468.52	3,963.21	
	CUSTOMER CARE DIRECTOR/CHIEF ELEC TRANSMISSION & DISTRIBUTION SUPERVISOR	184,489.64 135,606.20	47,532.34 21.941.59	53,116.99	151.93 45,951.30	16,930.75 4,142.02	
	INFORMATION TECHNOLOGY PROGRAMMER ANALYST, EXP/PRN	126,145.04	17,071.01	- -	6,043.00	_	
	INFORMATION TECHNOLOGY ENTERPRISE CHANGE ADVISOR, EXP/PRIN/CHIEF	140,864.50	24,845.15	-	1,500.00	5,212.73	
	ELEC TRANSMISSION & DISTRIBUTION BUSINESS SYSTEM SPECIALIST, PRINCIPAL INFORMATION TECHNOLOGY SYSTEMS ENGINEER, EXP/PRN	139,590.36 62,500.00	23,532.55	=	1,509.15	1,466.35 319.20	
	GAS ENGR, CONSTR & OPS PROGRAM MANAGER, SR/EXP	130,366.04	20,137.11	- -	3,824.00	941.71	
	GAS ENGR, CONSTR & OPS PROJECT MANAGER BSENGR-ESC	143,496.00	16,498.06	-	9,330.72	-	
	GAS ENGR, CONSTR & OPS SUPERVISOR ELEC TRANSMISSION & DISTRIBUTION PROJECT MANAGER ESC	135,625.00 130,978.00	19,645.42	-	262.48 1,444.18	5,023.59 7.356.27	
	ELEC TRANSMISSION & DISTRIBUTION MANAGER	130,978.00	24,478.36	= =	1,444.18 24,708.74	7,356.27 13,058.34	
	ELEC TRANSMISSION & DISTRIBUTION MANAGER	158,536.20	28,419.32	=	8,676.97	13,958.71	
	FINANCE AND RISK MANAGER GENERATION SUPERVISOR	132,912.50 117,505.47	25,707.22	=	15,735.00 52,906.58	6,564.86 522.82	
	SAFETY AND SHARED SERVICES CATEGORY LEADER, EXPERT	130,000.08	-	= =	1,070.00	1,003.86	
	ELEC TRANSMISSION & DISTRIBUTION SPECIALIST, SENIOR	118,877.56	15,479.32	-	5,513.19	720.63	
	ELEC TRANSMISSION & DISTRIBUTION MANAGER GAS ENGR, CONSTR & OPS QUALITY OPERATIONS SPECIALIST, SR/EXP	173,404.16 141.430.36	38,976.81 15.895.06	2,901.50	11,363.60 1,036.96	38,273.97 22,023,94	
	CUSTOMER CARE MANAGER	170,900.04	32,055.74	17,054.03	4,313.50	3,290.78	
	EXTERNAL AFFAIRS & PUBLIC POLICY SENIOR MANAGER	150,903.78	17,086.55	24,639.44	1,500.00	11,548.59	
	CUSTOMER CARE SUPERVISOR GAS ENGR, CONSTR & OPS GAS ENGINEER, EXP/PRN	7,900.06 152.414.96	20,889.71 19,135.84	=	12,084.98 2,250.71	218.93 42.72	
	ELEC TRANSMISSION & DISTRIBUTION MANAGER	146,521.70	28,312.67	2,147.11	890.00	18,209.47	
	SAFETY AND SHARED SERVICES PRINCIPAL	55,200.00	14,216.16	· -	4,383.15	6,848.70	
	CUSTOMER CARE SUPERVISOR INFORMATION TECHNOLOGY SUPERVISOR	128,437.50 135,699,96	20,615.37 17,676.46	=	75.00 25.00	4,421.08 3.137.99	
	INFORMATION TECHNOLOGY SUPERVISOR INFORMATION TECHNOLOGY ENTERPRISE CHANGE ADVISOR, EXP/PRIN/CHIEF	135,699.96 173,541.64	17,676.46 13,492.83	= =	25.00 789.64	3,137.99 4,096.81	
	ELEC TRANSMISSION & DISTRIBUTION MANAGER	164,121.00	35,401.83	15,125.11	12,958.46	34,185.27	
	SAFETY AND SHARED SERVICES MANAGER	161,709.16	28,917.65	-	2,400.00	16,209.11	
	INFORMATION TECHNOLOGY PROJECT MANAGER, SR/EXP GAS ENGR, CONSTR & OPS SUPERVISOR	32,868.75 37,923.72	16,560.52 19,624.49	- -	16,401.69 8.895.09	384.34 745.87	
	INFORMATION TECHNOLOGY SOLUTIONS ENGINEER, SR/EXP/PRIN	146,321.20	26,725.81	=	6,864.22	7,808.18	
	SAFETY AND SHARED SERVICES MANAGER GAS ENGR, CONSTR & OPS BUSINESS SYSTEM SPECIALIST, SR/EXP	126,587.50 130,156.70	19,759.21 16,239.72	=	2,701.84 8.288.55	980.10 17,796.06	
	ORD LINGK, CONSTRUCTOR DUSINESS STISTEM SPECIALIST, SN/EAF	130,136.70	10,239.72	-	0,200.33	17,790.00	

LAST NAME INITIA		BASE COMPENSATION PAYMENTS (1)	INCENTIVE PAYMENTS (2)	LONG TERM INCENTIVE PROGRAM PAYMENTS (3)	OTHER PAYMENTS (4)	EXPENSE REIMBURSEMENTS (5)	NOTES
	GENERATION SUPERVISOR GENERATION SUPERVISOR	164,945.86 161,993.80	23,436.30 22,626.46	-	55,652.70	1,758.33 4,565.56	
	ELEC STRATEGY & ASSET MANAGEMENT SUPERVISOR	42,988.24	19,182.90	-	16,721.67	6,425.07	
	ELEC TRANSMISSION & DISTRIBUTION WORK METHODS & PROCED SPCLIST/SR/EXP	128,360.16 216.033.00	17,826.14 54,233.88	100 270 02	7,540.28 3,755.52	10,444.20 22.895.84	
	CUSTOMER CARE DIRECTOR/CHIEF ELEC TRANSMISSION & DISTRIBUTION PRINCIPAL	130,479.20	25,212.74	160,376.02	1,500.00	5,509.72	
	GENERAL COUNSEL ATTORNEY	209,270.86	69,323.35	111,816.11	25.00	4,067.78	
	ELEC TRANSMISSION & DISTRIBUTION SUPERVISOR INFORMATION TECHNOLOGY CYBER THREAT SPECIALIST, SR/EXP/PRIN	141,433.14 133.403.46	16,540.96 15,864.71		21,541.35 4.692.57	6,063.39 2,831.93	
	SAFETY AND SHARED SERVICES CATEGORY LEADER, EXPERT	121,968.33		-	7,723.90	185.04	
	GAS ENGR, CONSTR & OPS GAS SYSTEM COORDINATOR, SR/EXP GAS ENGR, CONSTR & OPS SENIOR MANAGER	59,104.04 186,057.56	15,033.93 37,192.59	24,404.10	13,004.17 12,353.51	10,385.78	
	INFORMATION TECHNOLOGY PLANNING ANALYST, EXPERT	134,870,46	37,192.59 17,673.18	24,404.10	12,353.51 500.00	33.292.32	
	GENERATION (NUC) ADVISING ENGINEER, SENIOR - ESC	151,894.00	16,693.51	=	11,488.27	=	
	CUSTOMER CARE DIRECTOR/CHIEF SAFETY AND SHARED SERVICES DIRECTOR/CHIEF	164,081.70 199,248.54	38,963.47 53,668.32	40,251.82 46,213.02	15,000.00 255.00	10,094.14 31,759.56	
	CUSTOMER CARE PROGRAM MANAGER, SR/EXP/PRIN	126,097.00	14,888.49	-	3,592.74	8,142.76	
	GENERATION SUPERVISOR GENERATION SUPERVISOR	129,007.63	13,319.92	-	1,147.76 14.776.32	29,486.33	
	GENERATION SUPERVISOR ELEC TRANSMISSION & DISTRIBUTION SUPERVISOR	150,191.69 138,939.36	21,192.23	-	73,557.89	= = = = = = = = = = = = = = = = = = = =	
	ELEC TRANSMISSION & DISTRIBUTION DISTRIBUTION OPERATIONS SPECIALIST, SR/EXP	144,769.50	20,179.22	-	5,251.65	6,780.59	
	SAFETY AND SHARED SERVICES MANAGER SAFETY AND SHARED SERVICES LAND SURVEYOR, SENIOR	143,099.80 127,594.00	25,229.57 14,114.16	=	657.72 448.98	16,824.98 4,642.10	
	ELEC TRANSMISSION & DISTRIBUTION SUPERVISOR	54,347.83	-		55,559.52	119.48	
	ELEC TRANSMISSION & DISTRIBUTION MANAGER	142,187.50	27,192.33	-	2,565.86	9,846.33	
	INFORMATION TECHNOLOGY BUSINESS SPECIALIST, PRIN CUSTOMER CARE MANAGER	132,977.16 133,412.34	25,905.36 23,720.99	1,450.75	5,000.00 2,918.08	2,811.95 19,202.57	
	GENERATION OUTAGE SPECIALIST, SR/EXP	16,920.84		-,130.73	7,000.00	288.90	
	GAS ENGR, CONSTR & OPS WORKSTREAM PROGRAM SPECIALIST, PRINCIPAL ELEC TRANSMISSION & DISTRIBUTION SENIOR MANAGER	160,164.96 193,622.40	26,412.26 46,968.77	35,551.53	4,589.36 11,444.76	1,152.51 3,595.27	
	SAFETY AND SHARED SERVICES DIRECTOR/CHIEF	193,622.40 195,234.20	46,854.50	35,551.53 41,070.82	1,800.00	3,595.27 6,329.15	
	INFORMATION TECHNOLOGY BUSINESS ANALYST, PRINCIPAL	136,015.80	21,377.15	-	200.00	943.25	
	REGULATORY AFFAIRS CASE MANAGER, EX/PRIN GENERATION (NUC) ENGINEER - ESC	112,863.17 138,790.00	23,347.10 4,114.68		2,003.72 19.057.65	347.63 12,142.93	
	ELEC TRANSMISSION & DISTRIBUTION INDUSTRIAL POWER ENGINEER	133,330.56	-	-	24,068.48	-	
	GAS ENGR, CONSTR & OPS SUPER VISOR ELEC TRANSMISSION & DISTRIBUTION PROTECTION ENGINEER, SR	138,025.70 160,608.00	18,246.31 18,596.91	-	20,289,68	21,189.76 5.680.94	
	GAS ENGR, CONSTR & OPS MANAGER	91,546.86	28,276.04	2,147.11	1,842.00	1,871.53	
	CUSTOMER CARE MANAGER	134,056.16	27,407.98	13,013.14	7,502.73	22,705.58	
	INFORMATION TECHNOLOGY SUPERVISOR ELECTRIC SENIOR/EXP ENGINEER	141,711.01 60,965.64	21,599.43		574.56	7,746.91	
	ENERGY POLICY & PROCUREMENT MANAGER	147,747.30	28,781.71	1,450.75	25.00		
	GAS ENGR, CONSTR & OPS GAS METHODS & PROCEDURES SPECIALIST, SR/EXP CUSTOMER CARE STRATEGIC ANALYST, EXP/PRIN	125,158.50 158.222.46	14,117.29 28,065.87		1,878.40 4.062.34	7,027.59 1,550.33	
	EXTERNAL AFFAIRS & PUBLIC POLICY CHANNEL/USER MKTG MANAGER, EX/PRIN	61,111.13	· -	-	6,000.00	89.10	
	CUSTOMER CARE MANAGER GENERATION (NUC) PERF IMPROVEMENT COORD-ESC, SENIOR	142,676.04 101,904.00	25,257.17	=	21,089.22	950.14	
	ELEC TRANSMISSION & DISTRIBUTION SUPERVISOR	74,765.13	-	-	-	9,079.89	
	GAS ENGR, CONSTR & OPS SUPERVISOR FINANCE AND RISK INFORMATION SYSTEMS ANALYST, SR/EXP/PRIN	149,716.50 126.857.91	21,405.58 14.264.19	-	500.00 12.787.36	6,169.50	
	GAS ENGR, CONSTR & OPS MANAGER	175,696.86	30,267.55	55,969.55	7,793.79	5,761.32	
	SAFETY AND SHARED SERVICES TERRESTRIAL BIOLOGIST, SENIOR - ESC	126,360.00	18,877.49		6,119.52	8,080.73	
	ELEC TRANSMISSION & DISTRIBUTION BUSINESS SYSTEM SPECIALIST, PRINCIPAL GAS ENGR, CONSTR & OPS GAS PROJECT PLANT ENGINEER, SR/PRN - ESC	132,252.00 159,440.00	20,803.40 26,490.26	6,583.00	3,025.00 38.63	2,104.14 5,583.53	
	GENERATION PRINCIPAL	197,060.00	34,756.76	20,815.34	39,691.04	4,884.05	
	ENERGY POLICY & PROCUREMENT RENEWABLE ENERGY ANALYST, PRINCIPAL ELEC TRANSMISSION & DISTRIBUTION SPECIALIST	180,698.80 123,067.90	32,789.29 17.680.75	16,143.61	75.00 18.215.59	42.88 3.647.78	
	GENERATION PRINCIPAL	160,469.20	33,478.36	4,352.25	3,851.25	836.14	
	GAS ENGR, CONSTR & OPS SENIOR MANAGER GENERATION PROJECT MANAGER-ESC	164,957.36 143,916.00	32,482.42 18.402.55	1,450.75	1,000.00 10.225.32	1,042.00 4,276.14	
	FINANCE AND RISK SENIOR MANAGER	171,353.86	37,173.05	8,796.55	6,950.00	4,276.14 885.83	
	GENERATION MANAGER INFORMATION TECHNOLOGY PROGRAMMER ANALYST, SENIOR	191,354.36 128,214.96	32,950.42 14,008.80	-	4,078.30 2,564.30	9,203.42	
	INFORMATION TECHNOLOGY PROGRAMMER ANALYST, SENIOR INFORMATION TECHNOLOGY MANAGER	128,214.96 158,127.70	14,008.80 30,515.36	= =	2,564.30 2,001.20	4,788.33	
	GENERATION PLANNER - ESC	71,580.80	-	100 010 01	14,840.45	-	
	INFORMATION TECHNOLOGY SENIOR DIRECTOR CUSTOMER CARE SUPERVISOR	229,597.64 127,094.19	64,277.02 22,320.00	108,019.96	10,725.80	19,362.33 10,998.40	
	GENERATION (NUC) SCHEDULER, SENIOR - ESC	124,442.00	10,764.78	-	28,568.56	=	
	INFORMATION TECHNOLOGY PROJECT MANAGER, SENIOR INFORMATION TECHNOLOGY SYSTEMS ADMINISTRATOR, SR/EXP	124,484.64 125,866.82	16,261.68 16,744.52	-	2,500.00 2,358.23	1,052.46 446.90	
	GENERATION PROGRAM MANAGER, SR/EXP	147,885.96	20,391.42	- -	8,328.49	1,368.96	
	GAS ENGR, CONSTR & OPS MANAGER	162,143.20	27,699.85	12,838.07	30,034.80	2,377.54	
	GENERATION HH COORDINATOR - ESC INFORMATION TECHNOLOGY NETWORK SPECIALIST, SENIOR	114,251.00 126,809.92	20,265.63	= =	50,034.80 58,556.61	10,862.23 8,217.94	
	ELEC TRANSMISSION & DISTRIBUTION INDUSTRIAL POWER ENGINEER	133,356.24	-	-	15,502.01	7,666.50	
	INFORMATION TECHNOLOGY ANALYST, PRINCIPAL GENERATION SENIOR GENERATION PLANNER - ESC	142,941.00 132,969.80	28,523.72		15,961.71 51,522.03	32.65	
	GENERATION SUPERVISOR	172,059.00	24,200.82	-	36,291.22	-	
	ELEC TRANSMISSION & DISTRIBUTION SENIOR MANAGER SAFETY AND SHARED SERVICES LAND PLANNER, SENIOR	191,400.30 131,430.00	34,444.42 14.495.11	34,009.64	1,500.00 6,926.82	2,840.20 7,919.42	
	ELEC TRANSMISSION & DISTRIBUTION MANAGER	173,067.00	36,508.75	- -	13,172.44	4,210.86	
	GENERATION (NUC) CHEMISTRY ENGINEER/SR - ESC	131,082.00	14,252.27	-	11,337.69	9,598.93	
	GAS ENGR, CONSTR & OPS SUPERVISOR HUMAN RESOURCES MANAGER	124,752.50 121,960.94	17,587.21 22,477.24	- -	12,589.90	16,049.22 21,482.09	
	INFORMATION TECHNOLOGY SOLUTIONS ENGINEER, SR/EXP/PRIN	168,094.20	37,464.64	-	1,100.00	995.26	
	GENERATION DCPP (NUC) ENGINEER - ESC GAS ENGR, CONSTR & OPS DIRECTOR/CHIEF	112,635.47 220,156.70	55.888.23	132,714.48	35,554.72	13,408.99 1.167.38	
	SAFETY AND SHARED SERVICES AIRCRAFT PILOT	130,174.96	13,201.91	132,/14.40	-	29,527.83	
	INFORMATION TECHNOLOGY PROGRAMMER ANALYST, EXP/PRN HUMAN RESOURCES MANAGER	137,800.20 143,314.63	19,023.49 25,038.33	-	5,099.51 15,106.96	640.58 1.668.54	
	CUSTOMER CARE CUSTOMER RELATIONSHIP MANAGER, EXP/PRIN	128,247.36	15,129.37	-	8,059.80	5,527.97	

LAST NAME	INITIALS	OCCUPATION	BASE COMPENSATION PAYMENTS (1)	INCENTIVE PAYMENTS (2)	LONG TERM INCENTIVE PROGRAM PAYMENTS (3)	OTHER PAYMENTS (4)	EXPENSE REIMBURSEMENTS (5)	NOTES
		GENERAL COUNSEL MANAGING COUNSEL ELEC TRANSMISSION & DISTRIBUTION ELECTRIC STDS ENGR, SR CNSLTNG	230,250.00 150.408.01	74,015.52 18,999.47	176,080.45	10,992.43	1,578.67 5,195.47	
		INFORMATION TECHNOLOGY MANAGER	148,934.16	28,870.73		-	3,742.16	
		ELEC TRANSMISSION & DISTRIBUTION RAP ENGINEER, PRINCIPAL	173,212.96	31,099.41	. E	75.00	3,715.19	
		CUSTOMER CARE SENIOR MANAGER	170,184.00 145,843.29	30,358.76	20,213.55	4,022.56	19,908.65	
		GENERATION SUPERVISOR ENTERPRISE PROGRAMS BUSINESS ANALYST, EXP/PRIN	145,843.29 142,179.70	18,155.40 17.089.99	= = = = = = = = = = = = = = = = = = = =	18,817.10 1,684.46	5,918.27 409.86	
		GAS ENGR, CONSTR & OPS GAS PROGRAM MANAGER, PRINCIPAL	125,454.16	13,552.03	-	=	8,194.11	
		GENERATION PLANNER - ESC	129,314.31		-	54,960.01	-	
		GENERAL COUNSEL CHIEF COUNSEL INFORMATION TECHNOLOGY PROJECT MANAGER, EXPERT	203,962.50 135,293,96	78,484.23 14.576.34	112,401.38	330.75 551.38	841.49	
		ENTERPRISE PROGRAMS PROGRAM MANAGER, PRINCIPAL	162,896.36	27,560.82	-	4,098.79	3,939.08	
		SAFETY AND SHARED SERVICES CRE PROGRAM MANAGER, PRINCIPAL	155,533.30	27,647.20	-	600.00	11,940.27	
		HUMAN RESOURCES DIRECTOR/CHIEF INFORMATION TECHNOLOGY COMMUNICATIONS REP/SPLST, SR/EXP/PRIN	186,024.96 131.186.54	43,877.87 15,487.38	18,493.23	2,502.50 25.00	2,876.92 3.591.06	
		SAFETY AND SHARED SERVICES ENVIRONMENTAL SCIENTIST, SENIOR - ESC	126,360.00	14,886.23	-	801.13	149.04	
		CUSTOMER CARE MANAGER	137,367.99	22,790.45	1,450.75	1,414.36	14,909.74	
		GENERATION SUPERVISOR SAFETY AND SHARED SERVICES LAND PLANNER, SENIOR	118,590.69 105 974 64	13.898.83	-	76,228.15 5.572.88	248.94 3.751.00	
		ELEC TRANSMISSION & DISTRIBUTION INDUSTRIAL POWER ENGINEER	133,330.56	15,696.65		20,634.44	1,534.15	
		INFORMATION TECHNOLOGY ERP FUNCTIONAL ANALYST, SENIOR	136,248.00	15,198.90	-	2,724.96	730.41	
		INFORMATION TECHNOLOGY COMMUNICATIONS REP/SPLST, SR/EXP/PRIN GAS ENGR, CONSTR & OPS MANAGER	59,523.83 162,995.54	27.892.94	-	3,424.72	676.34 27,698.38	
		INFORMATION TECHNOLOGY PROJECT MANAGER, SENIOR	135,620.86	8,170.82	-	-	1,249.03	
		INFORMATION TECHNOLOGY PROGRAMMER ANALYST, SENIOR	97,975.28	12,135.47	-	12,183.81	· · · · · · · · · · · · · · · · · · ·	
		ELEC TRANSMISSION & DISTRIBUTION SUPERVISOR ELEC TRANSMISSION & DISTRIBUTION SUPERVISOR	151,917.96 140,439.00	24,825.48 18,571.15	Ē	47,130.09 38,872.79	11,843.40 973.03	
		GAS ENGR, CONSTR & OPS SUPERVISOR	140,439.00	18,571.15	= =	12.622.36	4.716.82	
		SAFETY AND SHARED SERVICES CORPORATE SAFETY BUSINESS PARTNER, PRN	135,011.95	18,825.48	-	5,311.57	11,419.31	
		ELEC TRANSMISSION & DISTRIBUTION INDUSTRIAL POWER ENGINEER	133,884.41	-	-	18,502.45	936.75 28 924 19	
		ELEC TRANSMISSION & DISTRIBUTION ATS ENGINEER SR/EXP/PRIN GENERATION (NUC) LEAD ISI / NDE SPECIALIST - ESC	125,515.66 141.088.72	14,078.24 13,544.59		25,263.48 18 505 83	28,924.19 5.813.84	
		SAFETY AND SHARED SERVICES MANAGER	126,285.98	12,271.42	-	946.12	7,633.63	
		FINANCE AND RISK PRINCIPAL	131,720.36	24,356.17	-	3,000.00	3,498.60	
		ELEC TRANSMISSION & DISTRIBUTION PROJECT MANAGER BSENGR-ESC ELEC TRANSMISSION & DISTRIBUTION MANAGER	150,906.00 166.747.04	17,527.61 25,902.17	-	13,902.48 7,793.80	3,777.37 4,327.19	
		ENTERPRISE PROGRAMS PROCESS IMPROVEMENT CONSULTANT, EXPERT	126.625.84	17.493.69		1,139.36	2,297.73	
		CUSTOMER CARE PRODUCT MANAGER, SR/EXP/PRN	134,274.96	12,201.28	9,729.44	=	196.28	
		ELEC TRANSMISSION & DISTRIBUTION SENIOR MANAGER ELEC TRANSMISSION & DISTRIBUTION SUPERVISOR	184,438.96 134.409.16	35,611.72 6,327.18	26,181.61	5,343.24 87,597,59	48,877.27	
		GAS ENGR, CONSTR & OPS SENIOR MANAGER	16,233.08	34,572.40	38,416.70	6,087.25	17,057.80 764.15	
		GAS ENGR, CONSTR & OPS MANAGER	187,025.96	39,485.45	27,632.99	1,250.00	42,516.36	
		ELEC TRANSMISSION & DISTRIBUTION WORK METHODS & PROCED SPCLIST/SR/EXP REGULATORY AFFAIRS CASE MANAGER, EX/PRIN	137,247.46	17,991.60	5.968.06	2,521.65 3,792.52	5,003.61	
		REGULATORY AFFAIRS CASE MANAGER, EX/PRIN ELEC TRANSMISSION & DISTRIBUTION BUSINESS SYSTEM SPECIALIST. PRINCIPAL	168,868.87 138,912.50	30,081.35 25,094.67	5,968.06	3,792.52 4.446.82	1,514.87 13,664.01	
		INFORMATION TECHNOLOGY SOLUTIONS ENGINEER, SR/EXP/PRIN	168,887.70	29,428.79	9,886.80	1,500.00	248.84	
		ELEC ENERGY POLICY AND PROCUREMENT MGR/PRIN	32,260.66	10,437.18	1,450.75	13,864.52	544.00	
		CUSTOMER CARE BUSINESS DEVELOPMENT MGR, EXP/PRIN HUMAN RESOURCES MANAGER	132,747.81 136,513.67	15,439.25 23,731.49	-	12,464.10	10,540.59 2,682.30	
		ELEC TRANSMISSION & DISTRIBUTION MANAGER	155,505.00	27,911.87	19,045.11	10,284.54	26,582.86	
		ELEC TRANSMISSION & DISTRIBUTION SPECIALIST INFORMATION TECHNOLOGY BUSINESS ANALYST SENIOR	121,051.35	17,315.20	-	30,794.93	8,696.51	
		INFORMATION TECHNOLOGY BUSINESS ANALYST, SENIOR SAFETY AND SHARED SERVICES REMEDIATION SPECLST, PRN	129,731.04 22.146.50	14,902.70 25,100.77	-	4,891.93 23,341.75	3,686.11 4,477.37	
		CUSTOMER CARE STRATEGIC ANALYST, EXP/PRIN	124,960.54	14,770.63		625.00	3,577.52	
		GENERATION (NUC) QUALITY AUDITOR - ESC/SR	141,228.00	16,368.83	-	31,709.30	25,501.06	
		GENERATION SUPERVISOR GAS ENGR, CONSTR & OPS SUPERVISOR	141,377.30 124,351.14	20,011.01 16,512.86		22,617.98 54,262.97	5,202.47 871.56	
		GAS ENGR, CONSTR & OPS MANAGER	137,531.14	22,312.37	-	2,000.00	2,224.24	
		INFORMATION TECHNOLOGY DIRECTOR/CHIEF	199,875.00	41,569.98	13,812.20	25.00	7,181.63	
		GAS ENGR, CONSTR & OPS SUPERVISOR ELEC TRANSMISSION & DISTRIBUTION SUPERVISOR	92,087.67 136,113.00	18,049.10 15,258.36	Ē	5,000.00 26,428.34	750.93 359.54	
		ELEC TRANSMISSION & DISTRIBUTION DIRECTOR/CHIEF	195,289,14	45,890,32	76,199.55	35,574.52	12.573.96	
		EXTERNAL AFFAIRS & PUBLIC POLICY MANAGER	139,105.30	26,506.26	4,352.25	=	9,349.24	
		ELEC TRANSMISSION & DISTRIBUTION PROJECT MANAGER ESC ELEC TRANSMISSION & DISTRIBUTION SUPERVISOR	136,640.00 154,593.00	3,951.44 25,776.94	Ē	2,962.45 49.457.25	1,106.37 3.251.68	
		INFORMATION TECHNOLOGY BUSINESS ANALYST, EXPERT	134,593.00	25,776.94 18,611.09		1,499.94	3,251.08 1,940.98	
		CUSTOMER CARE SUPERVISOR	127,583.64	22,917.46	. E	7,428.64	11,583.86	
		ELEC TRANSMISSION & DISTRIBUTION ELECTRIC DISTRIBUTION ENGINEER INFORMATION TECHNOLOGY SUPERVISOR	136,668.00 126,200.64	15,763.85 18,163.21	=	2,990.80	911.01 3.063.18	
		ELEC BUSINESS AND PERFORMANCE MGMT BUSINESS PROJECT MANAGER, PRINCIPAL	126,200.64 148,259.84	18,163.21 25,751.06	= = = = = = = = = = = = = = = = = = = =	1,211.32	3,063.18 3,775.02	
		GENERATION SUPERVISOR	138,189.30	19,689.47	-	52,230.14	2,015.76	
		GAS REGULATORY STRATEGY GAS REGULATORY SPECIALIST, PRINCIPAL	88,814.26	30,524.00	5,067.65	4,000.00	3,366.83	
		SAFETY AND SHARED SERVICES LAND SURVEYOR, SENIOR GAS ENGR, CONSTR & OPS GAS DISTRIBUTION ENGINEER	127,048.00 136.668.00	14,010.89 15,824.69	-	4,533.22 43,507.20	7,765.74 5,428.45	
		GAS ENGR, CONSTR & OPS MANAGER	92,079.16	29,326.65		9,909.05	1,409.92	
		ELEC TRANSMISSION & DISTRIBUTION SUPERVISOR	168,233.36	31,727.19	-	7,264.96	4,297.13	
		ELEC TRANSMISSION & DISTRIBUTION PROJECT MANAGER ESC ELEC TRANSMISSION & DISTRIBUTION OUTAGE PLANNER, EXPERT	134,476.00 150 586 46	14,830.25 17,849.92	-	4,173.29 7,682.62	2,685.62 1,286.74	
		GENERATION INSTRUCTOR	127,601.98	14,756.75		24,287.25	6,240.79	
		GAS ENGR, CONSTR & OPS MANAGER	176,269.93	31,101.26	22,861.30	-	4,139.10	
		HUMAN RESOURCES TECHNICAL TRAINING INSTRUCTOR CAS ENCR. CONSTR. 6. ORS SUPERVISOR	119,078.36	2,837.73	-	29,696.29	21,573.46	
		GAS ENGR, CONSTR & OPS SUPERVISOR CUSTOMER CARE SUPERVISOR	139,688.10 132.487.84	17,699.84 18.823.02	- -	12.319.43	1,013.86 11,764.43	
		ELEC TRANSMISSION & DISTRIBUTION SUPERVISOR	140,765.34	19,983.58	=	24,966.87	9,017.74	
		INFORMATION TECHNOLOGY PROGRAMMER ANALYST	21,194.40 105,136.26	16,402.77	-	32,342.19 13.567.21	2 500 50	
		INFORMATION TECHNOLOGY ERP FUNCTIONAL ANALYST, SR/PRINCIPAL GENERATION (NUC) PROCEDURE WRITER- ESC/SR	105,136.26 136,980.00	13,874.84 8,261.41	-	13,567.21 4,211.20	3,739.76	
		GENERATION SUPERVISOR	148,728.86	20,038.76		594.34	-	
		GAS ENGR, CONSTR & OPS CONSTRUCTION MANAGER, SENIOR	125,428.20	2,544.10	-	28,247.80		
		ELEC TRANSMISSION & DISTRIBUTION SUPERVISOR ENERGY POLICY & PROCUREMENT DIRECTOR/CHIEF	45,434.78 218,142.50	51,674.71	137 982 72	54,896.15	253.46 1.026.96	
		The state of the s	210,142.50	31,074.71	137,702.72		1,020.90	

LAST NAME	INITIALS	OCCUPATION	BASE COMPENSATION PAYMENTS (1)	INCENTIVE PAYMENTS (2)	LONG TERM INCENTIVE PROGRAM PAYMENTS (3)	OTHER PAYMENTS (4)	EXPENSE REIMBURSEMENTS (5)	NOTES
		GENERATION HH GENERATION PLANNER - ESC ELEC TRANSMISSION & DISTRIBUTION PROJECT MANAGER ESC	97,793.22 136,668.00	17.852.02	-	91,225.51 4 908 48	125.28 1,604.61	
		GENERAL COUNSEL ASSISTANT CORPORATE SECRETARY, PRINCIPAL	187,203.04	39,530.33	15,328.32	2,728.47	1,604.61	
		EXTERNAL AFFAIRS & PUBLIC POLICY COMMUNICATIONS REP, PRINCIPAL GAS ENGR, CONSTR & OPS SUPERVISOR	131,325.37 147,328.98	24,297.39 23,839.74	7,225.05	2,119.12	18,887.97 671.79	
		GAS ENGR, CONSTR & OPS SUPERVISOR GAS ENGR, CONSTR & OPS RESERVOIR ENGINEER, SR/PRINCIPAL	166,082.82	25,839.74 27,121.21	13,587.00	4,898.43	9,422.66	
		REGULATORY AFFAIRS SUPV/MANAGER	140,533.40	20,479.71	7,454.58	7,025.00	363.80	
		INFORMATION TECHNOLOGY PRODUCT SPECIALIST, SR/EXP CUSTOMER CARE SUPERVISOR	141,429.16 32,860.67	19,716.40 19,046.79	- -	5 998 75	111.36	
		INFORMATION TECHNOLOGY PROGRAMMER ANALYST, SENIOR	132,670.50	14,615.04	÷	75.00	-	
		INFORMATION TECHNOLOGY PROGRAMMER ANALYST, EXP/PRN INFORMATION TECHNOLOGY DATA ARCHITECTURE ENGINEER	143,780.70 161,628.50	16,151.86 22,740.50	-	1,329.04 1,000.00	687.03	
		ELEC TRANSMISSION & DISTRIBUTION PROJECT MANAGER ESC	136,382.00	15,501.72	÷	1,906.64	1,898.62	
		INFORMATION TECHNOLOGY SYSTEMS ADMINISTRATOR, SR/EXP INFORMATION TECHNOLOGY ERP FUNCTIONAL ANALYST, EXPERT	132,185.17 141,470.84	15,270.64 16,965.01	÷	7,763.42 1,125.00	=	
		ELEC TRANSMISSION & DISTRIBUTION SUPERVISOR	137,734.20	21,301.63	-	14,501.50	4,444.08	
		FINANCE AND RISK CAP/CRED/RISK ANALYST ELEC TRANSMISSION & DISTRIBUTION ELEC DISTRIBUTN OPS ENGR, LEAD	129,615.00 155,072.00	15,900.73 17,134.95	-	2,025.00 14.004.40	4,627.28 2,086.15	
		INFORMATION TECHNOLOGY ERP FUNCTIONAL ANALYST, SENIOR	133,842.50	17,228.35	- -	14,004.40	540.00	
		FINANCE AND RISK FINANCIAL ANALYST, EXP/PRIN	154,158.04	27,258.13	3,597.86	-	3,097.87	
		ELEC TRANSMISSION & DISTRIBUTION CIVIL ENGINEER PRIN & PRJ ENGG, SR GAS ENGR, CONSTR & OPS GAS SYSTEMS PERFORMANCE ANALYST, EXPERT	156,324.73 132,870.86	17,709.57 10,355.56	= =	13,518.51 1.778.65	2,943.75 272.31	
		GAS ENGR, CONSTR & OPS ANALYST	135,297.00	17,372.85	-	3,717.25	=	
		ELEC TRANSMISSION & DISTRIBUTION MAINTNCE & CONSTR ENGR, JRNY/SR CUSTOMER CARE SENIOR MANAGER	152,970.00 41,875.00	17,709.57	-	5,699.31 25.937.38	3,044.50 1.089.17	
		INFORMATION TECHNOLOGY PROGRAMMER ANALYST, SENIOR	130,488.00	15,001.34	-	2,609.76	-	
		GENERAL COUNSEL CHIEF COUNSEL ELEC TRANSMISSION & DISTRIBUTION SPECIALIST JRNY/SR/EXP	203,780.00 131,519.20	67,104.17 14,810.28	119,739.17	7,481.53	2,095.00 1,633.82	
		INFORMATION TECHNOLOGY APPLICATION SUPPORT ANALYST	128,044.80	15,010.68	- -	9,656.59	=	
		ELEC TRANSMISSION & DISTRIBUTION RISK ANALYST, EXP/PRIN	125,547.46	16,472.70 22,023,52	-	1,854.28	2,851.91	
		INFORMATION TECHNOLOGY BUSINESS ANALYST, EXPERT ELEC TRANSMISSION & DISTRIBUTION ELECTRIC STDS ENGINEER, JRNY/SR	146,715.98 152,970.00	22,023.52 17,709.57	- -	14,516.16	5,057.14	
		CUSTOMER CARE BUSINESS ANALYST, EXP/PRIN	126,969.53	16,360.43	-	1,255.00	1.15.1	
		ELEC TRANSMISSION & DISTRIBUTION RAP ENGINEER, EXPERT CUSTOMER CARE SUPERVISOR	151,047.36 92,470.71	19,721.78 19,473.22	-	2.284.88	5,156.97 1.976.60	
		GENERATION (NUC) QUALITY AUDITOR - ESC/SR	141,228.00	16,459.02	=	1,424.05	8,200.76	
		GAS ENGR, CONSTR & OPS SUPERVISOR EXTERNAL AFFAIRS & PUBLIC POLICY COMMUNICATIONS REP, PRINCIPAL	110,075.33 143,800.00	27.899.34	2.901.50	9,704.23 3.158.56	376.26 6.742.60	
		ELEC TRANSMISSION & DISTRIBUTION SUPERVISOR	124,948.34	16,085.96	2,701.50	14,839.79	1,876.29	
		SAFETY AND SHARED SERVICES CATEGORY LEADER, SR/PRINCIPAL CUSTOMER CARE SUPERVISOR	60,416.70 127,916.64	6,157.44	-	2,913.34	260.76 1.135.28	
		CUSTOMER CARE MANAGER	136,821.30	23,724.25	5,685.75	2,028.72	3,909.99	
		ELEC STRATEGY & ASSET MANAGEMENT ENGINEER, JRNY/EXPERT	88,185.63	4,175.42	45.000.45	14,767.75	315.00	
		CUSTOMER CARE MANAGER REGULATORY AFFAIRS RATE ANALYST, EXPERT	146,261.96 104,444.47	26,808.83	17,900.47	9,139.36	9,431.37	
		GAS ENGR, CONSTR & OPS GAS ENGINEER, SENIOR	124,174.80	12,642.50	÷	2,162.51	14,024.62	
		INFORMATION TECHNOLOGY ADMIN/ANAYST, SR/EXP ELEC TRANSMISSION & DISTRIBUTION PROJECT MANAGER ESC	137,518.37 128,928.00	15,317.31 14,218.17	- -	22,140.97 2,177.86	62.64 7,436.80	
		INFORMATION TECHNOLOGY SUPERVISOR	124,970.34	16,452.96	÷	1,733.62	6,979.75	
		FINANCE AND RISK BUSINESS FINANCE ANALYST, EXPERT ELEC TRANSMISSION & DISTRIBUTION SUPERVISOR	125,583.00 165,735.36	13,693.75 22,840.43	-	3,558.53 1.500.00	540.00 548.29	
		INFORMATION TECHNOLOGY SYSTEMS ENGINEER/SR	136,859.14	15,343.08	-	75.00	45.00	
		INFORMATION TECHNOLOGY PROJECT MANAGER, SR/EXP GENERATION (NUC) ADVISING ENGINEER, SENIOR - ESC	112,765.12 154,214.00	19,262.86	÷	6,812.50 17.896.45	980.87	
		INFORMATION TECHNOLOGY PROGRAMMER ANALYST, EXP/PRN	148,533.64	21,713.21	- -	5,547.22	107.10	
		GAS ENGR, CONSTR & OPS MANAGER INFORMATION TECHNOLOGY DATA ARCHITECTURE ENGINEER	16,520.52 147,360.12	37,726.64 18.853.07	-	30,834.34 1.098.07	2,893.64 1.662.33	
		INFORMATION TECHNOLOGY DATA ARCHITECTURE ENGINEER ELEC TRANSMISSION & DISTRIBUTION ELECTRIC DISTRIBUTION ENGINEER	147,360.12 136,668.00	18,853.07 15,824.69	-	1,098.07 1,051.20	1,662.33 494.98	
		ELEC TRANSMISSION & DISTRIBUTION SENIOR MANAGER	172,420.04	32,086.54	2,611.35	6,664.00	7,972.53	
		CUSTOMER CARE PRINCIPAL FINANCE AND RISK DIRECTOR/CHIEF	143,982.64 188,344.20	25,789.30 44,369.79	2,920.54 36,746.08	2,694.24 2,204.80	1,422.86 2,503.56	
		FINANCE AND RISK PRINCIPAL	14,835.96	24,339.83	-	9,684.42	-	
		CUSTOMER CARE BUSINESS DEVELOPMENT MGR, EXP/PRIN ELEC TRANSMISSION & DISTRIBUTION SPECIALIST JRNY/SR/EXP	129,350.16 154,933.14	7,793.02 18.411.94	=	11,728.57	6,774.45 19.060.61	
		GAS ENGR, CONSTR & OPS GAS TRANSMISSION TRADER, SR/EXP	151,950.10	19,821.47	-	3,431.56	848.44	
		ELEC TRANSMISSION & DISTRIBUTION PROTECTION ENGINEER, SR ELEC TRANSMISSION & DISTRIBUTION AUTOMATION ENGINEER-ESC	160,608.00 144,726.00	21,063.85 16,063.93	-	26,761.21 6 903 32	3,728.35 4.391.15	
		GENERATION INSTRUCTOR	131,818.04	14,489.35	- -	13,689.07	1,800.00	
		SAFETY AND SHARED SERVICES CONSULTING SCIENTIST-ESC, SR	145,764.00	16,878.05	10.222.21	70.08	5,537.94	
		EXTERNAL AFFAIRS & PUBLIC POLICY SENIOR MANAGER ELEC TRANSMISSION & DISTRIBUTION SENIOR MANAGER	163,619.00 155,820.04	31,363.49 34,885.32	10,320.31 25,135.60	4,166.70 16,904.81	7,872.12 15,315.37	
		INFORMATION TECHNOLOGY SOLUTIONS ARCHITECT, PRINCIPAL	160,283.84	27,667.88	-	25.00	-	
		INFORMATION TECHNOLOGY DATABASE ANALYST REGULATORY AFFAIRS SUPV/MANAGER	126,559.64 39,594.55	15,151.88 23,615.96	- -	3,997.94 1.041.49	994.14	
		ELEC TRANSMISSION & DISTRIBUTION MANAGER	166,988.04	25,837.42	9,283.61	1,931.08	1,506.19	
		ELEC TRANSMISSION & DISTRIBUTION ELECTRIC DISTRIBUTION ENGINEER ELEC TRANSMISSION & DISTRIBUTION SENIOR DIRECTOR	136,668.00 224,024.39	15,824.69 61,154.26	139,728.53	10,102.40	4.080.89	
		INFORMATION TECHNOLOGY TELECOMMUNICATIONS ENGINEER-ESC, SENIOR	133,376.00	18,962.97	132,728.33	10,325.37	435.60	
		INFORMATION TECHNOLOGY PRODUCT SPECIALIST, SR/EXP INFORMATION TECHNOLOGY PROGRAMMER ANALYST, SENIOR	140,167.77 130,613.80	15,629.74 16,248.63	-	5,963.50 4.165.68	1,027.58 1.381.00	
		INFORMATION TECHNOLOGY BUSINESS SPECIALIST, EXPERT	130,613.80 156,018.16	16,248.63 26,531.04	=	4,165.68 7,512.20	1,381.00	
		FINANCE AND RISK MANAGER	145,547.04	25,165.55	-	3,100.00	4,004.87	
		GAS ENGR, CONSTR & OPS BUSINESS ANALYST, PRINCIPAL GENERATION HH (NUC) PROJECT MANAGER, SR - ESC	25,832.34 14,815.77	26,144.89	- -	18,015.77 19,686.90	1.985.58	
		HUMAN RESOURCES CONSULTANT, JRNY/EXP/PRIN	137,092.46	15,748.39	-		1,681.75	
		GENERATION (NUC) ENGINEER, SENIOR - ESC GENERATION SUPERVISOR	23,538.00 182,581.14	16,352.80 28,338.76	-	8,241.08 71,483.67	1,476.42	
		CUSTOMER CARE PRODUCT MANAGER, SR/EXP/PRIN	129,330.20	15,305.90	-	13,683.81	5,357.78	
		INFORMATION TECHNOLOGY SUPERVISOR INFORMATION TECHNOLOGY SYSTEMS ADMINISTRATOR SR/EXP	138,541.66 125,510.85	22,445.42 13,939.27	-	2,500.00 8 909 88	18,626.14 3 369.08	
		INFORMATION TECHNOLOGY SYSTEMS ADMINISTRATOR, SR/EXP ELEC TRANSMISSION & DISTRIBUTION TRANSMISSION OPS ENGINEER/SR - ESC	125,510.85 135,182.00	13,939.27 15,006.19		8,909.88 21,783.74	3,369.08 2,400.04	
							,	

LAST NAME INI	TIALS OCCUPATION	BASE COMPENSATION PAYMENTS (1)	INCENTIVE PAYMENTS (2)	LONG TERM INCENTIVE PROGRAM PAYMENTS (3)	OTHER PAYMENTS (4)		OTES
	ENERGY POLICY & PROCUREMENT EPPA QUANTITATIVE ANALYST, SR/EXP/PRIN GENERATION SUPERVISOR	127,003.80 80 370 39	12,808.04	- -	4,904.84 24.398.17	548.00 503.28	
	GAS ENGR, CONSTR & OPS GAS SYSTEM PLANNING ENGINEER, SENIOR	144,027.40	18,727.52	=	25,380.23	3,783.03	
	CUSTOMER CARE ANALYST, JRNY/SR/EX/PRIN ELEC TRANSMISSION & DISTRIBUTION SENIOR DESIGN ENGINEER	127,091.97 127,689.16	21,875.19	1,450.75	5,438.37 55.017.89	4,674.71	
	HUMAN RESOURCES BENEFITS ADMIN ANALYST/DES ANALYST	160,590.64	28,484.59	2,920.54	889.36	1,646.68	
	INFORMATION TECHNOLOGY BUSINESS ANALYST, EXPERT INFORMATION TECHNOLOGY DIRECTOR/CHIEF	136,512.46 191,797.30	16,274.84 43,023,66	55,252.82	4,530.70	38.74 7.455.02	
	GENERATION (NUC) ENGINEER - ESC	191,/97.30	43,023.66 16.352.80	55,252.82	1,602.05	7,455.02 1.813.96	
	CUSTOMER CARE PROGRAM MANAGER, SR/EXP/PRIN	132,163.30	14,082.70	=	28,212.86	18,500.95	
	CUSTOMER CARE DIRECTOR/CHIEF GENERATION ASSET STRATEGY ANALYST, PRN	249,000.00 130.109.00	59,543.05 15,631.15	121,654.86	14,840.00 2,550.00	33,550.98 6,447.38	
	CUSTOMER CARE MANAGER	162,032.16	28,775.66	8,587.25	1,579.28	6,438.25	
	SAFETY AND SHARED SERVICES MANAGER	142,050.00	16.741.70	5,685.75	1,850.00	36,034.99	
	ELEC TRANSMISSION & DISTRIBUTION CIVIL ENGINEER PRIN & PRJ ENGG, SR SAFETY AND SHARED SERVICES LAND SURVEYOR, SENIOR	151,748.13 132,480.00	16,741.70	Ī	12,351.91 4,738.06	2,729.92 6,306.36	
	FINANCE AND RISK TAX ANALYST, EXP/PRIN	128,144.96	13,687.96	=	4,813.00	3,147.45	
	INFORMATION TECHNOLOGY PROGRAMMER ANALYST, SENIOR ELEC TRANSMISSION & DISTRIBUTION BUSINESS ANALYST, PRINCIPAL	133,428.96 155.067.00	16,718.96 31.391.90	=	2,693.58 2,500.00	4,133.86	
	GENERATION PRI ENGINEER-ESC, SR	145,198.00	13,832.54	= =	2,500.00	4,133.86 13,228.21	
	INFORMATION TECHNOLOGY MANAGER	159,461.16	28,238.67	2,274.30	3,825.76	421.48	
	FINANCE AND RISK MANAGER INFORMATION TECHNOLOGY CYBER SECURITY CONTROLS/INCIDENT	126,255.71 136,739.74	21,060.63 21,224.13	-	500.00 3,183.56	2,257.27 615.00	
	INFORMATION TECHNOLOGY PROGRAMMER ANALYST, EXP/PRN	135,524.76	17,473.40	-	15,926.86	-	
	ELEC TRANSMISSION & DISTRIBUTION DIRECTOR/CHIEF	208,142.14	55,934.24	43,006.11		6,740.12	
	ELEC TRANSMISSION & DISTRIBUTION PROJECT MANAGER ESC ENTERPRISE PROGRAMS MANAGER	127,292.00 182.286.86	7,801.25 29,695.81	3 597 86	7,985.70	921.19 7.245.33	
	ENTERPRISE PROGRAMS MANAGER	145,818.54	25,146.32	4,352.25	1,778.72	8,527.59	
	ELEC TRANSMISSION & DISTRIBUTION SUPERVISOR GAS ENGR, CONSTR & OPS SUPERVISOR	159,999.96 131,922.34	21,775.39 20,287.74	-	21,556.24 12,710.44	2,669.40	
	GAS ENGR, CONSTR & OPS SUPERVISOR GENERATION SPECIALIST JRNY/SR/EXP	131,922.34 134.661.70	20,287.74 17,709.47	Ī	12,/10.44 8.326.96		
	GENERATION (NUC) ENGINEER - ESC	144,958.00	16,352.80	e ·	27,081.22	2,593.74	
	INFORMATION TECHNOLOGY PRODUCT SPECIALIST, SR/EXP	19,293.66 152,970.00	17,709.57	-	5,801.81 15,372.38	1.672.38	
	ELEC TRANSMISSION & DISTRIBUTION MAINTNCE & CONSTR ENGR, JRNY/SR ELEC TRANSMISSION & DISTRIBUTION MAINTNCE & CONSTR ENGR, JRNY/SR	152,970.00	17,709.57	= = =	5,555.03	8,193.66	
	ENERGY SUPPLY SR/EXP/PRIN SPECIALIST	104,835.85	227.82	-	23,700.00	=	
	ELEC TRANSMISSION & DISTRIBUTION SUPERVISOR GENERATION (NUC) ENGINEER - ESC	133,333.34 144,958.00	14,869.54 16,352.80	=	31,970.48 3.152.40	18,705.59 2,029.22	
	ELEC BUSINESS AND PERFORMANCE MGMT DIRECTOR/CHIEF	209,303.86	49,885.96	73,235.49	15,694.56	4,582.39	
	SAFETY AND SHARED SERVICES LAND PLANNER, SENIOR	132,480.00	15,339.52	· -	601.61	10,459.93	
	GAS ENGR, CONSTR & OPS SUPERVISOR ELEC TRANSMISSION & DISTRIBUTION PROJECT MANAGER ESC	128,881.34 130.394.00	16,818.41 14,389.20	-	36,259.50 726.69	1.056.58	
	CUSTOMER CARE MANAGER	147,061.92	19,982.36	=	3,000.00	12,469.03	
	INFORMATION TECHNOLOGY PROJECT MANAGER, SENIOR	134,774.50 128,436.66	18,781.41 16,369.25	-	2,618.46	17,111.66	
	GAS ENGR, CONSTR & OPS SUPERVISOR ENTERPRISE PROGRAMS MANAGER	128,436.66	16,369.25 25,389.05	-	14,157.33	9.353.53	
	INFORMATION TECHNOLOGY TECHNOLOGY RISK ADVISOR, EXP/PRIN	151,345.14	26,800.78	3,411.45	-	2,575.29	
	INFORMATION TECHNOLOGY BUSINESS ANALYST, EXPERT ENERGY POLICY & PROCUREMENT ENERGY POLICY, PLANNING, MKT DES ANALYST, PRN	153,153.00 145,154.34	20,502.59 28,229.18	-	10,072.68 6,150.00	1,478.56	
	SAFETY AND SHARED SERVICES MANAGER	128,575.12	17,366.25		4,885.48	4,066.19	
	ENERGY POLICY & PROCUREMENT DIRECTOR/CHIEF	133,459.76	33,921.73	16,800.28	12,761.19	1,257.29	
	GENERATION SUPERVISOR SAFETY AND SHARED SERVICES LAND SURVEYOR, SENIOR	159,516.00 125.310.00	23,040.69 7,058.92	-	32,723.12 11.162.79	4,806.82 7,384.89	
	INFORMATION TECHNOLOGY PROJECT MANAGER, SENIOR	130,848.42	15,268.48	=	-	=	
	GAS ENGR, CONSTR & OPS PROJECT MANAGER BSENGR-ESC	125,536.00 133,330,57	11,628.44	-	3,612.57 15,025,63	12,881.82	
	ELEC TRANSMISSION & DISTRIBUTION INDUSTRIAL POWER ENGINEER SAFETY AND SHARED SERVICES MANAGER	133,330.57 74.697.01		-	15,025.63 37,347.03	5,064.91 2,276.99	
	GENERATION PRJ ENGINEER-ESC, SR	145,198.00	12,252.52	€	274.36	15,431.07	
	ENTERPRISE PROGRAMS DIRECTOR/CHIEF ELEC TRANSMISSION & DISTRIBUTION ELECTRIC PROGRAM MANAGER, PRINCIPAL	200,601.86 170.016.96	54,249.54 31.364.63	93,578.21 1,450.75	7.525.55	33,796.43	
	GAS ENGR, CONSTR & OPS MANAGER	158,445.22	17,761.89	1,430.73	2,500.00	3,325.37	
	ELEC TRANSMISSION & DISTRIBUTION SUPERVISOR	150,816.00	22,245.42	-	33,249.83	659.58	
	GAS ENGR, CONSTR & OPS MANAGER GENERATION SUPERVISOR	142,263.86 180.597.46	28,286.06 27,827.55	-	12,455.04 65,595,99	56,832.67 3,976.84	
	INFORMATION TECHNOLOGY PLANNING ANALYST, EXPERT	125,000.00	18,138.17	=	1,000.00	13,766.61	
	HUMAN RESOURCES SENIOR MANAGER GENERATION SUPERVISOR	187,125.00 143,208.34	37,787.85 6.896.34	20,587.00	5,128.81 7,870.78	5,240.68 254.88	
	SAFETY AND SHARED SERVICES SUPERVISOR	143,208.34 135,367.64	6,896.34 21,611.60	= =	7,870.78 379.38	254.88 2,768.97	
	ELEC TRANSMISSION & DISTRIBUTION PHYSICAL SECURITY SPECIALIST, SENIOR	128,937.00	15,130.66	-	11,935.27	4,363.99	
	ELEC TRANSMISSION & DISTRIBUTION SUPERVISOR ELEC TRANSMISSION & DISTRIBUTION SUPERVISOR	129,963.36 148.029.00	17,063.71 22,255.89	-	9,318.90 10.483.38	1,211.82 2,106.65	
	INFORMATION TECHNOLOGY SYSTEMS ADMINISTRATOR, SR/EXP	127,083.28	17,920.24	-	8,331.03	1,526.51	
	GENERATION SUPERVISOR GENERATION WORK METHODS & PROCEDURES SPECLST, EXP	125,391.20 130.593.46	17,315.77 17,169.82	€	12,534.08	12,098.50 230.09	
	FINANCE AND RISK BUSINESS FINANCE ANALYST, PRINCIPAL	143.080.00	23.277.95	= =	4.328.72	1.703.98	
	GAS ENGR, CONSTR & OPS PLANNER, EXP	145,831.16	18,815.87	=	3,021.40	7,943.06	
	GAS ENGR, CONSTR & OPS ANALYST, EXPERT ELEC TRANSMISSION & DISTRIBUTION TECHNICAL PROJECT MANAGER, EXP/PRIN	147,710.64 163.364.96	17,211.13 31,592.15	-	-	1,301.61 23.868.95	
	SAFETY AND SHARED SERVICES (NUC) PROCUREMENT SPECIALIST - ESC	126,360.00	14,637.17	- -	2,597.21	4,056.85	
	GENERATION SUPERVISOR	149 297 66	21,373.34	97.51500	918.45	≘	
	GENERAL COUNSEL ATTORNEY INFORMATION TECHNOLOGY TECHNOLOGY ARCHITECT, PRINCIPAL	149,297.66 161,126.34	49,456.63 25,806.12	86,616.32	-	525.00 4,476.23	
	ELEC TRANSMISSION & DISTRIBUTION SUPERVISOR	140,028.30	19,865.18	=	20,014.13	=	
	GAS ENGR, CONSTR & OPS SUPER VISOR GENERAL COUNSEL CHIEF COUNSEL	121,839.65 236.858.20	15,751.38 98,244.47	161,510.93	4,940.50 4.025.00	24,404.66 1.888.22	
	GENERAL COUNSEL CHIEF COUNSEL INFORMATION TECHNOLOGY CYBER THREAT SPECIALIST, SR/EXP/PRIN	236,858.20 128,658.29	98,244.47 15,154.55	101,510.93	4,025.00 1,050.00	1,888.22 3,274.68	
	GENERATION NUC OPERATIONS INSTRUCTOR - LCNSE	165,952.46	18,630.72	=	31,007.86	-	
	ELEC TRANSMISSION & DISTRIBUTION SUPERVISOR INFORMATION TECHNOLOGY PROJECT MANAGER, SENIOR	144,418.38 131.747.64	19,956.53 15,564.36	-	15,455.69 1.409.14	817.63 5,287.34	
	ELEC TRANSMISSION & DISTRIBUTION TRAINING & SIMULATION SPECIALIST/INSTR	136,494.64	18,825.39	- -	7,942.04	15,863.47	
	ELEC STRATEGY & ASSET MANAGEMENT ENGINEER, JRNY/EXPERT	57,672.75	15,050.15	=	1,092.92	=	

ME INITIALS	OCCUPATION	BASE COMPENSATION PAYMENTS (1)	INCENTIVE PAYMENTS (2)	LONG TERM INCENTIVE PROGRAM PAYMENTS (3)	OTHER PAYMENTS (4)	EXPENSE REIMBURSEMENTS (5)	NOTES
	ELEC TRANSMISSION & DISTRIBUTION SUPERVISOR GENERATION PLANNER - FSC	126,870.14 112,708.40	17,095.84	-	65,953.57 46,313.78	4,544.44 423.94	
	SAFETY AND SHARED SERVICES SAFETY LEADERSHIP COACH, PRINCIPAL	160.518.64	29,656.30	= =	3,275.00	13,849.68	
	GENERATION SPECIALIST/SR	126,761.04	15,179.99	=	4,552.23	615.55	
	ELEC TRANSMISSION & DISTRIBUTION BUSINESS SYSTEM SPECIALIST, PRINCIPAL CUSTOMER CARE TARIFF ANALYST, PRINCIPAL	140,000.27 127,632.20	16,669.05 15,111.17	÷	5,755.45	416.09 2,568.67	
	INFORMATION TECHNOLOGY BUSINESS ANALYST, SR/EXP	131,287.50	16,431.75	<u> </u>	1,798.33	162.48	
	ELEC TRANSMISSION & DISTRIBUTION CONSTR MNGR/CONTR SPLIST/CONTR ADMIN	132,341.04	16,034.06	-	3,970.23		
	SAFETY AND SHARED SERVICES REMEDIATION, PROJECT MANAGER SR. REGULATORY AFFAIRS SUPV/MANAGER	135,500.00 62,091.06	15,061.87 19,173.98	-	929.53 1,580.00	995.46 207.84	
	INFORMATION TECHNOLOGY BUSINESS SPECIALIST, PRIN	142,314.72	24,919.95		3,500.00	805.99	
	CUSTOMER CARE SUPERVISOR	126,902.36	18,029.49	=	25.00	1,400.79	
	FINANCE AND RISK BUSINESS FINANCE ANALYST, PRINCIPAL GAS ENGR. CONSTR & OPS GAS ENGINEER. SENIOR	140,018.46 126,270.00	24,859.05 13,189.35	4,862.20	50.00 679.13	1,623.35 9.335.92	
	ELEC TRANSMISSION & DISTRIBUTION AUTOMATION ENGINEER-ESC	156,964.00	20,227.39	<u> </u>	2,265.78	1,420.43	
	INFORMATION TECHNOLOGY PROGRAMMER ANALYST, SENIOR	129,556.00	14,542.34	-		=	
	ELEC TRANSMISSION & DISTRIBUTION DISTRIBUTION OPERATIONS SPECIALIST, SR/EXP SAFETY AND SHARED SERVICES (NUC) PROCUREMENT TECH SPECLST-ESC, SR	142,782.00 80.101.00	16,920.43 15,900.54	= = = = = = = = = = = = = = = = = = = =	4,140.68 24.321.52	10,144.95	
	GAS ENGR, CONSTR & OPS SUPERVISOR	132,174.31	20,052.75	÷	7,813.82	3,124.87	
	GENERATION SUPERVISOR	138,239.50 96,207.95	21,406.78 10.870.83	Ē	29,145.40	=	
	INFORMATION TECHNOLOGY BUSINESS ANALYST, SENIOR ELEC TRANSMISSION & DISTRIBUTION SUPERVISOR	143.255.64	20,323.01	= =	14,103.06	2,552.95	
	GAS ENGR, CONSTR & OPS CONSTRUCTION MANAGER, SENIOR	81,018.54	=	=	1,982.97	6,264.07	
	INFORMATION TECHNOLOGY APPLICATION SUPPORT ANALYST GENERATION SUPERVISOR	127,878.40 144,828.54	14,733.30 20,584.05	÷	9,998.75 69.183.51	3 975 76	
	ELEC TRANSMISSION & DISTRIBUTION MANAGER	144,828.54 161,999.16	20,398.34	1,450.75	09,183.31	3,975.76 9,490.18	
	GENERATION PLANNER - ESC	78,878.90	=	-	11,960.23	· =	
	INFORMATION TECHNOLOGY MANAGER ELEC TRANSMISSION & DISTRIBUTION SUPERVISOR	168,550.64 126,053,14	30,238.10 18,244.34	5,822.04	2,961.83 17,583.67	7,255.69 5,755.03	
	HUMAN RESOURCES TECHNICAL TRAINING INSTRUCTOR	126,053.14 139,140.40	18,244.34 23,455.44	= =	17,583.67 32,173.47	29,077.22	
	ELEC TRANSMISSION & DISTRIBUTION MANAGER	161,996.16	34,142.49	=	12,884.61	12,536.36	
	SAFETY AND SHARED SERVICES MANAGER CUSTOMER CARE DIRECTOR/CHIEF	149,775.04 213.292.46	25,278.94 55,188.40	86 141 14	1,525.00 3,880.90	4,073.21 11,407.99	
	INFORMATION TECHNOLOGY PRODUCT SPECIALIST, SR/EXP	133,791.66	17,291.54	86,141.16	3,880.90 75.00	3,532.76	
	GAS ENGR, CONSTR & OPS GAS PROCESS SAFETY ENGINEER, EXP/PRIN	119,107.11	-	-	36,499.36	2,727.00	
	GAS ENGR, CONSTR & OPS MANAGER GAS ENGR, CONSTR & OPS QUALITY OPERATIONS SPECIALIST, SR/EXP	147,784.36	30,348.30 18.734.45	-	2,884.00	4,087.33	
	ELEC TRANSMISSION & DISTRIBUTION SUPERVISOR	147,784.36	10,734.43	- -	68,242.32	4,087.33	
	GENERATION MANAGER	165,757.31	24,175.36	a	68,664.59	1,197.78	
	GENERATION DIRECTOR/CHIEF GENERATION MANAGER	193,591.00 180,759.96	38,773.03 26,532.70	3,249.68	2,856.51 2,607.00	7,369.88 4,212.03	
	CUSTOMER CARE BUSINESS PROJECT MANAGER, SR/EXP/PRIN	139,868.84	12,604.55	-	160.00	2,139.08	
	FINANCE AND RISK MANAGER	137,247.46	24,324.78	3,597.86		44.93	
	ELEC TRANSMISSION & DISTRIBUTION SUPERVISOR GENERATION SUPERVISOR	133,403.37 151.159.64	18,922.32 21,007.08	- -	39,298.00 14.648.25	1,719.98 1,771.10	
	ELEC TRANSMISSION & DISTRIBUTION ENGINEER, PRINCIPAL	163,049.50	25,453.55		2,088.75	3,034.17	
	ELEC TRANSMISSION & DISTRIBUTION SUPERVISOR INFORMATION TECHNOLOGY CYBER SECURITY CONTROLS/INCIDENT	140,412.96 126.562.54	21,121.09 8,585,85	-	9,325.98	18,675.95 28.50	
	INFORMATION TECHNOLOGY CYBER SECURITY CONTROLS/INCIDENT CUSTOMER CARE MANAGER	126,562.54 128,775.06	8,585.85 15,668.35	-	2,000.00	28.50 5,503.95	
	GENERATION SUPERVISOR	147,605.04	20,519.57	÷	11,823.36	5,489.93	
	GAS ENGR, CONSTR & OPS MANAGER GENERATION HH (NUC) PROJECT MANAGER, SR - ESC	151,645.86 141,268.20	30,105.36	-	10,770.28 99,404.85	11,440.02 4,905.01	
	REGULATORY AFFAIRS CASE MANAGER, EX/PRIN	169,763.86	33,041.79	4,444.30	24,971.00	-	
	ELEC TRANSMISSION & DISTRIBUTION RELIABILITY SPECIALIST, EXPERT	144,611.84	19,134.25	, <u> </u>	3,344.82	881.29	
	ELEC TRANSMISSION & DISTRIBUTION SUPERVISOR GENERATION SUPERVISOR	131,314.34 140,776.30	17,709.08 19.957.05	-	9.105.30	5,066.25	
	ELEC TRANSMISSION & DISTRIBUTION HUMAN PERFORMANCE SPECIALIST, SENIOR	131,666.04	16,308.53	-	10,248.31	5,607.38	
	ETHICS & COMPLIANCE ETHICS OR RISK EXPERT	131,700.84	14,813.18	-	2,500.00	8,389.52	
	ELEC TRANSMISSION & DISTRIBUTION MANAGER REGULATORY AFFAIRS RATE ANALYST, PRINCIPAL	157,740.34 126,000.00	14,215.10 17,743.86	6,583.00	3.250.00	7,187.38 7,957.67	
	ELEC TRANSMISSION & DISTRIBUTION SUPERVISOR	82,419.29	2,891.53	-	18,543.35	=	
	HUMAN RESOURCES SENIOR MANAGER	171,765.11	29,844.64 28,776.81	4,352.25	25,000.00	7,312.90	
	INFORMATION TECHNOLOGY SENIOR MANAGER ELEC TRANSMISSION & DISTRIBUTION SUPERVISOR	173,242.26 87,990.02	28,776.81 18,774.37	14,486.78	27.398.05	15,025.80 2,099.27	
	GENERATION SUPERVISOR	21,450.01	-		10,635.00	-	
	GAS ENGR, CONSTR & OPS MANAGER ELEC TRANSMISSION & DISTRIBUTION SUPERVISOR	151,508.76 140.165.00	26,253.14 20,461.14	÷	6,530.88 52,739.00	2,423.38 150.71	
	ELECTRANSMISSION & DISTRIBUTION SUPERVISOR GENERATION MANAGER	140,165.00 196,390.04	20,461.14 34,431.67	8,905.33	52,739.00 18,240.00	150.71 4,811.62	
	GAS ENGR, CONSTR & OPS BUSINESS ANALYST, PRINCIPAL	162,716.64	32,717.30		228.03	-	
	HUMAN RESOURCES PRINCIPAL GAS ENGR, CONSTR & OPS SENIOR DIRECTOR	159,711.36 223.689.20	27,182.96 85,219.82	123,943.47	2,980.68 1,500.00	10,234.89 23,199.46	
	GENERATION NUC OPERATIONS INSTRUCTOR - LCNSE	154,812.50	11,248.80	123,943.47	24,729.10	-	
	ELEC TRANSMISSION & DISTRIBUTION SUPERVISOR	126,896.70	19,719.05	-	19,535.71	12,124.83	
	HUMAN RESOURCES CONSULTANT, JRNY/EXP/PRIN GAS ENGR. CONSTR & OPS DIRECTOR/CHIEF	142,390.34 176.321.56	23,974.39 35,186.81	16,376.71	5 968 86	9,403.56 6,763.08	
	REGULATORY AFFAIRS RATE ANALYST, EXPERT	130,410.80	15,414.83	· -	-	-	
	CUSTOMER CARE BUSINESS PROJECT MANAGER, SR/EXP/PRIN	153,012.20	27,131.01	2,147.11	8,287.77	846.71	
	ENTERPRISE PROGRAMS CHANGE MANAGEMENT CONSULTANT GAS ENGR, CONSTR & OPS GAS TRANSMISSION ENGINEER, EXP/PRIN	131,681.50 147,885.98	14,852.69 19,937.71	-	100.00 1,500.00	4,906.17 1,894.87	
	ELEC TRANSMISSION & DISTRIBUTION ELECTRIC STDS ENGR, SR CNSLTNG	170,208.00	22,267.47		2,082.09	1,454.08	
	GAS ENGR, CONSTR & OPS GAS FIMP ASSET SPECIALIST, EXPERT	54,105.80 134.623.04	12,980.00 19,960.99	-	2,558.38 50.776.33	7,180.46 2,586.19	
	ELEC TRANSMISSION & DISTRIBUTION SUPERVISOR ELEC TRANSMISSION & DISTRIBUTION SUPERVISOR	134,623.04 152,710.00	19,960.99 22,835.57	- -	50,776.33 38,328.79	2,586.19 352.16	
	SAFETY AND SHARED SERVICES MANAGER	144,083.34	24,661.85	=	250.00	4,965.62	
	SAFETY AND SHARED SERVICES PRINCIPAL GENERATION SUPERVISOR	157,517.36 155,544.84	27,817.12 16.811.33	2,901.50	3,626.40 23.178.03	4,462.52	
	GAS ENGR, CONSTR & OPS GAS PROGRAM MANAGER, PRINCIPAL	125,163.53	17,646.94		12,937.27	21,715.93	
	GAS ENGR, CONSTR & OPS SUPERVISOR	137,850.46	19,529.92	-	3,430.90	13,064.89	
	SAFETY AND SHARED SERVICES MANAGER GENERATION HH GENERATION PLANNER - ESC	175,175.20 117,489.12	30,983.85	8,869.56	425.00 84,250.41	2,555.45	
	ELEC TRANSMISSION & DISTRIBUTION PROJECT MANAGER ESC, SR	139,750.00	17,719.05	-	4,684.13	3,504.07	

March Marc	LAST NAME INITIALS OCCUPATION	BASE COMPENSATION PAYMENTS (1)	INCENTIVE PAYMENTS (2)	LONG TERM INCENTIVE PROGRAM PAYMENTS (3)	OTHER PAYMENTS (4)	EXPENSE REIMBURSEMENTS (5)	NOTES
ACT	INFORMATION TECHNOLOGY SUPERVISOR	146,358.96	19,706.32	-		3,598.10	
Color Colo			19,176,48	-		1.563.33	
Column C	ELEC TRANSMISSION & DISTRIBUTION METEOROLOGIST		14,900.57	=			
MORNES PROTECTION OF CONTROL CRASH SCANSON CARROLL CAR	GENERATION HH (NUC) ENGINEER, SR/PRINCIPAL - ESC ENERGY POLICY & PROCUIEMENT ENGINEER SENIOR	15,669.17 129.784.46	15 372 04				
MARCHEST TOTAL PROPERTY STREET AND ADDRESS AND ADDRE	INFORMATION TECHNOLOGY PROGRAMMER ANALYST, EXP/PRN	146,071.64	16,882.84	Ţ.,	=	-	
Column C	ELEC TRANSMISSION & DISTRIBUTION MANAGER			-		8,606.64	
METER AND SILECTION SECURITY SECURITY CO. 1. 1. 1. 1. 1. 1. 1. 1. 1. 1. 1. 1. 1.							
ON STORE CONTROL AND STORE CHANGES AND ADDRESS. CHANGES AND STORE CHANGES AND ADDRESS	SAFETY AND SHARED SERVICES PROGRAM MANAGER, EXP/PRIN	178,500.00	37,802.71	-	7,390.00		
MARCH MATERIANS 1846-01 1846-0	ELEC TRANSMISSION & DISTRIBUTION SUPERVISOR GAS ENGR CONSTD & ODE DROJECT MANAGER BESINGE ESC SP			=			
Column C	GENERATION SUPERVISOR			=			
Company Comp	CUSTOMER CARE PROGRAM MANAGER, SR/EXP/PRIN			27 440.05		1,615.21	
MARKET MANAGEMENT AND				27,418.86		1 414 45	
ADMINISTRATION CONTRACTOR CONTR	ELEC TRANSMISSION & DISTRIBUTION ENGR-PRJ ENGG,SR CNSLTNG	170,208.00	19,708.95	-	3,187.83	890.17	
### STATES CONTROLLED AND STATES				=			
REST TRANSCROOM AS INSTRUMENT AND ANALYZE REST TRANSCROOM AS INSTRUMENT OF APPLICATION STORYMAN AS A PARTICULAR STORYMAN				- -			
EBS. TRANSMERION CONTROLLED STREETING CONTROLLED 1,045.00 1,	ELEC TRANSMISSION & DISTRIBUTION SENIOR MANAGER	160,087.04	37,041.32			-	
GAS-PORT CHARGE AT SAMAGUE 1,500	CUSTOMER CARE MANAGER FI ECTR ANMISSION & DISTRIBUTION GIS APPLICATION ENGINEER			3,725.05			
GENERATION SETTINUSCO. GEORGE MUTUAN STREET, COLUMN MACAGES MUTUAN	GAS ENGR, CONSTR & OPS MANAGER	160,705.20	37,291.42	15,861.30		7,157.68	
GENERATIVE AND COLUMN AUTORS - ECCES FOR COLUMN TO TECHNOLOGY SELECTION DESCRIPTION DESCRIPTION AND AUTORS - COLUMN AUTORS -				7,770.42			
STORMATTER TERROR OF STORM MANAGES 17,000 20,000 1,900				-		1,082.47	
MARCH CROWNER APPENDED (ADVITABLE ORDERINATION) (SECTION)	INFORMATION TECHNOLOGY SENIOR MANAGER	177,467.30	28,701.50	3,597.86		5,576.93	
HIMAN SEGNES CRANGE AUTH FRENCH 12,000 2,000 4,693 1,000 4,693 1,000 1	INFORMATION TECHNOLOGY SOLUTIONS ENGINEER, SREXP/PRIN CAS ENGE, CONSETS, 6.00E CAS SYSTEM COOLDINATOR, BREYN		8,675.18	€	14.025.27	- 62.76	
SEMENTIFIC PROJECTION FOR PROJECTION 1,000 1,0							
DOMEST PRICES APPOSITED MANAGER 134.05 17.05 1				4,352.25		51,117.44	
### STRATUTY ASSET MANAGEMENT FORM, SEEDY BUT 1, 200-20. **REAL STRATUTY ASSET MANAGEMENT FORM, SEEDY BUT 1, 200-20. **REAL STRATUTY ASSET MANAGEMENT SEEDY BUT 1, 200-20. **REAL STRATUTY SEED M				-		-	
December	ELEC STRATEGY & ASSET MANAGEMENT ENGR, SR/EXP			= = = = = = = = = = = = = = = = = = = =		799.04	
MINDAMATINE PERIORICAL 10,125.4 2,570.00 1,000.00 147.70	SAFETY AND SHARED SERVICES MANAGER		31,941.90	74,954.41	2,668.09		
CONSTRUCTION STRUCTURES 10,100 10				-	1.000.00		
### 145- TRANSMISSION & DESTRUCTION POLICY BILL PROPERLY SANCREE 13,30.56 1,796.90 1,205.70	GENERATION SUPERVISOR	142,141.70	10,126.05	Ţ.,	25,739.28	417.70	
NORDEATRY TICTORICACY RESINES AGENTECT SERVENCIME 1000144 32,86177 - 1,154.00 12,260.00 CRIMINATION NOT CONTRACT ACTIONS PROVINCIAL LANGE SERVENCIME 12,461.10 1,045.11	HUMAN RESOURCES MANAGER		26,303.95	-			
EXTERNAL AFFARES & PRILLEY COMMUNICATIONS SEP. PRINCIPAL GAS DEGR. CONTER A DES MANAGES GAS	ELEC TRANSMISSION & DISTRIBUTION INDUSTRIAL POWER ENGINEER INFORMATION TECHNOLOGY BUSINESS ARCHITECT SR/PRINCIPAL		32.863.97	-			
GAS ENIGL CONSTR. 60 OF MANAGER GAS ENIGL CONSTR. 60 OF MANAGE	EXTERNAL AFFAIRS & PUBLIC POLICY COMMUNICATIONS REP, PRINCIPAL	127,998.58	17,798.99	-	4,299.70	1,581.10	
GAS ENGR, CONSTR. 6 OF DIRECTROCKERP ASSOCIATION CONTRACTOR STREET CONTRACTOR CONTRACTO				€			
GASENER, CONSTR. & OF SPECIALIST, SREEP NORMARDY INTERNACION, EXPERIM 1, 124, 10 1, 124	GAS ENGR, CONSTR & OPS DIRECTOR/CHIEF	174,083.20	35,263.34	38,115.53		17,095.33	
NICEMATON TELINOLOGY STEPHYSOR GENERATION STEPHYSOR	GAS ENGR, CONSTR & OPS SPECIALIST, SR/EXP	125,219.04	14,477.20	· -			
CENTRATION SUPERVISION 1907 190	INFORMATION TECHNOLOGY RISK ADVISOR, EXP/PRIN INFORMATION TECHNOLOGY SUPERVISOR					<u> </u>	
GAS ENRIC CONSTR & OF GAS FRIME PENGENES, SENDRY GAS ENRIC CONSTR & OF GAS FRIME PENGENES, SENDRY GAS ENRIC CONSTR & OF GAS FRIME PENGENES, SENDRY GAS ENRIC CONSTR & OF GAS FRIME PENGENES, SENDRY GAS ENRIC CONSTR & OF GAS FRIME PENGENES, SENDRY GENERAL COURSE & CO	GENERATION SUPERVISOR	158,333.46	24,495.34	-	10,070.88		
GAS ENGR. CONSTR & ORS GAS PROGRAM MANAGER, EXPIRET ELECT LANSWISSION & DESTRIBUTION SUPERVISOR ELECT LANSWISSION & DESTRIBUTION SUPERVISOR BASE OF THE CONSTR & ORS GAS PROGRAM MANAGER, EXPERP IN HAS 21.4 14.849.23 2.47.11 8018.25 AND ROBART TO TECHNOLOGY SOLUTIONS ERGNEES, SEEXP PRIN HAS 21.4 14.849.27 2.47.11 8018.25 ELECT LANSWISSION & DESTRIBUTION BUSINESS ANALYST, SENOR CISTOMER CARE FRINCIPAL GENERAL COUNSEL ATTORNEY CISTOMER CARE FRINCIPAL GENERAL COUNSEL ATTORNEY CISTOMER CARE TRAITER ANALYST, EXPIRER HAD 20.40 21.00.88 - 9.668.00 2.761.70 CISTOMER CARE STRATEGE ANALYST, EXPIRER HAD 20.40 21.00.88 - 9.668.00 2.761.70 CISTOMER CARE STRATEGE ANALYST, EXPIRER HAD 20.40 21.00.88 - 9.668.00 2.761.70 CISTOMER CARE STRATEGE ANALYST, EXPIRER HAD 20.40 21.00.88 - 9.668.00 2.761.70 CISTOMER CARE STRATEGE ANALYST, EXPIRER HAD 20.40 21.00.88 - 9.668.00 2.761.70 CISTOMER CARE STRATEGE ANALYST, EXPIRER HAD 20.40 21.00.88 - 9.668.00 2.761.70 CISTOMER CARE STRATEGE ANALYST, EXPIRER HAD 20.40 21.00.88 - 9.668.00 2.761.70 CISTOMER CARE STRATEGE ANALYST, EXPIRER HAD 20.40 21.00.88 - 9.668.00 2.761.70 CISTOMER CARE STRATEGE ANALYST, EXPIRER HAD 20.40 21.00.88 - 9.668.00 2.761.70 CISTOMER CARE STRATEGE ANALYST, EXPIRER CISTOMER CARE STRATEGE ANALYST, EXPIRER HAD 20.40 21.00.88 - 9.668.00 2.761.70 CISTOMER CARE STRATEGE ANALYST, EXPIRER HAD 20.40 21.00.88 - 9.668.00 2.761.70 CISTOMER CARE STRATEGE ANALYST, EXPIRER HAD 20.40 21.00.88 - 9.668.00 2.761.70 CISTOMER CARE STRATEGE ANALYST, EXPIRER HAD 20.40 21.00.88 - 9.668.00 2.761.70 CISTOMER CARE STRATEGE ANALYST, EXPIRER HAD 20.40 21.00.88 - 9.668.00 2.761.70 CISTOMER CARE STRATEGE ANALYST, EXPIRER HAD 20.40 21.00.88 - 9.668.00 2.761.70 CISTOMER CARE STRATEGE ANALYST, EXPIRER HAD 20.40 21.00.88 - 9.668.00 2.761.70 CISTOMER CARE STRATEGE ANALYST, EXPIRER HAD 20.4				€			
ELECTE CHANSMISTON & DETRIBUTION SUPERINDED 13,802.36 13,905.25 2,147.11 3,000.25 3,145.25 3,456.90 ELECTEC CHANGER PRINCIPAL 13,000.25 2,147.11 2,100.24 74,457 ELECTEC CHANGER 2,000.25 2,000.25 2,000.25 2,000.25 ELECTEC CHANGER 2,000.25 2,000.25 2,000.25 2,000.25 CENTRAL COLUMBEL ATTORNEY 2,000.25 2,000.25 2,000.25 2,000.25 2,000.25 CENTRAL COLUMBEL ATTORNEY 2,000.25 2,000.25 2,000.25 2,000.25 2,000.25 CENTRAL COLUMBEL ATTORNEY 2,000.25 2,000	GAS ENGR, CONSTR & OPS GAS PROFERM ENGINEER, SENIOR GAS ENGR, CONSTR & OPS GAS PROGRAM MANAGER, EXPERT			-			
NORMATION TECHNOLOGY SOLUTIONS ERGNEER, SERENPRIN BLE TRANSMISSION DESTRUCTION BUSINESS ANALYST, SENOR BLE TRANSMISSION AD STREET CONTROLL BLE	ELEC TRANSMISSION & DISTRIBUTION SUPERVISOR			-			
ELECTRANSMISSION & DISTRIBUTION BISNIESS ANALYST, SENIOR ELECTRACKONINEER 43.40.20 GENERAL COLNISER GENERAL COLNIS COLNIS COLNIS COLNIS COLNIS COLNIS GENERAL COLNIS COLNIS COLNIS COLNIS COLNIS COLNIS COLNIS COLNIS GENERAL COLNIS COLNIS COLNIS COLNIS COLNIS COLNIS COLNIS COLNI				2 147 11	8,018.35		
GENERAL COUNSEL ATTORNEY CUSTOMER CARE PRINCIPAL GENERAL COUNSEL ATTORNEY CUSTOMER CARE STRUTCH STRUTC	ELEC TRANSMISSION & DISTRIBUTION BUSINESS ANALYST, SENIOR	83,853.00		2,147.11	2,198.24		
CUSTOMER CAME PRINCIPAL GENERAL COUNSEL ATTORNEY GENERAL			-	-	696.96	-	
GENERAL COUNSEL ATTORNEY CUSTOMER CARE STRATEGE ANALYST, EXDPRIN AMETY AND SHARED SERVICES SENIOR MANAGER ELEC ENSIRES AND PERSONNER MANAGER SERVICES LAND PLANNER, SENIOR ELEC ENSIRES AND PERSONNER MANAGER MANAGER ELEC ENSIRES AND PERSONNER MANAGER SERVICES LAND PLANNER, SENIOR ELEC ENSIRES AND PERSONNER MANAGER MANAGER MANAGER ELEC ENSIRES AND PERSONNER MANAGER ELEC ENSIRES ENDOR MANAGER ELEC ENSIRES	GENERAL COUNSEL ATTORNEY CUSTOMER CARE PRINCIPAL			130,560.36	225 00	4,401.69 7,991.30	
SAFETY AND SHARED SERVICES SENOR MANAGER 116.2096 1178.2296 115.715.48 115.2104 115.715.48 115.2104 115.715.48 115.2104 115.715.48 115.2104 115.715.48 115.2104 115.715.48 115.2104 115	GENERAL COUNSEL ATTORNEY	122,694.40	21,303.88	÷	9,668.80	2,761.70	
ELEC BUSINESS AND PERFORMANCE MIST SENIOR MANAGER 182,210.44 36,411.08 - 22,302.60 1,748.24 ELEC TRANSMISSION DE DISTRIBUTION DE DISTRIBUTION DE DETO MANAGER, SELECT PARASHALS AND LA DISTRIBUTION DE LOT MANAGER, SENOR 12,480.00 15,395.2 - 17,641.10 7,998.81 ELEC TRANSMISSION DE DISTRIBUTION DE LOT MORE CAPE PROVIDE PARASHALS AND LA DISTRIBUTION DE LOT MORE CAPE PROVIDE PARASHALS AND LA DISTRIBUTION DE LOT MORE CAPE PROVIDE PARASHALS AND LA DISTRIBUTION DE LOT MORE CAPE PROVIDE PARASHALS AND LA DISTRIBUTION DE LOT MORE CAPE PARASHALS				11 400 75			
ELEC TRANSMISSION & DISTRIBUTION FIELD TRANING COORDINATOR, SR/EXP 115,715.48 18,464.35 - 4,962.02 50,061	ELEC BUSINESS AND PERFORMANCE MGMT SENIOR MANAGER	182,210.04		11,488.75	22,302.60		
CUSTOMER CARE PRODUCT MANAGER, SEXEPYEND SAFETY AND SHARED SERVICES LAND PLANNER, SENOR 13,480.00 15,339.52 - 17,641.10 7,989.81 ELEC TRANSMISSION & DISTRIBUTION DIRECTORCHIEF 19,1815.50 11,747.90 68,18.66 5,104.44 8,962.32 ELEC TRANSMISSION & DISTRIBUTION SUPERVISOR 136,301.66 22,054.10 12,841.84 1,832.04 GAS ENGE, CONSTR & OFS DIRECTORCHIEF GENERATION INSTRUCTOR GENERATION INSTRUCTOR GENERATION SURFEWER GAS ENGE, CONSTR & OFS DIRECTORCHIEF GAS ENGE, CONSTR & OFS DIRECTO	ELEC TRANSMISSION & DISTRIBUTION FIELD TRAINING COORDINATOR, SR/EXP	115,715.48	18,464.35	-	4,962.02		
SAFETY AND SHARED SERVICES LAND PLANNER, SENIOR 124,480,00 15,33,952 17,611,10 7,999,81 ELEC TRANSMISSION & DISTRIBUTION SUPERVISOR 19,815.50 51,747,90 68,518.66 5,104.44 18,32,04 GAS ENGR. CONSTR & OPE SORE CONTRECTEDE 180,287.04 31,491.69 56,21,17 50,411.44 18,32,04 GAS ENGR. CONSTR & OPE SORE FOR CONTRECT EXPERIOR 173,42,34 30,265.20 10,175.55 3,500.00 3,840,26 ENERGY POLICY & PROCUREBRENT COMPL CONTRACT EXPERIOR 12,419.50 14,516.97 2,908.91 44,507 ELEC TRANSMISSION & DISTRIBUTION SUPERVISOR 19,556.89 18,16.97 2,908.91 44,507 ELEC TRANSMISSION & DISTRIBUTION SUPERVISOR 19,556.89 18,16.97 2,908.91 44,507 ELEC TRANSMISSION & DISTRIBUTION SUPERVISOR 19,556.89 18,16.97 2,908.91 44,507 ELEC TRANSMISSION & DISTRIBUTION SUPERVISOR 19,556.89 18,16.97 2,908.91 44,507 ELEC TRANSMISSION & DISTRIBUTION SUPERVISOR 19,556.89 18,16.97 2,908.91 44,507 ELEC TRANSMISSION & DISTRIBUTION SUPERVISOR 19,556.89 18,153.77 1,805.45 6,538.48 GAS ENGR. CONSTR & OPE SUPERVISOR 13,514.54 15,255.92 2,007.49 CUSTOMER CARE ENNIOR STRUCTOR 18,153.77 1,805.45 6,538.48 GAS ENGR. CONSTR & OPE SUPERVISOR 13,679.69 15,704.59 4,500.00 5,63.43 HUMAN RESOURCES LABOR RELATIONS SPECIALIST, SREXP 10,002.84 2,987.735 4,352.25 5,362.75 4,711.85 ELEC TRANSMISSION & DISTRIBUTION SUPERVISOR 14,597.84 24,112.75 4,968.00 1,968.00 1,968.00 GAS ENGR. CONSTR & OPE SUPERVISOR 18,999.60 19,996.60 2,296.60 2,296.60 ELEC TRANSMISSION & DISTRIBUTION SUPERVISOR 18,999.60 1,989.60 2,296.60 2,296.60 ELEC TRANSMISSION & DISTRIBUTION SUPERVISOR 16,600.00 2,483.49 1.260.00 1,985.34 ELEC TRANSMISSION & DISTRIBUTION SUPERVISOR 16,600.00 2,483.49 1.260.00 1,985.34 ELEC TRANSMISSION & DISTRIBUTION SUPERVISOR 16,600.00 2,483.49 1.260.00 1,985.34	GENERATION SUPERVISOR CUSTOMER CARE PRODUCT MANAGER SR/FXP/PRN			- -	59,762.50	387 18	
ELEC TRANSMISTON & DISTRIBUTION SUPERVISOR 136,301.66 22,054.10	SAFETY AND SHARED SERVICES LAND PLANNER, SENIOR	132,480.00	15,339.52	-		7,989.81	
GAS ENGR, CONSTR & OPS DIRECTOR-CHIEF GENERATION NUC OPERATIONS INSTRUCTOR - LCNSE GENERATION NUCL OPERATION SERVENT AND GAS ENGREDIAN - CONSTRUCTOR - CONSTRUCTOR - CONSTRUCTOR - CONSTRUCTOR	ELEC TRANSMISSION & DISTRIBUTION DIRECTOR/CHIEF			68,518.66			
GAS ENGR, CONSTR & OPS GAS IM ENGINEER, PRINCIPAL ENERGY POLICY & PROCULTEMENT COMPL CONTRACT EXPPRIN 113,414 20,263.32 - 5,00.0 18,00.0 FINANCE AND RISK FINANCIAL ANALYST, EXPPRIN 124,959.50 14,516.97 - 2,908.91 44,507 ELECT RANSMISSION & DISTRIBUTION SUPERVISOR 99,566.89 18,401.04 - 3,570.67 13,556.80 GENERATION INSTRUCTOR CUSTOMER CARE ANALYST, IRNYSREAPRIN 39,478.70 18,155.71 - 1,895.45 6,538.48 GAS ENGR, CONSTR & OPS SUPERVISOR 139,478.70 18,155.71 - 1,895.45 6,538.48 GAS ENGR, CONSTR & OPS SUPERVISOR 130,679.69 15,704.59 - 4,500.0 5,533.43 HUMAN RESOURCES LABOR RELATIONS SPECIALIST, SREXP 17,121.93 10,099.54 - 3,202.85.1 33.96 CUSTOMER CARE SENIOR MANAGER 15,799.69 15,704.59 14,515.71 - 4,352.25 5,362.75 4,571.85 ELECT RANSMISSION & DISTRIBUTION SUPERVISOR 15,000.84 29,877.35 4,352.25 5,362.75 4,571.85 ELECT RANSMISSION & DISTRIBUTION SUPERVISOR 15,000.84 29,877.35 4,352.25 5,362.75 4,571.85 ELECT RANSMISSION & DISTRIBUTION SUPERVISOR 16,500.84 145,972.84 24,112.57 - 4,510.64 34,41.39 SAFETY AND SHARED SERVICES SUPERVISOR 16,500.85 15,740.40 16,721.72 - 4,510.64 34,41.39 SAFETY AND SHARED SERVICES SUPERVISOR 18,500.90 14,81.90 16,721.72 - 8,89.36 2,925.67 CUSTOMER CARE DIRECTOR-CHIEF 18,500.90 14,81.90 14,851.90 14,851.90 14,961.9	ELEC. IRANSMISSION & DISTRIBUTION SUPERVISOR GAS ENGR. CONSTR. & OPS DIRECTOR/CHIEF			56,121.17			
FINANCE AND RISK FINANCIAL ANALYST, EXPPRIN 124,959.50 14,516.97 1,265.80 1,466.77 1,256.80 1,466.77 1,256.80 1,466.77 1,256.80 1,466.77 1,256.80 1,466.77 1,256.80 1,466.77 1,256.80 1,466.77 1,256.80 1,466.77 1,256.80 1,466.77 1,256.80 1,466.77 1,256.80 1,466.77 1,256.80 1,46	GAS ENGR, CONSTR & OPS GAS IM ENGINEER, PRINCIPAL			10,175.55			
ELECT RANNISSION & DISTRIBUTION SUPERVISOR 99,566.89 18,401,04 3,570.67 1,256.80							
CUSTOMER CARE ANALYST, JRNY/SREVPRIN GAS ENGE, CONSTR & OPS SUPERVISOR 136,779.69 15,704.99 1,21.93 10,039.54 1,321.93 10,039.54 1,321.93 10,039.54 1,321.93 10,039.54 1,321.93 10,039.54 1,321.93 10,039.54 1,321.93 1,321	ELEC TRANSMISSION & DISTRIBUTION SUPERVISOR	99,566.89	18,401.04	-	3,570.67		
GAS ENGR, CONSTR & OPS SUPERVISOR 136,779.69 15,709.69 15,701.9				-			
HUMAN RESOURCES LABOR RELATIONS SPECIALIST, SREXP 71, 221,93 10,09,54 29,877.35 4,352.25 5,362.75 4,51,85 ELEC TRANSMISSION & DISTRIBUTION SUPERVISOR 148,519.86 19,029.65 ELEC TRANSMISSION & DISTRIBUTION SUPERVISOR 148,519.86 19,029.65 15,0347.04 16,721.72 1,986.02 28,280.41 1,226.00 185,548 GENER, CONSTR & OPS SUPERVISOR 150,347.04 16,721.72 28,280.41 1,226.00 185,548 GENERATION NUC OPERATIONS INSTRUCTOR - LCNSE 165,000.00 24,849.89 1-2,157.28 1,1605.02 1,855.48 GENERATION NUC OPERATIONS INSTRUCTOR - LCNSE 12,669.92 15,715.05 15,	CUSTOMER CARE, ANALYSI, JANYISK/EX/PRIN GAS ENGR. CONSTR & OPS SUPERVISOR	139,478.70 136,779.69		-			
ELEC TRANSMISSION & DISTRIBUTION SUPERVISOR 145,927.84 24,112.57 49,168.40 3,441.39	HUMAN RESOURCES LABOR RELATIONS SPECIALIST, SR/EXP	71,321.93	10,039.54	÷	32,028.51	33.96	
SAFETY AND SHARED SERVICES SUPERVISOR				4,352.25			
GAS ENGR, CONSTR & OPS SUPERVISOR 15,047.04 16,721.72 182,979.50 21,986.02 28,280.41 12,256.00 13,986.35 ELEC TRANSMISSION & DISTRIBUTION SUPERVISOR 165,000.00 24,834.98 165,000.00 24,834.98 165,000.00 24,834.98 165,000.00 24,834.98 165,000.00 24,834.98 17,165.02 18,554.88 18,600.00 28,280.41 18,256.00 18,554.88 18,600.00 28,280.41 18,554.88 18,600.00 28,280.41 18,600.00 18,554.88 18,600.00 18,554.88 18,600.00 18	ELEC. I ANNOMISSION & DISTRIBUT IN SUPERVISOR SAFETY AND SHARED SERVICES SUPERVISOR			= =		3,441.39	
ELEC TRANSMISSION & DISTRIBUTION SUPERVISOR 165,000.00 24,834 98 - 11,695.02 1,855.48 GENERATION NUC OPERATIONS INSTRUCTOR - LCNSE 164,691.50 21,157.28 - 18,440.00 7,143.44 GAS ENGR, CONSTR & OPS SUPERVISOR 125,669.92 15,715.05 - 9,138.93 5,690.49 EXTERNAL AFFAIRS & PUBLIC POLICY MANAGER 137,818.06 22,785.00 14,083.37 1,500.00 12,913.11 GENERATION (DUC) WORK WEEK MANAGER - ESC/SR 157,714.01 17,354.86 - 2,095.00 42,75	GAS ENGR, CONSTR & OPS SUPERVISOR	150,347.04	16,721.72	-	889.36		
GENERATION NUC OPERATIONS INSTRUCTOR - LCNSE 164,691.50 21,157.28 - 18,440.00 7,143.44 GAS ENGR, CONSTR & OPS SUPERVISOR 125,669.92 15,715.05 - 9,138.93 5,904.99 EXTERNAL AFFAIRS & PUBLIC POLICY MANAGER 137,818.06 22,785.00 14,083.7 1,500.00 12,913.11 GENERATION (DUIC) WORK WEEK MANAGER = SECSR 157,714.01 17,354.86 - 25,095.00 42,75	CUSTOMER CARE DIRECTOR/CHIEF FI FG TRANSMISSION & DISTRIBITION SUBEDVISOR			28,280.41			
GAS ENGR, CONSTR & OPS SUPERVISOR 125,669,92 15,715.05 - 9,138.93 5,690,49 EXTERNAL AFFERIS & PUBLIC POLICY MANAGER 137,318.06 22,785.00 14,083.7 1,500.00 12,913.11 GENERATION (NUC) WORK WEEK MANAGER - ESC/SR 15,714.01 17,354.86 - 25,095.00 42,75	GENERATION NUC OPERATIONS INSTRUCTOR - LCNSE	164,691.50	21,157.28	- -	18,440.00	7,143.44	
GENERATION (NUC) WORK WEEK MANAGER - ESC/SR 157,714.01 17,354.86 25,095.00 42.75	GAS ENGR, CONSTR & OPS SUPERVISOR			.,			
ELEC TRANSMISSION & DISTRIBUTION PROJECT MANAGER ESC, SR 152,970.00 18,152.30 - 14,876.98 7,065.47	EXTERNAL AFFAIRS & PUBLIC POLICY MANAGER GENERATION (NUC) WORK WEEK MANAGER - FSC/SR			14,083.37			
	ELEC TRANSMISSION & DISTRIBUTION PROJECT MANAGER ESC, SR			-			

LAST NAME INITIALS	OCCUPATION	BASE COMPENSATION PAYMENTS (1)	INCENTIVE PAYMENTS (2)	LONG TERM INCENTIVE PROGRAM PAYMENTS (3)	OTHER PAYMENTS (4)	EXPENSE REIMBURSEMENTS (5)	NOTES
	ELEC TRANSMISSION & DISTRIBUTION DISTRIBUTION TECHNICIAN ELEC TRANSMISSION & DISTRIBUTION ATS ENGINEER SR/EXP/PRIN	130,104.02 145.892.64	15.691.73	₹	29,469.23	1,984.55 6,009.91	
	REGULATORY AFFAIRS ANALYST, EXPERT	127,366.96	14,760.00	- -	789.64	0,009.91	
	INFORMATION TECHNOLOGY TECHNOLOGY ARCHITECT, PRINCIPAL	164,916.05	31,892.12	12,690.23	-	34,495.92	
	INFORMATION TECHNOLOGY PROGRAMMER ANALYST, EXP/PRN INFORMATION TECHNOLOGY PROGRAMMER ANALYST, EXP/PRN	137,017.69 135,044.51	19,247.90 16,673.07	=	11,499.94 1,500.00	553.00 264.90	
	EXTERNAL AFFAIRS & PUBLIC POLICY CHANNEL/USER MKTG MANAGER, EX/PRIN	137,142.64	22,979.36	-	1,500.00	1,325.23	
	ELEC TRANSMISSION & DISTRIBUTION ELECTRIC DISTRIBUTION ENGINEER	136,668.00	15,824.69	-	5,256.00	908.58	
	ELEC TRANSMISSION & DISTRIBUTION PROJECT MANAGER ESC, SR ELEC TRANSMISSION & DISTRIBUTION SUPERVISOR	152,970.00 24,789.16	17,709.57 21,615.81	-	3,984.95 21,682.08	5,512.26 869.02	
	ELEC TRANSMISSION & DISTRIBUTION SUPER VISUR ELEC TRANSMISSION & DISTRIBUTION MANAGER	119,866.50	18,278.85		21,002.00	5,202.59	
	ELEC TRANSMISSION & DISTRIBUTION SUPERVISOR	157,650.96	23,714.05	-	38,824.94	· -	
	GENERATION SUPER VISOR GAS ENGR, CONSTR & OPS MANAGER	129,878.80 157,589.82	18,352.12 29,320,54	-	50,110.97 3.144.40	611667	
	ELEC TRANSMISSION & DISTRIBUTION SUPERVISOR	133,249.96	18,790.21		41,147.84	20,012.42	
	SAFETY AND SHARED SERVICES SUPERVISOR	135,789.12	15,786.92	-	5,344.59	15,080.52	
	ELEC TRANSMISSION & DISTRIBUTION INDUSTRIAL POWER ENGINEER ELEC TRANSMISSION & DISTRIBUTION DIRECTOR/CHIEF	134,679.52 209.709.00	59,033,70	136,679.92	129,314.97 28,239,60	9,055.59 17,270.16	
	ELEC TRANSMISSION & DISTRIBUTION MANAGER	155,000.04	22,700.98	-	13,240.44	8,296.23	
	GENERATION SUPERVISOR	153,432.54	21,754.61	-	56,024.71	10,966.87	
	SAFETY AND SHARED SERVICES LAND PLANNER, SENIOR CORP SVCS/STRATEGY PRINCIPAL	131,708.00 169,723.16	14,686.65 36,870.41	7,763.70	1,563.77 120.00	2,564.88	(6)
	INFORMATION TECHNOLOGY COMPLIANCE, SR/PRIN	163,897.50	26,163.98	4,069.80	50.00	1,709.31	(0)
	GAS ENGR, CONSTR & OPS CONSTRUCTION MANAGER, EXPERT	141,029.54	15,318.85	-	33,609.52	660.98	
	CUSTOMER CARE PROGRAM MANAGER, SR/EXP/PRIN GAS ENGR CONSTR & OPS MANAGER	135,349.86 186 988 70	17,429.20 38 338 82	7.509.95	4,500.00 400.00	4 207 91	
	ELEC TRANSMISSION & DISTRIBUTION BUSINESS SYSTEM SPECIALIST, PRINCIPAL	168,713.80	27,110.75	-	-	7,873.05	
	INFORMATION TECHNOLOGY ENGAGEMENT MANAGER, SR/EXP/PRIN	124,842.43	14,649.10	-	1,803.72	5,043.76	
	SAFETY AND SHARED SERVICES LAND PLANNER, PRINCIPAL ELEC TRANSMISSION & DISTRIBUTION PRINCIPAL	144,276.00 136,914.20	16,706.31 21,847.82	1	2,560.16 75.00	3,548.39 11,013.35	
	HUMAN RESOURCES SPECIALIST/ANALYST/PM, PRN	155,000.00	29,926.64	€	1,000.00	7,037.03	
	GAS ENGR, CONSTR & OPS GAS TRANSM INTERCONNECTION MGR, EXP	128,645.84 137,564.50	15,870.50	-	1,873.22 51,594.51	457.93	
	ELEC TRANSMISSION & DISTRIBUTION SUPERVISOR GENERATION SUPERVISOR	137,364.50	18,547.53		61.874.29	399.90	
	INFORMATION TECHNOLOGY SUPERVISOR	122,389.83	15,482.07	-	7,000.00	2,061.86	
	GENERATION (NUC) ADVISING ENGINEER, SENIOR - ESC SAFETY AND SHARED SERVICES SUPERVISOR	74,940.00 123.141.10	17,371.85 17.882.05	₹	25,486.34 3,475.35	4,934.65 7.752.55	
	INFORMATION TECHNOLOGY SUPERVISOR	123,141.10	20.600.16	-	3,475.35 4,568.99	7,752.55 17.986.08	
	ELEC TRANSMISSION & DISTRIBUTION SUPERVISOR	130,500.00	18,697.11	€	58,189.52	16,041.54	
	GENERATION PRJ ENGINEER-ESC, SR INFORMATION TECHNOLOGY PLANNING ANALYST, EXPERT	137,096.00 126,323.82	17,670.62 18,520.24	₹	801.38 50.00	19,921.62 1,081.53	
	ENERGY POLICY & PROCUREMENT ENERGY COMPLIANCE & REPORTING ANALYST, P	159,256.14	31,377.03	4,444.30	225.00	845.00	
	ELEC TRANSMISSION & DISTRIBUTION PROJECT MANAGER ESC	133,308.00	7,384.31	-	2,818.36	3,126.50	
	HUMAN RESOURCES MANAGER INFORMATION TECHNOLOGY APPLICATIONS OPS ANALYST, SR-ESC	170,018.96 133.687.50	30,303.89 16,761.69	10,175.55	7,290.48 2,941.50	1,704.98 277.30	
	EXTERNAL AFFAIRS & PUBLIC POLICY DIRECTOR/CHIEF	224,951.66	62,174.09	68,569.21	2,941.30	10,622.74	
	HUMAN RESOURCES GENERALIST, PRINCIPAL	152,063.04	31,403.10	8,587.25	1,600.00	-	
	GENERATION HH (NUC) ENGINEER, ADVISING SR/PRIN - ESC GAS ENGR, CONSTR & OPS BUSINESS PROCESS ANALYST, PRINCIPAL	150,944.32 158,587.16	32,041.03	3,249.68	21,649.08 21,044.65	9,349.89	
	INFORMATION TECHNOLOGY PRINCIPAL	188,462.04	38,790.22	4,608.45	14,980.79	2,468.17	
	ELEC TRANSMISSION & DISTRIBUTION SUPERVISOR	162,191.96	23,557.50		3,960.68	1,876.82	
	GAS ENGR, CONSTR & OPS SENIOR MANAGER GAS ENGR, CONSTR & OPS MANAGER	195,668.16 167,550.36	39,926.57 32,548.21	28,737.94 10,175.55	4,969.32 16,647.04	10,332.62 12.794.99	
	GAS ENGR, CONSTR & OPS QUALITY OPERATIONS SPECIALIST, SR/EXP	131,988.86	14,827.39	=	-	9,271.28	
	GAS ENGR, CONSTR & OPS SPECIALIST, PRIN	93,809.65 133.792.80	29,210.84	2,147.11	20,272.24	2,440.26	
	ELEC TRANSMISSION & DISTRIBUTION INDUSTRIAL POWER ENGINEER GENERATION (NUC) ADVISING ENGINEER, SENIOR - ESC	155,792.80 156,130.00	17.354.63	-	201.40 6.884.25	9.788.37	
	ENERGY POLICY & PROCUREMENT GAS TRADER, SR/EXP	128,278.96	16,226.39	-	100.00	594.68	
	CUSTOMER CARE DIRECTOR/CHIEF SAFETY AND SHARED SERVICES PROJECT ARCHITECT	215,100.54	51,691.23	97,398.28	6,937.26 295.65	3,507.59	
	ELEC TRANSMISSION & DISTRIBUTION SUPERVISOR	136,668.00 89,500.71	9,042.68 21,401.06		159,767.22		
	ELEC TRANSMISSION & DISTRIBUTION SUBSTATION ENGR-PRJ ENGG, SR	143,106.00	15,781.52	-	10,611.12	2,985.66	
	GENERAL COUNSEL ATTORNEY ELEC TRANSMISSION & DISTRIBUTION SUPERVISOR	192,688.04 135,778.34	74,145.85 9,829.37	87,067.97	494.90 35,111.67	1,949.28 11,021.37	
	SAFETY AND SHARED SERVICES CULTURAL RESOURCE SPECIALIST	126,360.00	8,346.30	-	16,556.27	3,446.48	
	INFORMATION TECHNOLOGY SUPERVISOR	-	12,854.70	-	3,486.35	- 0.075.00	
	HUMAN RESOURCES MANAGER INFORMATION TECHNOLOGY SUPERVISOR	168,919.96 129,537.20	29,938.19 17.441.45	22,760.69	789.64 4.393.20	9,875.00 9,413.89	
	ELEC TRANSMISSION & DISTRIBUTION BUSINESS SYSTEM SPECIALIST, EXPERT	121,664.88	15,610.33	-	1,275.00	6,187.55	
	ELEC TRANSMISSION & DISTRIBUTION SUPERVISOR HUMAN RESOURCES SENIOR MANAGER	134,464.29 139,093.30	16,230.35	=	88,076.26 2.311.17	6,836.00 539.03	
	ELEC TRANSMISSION & DISTRIBUTION SUPERVISOR	132,089.60	10,230.33		24.373.89	4,698.16	
	GAS ENGR, CONSTR & OPS SUPERVISOR	134,740.70	21,577.45	-	42,697.98	=	
	INFORMATION TECHNOLOGY PROGRAMMER ANALYST, SENIOR HUMAN RESOURCES GENERALIST. PRINCIPAL	76,325.73 143,022,94	24 485 46	=	800.00 4.471.81	454.38 426.22	
	FINANCE AND RISK MANAGER	140,000.04	22,321.13	-	2,725.00	417.60	
	HUMAN RESOURCES MANAGER	159,650.00	30,873.77	-	1,979.28	4,727.35	
	CUSTOMER CARE MANAGER INFORMATION TECHNOLOGY PROGRAMMER ANALYST, EXP/PRN	142,187.50 134,910.34	27,192.34 17,468.97	2,147.11	7,527.48 7,558.24	11,804.59 2,081.91	
	ELEC TRANSMISSION & DISTRIBUTION TRANSMISSION PROJECT DEV SPECIALIST, PRN	129,968.96	17,759.91	-	525.00	5,666.78	
	REGULATORY AFFAIRS SUPV/MANAGER	190,962.00	32,265.13	14,525.98	5,728.86	80.36	
	ELEC TRANSMISSION & DISTRIBUTION MANAGER ELEC TRANSMISSION & DISTRIBUTION ELECTRIC DISTRIBUTION ENGINEER	156,467.86 130,762.00	35,137.28 14,795.24	- -	600.00	18,365.06 808.81	
	INFORMATION TECHNOLOGY SOLUTIONS ARCHITECT EXP/PRIN	67,851.25	14,814.92	1,450.75	7,516.62	1,197.66	
	CUSTOMER CARE MANAGER GAS ENGR. CONSTR & OPS SUPERVISOR	143,266.64 139,243.84	21,845.86 15,405.32	-	10,317.12 26,487.65	46,446.69 1.082.20	
	GAS ENGR, CONSTR & OPS SUPERVISOR ELEC TRANSMISSION & DISTRIBUTION SUPERVISOR	139,243.84 126.361.28	15,405.32 17,678.00	-	26,487.65 26,063.49	1,082.20 5.805.99	
	ELEC TRANSMISSION & DISTRIBUTION TRANSMISSION OPS ENGINEER/SR - ESC	132,574.00	10,377.23	=	6,790.03	4,943.68	
	GAS ENGR, CONSTR & OPS MANAGER GAS ENGR, CONSTR & OPS DIRECTOR/CHIEF	151,304.20 198,790.46	25,766.56 52,995.36	2,901.50 81.297.30	50.00	6,362.92 18,418.54	
	GAS ENGR, CONSTR & OFS DIRECTORCHIEF GAS ENGR, CONSTR & OPS GAS PROGRAM MANAGER, PRINCIPAL	135,470.78	16,377.35	-	1,150.00	727.05	
	=						

LAST NAME	INITIALS	OCCUPATION	BASE COMPENSATION PAYMENTS (1)	INCENTIVE PAYMENTS (2)	LONG TERM INCENTIVE PROGRAM PAYMENTS (3)	OTHER PAYMENTS (4)	EXPENSE REIMBURSEMENTS (5)	NOTES
		INFORMATION TECHNOLOGY DIRECTOR/CHIEF REGULATORY AFFAIRS DIRECTOR/CHIEF	213,994.54 226,901.70	45,716.08 54.324.20	114,713.17 144,731.33	5,215.58 3,361.50	42,376.82 2,300.07	
		HUMAN RESOURCES INSTRUCTIONAL DESIGNER, EXP/PRIN	135,721.64	18,314.56	17,704.54	5,501.50	3,693.69	
		GAS ENGR, CONSTR & OPS PROJECT MANAGER ESC	121,463.52	=	=	11,410.02	13,059.98	
		ENERGY POLICY & PROCUREMENT MANAGER INFORMATION TECHNOLOGY MANAGER	172,616.14 56,521.74	33,236.35	27,378.61	2,000.00 33,299.21	3,526.46	
		GAS ENGR, CONSTR & OPS GAS METHODS & PROCEDURES SPECIALIST, SR/EXP	157,676.80	27,945.51	=	-	48,405.07	
		INFORMATION TECHNOLOGY PROGRAMMER ANALYST, SENIOR	125,372.14 153.112.32	16,163.33 22,260.91	-	10,899.52 5,237.84	3,136.34	
		ELEC TRANSMISSION & DISTRIBUTION MANAGER GENERATION SUPERVISOR	165,235.86	11,885.41		101,624.68	45,027.55 3,754.70	
		ELEC TRANSMISSION & DISTRIBUTION OPERATIONS SYSTEMS ENGINEER, EXP/PRIN	139,788.72	17,243.22	=	2,560.00	3,695.88	
		SAFETY AND SHARED SERVICES PROGRAM MANAGER, EXP/PRIN FINANCE AND RISK INFORMATION SYSTEMS ANALYST, SR/EXP/PRIN	127,539.29 134,861.70	17,069.38 15,528.43	-	1,000.00 550.00	2,170.73	
		CUSTOMER CARE MANAGER	134,861.70	13,528.43		1.109.36	260.00 1.946.78	
		GAS ENGR, CONSTR & OPS MANAGER	159,351.16	31,258.63	16,006.06	4,117.76	13,013.36	
		GAS ENGR, CONSTR & OPS GAS IM ENGINEER, SENIOR HUMAN RESOURCES SUPERVISOR	120,891.36 10.711.25	13,665.79 18,636.53	-	124.966.93	15,434.38	
		ELEC TRANSMISSION & DISTRIBUTION DIRECTOR/CHIEF	220,097.30	57,778.75	100,806.43	12,423.99	3,285.65	
		SAFETY AND SHARED SERVICES CATEGORY LEADER, EXPERT	128,472.48	15,900.82	-	1,494.08	2,520.73	
		SAFETY AND SHARED SERVICES SAFETY PROG/PROJ MANAGER, SR/PRINCIPAL ELEC TRANSMISSION & DISTRIBUTION SUBSTATION ENGR-PRJ ENGG. SR	100,714.29 152,970.00	17 709 57	-	15,569.48	5,009.29 1,157.35	
		ELEC TRANSMISSION & DISTRIBUTION OPERATIONS SYSTEMS ENGINEER, EXP/PRIN	161,118.30	18,932.52	-	-	1,137.33	
		ELECTRIC ENGINEER	29,450.21	9,044.57	-	46,957.64 2,429.64	-	
		GENERATION ELECTRIC PROGRAM MANAGER, EXPERT INFORMATION TECHNOLOGY SENIOR DIRECTOR	140,161.40 234,714.70	14,177.80 67,098.38	140,870.90	2,429.64 14.800.00	4,791.49 10,009.83	
		SAFETY AND SHARED SERVICES CATEGORY LEADER, SR/PRINCIPAL	132,592.86	10,343.44	-	-	455.72	
		CUSTOMER CARE PROGRAM MANAGER, SR/EXP/PRIN	129,897.70	15,355.05	2 (92 42	20.00	6,701.34	
		GENERATION ASSET STRATEGY ANALYST, PRN HUMAN RESOURCES MANAGER	12,637.92	30,580.78 25,438.46	3,682.42	-	= = =	
		GENERATION HH (NUC) PROJECT MANAGER - ESC	115,730.26	-	Ē	82,272.82	1,611.86	
		GAS ENGR, CONSTR & OPS ENGINEER REGULATORY AFFAIRS DIRECTOR/CHIEF	121,952.46 227,346.64	15,668.15 54,430.86	139,392.68	23,126.96 7.063.24	2,544.87 6.316.52	
		ELEC TRANSMISSION & DISTRIBUTION TRANSM LINE ENGINEER-PRJ ENGG/SR	125,964.00	13,549.57	139,392.08	7,387.10	5,659.00	
		GENERATION SUPERVISOR	159,296.70	24,428.03	-	40,534.16	1,055.61	
		ELEC TRANSMISSION & DISTRIBUTION BUSINESS PROJECT MANAGER, EXP/PRIN ELEC TRANSMISSION & DISTRIBUTION SUPERVISOR	159,395.04 157,756.00	14,694.27 27,338.98	-	30.369.72	12,717.60 3,323.46	
		SAFETY AND SHARED SERVICES ENVIRONMENTAL POLICY SPECIALIST, PRN	152,999.04	31,969.08	-	889.36	5,369.69	
		ELEC TRANSMISSION & DISTRIBUTION ATS ENGINEER SR/EXP/PRIN	140,195.62	16,180.96	-	5,317.52	3,391.54	
		ELEC TRANSMISSION & DISTRIBUTION RAP ENGINEER, EXPERT CUSTOMER CARE MANAGER	160,467.98 164,506.64	19,825.98 31,825.55	1,450.75	5.048.55	2,317.68 1,427.29	
		ENERGY POLICY & PROCUREMENT ENERGY POLICY & PLANNING ANALYST, EXP/PRN	137,000.00	18,138.07	=	2,500.00	48.20	
		CORP SVCS/STRATEGY PRINCIPAL SAFETY AND SHARED SERVICES LAND PLANNER, SENIOR	171,670.04 132,480.00	33,332.70 17,374.35	14,960.05	2,000.00 1,082.73	941.62 1,250.76	(6)
		ELEC TRANSMISSION & DISTRIBUTION ATS ENGINEER SR/EXP/PRIN	138,945.36	12,526.29	-	14,991.60	15,879.07	
		INFORMATION TECHNOLOGY COMPLIANCE, SR/PRIN	149,229.16	26,269.22	-	1,778.72	2,320.00	
		GAS ENGR, CONSTR & OPS SUPERVISOR GAS ENGR, CONSTR & OPS SUPERVISOR	155,798.66 120,960.67	21,002.64 15,605.38	-	3,206.50 6,777.24	10,635.75 6,812.18	
		INFORMATION TECHNOLOGY MANAGER	176,301.46	34,109.37	5,175.80	7,769.42	5,495.11	
		REGULATORY AFFAIRS SUPV/MANAGER CUSTOMER CARE DIRECTOR/CHIEF	100,396.19 231.514.84	29,997.61 54,402.83	3,725.05	30,655.08	2,478.74	
		INFORMATION TECHNOLOGY PROJECT MANAGER, SR/EXP	231,514.84 35.753.98	54,402.83	143,633.36	828.10	1,461.99 80.00	
		INFORMATION TECHNOLOGY PROGRAMMER ANALYST, SENIOR	124,703.70	14,019.98	-	6,082.96	=	
		ELEC TRANSMISSION & DISTRIBUTION SUPERVISOR ELEC TRANSMISSION & DISTRIBUTION LEAD SYSTEM OPERATOR	126,382.64 22,732.80	17,846.80	=	19,389.67 43.917.52	11,756.15 498.96	
		ELEC TRANSMISSION & DISTRIBUTION SUPERVISOR	143,458.20	20,405.88	-	23,262.59	1,862.78	
		ELEC TRANSMISSION & DISTRIBUTION SUPERVISOR	155,719.36	22,078.83	-	30,773.04	1,872.80	
		ELEC TRANSMISSION & DISTRIBUTION OUTAGE PLANNER, EXPERT CUSTOMER CARE SENIOR MANAGER	143,500.04 151.453.28	8,648.08 22,203.06	9,157.05	4,476.71	1,279.02 19,500.07	
		ELEC TRANSMISSION & DISTRIBUTION WORK METHODS & PROCED SPCLIST/SR/EXP	125,363.85	9,078.44	-	46,553.84	11,374.97	
		GAS ENGR, CONSTR & OPS BUSINESS SYSTEM SPECIALIST, PRINCIPAL ELEC TRANSMISSION & DISTRIBUTION WORK METHODS & PROCED SPCLIST/SR/EXP	157,248.20 125,778.66	20,697.51 7,596.98	-	5 697 64	5,020.63 7.084.86	
		ELEC TRANSMISSION & DISTRIBUTION WORK METHODS & PROCED SPELIST/SWEAP ELEC TRANSMISSION & DISTRIBUTION CONSTR MNGR/CONTR SPLIST/CONTR ADMIN	117.816.07	10,133.63	-	750.00	7,004.00	
		INFORMATION TECHNOLOGY SR/MANAGER/PRINCIPAL	78,748.08	=	4,444.30	-		
		GAS ENGR, CONSTR & OPS GAS PROCESS SAFETY ENGINEER, EXP/PRIN ELEC TRANSMISSION & DISTRIBUTION PROJ MGR/CONTROLS ANALYST -ESC, SR	144,003.60 126,192.00	12,805.89 14,612.47	1,450.75	16,257.01 12,731.03	2,186.56 406.51	
		GENERATION SENIOR MANAGER	171,300.00	31,505.34	11,397.19	· -	8,629.60	
		GAS ENGR, CONSTR & OPS GAS SYSTEM PLANNING ENGINEER, SENIOR GENERATION PLANNER - ESC	32,527.83 122,161.75	8,640.22	-	3,046.93 62,753.87	-	
		GAS ENGR, CONSTR & OPS SUPERVISOR	146.883.34	22.714.96	-	284.28	10.524.09	
		ELEC TRANSMISSION & DISTRIBUTION SUPERVISOR	138,539.46	19,730.97	-	13,126.79	194.80	
		INFORMATION TECHNOLOGY SENIOR MANAGER SAFETY AND SHARED SERVICES DIRECTOR/CHIEF	174,538.50 175,121.00	29,388.44 37,324.64	22,862.00 25,576.55	12,173.80	23.944.20	
		GENERATION SUPERVISOR	144,251.16	19,096.43	-	31,509.86	1,037.97	
		INFORMATION TECHNOLOGY BUSINESS ANALYST, SENIOR	32,499.99 156.130.00	17 354 63	-	3.377.72	-	
		GENERATION (NUC) ADVISING ENGINEER, SENIOR - ESC SAFETY AND SHARED SERVICES SAFETY PROG/PROJ MANAGER, SR/PRINCIPAL	134,213.30	23,672.17	9.784.25	3,377.72 400.00	3 617 44	
		ELEC TRANSMISSION & DISTRIBUTION MANAGER	143,261.30	26,878.74	5,968.06	2,298.49	5,212.85	
		HUMAN RESOURCES GENERALIST, PRINCIPAL HUMAN RESOURCES MANAGER	139,863.00 143,157.54	8,980.81 25,217.77	=	1,115.04 22,573.92	3,193.58	
		ELEC TRANSMISSION & DISTRIBUTION WORK METHODS & PROCED SPCLIST/SR/EXP	143,157.54	17,479.56	- -	4,424.84	3,193.38 4,018.16	
		GAS ENGR, CONSTR & OPS QUALITY OPERATIONS SPECIALIST, SR/EXP	126,688.84	14,285.29	-	2,709.49	7,126.97	
		GAS ENGR, CONSTR & OPS MANAGER GENERATION BUSINESS ANALYST, EXPERT/PLANNER	140,625.00	26,977.05 18,256.57	- -	7,096.00 912.86	2,746.01	
		GENERATION SUPERVISOR	161,425.54	24,934.64	- -	46,785.95	2,793.47	
		GAS ENGR, CONSTR & OPS GAS IM ENGINEER, SENIOR HUMAN RESOURCES LEADERSHIP DVLPMNT BUSN CONSULTANT	122,933.90 134,534.20	14,218.04 22,706.79	-	1,800.00	3,718.94 57.84	
		HUMAN RESOURCES LEADERSHIP DVLPMNT BUSN CONSULTANT ELEC TRANSMISSION & DISTRIBUTION SENIOR MANAGER	134,534.20 161,802.68	22,706.79 27,621.00	- -	1,800.00 2,750.00	57.84 16,715.28	
		GAS ENGR, CONSTR & OPS SENIOR MANAGER	160,483.11	29,658.09	6,631.03	2,500.00	1,018.00	
		GAS ENGR, CONSTR & OPS PROJECT MANAGER BSENGR-ESC GENERATION NUC OPERATIONS INSTRUCTOR - LCNSE	133,582.00 153,750.00	12,092.63 14,451.88	=	7,742.26 20,740.00	11,492.90	
		FINANCE AND RISK MANAGER	146,535.24	28,251.33	- -	7,200.45	938.58	

LAST NAME	INITIALS	OCCUPATION	BASE COMPENSATION PAYMENTS (1)	INCENTIVE PAYMENTS (2)	LONG TERM INCENTIVE PROGRAM PAYMENTS (3)	OTHER PAYMENTS (4)	EXPENSE REIMBURSEMENTS (5)	NOTES
		MATION TECHNOLOGY MANAGER BUSINESS AND PERFORMANCE MGMT MANAGER/SPLIST	166,573.82 99,479.17	29,356.87 20,664.25	7,509.95	12,720.64 6.562.40	11,761.69 1,710.55	
	INFOR	MATION TECHNOLOGY MANAGER	170,872.00	34,476.34	8,591.73	4,653.00	9,718.77	
		TRANSMISSION & DISTRIBUTION COMPLIANCE SPECIALIST, EXP/PRIN	139,447.84	18,267.04	· -	3,143.30	9,297.97	
		CE AND RISK SENIOR MANAGER NGR, CONSTR & OPS SPECIALIST, SRÆXP	135,416.66 126,622.30	25,524.83 17.996.46		1,600.00 26,092.40	2,148.31 15.529.40	
	ELEC T	TRANSMISSION & DISTRIBUTION ELECTRIC STDS ENGR, SR CNSLTNG	170,208.00	19,708.95	- -	1,240.07	2,378.41	
	ELEC 7	TRANSMISSION & DISTRIBUTION ELECTRIC DISTRIBUTION ENGINEER	136,668.00	14,866.63	€	722.70	491.76	
		ATION SUPERVISOR MATION TECHNOLOGY BUSINESS ANALYST, SENIOR	158,923.39 129,024.00	14,868.36	Ē	88,888.13 2,903.04	=	
	ENERG	MATION TECHNOLOGY BUSINESS ANALYST, SENIOR SY POLICY & PROCUREMENT COMPL/CONTRACT EXP/PRIN	129,024.00	14,868.36 15,292.95	= = = = = = = = = = = = = = = = = = = =	2,903.04 953.16	Ī.	
		NAL AFFAIRS & PUBLIC POLICY MANAGER	141,756.21	28,075.65	-	5,643.64	14,712.64	
		Y AND SHARED SERVICES CATEGORY LEADER, EXPERT	139,269.96	18,027.26	-	355.00	5,097.37	
		NGR, CONSTR & OPS SUPERVISOR CE AND RISK INTERNAL AUDITOR, EXPERT/PRN	126,410.46 32,192.02	17,406.84 23,384.61	-	1,778.72 2,013.77	5,460.86 408.78	
	ENTER	PRISE PROGRAMS BUSINESS ANALYST, EXP/PRIN	150,903.00	27,424.46	-	4,731.38	2,890.67	
		TRANSMISSION & DISTRIBUTION SUPERVISOR MER CARE DIRECTOR/CHIEF	134,676.96 201,666.64	19,102.88 53,548.01	44 417 86	101,063.79	9,961.21 12,963.54	
		MER CARE DIRECTOR/CHIEF Y AND SHARED SERVICES MANAGER	201,666.64 126.675.00	21,145,82	44,417.86	11,946.40 12,800.00	12,963.54 5,062.19	
	ELEC 7	TRANSMISSION & DISTRIBUTION SUPERVISOR	156,240.20	24,182.52	-	27,340.19	2,894.32	
		Y AND SHARED SERVICES MANAGER	135,793.73	-	-	10,000.00	5,666.20	
	ENTER	PRISE PROGRAMS MANAGER ACTION INSTRUCTOR	148,866.66 139,706.64	11,508.58 17,983.21	-	13,763.30 33,901.85	4,996.92 4,721.01	
	SAFET	Y AND SHARED SERVICES LAND PLANNER, SENIOR	131,480.00	14,529.23	-	12,957.80	7,812.98	
	GENER	ATION MANAGER	156,026.86	29,081.98	10,175.55	50.00	16,434.25	
	ELEC 1	TRANSMISSION & DISTRIBUTION QUALITY ASSURANCE AUDITOR, SR/EXP LATION PRI ENGINEER-ESC	126,290.04 128,454.00	17,095.84 14,447.89		2,509.40 6,111.18	10,806.36 4,549.05	
		ATION PRO ENGINEER-ESC ATION PROGRAM MANAGER, SR/EXP	128,454.00	14,447.89	= =	5,498.86	12,843.95	
	ELECT	RIC SUPERVISOR	79,786.53	17,387.84	=	75,962.36	=	
	HUMA	N RESOURCES LABOR RELATIONS SPECIALIST, SR/EXP	132,375.96	16,580.04	-	4,256.44	5,603.74	
		CE AND RISK BUSINESS FINANCE ANALYST, PRINCIPAL CE AND RISK DIRECTOR/CHIEF	74,761.89 153 330 53	35.052.80	42,161.77	10,000.00 14 564 18	5.816.81	
	GAS EN	NGR, CONSTR & OPS GAS FIMP ASSET SPECIALIST, EXPERT	130,294.92	15,912.06	-	5,737.60	6,625.57	
	INFOR	MATION TECHNOLOGY PROGRAM MANAGER, PRINCIPAL	155,864.38	25,251.99	-	1,778.72	3,474.69	
		MATION TECHNOLOGY PORTFOLIO OPERATIONS ANALYST, PRN MER CARE CUSTOMER RELATIONSHIP MANAGER, EXP/PRIN	151,226.96 33,851.67	29,981.79 17.808.59	-	3,749.42 29,988.28	2,479.74	
		MER CARE MANAGER	152,359.96	29,429,35	11.825.87	10.040.84	17.998.33	
	REGUL	ATORY AFFAIRS DIRECTOR/CHIEF	213,311.54	49,380.23	125,832.95	1,895.14	11,595.81	
		TRANSMISSION & DISTRIBUTION PROTECTION ENGINEER, SR	160,608.00 131,355.00	18,596.91 18,145.48		11,782.48	6,975.89	
	GAS EN	TRANSMISSION & DISTRIBUTION BUSINESS PROCESS ANALYST, EXP/PRIN NGR, CONSTR & OPS SUPERVISOR	131,355.00	18,518.81	=	2,215.32 1,889.36	1,074.19	
	GAS EN	NGR, CONSTR & OPS GAS FIMP ENGINEER, SENIOR	126,086.12	15,962.21	=	4,515.00	13,063.14	
		TRANSMISSION & DISTRIBUTION SUPERVISOR TRANSMISSION & DISTRIBUTION SUPERVISOR	134,688.34 124,932.50	18,156.88 12,959.59		19,231.93	194.13	
		RANSMISSION & DISTRIBUTION SUPERVISOR IMER CARE, PROGRAM ENGINEER, SR/EXP	124,932.50 126,564.86	12,959.59	= = = = = = = = = = = = = = = = = = = =	51,524.16	2,003.40 1.946.10	
	SAFET	Y AND SHARED SERVICES CATEGORY LEADER, EXPERT	145,335.16	16,353.01	-	9,264.81	-	
	GENER	AATION (NUC) ENGINEER - ESC	144,958.00	16,352.80	÷	5,374.02	1 024 02	
		Y AND SHARED SERVICES LAND PLANNER, PRINCIPAL ATION CLEARANCE COORDINATOR, SRÆXP	144,276.00 134,115.80	16,706.31 15.841.55		8,237.68 18,757.80	1,824.83	
	GENER	ATION SPECIALIST/CONSULTANT	129,222.64	13,752.42	-	402.17	266.70	
	ELEC 1	TRANSMISSION & DISTRIBUTION PROJECT MANAGER BSENGR-ESC, SR	161,256.00	13,789.31 14.245.13	-	2,119.92	13,716.19	
		ATION PRI ENGINEER-ESC TRANSMISSION & DISTRIBUTION SENIOR MANAGER	128,238.00 146,667.47	14,245.13 17,686.51	-	5,687.56 699.04	4,159.37 1,891.96	
	ELEC I	ENERGY POLICY AND PROCUREMENT MGR/PRIN	62,575.02	21,741.53	-	3,779.53	77.63	
	ELEC T	TRANSMISSION & DISTRIBUTION BUSINESS PROJECT MANAGER, EXP/PRIN	145,734.00	17,353.53	-	3,600.00	6,479.91	
	GENER GENER	TRANSMISSION & DISTRIBUTION PROJECT MANAGER BSENGR-ESC, SR LATION SUPERVISOR	160,608.00 153,072.85	18,530.59 18,708.43	-	15,387.58 8,978.89	8,737.64 121.74	
	INFOR	MATION TECHNOLOGY PRODUCT SPECIALIST, SR/EXP	157,113.70	18,506.37	-	2,618.13	- 121.74	
	SAFET	Y AND SHARED SERVICES MANAGER	165,880.00	30,479.21	-	4,600.00	23,982.68	
	ELEC T	TRANSMISSION & DISTRIBUTION TRANSMISSION PLANNING ENGR, JRNY/SR-ESC CE AND RISK INTERNAL AUDITOR, EXPERT/PRN	137,084.00 131,818.04	15,118.40 15,575.01	=	1,863.82 2,900.96	4,875.29 4,350.85	
		CE AND RISK MANAGER	132,609.20	23,484,30	=	1,550.00	3,724,11	
	SAFET	Y AND SHARED SERVICES PRINCIPAL	151,169.54	29,471.35	E .	950.00	10,110.12	
		ACTION SUPERVISOR	128,283.20 150.205.55	17,822.24 21,205.01	÷	15,853.94 67,444.99	7,107.64 14.91	
		NGR, CONSTR & OPS BUSINESS PROCESS ANALYST, PRINCIPAL	150,205.55	18.701.57	=	2,639,71	6.616.78	
	SAFET	Y AND SHARED SERVICES PRINCIPAL	35,135.33	21,754.78	=	6,864.82	755.98	
		MATION TECHNOLOGY DIRECTOR/CHIEF LATION MANAGER	193,682.52 141,699.96	47,304.76 23,785.80	32,627.42	1,396.65	5,650.22 6,006.55	
		ATION MANAGER MATION TECHNOLOGY DIRECTOR/CHIEF	211,932.00	23,785.80 25,666.92	100,011.03	1.415.56	6,006.55	
	ELEC 7	TRANSMISSION & DISTRIBUTION TRANSMISSION OPS ENGINEER, SR CSLT - ESC	163,630.00	18,707.32	-	2,115.32	5,549.27	
		MATION TECHNOLOGY PRODUCT SPECIALIST, SR/EXP	24,761.90	27.037.36	-	1.175.04	109.76	
		MER CARE STRATEGIC ANALYST, EXP/PRIN TRANSMISSION & DISTRIBUTION PROTECTION ENGINEER EXP/PRIN	152,062.54 174,317.64	27,037.36	-	1,175.04 5,500.00	4,142.54 8,645.80	
	HUMA	N RESOURCES GENERALIST, PRINCIPAL	144,589.00	18,996.34	-	5,000.00	16,972.63	
	GAS EN	NGR, CONSTR & OPS GAS PROGRAM MANAGER, SENIOR	135,651.34	17,425.18	-	525.52	29,490.88	
		TRANSMISSION & DISTRIBUTION SUPERVISOR MATION TECHNOLOGY SENIOR MANAGER	140,582.00 180,936.64	15,936.12 36.580.74	16,415.28	814.72 6.224.24	1,738.01 696.56	
		RANSMISSION & DISTRIBUTION DIRECTOR/CHIEF	167,226.34	34,830.59	10,415.28	25.00	10,025.32	
	GENER	ATION SUPERVISOR	136,879.16	20,804.53	-	33,771.14	6,878.58	
	EXTER	NAL AFFAIRS & PUBLIC POLICY DIRECTOR/CHIEF	178,045.84	11,005.55	-	31,767.57	6,108.43	
	GAS EI	VGR, CONSTR & OPS PROJECT MANAGER BSENGR-ESC, SR Y AND SHARED SERVICES ENVIRONMENTAL SCIENTIST, SENIOR - ESC	160,608.00 126,360.00	21,063.85 14.631.08		77.21 4.473.95	3,121.31 1.034.44	
	ELEC 7	TRANSMISSION & DISTRIBUTION SUPERVISOR	137,233.50	19,448.35	-	56,719.59	1,043.79	
		AATION COORDINATOR, SENIOR	125,912.86	14,877.29	-		1,351.83	
		BUSINESS AND PERFORMANCE MGMT DIRECTOR/CHIEF MER CARE BUSINESS ANALYST, EXP/PRIN	134,935.71 137.184.54	19.687.95	-	32,180.90 1,050.00	2,075.26 492.50	
	ELEC T	TRANSMISSION & DISTRIBUTION SUPERVISOR	130,797.64	16,937.80		10,424.80	25,617.35	
	CUSTO	MER CARE PROGRAM MANAGER, SR/EXP/PRIN	175,297.13	32,888.12	7,832.86	2,535.04	846.44	
	GENER FIN A NO	ATION DIRECTOR/CHIEF CE AND RISK MANAGER	215,836.64 149,543.96	50,489.28 25,771.60	46,840.22	8,331.84 1,579.28	27,457.42 6,929.54	
	PIIVAIN		142,543.90	25,771:00	-	1,317.20	0,929.34	

March Marc	INITIALS	OCCUPATION	BASE COMPENSATION PAYMENTS (1)	INCENTIVE PAYMENTS (2)	LONG TERM INCENTIVE PROGRAM PAYMENTS (3)	OTHER PAYMENTS (4)	EXPENSE REIMBURSEMENTS (5)	NOTES
Commonwealth		GAS ENGR, CONSTR & OPS PROJECT MANAGER BSENGR-ESC INFORMATION TECHNOLOGY ENTERPRISE CHANGE ADVISOR EXP/PRIN/CHIEF	143,496.00 174 441 64	16,616.14 23,388.31	20.691.20	400.00 2.044.08	1,816.71 8 994 02	
SACT NO DESCRIPTION SERVICE AND ASSOCIATION 1945-66 22146 0.447-67		GENERATION OPERATOR		-	-	27,855.96		
Column C					-			
MARCH MAY NOT ADMINISTRATE STREET 14.4 MAY 1.4 M		SAFETY AND SHARED SERVICES LAND PLANNER, SENIOR GENERATION MANAGER			-			
Line		ENERGY POLICY & PROCUREMENT DIRECTOR/CHIEF	234,148.84	60,642.63	165,556.30	1,800.00	6,431.67	
Control, Control, and Service STREET STREE		ELEC TRANSMISSION & DISTRIBUTION PROJECT MANAGER ESC, SR		8,634.26	-			
STEPHOL ALTERIAN FUNDAMENT PROPERTY 11 0.007 1.0		ELEC TRANSMISSION & DISTRIBUTION SUPERVISOR GAS ENGLO CONSTUR & DOS DISTRIBUS SAVETEM SDECIALIET SDÆYD		14.033.54	-			
CAMPIEST COUNTY AND CONTROLLED SHEET OF COUNTY AND CO						-		
DEPENDATION CONTROL ACADES		ELEC TRANSMISSION & DISTRIBUTION SUPERVISOR			=			
The Committee 1,124-16 1,12		GAS ENGR, CONSTR & OPS GAS SYSTEM PLANNING ENGINEER, SENIOR INDORMATION TECHNICI OCY, SENIOR MANAGER			22 151 62	4,461.46		
Hart WANSWERD & AUTHOR STATE 17-264 15-267 15-264 15-267 15-264 15-267 15-264 15-267 15-264 15-267		ELEC TRANSMISSION & DISTRIBUTION SUPERVISOR			32,151.03	20.819.45		
ELECTRADISSIDES A GENERAL RECEIPT 1998 15-15-16 15-		ELEC TRANSMISSION & DISTRIBUTION MANAGER		31,596.37	8,960.70	-		
SERIEST FEATURE AMONEMENT NECESSAR SERIORS 1,447.50					=			
EXTERNAL AFFORD AFFOR					-			
CALE POINT OF THE PROPERTY AND THE PRO		FINANCE AND RISK MANAGER			=		399.80	
SERREY FOLLEY & PROCLEMENT REGILE LOYAN ALAYST PROCEDUL. 1908.00 1,218.		EXTERNAL AFFAIRS & PUBLIC POLICY COMMUNITY RELATIONS SPECIALIST, SR/PRN				1,000.00	20 570 00	
GAS DEAD, COUNTS & COPE CAN PROPRIETE EXPENSES 147,500 190,125 190,1		GAS ENGR, CONSTR & OFS DIRECTORICHIEF ENERGY POLICY & PROCUREMENT REGULATORY ANALYST PRINCIPAL			89,318.37	1.910.00		
STATE 1991 1992 1,277		GAS ENGR, CONSTR & OPS GAS FIMP ENGINEER, EXP/PRIN		19,832.32	-			
HIGHAN RESOURCES TREADED AT TRANSPORT ASSETTION OF THE PARTY AND ASSETTIO						-		
AGE					88,509.68	21 377 93		
ELECT INASSEMENT AND ASSESSMENT STATE AS COURTS ASSESSMENT STATE AS COURTS AS COUR		SAFETY AND SHARED SERVICES CONSULTANT	145,176.00	19,040.78	- -	9,617.81	6,616.20	
SAFETY AND SHARED SERVICES LAND PLANNERS. SENDER GES DEER, CONSTR. 60 PROGRAM MANAGES. SERVEY GES DEER, CONSTR.		ELEC TRANSMISSION & DISTRIBUTION MANAGER			-		12,449.79	
NORDEALTHN TREPOLOGY STRIDES FORWERS. 10,000 1,700.03 1,70		ELEC TRANSMISSION & DISTRIBUTION ELECTRIC STDS ENGR, SR CNSLTNG SAFETY AND SHARED SERVICES LAND PLANNER SENIOP		19,708.95	=			
GM FORCE CONTRIA OF BMANGER HEAT TRANSMISSION OF DESTRUCTIVES STORY HEAT TRANSMISSION OF DESTRUCTIVE STORY HEAT TRANSMISSION OF THE STORY OF THE STORY OF THE STORY OF				11,786.38	- -			
GENERATION NOT, CONNELLEND, ISONORE, SECT. 12,100 127,107 12,100		GAS ENGR, CONSTR & OPS PROGRAM MANAGER, SR/EXP		8,342.68	=			
BLET TRANSMERNINN DISTRIBUTION SUPPLY OF MANAGER 11,663.75 15,659.75 1		GAS ENGR, CONSTR & OPS MANAGER CENERATION (ALLC) CONSULTING ENCINEER, SENIOR, ESC.			=		9,228.37	
ELECT READMISSION A DISTRIBUTION MANAGER		ELEC TRANSMISSION & DISTRIBUTION SUPERVISOR			-		646.71	
GAS FORG. CONSTITE A GPS GAS ENGINERAE EXPERISOR IEAN RESOURCES DORIGINATE CONFIDENCIA (1987) IEAN RESOURCES DORIGINATE CONFIDENCIA (1987) IEAN RESOURCES DORIGINATE SPECIAL EXPERISOR IEAN RESOURCES DORIGINATE SPECIAL EXPERISOR (1987) IEAN RESOURCE DORIGINATE SPECIAL EXPERISOR (1987)		ELEC TRANSMISSION & DISTRIBUTION MANAGER	156,291.64	20,444.74	-	9,175.96	4,539.06	
HAMAY RESOURCES DREETURG CHIEF 1907-244 9985.46 71,41355 6,4968 71,41355 6,4968 71,41355 71,		CUSTOMER CARE PRINCIPAL			-	5,025.00		
SAFETY AND STAILED SERVICES LAND SERVICES, SENDING SERVICES. ELECT MAND STAILED SERVICES LAND SERVICES. SERVICES SERVICES. ELECT MAND STAILED SERVICES SERVICES SERVICES. ELECT MAND STAILED SERVICES SERVICES SERVICES. ELECT MAND STAILED SERVICES SERVICES SERVICES. ELECT MAND STAILED SERVICES. ELECT M					71 413 95	-		
BELT TRANSMESSIAN ADSTRUCTION ENGREERE EXPERIENT 13,215.00 31,179.23 3,414.5 1,000.00 6,274.73		SAFETY AND SHARED SERVICES LAND SURVEYOR, SENIOR	132,230.00	15,045.88	-		1,052.94	
INTORMATION TELEVISIOLOGY IT SYSTEMS ENVISERED 2,801.22 5,859.12 1,407.25 1,40		ELEC TRANSMISSION & DISTRIBUTION PROTECTION ENGINEER EXP/PRIN	175,215.20	31,079.23	3,411.45		6,478.07	
GENERATION REPRESENTION ALL DELINEAR SAME AND ALL STATES OF THE STATES O					-		5,743.74	
ELECTRANSMISSION & DESTRUCTION OF SENGREER 143,940.00 16,286.25 12,207.59 115.00					- -		8,458.48	
GAS ENGR. CONSTR. OF SENDR MANGER GENERATION SUPERVISED GENERATION		GAS ENGR, CONSTR & OPS GAS PROGRAM MANAGER, EXPERT			=			
GENERATION SUPERVISION 13,790 2,594.32		ELEC TRANSMISSION & DISTRIBUTION ELEC DISTRIBUTION OPS ENGINEER GAS ENGIR CONSTR & ORS SENIOR MANAGER			19 125 40	22,207.89		
HIMMAN RESOURCES LEADRESHIP PROGRAM ASSOCIATE ELECTRANSMESSION & DETRIBUTION SETSEMENT ELECTRANSMESSION & DETRIBUTION SETSEMENT (63 FINAL CONNET & OFF ANALYST, EXPERT (64 FINAL CONNET & OFF ANALYST, EXPERT (65 FINAL CONNET & OFF ANALYST, SENDER (66 FINAL CONNET & OFF ANALYST, SENDER (67 FINAL CONNET & OFF ANALYST, SEN					18,133.00			
CISTOMRE CARE SUPERVISOR GAS ENGR. CONSTR. 60 OF SANALYST, EXPERT INFORMATION TEXTINGTON SUPERATOR INFORMATION TEXTINGTON ANALYSE INFORMATION TEXTINGTON TEXTI		HUMAN RESOURCES LEADERSHIP PROGRAM ASSOCIATE	121,800.00		5,765.55		5,077.54	
OAS ENGL. CONST& 6 OF SANLYS, EXPERT NIORAMACHE 18,0571.4 13,693.8 6,556.0 11,918.10 GENERAL COUNSEL CHIEF COUNSEL 18,051.2 13,569.12 135.60.0 17,919.5 GENERAL COUNSEL CHIEF COUNSEL 18,051.2 13,569.12 13,569.12 13,569.12 13,569.12 GAS ENGL. CONST& 6 OF SANLAGER 13,693.8 6,526.0 17,919.5 GAS ENGL. CONST& 6 OF SANLAGER 13,693.8 13,569.12 13,569.12 13,569.12 GAS ENGL. CONST& 6 OF SANLAGER 13,693.8 17,120.73 1,569.12 GAS ENGL. CONST& 6 OF SANLAGER 13,693.8 17,120.73 1,569.12 GAS ENGL. CONST& 6 OF SANLAGER 13,693.8 17,120.73 1,569.12 GAS ENGL. CONST& 6 OF SANLAGER 13,693.8 17,120.73 1,569.12 GAS ENGL. CONST& 6 OF SANLAGER 13,693.8 1,720.74 1,720.74 GAS ENGL. CONST& 6 OF SANLAGER 1,720.0 1,673.7 1,720.7 GAS ENGL. CONST& 6 OF SANLAGER 1,720.0 1,673.7 1,720.7 GAS ENGL. CONST& 6 OF SANLAGER 1,720.0 1,673.7 1,720.7 GAS ENGL. CONST& 6 OF SANLAGER 1,720.0 1,673.7 1,720.7 GAS ENGL. CONST& 6 OF SANLAGER 1,720.0 1,673.7 1,720.7 GAS ENGL. CONST& 6 OF SANLAGER 1,720.0 1,673.7 1,720.7 GAS ENGL. CONST& 6 OF SANLAGER 1,720.0 1,673.7 1,720.7 GAS ENGL. CONST& 6 OF SANLAGER 1,720.0 1,673.7 1,720.7 GAS ENGL. CONST& 6 OF SANLAGER 1,720.0 1,673.7 1,720.7 GAS ENGL. CONST& 6 OF SANLAGER 1,720.0 1,673.7 1,720.0 1,720.7 GAS ENGL. CONST& 6 OF SANLAGER 1,720.0 1,720.7 1,720.0				20.007.21	-	- #00.00		
NICORAM/TION TECHNOLOGY SENDER MANAGER 19,67-16 32,465-34 13,69-38 6,36-60 11,918.10 19,81-10				20,897.26	-	580.00		
GRIRAL COUNSEL CHIEF COUNSEL CISTMER CARE MANGEN NORTH CISTMER CARE MANGEN NORTH ELEC STRATEGY & ASSET MANGENER EXPPRIN 151,223.23 157,350.5 157,3		INFORMATION TECHNOLOGY SENIOR MANAGER	180,567.46				11,918.10	
GAS ENCR, CONSTR & OPS MANAGER ELEC STRATEGY & ASSET MANAGERINT SUPERVISOR 105738 0 17,12073 - 6,29971 SAFETY AND SHARED SERVICES SURCENG QTY INSPECTION SQUEER, EXPPRN 1057476 27,194.16 ELEC TRANSMISSION & DESTRIBUTION AT SENDERLE RISOR ELEC TRANSMISSION & DESTRIBUTION AT SENDERLE RISOR ELEC TRANSMISSION & DESTRIBUTION MANAGER ELEC TRANSMISSION ENGRE MANAGER ELEC TRANSMISSION EN		GENERAL COUNSEL CHIEF COUNSEL	208,718.20				5,078.06	
ELEC STRATEGY & ASSET JANAGEMENT SUPERVISOR 10,733.80 17,120.73		CUSTOMER CARE MANAGER GAS ENGR. CONSTR & OPS MANAGER			-			
CUSTOMER CARE MANAGER ELEC TRANSMISSION & DETERBUTION ATS ENGINEER, SENDOR 10,409,40 125,107,80 14,409,11 125,107,80 14,409,11 125,107,80 14,409,11 125,107,80 14,409,11 125,107,80 125,107		ELEC STRATEGY & ASSET MANAGEMENT SUPERVISOR			- -		-	
ELEC TRANSMISSION & DISTRIBUTION ATS ENGENEER SREXPEPRIN 12,107.80		SAFETY AND SHARED SERVICES SOURCING QTY INSPECTION ENGINEER, EXP/PRIN			-			
GAS ENCR, CONSTR & OPS GAS SYSTEM PLANNING ENGINEER, SENIOR ELEC TRANSMISSION & DISTRIBUTION MANAGER ELEC TRANSMISSION & DISTRIBUTION MANAGER ELEC TRANSMISSION & DISTRIBUTION SUPERVISOR ELEC TRANSMISSION & DISTRIBUTION SUPERVISOR ELEC TRANSMISSION & DISTRIBUTION MANAGER EXPERION ELEC TRANSMISSION FRODUCT MANAGER, EXPERION ELEC TRANSMISSION FRODUCT MANAGER, EXPERION ELEC TRANSMISSION & DISTRIBUTION MANAGER, EXPERION ELEC TRANSMISSION & DISTRIBUTION FREE FOR EXPERION ELEC TRANSMISSION &					2,901.50			
ELEC TRANSMISSION & DISTRIBUTION MANAGER GAS ENGE, CONSTRIBUTION MANAGER GAS ENGE, CONSTRIBUTION MANAGER (14),438.4 15,702.56 - 5,000 6,862.39 ELEC TRANSMISSION & DISTRIBUTION SUPERVISOR (13),2012.15 - 6,001,338 - 7,002.49 170.47 ELEC TRANSMISSION & DISTRIBUTION MANAGER (14),002.50 CUSTOMER CARE CUSTOMER RELATION-SUPERVISOR (15),000.04 - 16,031.38 - 7,000.04 - 12,283.0 - 12,283.0 - 7,811.12 SAPETY AND SHARED SERVICES LAND CONSULTANT-EPREP, PRINCIPAL (16),000.04 - 16,031.00 - 16,034.11 - 15,000.00 - 17,035.59 - 17		GAS ENGR, CONSTR & OPS GAS SYSTEM PLANNING ENGINEER, SENIOR			= =			
ELEC TRANSMISSION & DISTRIBUTION SUPERVISOR		ELEC TRANSMISSION & DISTRIBUTION MANAGER	179,120.04	33,504.38	33,513.97	5,015.36	989.89	
ELEC TRANSMISSION & DISTRIBUTION MANAGER CUSTOMER CARE CUSTOMER RELATION SHIP MANAGER, EXPPRIN 129,737.76 16,316.00 1,2183.0 7,811.12 SAFETY AND SHARED SERVICES LAND CONSULTANT-EP&P, PRINCIPAL 167,000.04 16,165.11 500.00 11,215.25 GENERATION MANAGER 16,000.04 1,545.39 GAS ENGR, CONSTR & OPS SUPERVISOR 190,218,87 GAS ENGR, CONSTR & OPS SUPERVISOR 190,218,87 GAS ENGR, CONSTR & OPS SUPERVISOR 15,678.31,6 26,789.35 1,100.00 INFORMATION TECHNOLOGY BUSINESS RALLYST, SENOR 180,773.20 180,		GAS ENGR, CONSTR & OPS SUPERVISOR		15,702.56	-			
CUSTOMER CABE CUSTOMER RELATIONSHIP MANAGER, EXPPRIN SAFETY AND SHARDES SERVICES LAND CONSULTANT-EP&P, PRINCIPAL 61,634.11 500.00 11,215.25 GENERATION MANAGER 61,654.11 500.00 11,215.25 GENERATION MANAGER 61,654.11 500.00 11,215.25 GENERATION SUPERVISOR 63 ENGR. CONSTR & OPS GAS TRANSMISSION PRODUCT MANAGER, EXPPRIN 63 ENGR. CONSTR & OPS GAS TRANSMISSION PRODUCT MANAGER, EXPPRIN 64 ENERGY STRANSMISSION ENDRES SHARD STRANSMISSION PRODUCT MANAGER, EXPPRIN 65 ENERATION SUPERVISOR 66 15,634.16 26,759.25 GENERATION SUPERVISOR 67 ENERGY STRANSMISSION ENDRES SHARD STRANSMISSION PRODUCT MANAGER, EXPPRIN 68 AS REGULATORY STRANTEGY BUSINESS ANALYST, PRINCIPAL 68 ENERGY STRANSMISSION ENDRES SHORE SHORE SHARD STRANSMISSION ENDRES SHORE SHARD STRANSMISSION ENDRES SHARD STRANSMISS				26.013 38	=			
GENERATION MANAGER GAS FINGR, CONSTR & 095 SUPERVISOR GAS ENGR, CONSTR & 095 SUPERVISOR 127,025.94 1545.89 GAS ENGR, CONSTR & 095 SUPERVISOR 156,03.16 156,03.16 157,03.16 158,03.17 158,03.18 158,03.17 158,0		CUSTOMER CARE CUSTOMER RELATIONSHIP MANAGER, EXP/PRIN	129,737.76		-	1,288.30	7,811.12	
GAS ENGR. CONSTR & OPS SUPERVISOR GAS ENGR. CONSTR & OPS SLAF TANNSMISSION PRODUCT MANAGER, EXPPRIN INFORMATION TECHNOLOGY BUSINESS ANALYST, SENIOR INFORMATION TECHNOLOGY BUSINESS PROCESS ANALYST, PRINCIPAL INFORMATION TOUCH ADVISING ENGINEER, SENIOR - FSC INFORMATION TOUCH ADVISING ENGINEER, SENIOR - FSC INFORMATION DIFFERENCE OF THE PROPERTY OF		SAFETY AND SHARED SERVICES LAND CONSULTANT-EP&P, PRINCIPAL		-				
GAS ENGR, CONSTR & OPS GAS TRANSMISSION PRODUCT MANAGER, EXP/PRIN 15,673.16 15,753.56 - 1,300.00 15,00.00 1810 15,00.00 1810,00.00 1					26,467.85			
INFORMATION TECHNOLOGY BUSINESS ANALYST, SENOR 131,856.66 15,562.61 - 2,250.00 2,596.25		GAS ENGR, CONSTR & OPS GAS TRANSMISSION PRODUCT MANAGER, EXP/PRIN		26,759.35	- -		540.00	
GAS REGILATORY STRATECY BUSINESS PROCESS ANALYST, PRINCIPAL GENERATION (INC); ADVISING PROCESS PROCESS ANALYST, PRINCIPAL ELEC TRANSMISSION & DISTRIBUTION DIRECTOR CHIEF ELEC TRANSMISSION & DISTRIBUTION DIRECTOR SPECIALIST, SREXP ELEC TRANSMISSION & DISTRIBUTION SUPERVISOR INFORMATION TECHNOLOGY NETWORK SPECIALIST, EXPERT ELEC TRANSMISSION & DISTRIBUTION SUPERVISOR ELEC TRANSMISSION & DISTRIBUTION SUDICIPAL ELEC TRANSMISSION & D		INFORMATION TECHNOLOGY BUSINESS ANALYST, SENIOR			-			
GENERATION (NUC) ADVISING ENGINEER, SENIOR - ESC ELEC TRANSMISSION & DISTRIBUTION DIRECTOR-CHIEF ELEC TRANSMISSION & DISTRIBUTION DIRECTOR CHIEF ELEC TRANSMISSION & DISTRIBUTION DIRECTOR DIRECT					15 995 50			
ELEC TRANSMISSION & DISTRIBUTION DIRECTOR CHIEF EXTERNAL AFRISA & PUBLIC POLICY MANAGER EXTERNAL AFRISA & PUBLIC POLICY MANAGER 110.543.48 GENERATION SUPERVISOR GAS ENGR. CONSTR & 60PS GAS METHODS & PROCEDURES SPECIALIST, SR'EXP 130.400.84 17.564.56 ETHICS & COMPLIANCE, PENNIGR GAS ENGR. CONSTR & 60PS GAS METHODS & PROCEDURES SPECIALIST, SR'EXP GAS ENGR. CONSTR & 60PS MANAGER GENERATION (NUC) ADVISING ENGINEER, SENIOR - ESC INFORMATION (NUC) ADVISING ENGINEER, SENIOR - ESC INFORMATION TECHNOLOGY SR'MANAGER PRINCEPAL GENERATION SUPERVISOR 15.503.30 29.601 14.565.21 ELEC TRANSMISSION & DISTRIBUTION SUPERVISOR 15.503.30 29.608.55 15.609.53 15.609		GENERATION (NUC) ADVISING ENGINEER, SENIOR - ESC			13,683.39		1,379.23	
GENERATION SUPERVISOR GAS METHODS & PROCEDURES SPECIALIST, SREXP GAS ENGR. CONSTR & OPS GAS METHODS & PROCEDURES SPECIALIST, SREXP 130,400.84 17,564.56 17,5		ELEC TRANSMISSION & DISTRIBUTION DIRECTOR/CHIEF	192,732.19		41,519.59	26,991.08		
GAS ENGE, CONSTR & OPS GAS METHODS & PROCEDURES SPECIALIST, SR/EXP 13,040,84 17,564.56 - 15,295.54 6,332.56 ETHICS & COMPILANCE, PRINTMOR 32,599.21 - 20,000.00 432.50 GAS ENGE, CONSTR & OPS MANAGER 142,693.54 24,381,30 - 15,011.00 19,252 INFORMATION INCIC, DAIVISING, DESCRIPTION, CRIPTION, CRIPT				22.072.44	=		5,945.63	
ETHICS & COMPLIANCE, PRIN'MGR GAS ENGR. CONSTR & OPS MANAGER GAS ENGR. CONSTR & OPS MANAGER GENERATION (NIC) ADVISING ENGINEER, SEINOR - ESC INFORMATION TECHNOLOGY SEMANAGER, PRINCIPAL GENERATION SUPERVISOR GENERATION SUPERVISOR GENERATION SUPERVISOR 15,014,00 19,541,97 14,565,21 14,565,21 14,565,21 15,014,87 15,093,30 16,068,85 16,07,394 16,07,395 17,241,90 18FORMATION TECHNOLOGY NETWORK SPECIALIST, EXPERT 18,014,87 18,01					-		6.832.56	
GAS ENGR, CONSTR & OPS MANAGER GENERATION (INUC) ADVISING ENGINEER, SENIOR - ESC INFORMATION INUC) ADVISING ENGINEER, SENIOR - ESC INFORMATION INCO, ADVISING ENGINEER, SENIOR - ESC GENERATION SUPERVISOR GENERATION SUPERVISOR		ETHICS & COMPLIANCE, PRIN/MGR	32,599.21	-	-		432.50	
NFORMATION TECHNOLOGY SR/MANAGER/PRINCIPAL 77,637.36 19,541.97 26,653.82 18,014.87 19,541.97 26,653.82 19,541.97 19,541.		GAS ENGR, CONSTR & OPS MANAGER			-	-		
GENERATION SUPERVISOR 56,241.50 19,541.97 26,653.82				17,354.63	-	15,011.00	1,912.52	
ELEC TRANSMISSION & DISTRIBUTION SUPERVISOR 133,575.01 14.565.21 - 18,139.68 7,241.90 GAS ENOR, CONSTR & 60'PS MANAGER 153,093.30 29,605.85 - 8,139.68 7,241.90 INFORMATION TECHNOLOGY NETWORK SPECIALIST, EXPERT 140,05.37 21,479.66 - 16,270.00 5,409.22 CUSTOMER CARE PROGRAM REGINIERS, RSKEP 137,242.16 16,70.39 - 10,99.00 2,263.52 ELEC TRANSMISSION & DISTRIBUTION INDUSTRIAL POWER ENGINEER GAS ENOR, CONSTR & 60'PS MANAGER 131,599.09 - 25,553.87 539,74 GAS ENOR, CONSTR & 60'PS MANAGER 160,277.80 160,277.80 30,652.05 4,862.20 62.13 63,0186.23		GENERATION SUPERVISOR			-	26,653.82		
INFORMATION TECHNOLOGY NETWORK SPECIALIST, EXPERT 140,205.37 21,479.66 - 16,227.00 5,409.22		ELEC TRANSMISSION & DISTRIBUTION SUPERVISOR	133,575.01	14,565.21	-	-		
CUSTOMER CARE PROGRAM ENGINEER, SR/EXP 137,242.16 16,703.9 1,059.00 2,803.52 ELEC TRANSMISSION & DISTRIBUTION INDUSTRIAL POWER ENGINEER 131,599.09 32,553.87 539,74 GAS ENGR, CONSTR & OSW MANAGER 160,277.80 30,652.05 4,862.20 621.36 30,186.23					=			
ELEC TRANSMISSION & DISTRIBUTION INDUSTRIAL POWER ENGINEER 131,599,09 22,553.87 539,74 GAS ENGR, CONSTR & 60PS MANAGER 160,277.80 30,652.05 4,862.20 621.36 30,186.23		CUSTOMER CARE PROGRAM ENGINEER, SR/EXP			= =			
GAS ENGR, CONSTR & OPS MANAGER 160,277.80 30,652.05 4,862.20 621.36 30,186.23 GAS ENGR, CONSTR & OPS SUPERVISOR 145,466.30 20,625.08 - 5,942.56 6,113.82		ELEC TRANSMISSION & DISTRIBUTION INDUSTRIAL POWER ENGINEER	131,599.09	-	=	32,553.87	539.74	
UND LEVELO, CONDITING OF B DELICATION 19.00.30 14.00.00 - 3,942.00 0,113.62		GAS ENGR, CONSTR & OPS MANAGER GAS ENGR, CONSTR & OPS SUPERVISOR			4,862.20			
		ORD LINGE, CORD IN & OFD SUFER VISOR	145,400.50	20,025.08	=	3,942.30	0,113.82	

LAST NAME	INITIALS OCCUPATION	BASE COMPENSATION PAYMENTS (1)	INCENTIVE PAYMENTS (2)	LONG TERM INCENTIVE PROGRAM PAYMENTS (3)	OTHER PAYMENTS (4)	EXPENSE REIMBURSEMENTS (5)	NOTES
	GENERATION SUPERVISOR CUSTOMER CARE PRINCIPAL	142,670.30 135,780.00	20,146.80 16,214.18	1	67,106.46 4.197.64	1,677.00 3,083.64	
	GENERATION HH (NUC) PROJECT MANAGER, SR - ESC	33,518.64	-	- -	22,011.30		
	SAFETY AND SHARED SERVICES ENVIRONMENTAL SCIENTIST, SENIOR - ESC	127,968.00	14,817.13	-	1,003.56	5,003.74	
	ELEC TRANSMISSION & DISTRIBUTION SUPERVISOR ELEC TRANSMISSION & DISTRIBUTION LEAD SYSTEM OPERATOR	128,647.30 134,180.80	16,611.21		99,372.13 4,777.06	2,762.61 163.22	
	EXTERNAL AFFAIRS & PUBLIC POLICY GOVERNMENT RELATIONS REPR, SR/EXP/PRIN	148,166.64	29,855.23	÷	3,973.20	12,437.83	
	GENERATION (NUC) ENGINEER - ESC	131,740.00 125,077.60	13,954.13 13,231.85	-	21,767.89	585.00	
	INFORMATION TECHNOLOGY PROJECT MANAGER, SENIOR GENERATION (NUC) PROJECT MANAGER, SENIOR - ESC	134,832.00	14,868.41		52,370.93	4,965.01	
	SAFETY AND SHARED SERVICES CONSULTING REMED PRJECT MANAGER-ES	74,958.00	19,661.64	€	2,097.55	8,561.93	
	GAS ENGR, CONSTR & OPS CONSTRUCTION MANAGER, EXPERT ELEC TRANSMISSION & DISTRIBUTION INDUSTRIAL POWER ENGINEER	135,736.66 133,330.60	15,629.15	=	23,424.03 2.098.05	8,602.64	
	ELEC TRANSMISSION & DISTRIBUTION SUPERVISOR	127,133.45	15,817.34		64,208.87	5,058.53	
	HUMAN RESOURCES LABOR RELATIONS, PRINCIPAL	134,279.64	14,465.44	-	10.00	3,494.00	
	HUMAN RESOURCES DIRECTOR/CHIEF GAS ENGR, CONSTR & OPS CHIEF OF STAFF, PRINCIPAL	185,727.20 127.079.60	57,794.38 15.725.72	76,094.97	41,126.19 4.000.00	52,961.47 5.090.85	
	GENERATION SUPERVISOR	156,726.30	21,590.14	€	37,179.85	557.84	
	INFORMATION TECHNOLOGY SUPERVISOR GENERAL COUNSEL ATTORNEY	134,018.36 64.785.84	18,256.42 63,970.87	104 837 25	1,200.00 376.40	2,950.00	
	GENERAL COUNSEL ATTORNET ENERGY POLICY & PROCUREMENT DIRECTOR/CHIEF	167,241.68	23.154.16	15,864.52	10.794.76	4.117.37	
	ELEC TRANSMISSION & DISTRIBUTION SUPERVISOR	136,892.50	19,420.28	-	4,206.69	2,013.01	
	ELEC TRANSMISSION & DISTRIBUTION PHYSICAL SECURITY SPECIALIST, SENIOR CUSTOMER CARE CUSTOMER MANAGER, SR/EXP/PRIN	148,278.96 126,050.64	25,421.00 7,572.87	8,108.45	16,657.20 2,478.00	11,382.50 1,471.85	
	GENERATION INSTRUCTOR	140,951.04	18,503.90	-	15,731.89	1,471.05	
	FINANCE AND RISK ANALYSIS & MODELING RISK ANALYST, SR/EXP/PRIN	29,641.50	29,077.86	8,242.36	2,362.37	4.814.68	
	ELEC TRANSMISSION & DISTRIBUTION PROJECT MANAGER ESC, SR INFORMATION TECHNOLOGY PROGRAMMER ANALYST, SENIOR	152,970.00 127,436.64	20,656.19 16,462.69	=	21,802.20 25.00	4,814.68 942.61	
	ENERGY POLICY & PROCUREMENT ANALYST, SR/EXP/PRIN	165,171.04	29,460.32	-	25.00	2,561.28	
	ELEC TRANSMISSION & DISTRIBUTION ELECTRIC DISTRIBUTION ENGINEER INFORMATION TECHNOLOGY SUPERVISOR	136,668.00 150,332.84	15,828.35 23,713.60	-	539.68 3.379.57	76.28 964.09	
	INFORMATION TECHNOLOGY PROGRAMMER ANALYST, SENIOR	126,355.66	14,941.45	-	-	1,595.34	
	SAFETY AND SHARED SERVICES PROJECT ARCHITECT	136,668.00 165,078.00	15,824.69	4 8 6 2 2 2 2	430.20	1,308.75 8.884.55	
	CUSTOMER CARE MANAGER ENERGY POLICY & PROCUREMENT MANAGER	139.655.52	33,611.85 24,719.38	4,862.20	17,792.28 6.525.00	1.535.14	
	GENERATION (NUC) ENGINEER - ESC	136,950.00	15,009.65	-	10,743.21	3,673.89	
	SAFETY AND SHARED SERVICES MANAGER GAS ENGR. CONSTR & OPS MANAGER	141,449.34 169.441.70	26,365.78 26,922.47	- -	5,748.96	14,661.25 9,623.53	
	GAS ENGR, CONSTR & OPS GAS ENGINEER, SENIOR	140,841.25	15,403.32	÷	8,336.28	3,955.61	
	GENERATION SUPERVISOR ELEC TRANSMISSION & DISTRIBUTION ATS ENGINEER SR/EXP/PRIN	53,562.35 158,917.84	16,912.80 18,747.67	ē	33,458.06 814.16	20,412.02 18,761.70	
	CUSTOMER CARE PRODUCT MANAGER, SR/EXP/PRIN	22,354.50	8,125.22	- -	22,007.52	=	
	EXTERNAL AFFAIRS & PUBLIC POLICY MANAGER	150,317.54	28,813.85	-	3,948.20	960.10	
	INFORMATION TECHNOLOGY SUPERVISOR GENERATION SPECIALIST JRNY/SR/EXP	135,653.86 144,459.34	21,715.79 16.049.61	= =	1,125.00 26,594.50	3,626.64 10.178.48	
	ELEC TRANSMISSION & DISTRIBUTION FIELD SAFETY SPECIALIST, SR	129,692.96	22,003.32	÷	59,609.73	45,137.07	
	INFORMATION TECHNOLOGY BUSINESS ANALYST, PRINCIPAL ELEC TRANSMISSION & DISTRIBUTION DIRECTOR/CHIEF	154,923.66 210,223.87	26,189.11 46,998.97	29,746.08	3,210.24 9,050.00	16,508.23 21,437.87	(6)
	ELEC TRANSMISSION & DISTRIBUTION SUPERVISOR	131,315.00	14,275.70	=-,	9,279.98	9,146.59	(-)
	INFORMATION TECHNOLOGY TELECOMMUNICATIONS ENGINEER-ESC, SENIOR GAS ENGR, CONSTR & OPS GAS DISTRIBUTION ENGINEER	142,334.00 136,668.00	20,019.45 15,824.69	ē	2,442.86 1.486.95	695.24 194.21	
	INFORMATION TECHNOLOGY CHANGE MANAGEMENT CONSULTANT, PRINCIPAL	145,383.34	13,259.98	- -	3,249.87	5,394.89	
	EXTERNAL AFFAIRS & PUBLIC POLICY COMMUNICATIONS REP, PRINCIPAL	160,850.54 156,155.84	27,193.20	15,861.30 1.450.75	8.642.65	1,590.55 2.042.88	
	CUSTOMER CARE MANAGER HUMAN RESOURCES COMMUNICATIONS SPECIALIST, SR/EX/PRIN	150,155.84	29,792.26 27,693.60	2.147.11	8,042.03 473.79	4,039.39	
	SAFETY AND SHARED SERVICES MANAGER	165,000.00	13,006.69	, ,	6,730.61	8,050.83	
	ELEC TRANSMISSION & DISTRIBUTION SUPERVISOR INFORMATION TECHNOLOGY TECHNOLOGY RISK ADVISOR, EXP/PRIN	120,760.83 43,181.82	-	-	73,670.66 43,180.48	2.203.21	
	INFORMATION TECHNOLOGY PROJECT MANAGER, SENIOR	139,164.88	17,355.58	÷	4,782.74	4,054.77	
	CUSTOMER CARE PRODUCT MANAGER, SR/EXP/PRIN CUSTOMER CARE DIRECTOR/CHIEF	131,000.04 194,019.42	47,864.91	39,790.67	250.00	1,063.98 4,573.65	
	GENERAL COUNSEL CHIEF COUNSEL	239,512.54	91,977.88	212,238.91	10,099.00	1,104.87	
	GAS ENGR, CONSTR & OPS SUPERVISOR	143,109.84	19,894.60	-	4,614.32	11,016.46	
	HUMAN RESOURCES MANAGER ELEC TRANSMISSION & DISTRIBUTION MANAGER	51,154.51 142,814.66	24,670.91 22,059.95	-	30,429.79 8,167.13	2,793.72 7,408.92	
	SAFETY AND SHARED SERVICES AQUATIC BIOLOGIST, SENIOR - ESC	126,360.00	14,631.08	-	8,424.13	4,799.95	
	GENERATION SUPERVISOR ELEC BUSINESS AND PERFORMANCE MGMT DIRECTOR/CHIEF	163,051.70 133,857.68	23,118.55 47,495.77	123,216.62	66,222.66 14.887.32	2,432.42 3.841.89	
	ELEC TRANSMISSION & DISTRIBUTION SUPERVISOR	127,398.48	-	-	65,225.56	1,272.06	
	ELEC STRATEGY & ASSET MANAGEMENT PROGRAM MANAGER/SCIENTIST, SR/EXP GENERATION MANAGER	73,503.24 191,096.16	19,023.25 25,817.22	14,847.28	9,543.35 3,040.40	2,391.43 3,929.24	
	ELEC TRANSMISSION & DISTRIBUTION SUPERVISOR	130,650.04	19,411.18	· -	58,494.46	14,778.38	
	ENERGY POLICY & PROCUREMENT DIRECTOR/CHIEF ELEC TRANSMISSION & DISTRIBUTION SUPERVISOR	220,977.54 134,859.86	46,733.98 19,737.56	143,067.66	11,500.00 69,680.72	7,632.14 4.351.54	
	HUMAN RESOURCES GENERALIST, PRINCIPAL	134,859.86	26,205.73	-	69,080.72 49.99	1,825.80	
	HUMAN RESOURCES MANAGER	161,671.66	31,366.68	19,734.75	2,661.95 75.00	3,864.56	
	INFORMATION TECHNOLOGY PRODUCT SPECIALIST, SR/EXP GAS ENGR, CONSTR & OPS SUPERVISOR	141,779.30 131,219.20	15,088.71 19.325.29	- -	75.00 19,275.98	5,612.76 9.039.28	
	GENERATION PRINCIPAL	156,641.70	26,995.09	-	100.00	5,250.74	
	GAS ENGR, CONSTR & OPS MANAGER GAS ENGR, CONSTR & OPS MANAGER	126,893.86 146,819.80	20,856.51 26.121.12	-	8,481.60 8 720 84	17,856.53 39,992.01	
	ELEC TRANSMISSION & DISTRIBUTION SUPERVISOR	62,992.10	25,227.48		66,769.54	· -	
	GENERATION (NUC) PROCEDURE WRITER- ESC/SR ELEC TRANSMISSION & DISTRIBUTION SUPERVISOR	124,610.00 147,660.00	14,297.24 24,639.95	-	20,000.16 12,497.18	386.88 5.602.46	
	ELEC TRANSMISSION & DISTRIBUTION SUPERVISOR ELEC TRANSMISSION & DISTRIBUTION SENIOR DIRECTOR	147,660.00 240,819.54	24,639.95 93,111.69	174,700.52	12,497.18 1,796.32	5,602.46 6,957.79	
	ELEC TRANSMISSION & DISTRIBUTION ELECTRIC DISTRIBUTION ENGINEER	136,668.00	15,824.69		-	121.46	
	ELEC TRANSMISSION & DISTRIBUTION OPERATIONS SYSTEMS ENGINEER, EXP/PRIN INFORMATION TECHNOLOGY TECHNOLOGY RISK ADVISOR. EXP/PRIN	145,721.96 173.418.70	18,549.16 36,264.00	2,901.50	1,127.20 7,923.96	1,416.12 5.118.89	
	CUSTOMER CARE STRATEGIC ANALYST, EXP/PRIN	132,712.80	15,712.50	-	2,250.00	5,923.41	
	INFORMATION TECHNOLOGY TECHNOLOGY ARCHITECT, PRINCIPAL REGULATORY AFFAIRS ANALYST, EXP/PRIN	166,756.86 156,746.36	32,353.26 28.404.62	4,421.41	25.00	4,957.12 2,256.65	
		250,7-10.50	20,707.02		25.00	2,200.00	

March 1997	LAST NAME	INITIALS OCCUPATION	BASE COMPENSATION PAYMENTS (1)	INCENTIVE PAYMENTS (2)	LONG TERM INCENTIVE PROGRAM PAYMENTS (3)	OTHER PAYMENTS (4)	EXPENSE REIMBURSEMENTS (5)	NOTES
MILES 1,000 1,00		GENERATION SUPERVISOR	143,850.00 78,416.63	1,750.65	=	2,022.93	-	
ALL PROMOTHERS ASSUMEDIATION OF COLUMN COLUM		ELEC TRANSMISSION & DISTRIBUTION ATS ENGINEER SR/EXP/PRIN	89,018.16	10,115.40	=			
CONTROLL CASE PROTECT MANUAL SERVINGS CONTROLL AND ADDRESS OF THE STATE OF THE STA		CUSTOMER CARE MANAGER			€			
Column C		CUSTOMER CARE PRODUCT MANAGER, SR/EXP/PRN	145,685.00	24,987.29	= = = = = = = = = = = = = = = = = = =	1,530.00	8,508.17	
### CONTRACTORS ADDRESS ADDRES		INFORMATION TECHNOLOGY PROJECT MANAGER, SENIOR	125,219.48	16,398.64	-	25.00	4,956.45	
MARCH MARC				29,007.62	-		4.013.65	
GREATEN CONTRIBUTE AND STATE OF THE CONTRIBUTE STATE O		EXTERNAL AFFAIRS & PUBLIC POLICY MANAGER	129,847.50		10,716.44			
Column C				25,060.17	-	4,909.08	450.00	
LE EMBORAS ON PERSONAL MONTE AND		ELEC TRANSMISSION & DISTRIBUTION SUPERVISOR	34,555.67	19,913.44	÷		=	
PRESENTATION OF CONTROLLED 1,000				-	=			
MARTER M		ELEC TRANSMISSION & DISTRIBUTION SUPERVISOR	154,002.16		Ţ.,	-		
CRETOMER CANCELLY MANAGEMENT AND ADDRESS A					-		101711	
MANASH MANASH MANASH 100		CUSTOMER CARE CUSTOMER MANAGER, SR/EXP/PRIN	125,475.96		- -			
MARCH MARC		ELEC TRANSMISSION & DISTRIBUTION MANAGER	168,372.84		20,752.06			
MARCH CROWNER OF STREET MANAGES 19,1464 12,1757 1,0640 1,0717 1,0640 1,0717 1					-			
REAL TRANSMIRTOR ADDRESS AND		GAS ENGR, CONSTR & OPS SENIOR MANAGER	193,156.84	32,537.97		=	2,760.13	
GREEKE THE STREET STR		ELEC TRANSMISSION & DISTRIBUTION DIRECTOR/CHIEF ELEC TRANSMISSION & DISTRIBUTION SENIOR MANAGED	184,012.34 180,432.00	42,175.54	21,664.30	31,351.05		
Section 1979		GENERATION SUPERVISOR	102,372.52	21,817.23	-	30,063.00	-	
GAS DECE LIDEATE ON SAMPLESS GENERATES STEPATIONS G		GAS ENGR, CONSTR & OPS SUPERVISOR			€	200.00		
ACCOUNT OF THE PROPERTY NAMED 1.00.00		ELEC TRANSMISSION & DISTRIBUTION ELECTRIC PROCESS ENGINEER, PRINCIPAL GAS ENGR, CONSTR & OPS MANAGER	169,199.66	29,964.24	2,147.11			
AMERICAN DESIGNATION SECURITY SPECIAL STATES 1,506.17 1,506.		GAS ENGR, CONSTR & OPS DIRECTOR/CHIEF			113,517.96	26,254.33		
GENERATIN GRUPTUNGEN CONTROLLED AND AND THE PROPERTY OF THE PR		GENERA HON SUPERVISOR SAFETY AND SHARED SERVICES SAFETY SPECIALIST, SENIOR			-			
CAMPAINT NOT INCIDENCE ASSESSMENT ALL STATES 100.005 10.005		GENERATION SUPERVISOR			-			
HELT RANSMERSING ROTEUTION PARAMETERS (ENGINEED INVOICE) 10,001 1,000		FINANCE AND RISK BUSINESS FINANCE ANALYST, PRINCIPAL GENERATION HH (NLC) ENGINEER, SR/PRINCIPAL - ESC		17,590.47	-	9,115.72 22,630,68		
HILAMA RESOURCES PRINCIPAL HEAT PRANSMENSIVE RESURTIVE CERN FRIEDRAN HEAT PRANSMENSIVE RESURTIVE RESURTIVE RESURT RESUR		ELEC TRANSMISSION & DISTRIBUTION TRANSM LINE ENGINEER-PRJ ENGG/SR	145,560.00		Ţ.,	10,635.14	1,539.15	
GENEATION SUPERVISION LEAF TRANSMISSION A ENTREILETENC CEREO PORGRAM GENEATION SUPERVISION SUPERVISI		ELEC TRANSMISSION & DISTRIBUTION PROJECT MANAGER ESC, SR HI MAN DESCRIPCING PROJECTION		17,709.57	€			
HEAT CRAMMISSION & DITEMPTION ELECTRIC CERE PROBLEM GENERATION SCIPPED RIDES (CHE DIDGS SIR MILE) 15,000.58		GENERATION SUPERVISOR		22,068.20	- -			
GENERATION SUPERVISION (1998) SPOCKES ANALYST EXPERISON (1998) (1908) SPOCKES ANALYST EXPERISON (1998) SPOCKES ANALYST EXPERISON (19		ELEC TRANSMISSION & DISTRIBUTION ELECTRIC CREW FOREMAN	127,154.67	-	-		-	
HEET THANSMESSING A DESTRIBUTION BISSINGS PROCESSES, SALALYSE, EXPERTS GAS 14,570.01 10,707.21		ELEC TRANSMISSION & DISTRIBUTION CIVIL ENGINEER PRIN & PRJ ENGG, SR GENERATION SUPERVISOR			-		1,415.99	
CASE SOURCE CONSTIT & OFF GOST TRANSMESSIN PROBLEMES, SINDER CASE			148,352.04	20,582.06	-			
ENRIGOY PLOCEN PROCUESTION DAY AREAD ANALYSIS, SELECTRIC 192,599.66 13,103.57 15,0					49,780.92			
GENERAL COUNSEL MANAGEM COURSE. PRIGRATION TO COURSE MANAGEM COUNSEL SEPRICIPAL BIRCHARD HI GENERATION PLANNEL SEC 1.000 1.0		ENERGY POLICY & PROCUREMENT DAY AHEAD ANALYST, SR/EXPERT	129,539.66		÷	50.00	-	
NORMANTON TECHNOLOFY INSINSINS AGCHITECT, SEPRENCIPAL 146,141 66 21,75.13 2,109.85 3,007.16 3,05.71 6		GAS ENGR, CONSTR & OPS ANALYST, EXP/PRIN GENERAL COLINSEI MANAGING COLINSEI		82 385 22	146 850 20	557.62 17.652.44		
GENERATION HIGHERISTRON PLANNER - ISC GENERATION PLAN EXPENDED - ISC GENERATION PLAN EXPEND		INFORMATION TECHNOLOGY BUSINESS ARCHITECT, SR/PRINCIPAL	146,141.66	21,375.13	-	2,109.85	-	
GENERATION NUTCO CHEMISTRY ENGINEERS. ST. 418-24 GENERATION NUTCO CHEMISTRY ENGINEERS. ST. 418-24 GENERATION NUTCO CHEMISTRY ON PRODUCT SERVICE SC. ST. 418-24 GENERATION NUTCO CHEMISTRY ON PRODUCT SERVICE SC. ST. 418-24 HNANCE AND REST DRECTOR CHEFF GLAS PERG. COUNTRY OF STRONG CHEMISTRY OF STRONG CH				20,170.86	=			
GAS ENGR, CONSTR & OF PRODECT MANAGER REC., SE FLANCE AND RED EMECTROCK (1915) FLANCE AND RED EMECTROCK (1915) FLANCE AND RED EMECTROCK (1915) CLISTOMER CARE SPAIGN MANAGER CLISTOMER CARE SPAIGN MANAGER GENERATION PRICEDAL GAS ENGR, CONSTR & OF SERRING MANAGER GENERATION PRICEDAL GAS ENGR, CONSTR & OF SERRING MANAGER ELE CHANNESSON & DETERMITION LEAD TRANSM CONSTRUCTION PSPECTOR, SR CLISTOMER CARE SPAIGN AND CONSTR & OF SERRING MANAGER ELE CHANNESSON & DETERMITION LEAD TRANSM CONSTRUCTION PSPECTOR, SR CLISTOMER CARE SPAIGN AND CONSTR & OF SUPERVISOR CHARLES AND CONSTR & OF SUPERVISOR CHAR		GENERATION (NUC) CHEMISTRY ENGINEER/SR - ESC		20,071.76		11,034.75		
FRANCE AND BISS DIRECTOR CHIEF GAS ENRY COUNTR & O'S SUREVENOR GAS ENRY COUNTR & O'S SUREVENOR GAS ENRY COUNTR & O'S SUREVENOR GENERATION PROCEDAL GAS ENRY COUNTR & O'S SUREVENOR GENERATION PROCEDAL GAS ENRY COUNTR & O'S SURION MANAGER GENERATION SUREVENOR GENERATION SURVENOR GENERATION SURVENOR GENERATION PLANAMER SECURE GENERATION PLANAMER SECU		INFORMATION TECHNOLOGY HH TELECOMMUNICATIONS ENGR-ESC, SR			-			
CUSTOMER CARE SENIOR MANAGER GENERATION BANAGER GENERATION MANAGER GEN		FINANCE AND RISK DIRECTOR/CHIEF			40,064.36	18,723.91	4,459.19	
GENEATION PENCPAL GAS FORC, CONSTR. & O'BS SINOR MANAGER GAS FORC, CONSTR. O'BS SINOR MANAGER GAS FORC, CONSTR. & O'BS SINOR MANAGER GA					4.050.05	1,742.28		
GAS ENGR, CONSTR & OPS SENIOR MANAGER ELECT TRANSMISSION & DESTRUCTION INSPECTOR, SR ELECT TRANSMISSION & DESTRUCTION PROPERTOR SR ELECT TRANSMISSION & DESTRUCTION					4,352.25	11.319.88		
ELC TRANSMISSION & DISTRIBUTION LEAD TRANSM CONSTRUCTION INSPECTOR, SR CAS FORC, CONSTR & OR SPERVISOR CAS FORC, CONSTR & OR SPERVISOR CUSTOMER CARE SERVICE MANAGER CUSTOMER CARE SERVICE MANAGER SERVICE MANAGER CUSTOMER CARE SERVICE MANAGER SERVICE SERVICE MANAGER SERVICE MANAGER CUSTOMER CARE SERVICE MANAGER SERVICE SERVICE SERVICE SERVICE SERVICE SERVICE MANAGER SERVICE SERVICE MANAGER SERVICE SERVICE MANAGER SERVICE S		GAS ENGR, CONSTR & OPS SENIOR MANAGER	160,641.54		-	10,303.36	20,638.91	
GAS ENGR. CONSTR. & OBS SUPERVISOR CUSTOMER CARE SENDR AMANGER CUSTOMER CARE SENDR AMANGER 164.249496 31,722.33 14.96.05 3,000.00 74,71.10 SAFETY AND SHARED SERVICES DIRECTOR CHIEF SAFETY AND SHARED SERVICES DIRECTOR SAFETY AS ACCURATE AS CHIEF CONTROL OF SAFETY AS ACCURATE AS ACCURAT		ELEC TRANSMISSION & DISTRIBUTION SUPERVISOR FI FC TRANSMISSION & DISTRIBUTION I FAD TRANSM CONSTRUCTION INSPECTOR SR	131,735.31 125.429.20	19,711.65 14,774.24				
SAFETY AND SHARED SERVICES MANAGER 1674,8736 26,138:60 3.251.16 73.01.21 2,69.073 3,45.27 2,67		GAS ENGR, CONSTR & OPS SUPERVISOR	129,905.30	9,369.08	-	94,729.95	776.39	
14,874 6								
ELEC TRANSMISSION & DISTRIBUTION MANAGER 140,988.46 25,276.84		SAFETY AND SHARED SERVICES MANAGER		26,139.60	73,011.21			
GENERATION SENIOR GENERATION PLANNER - ESC FINANCE AND RISK SENIOR DIRECTOR GAS ENGR, CONSTR & OPS GAS FIMP ASSET SPECIALIST, EXPERT 134,113.50 LEC TRANSMISSION & DISTRIBUTION MANAGER, SKEEPPRA ELEC TRANSMISSION & DISTRIBUTION MANAGER ELEC TRANSMISSION & DISTRIBUTION MANAGER ELEC TRANSMISSION & DISTRIBUTION MANAGER ELEC TRANSMISSION & DISTRIBUTION PROJECT MANAGER BENGR-ESC, SR BLAG TRANSMISSION & DISTRIBUTION PROJECT MANAGER SYSTEM SPECIALIST, PRINCIPAL BLAG TRANSMISSION & DISTRIBUTION PROJECT MANAGER SYSTEM SPECIALIST, PRINCIPAL BLAG TRANSMISSION & DISTRIBUTION PROJECT MANAGER SYSTEM SPECIALIST, PRINCIPAL BLAG TRANSMISSION & DISTRIBUTION PROJECT MANAGER SYSTEM SPECIALIST, PRINCIPAL BLAG TRANSMISSION & DISTRIBUTION BENINGS SYSTEM SPECIALIST, PRINCIPAL BLAG TRANSMISSION & DISTRIBUTION BUSINESS SYSTEM SPECIALIST, PRINCIPAL BLEC TRANSMISSION & DISTRIBUTION SENIOR MANAGER BLAG TRANSMISSION &		INFORMATION TECHNOLOGY OPERATIONS ARCHITECT, PRINCIPAL	140,000.44		÷ ·	2.007.20	2.040.00	
HNANCE AND RISK SENIOR DIRECTOR GAS ENGR, CONSTR & OFF GAS FIBMP ASSETS SPECIALIST, EXPERT 13,4113.50 14,906.72 14,906.72 15,923.66 22,874.41 - 8,500.00 29,21,33 ELEC TRANSMISSION & DISTRIBUTION MANAGER, REXPIPRN 15,923.66 22,874.41 - 8,500.00 29,21,33 ELEC TRANSMISSION & DISTRIBUTION MANAGER, REXPIPRN 15,923.66 22,874.41 - 8,500.00 29,21,33 ELEC TRANSMISSION & DISTRIBUTION MANAGER, REXPIPRN 15,932.66 22,874.41 - 8,500.00 29,21,33 ELEC TRANSMISSION & DISTRIBUTION MANAGER, REXPIPRN 15,932.66 22,874.41 - 7,253.75 23,158.68 - 17,260.00 29,21,33 ELEC TRANSMISSION & DISTRIBUTION PROJECT MANAGER, RISENGR-ESC, SR 18,800.04 29,740.07 29		GENERATION SENIOR GENERATION PLANNER - ESC	92,558.48	· -	-	37,634.57		
CUSTOMER CARE PRODUCT MANAGER, SREXPPRN \$15,923.66 \$22,874.41 \$15,923.66 \$22,874.41 \$11,782.63 \$27,02 EXTERNAL AFFAIRS & PUBLIC POLICY DIRECTORCHIEF \$18,800.04 \$2,974.07 \$2,974.					187,644.38			
ELEC TRANSMISSION & DISTRIBUTION MANAGER EXTERNAL AFFRISE & PUBLIC POLICY DIRECTORCHIFF EXERNAL AFFRISE & PUBLIC POLICY DIRECTORCHIFF ELEC TRANSMISSION & DISTRIBUTION PROJECT MANAGER BSENGR-ESC, SR 159,800.00 17,892.76 GAS ENGR, CONSTR & OPB SUBLINSES SYSTEM SPECIALIST, PRINCIPAL 161,086 22,547.02 17,000 17,892.76 184,000,85 18		GAS ENGR, CONSTR & OPS GAS FINIT ASSET SPECIALIST, EXPERT CUSTOMER CARE PRODUCT MANAGER, SR/EXP/PRN						
ELEC TRANSMISSION & DISTRIBUTION PROJECT MANAGER BSENGR-ESC, SR GAS ENGR, CONSTR & OP BUSINESS SYSTEM SPECIALIST, PRINCIPAL. 141,169,86 22,547,02 - 976,52 40,210,83 INFORMATION TECHNOLOGY SUPERVISOR 155,227,46 118,800,85 17,906,23 1,450,75 3,388,00 3,729,08 SAFETY AND SHARED SERVICES ENVIRONMENTAL POLICY SPECIALIST, PRN 150,129,34 29,060,25 27,006,23 1,450,75 3,388,00 3,729,08 SAFETY AND SHARED SERVICES ENVIRONMENTAL POLICY SPECIALIST, PRN 150,129,34 29,060,25 1,450,75 3,700,00 8,213,91 GENERATION MANAGER 149,225,81 19,218,96 19,769,38 19,218,96 19,769,38 19,769,38 19,769,38 19,769,38 19,769,38 19,769,38 19,769,38 19,769,38 19,769,38 19,769,38 19,769,38 19,769,38 19,769,38 19,769,38 19,769,38 19,779,38 19,779,38 11,184,00 11,700,44 11,		ELEC TRANSMISSION & DISTRIBUTION MANAGER	149,397.96	23,158.68				
GAS ENGR, CONSTR & OPS BUSINESS SYSTEM SPECIALIST, PRINCIPAL INFORMATION TECHNOLOGY SUPERVISOR SAFETY AND SHARED SERVICES ENVIRONMENTAL POLICY SPECIALIST, PRN GENERATION MANAGER GAS ENGR, CONSTR & OPS SUPERVISOR SAFETY AND SHARED SERVICES ENVIRONMENTAL POLICY SPECIALIST, PRN GENERATION MANAGER GAS ENGR, CONSTR & OPS SUPERVISOR GAS ENGR, CONSTR & OPS SUPERVISOR INFORMATION TECHNOLOGY ADMINIANAYST. SR.EXP ELEC STRATEGY & ASSET MANAGEMENT ENGRE, SR.EXP ELEC STRATEGY & ASSET MANAGEMENT ENGRE, SR.EXP ELEC TRANSMISSION & DISTRIBUTION BUSINESS SYSTEM SPECIALIST, EXPERT ELEC TRANSMISSION & DISTRIBUTION SURVER MANAGER ELEC TRANSMISSION & DISTRIBUTION SURVER TRECHIQUE AUGUST AUGUST AUGUST SPECIALIST, EXPERT ELEC TRANSMISSION & DISTRIBUTION SURVER TRECHIQUE AUGUST AUGUST SPECIALIST, EXPERT ELEC TRANSMISSION & DISTRIBUTION SURVER TRECHIQUE AUGUST AUGUST SPECIALIST, EXPERT ELEC TRANSMISSION & DISTRIBUTION SURVER TRECHIQUE AUGUST SPECIALIST, EXPERT ELEC TRANSMISSION & DISTRIBUTION SURVER TRECHIQUE AUGUST SPECIALIST, EXPERT ELEC TRANSMISSION & DISTRIBUTION SURVER TRECHIQUE AUGUST SPECIALIST, EXPERT ELEC TRANSMISSION & DISTRIBUTION SURVER TRECHIQUE AUGUST SPECIALIST, EXPERT ELEC TRANSMISSION & DISTRIBUTION SURVER TRECHIQUE AUGUST AUGUST SPECIALIST, EXPERT ELEC TRANSMISSION & DISTRIBUTION SURVER TRECHIQUE AUGUST		EXTERNAL AFFAIRS & PUBLIC POLICY DIRECTOR/CHIEF FLEC TRANSMISSION & DISTRIBUTION PROJECT MANAGER BSENGR-FSC. SR			7,253.75			
CUSTOMER CARE MANAGER CUSTOMER CARE MANAGER SAFETY AND SHARED SERVICES ENVIRONMENTAL POLICY SPECIALIST, PRN SAFETY AND SHARED SERVICES ENVIRONMENT AND SHORE AND SHARED SERVICES ENVIRONMENT AND SHARED SERVICES END S		GAS ENGR, CONSTR & OPS BUSINESS SYSTEM SPECIALIST, PRINCIPAL	141,160.86	22,547.02	-	976.52	40,210.83	
SAFETY AND SHARED SERVICES ENVIRONMENTAL POLICY SPECIALIST, PRN 150,129.34 29,060.25 3,700.00 8,213.91		INFORMATION TECHNOLOGY SUPERVISOR CUSTOMER CARE MANAGER	135,227.46 146,465.30		1 450 75			
GAS ENGR, CONSTR & OPS SUPERVISION INFORMATION TECHNOLOGY ADMINIVANAYT, SRJEXP ELEC STRATEGY & ASSET MANAGEMENT ENGR, SREXP ELEC STRATEGY & PROCULEMENT ENGR, SREXP 14,184.00 22,323.40 23,285.66 760.44 ENERGY POLICY & PROCULEMENT ENGRY OF DUCKY & PLANNING ANALYST, EXPPRN 137,164.66 17,00.44 1,520.00 ELEC TRANSMISSION & DISTRIBUTION BUSINESS SYSTEM SPECIALIST, EXPERT 19,393.95 ELEC TRANSMISSION & DISTRIBUTION SENIOR MANAGER 180,477.00 180		SAFETY AND SHARED SERVICES ENVIRONMENTAL POLICY SPECIALIST, PRN	150,129.34	29,060.25	-	3,700.00	8,213.91	
INFORMATION TECHNOLOGY ADMINANAYST, SREXP 56,641.52 15,552.08 3,233.10					=			
ELEC STRATEGY & ASSET MANAGEMENT ENGR, SREXP 1, 14,184,00 22,323,40 - 32,895.66 760.44 ENERGY POLICY & PROCULEMENT ENGRGY POLICY & PLANNING ANALYST. EXPPRN 137,166.46 17,700.44 - 1,520.00 - 1,520.00 ELEC TRANSMISSION & DISTRIBUTION BUSINESS SYSTEM SPECIALIST, EXPERT 19,393.95 284.56 ELEC TRANSMISSION & DISTRIBUTION SENIOR MANAGER 180,477.00 38,990.85 12,685.75 10,523.85 7,233.16 ENERGY POLICY & PROCUREMENT REGULATORY ANALYST, PRINCIPAL 153,566.86 27,217.04 - 25.00 4,700.52 ELEC TRANSMISSION & DISTRIBUTION SURGINEER-ESC 143,882.00 17,423.98 - 2,225.46 9,161.87 ELEC TRANSMISSION & DISTRIBUTION SURGINEER-ESC 128,974.75 - 130,199.97 3,294.82 ELEC TRANSMISSION & DISTRIBUTION SENIOR MANAGER 174,686.91 35,842.58 15,843.45 5,200.00 5,678.57 SAFETY AND SHARED SERVICES LAND SURVEYOR, SENIOR \$ 129,640.00 14,363.20 1-1,788.79 1,755.53		INFORMATION TECHNOLOGY ADMIN/ANAYST, SR/EXP	56,641.52	15,552.08	-	3,233.10	=	
ELEC TRANSMISSION & DISTRIBUTION BUSINESS SYSTEM SPECIALIST, EXPERT 19,393.95 284.56		ELEC STRATEGY & ASSET MANAGEMENT ENGR, SR/EXP			-		760.44	
ELEC TRANSMISSION & DISTRIBUTION SENIOR MANAGER 180,477.00 38,998.5 12,688.75 10,523.85 7,233.16 ENERGY POLICY & PROCULERBURT REGULATORY NALIVST, PRINCIPAL 153,566.86 27,217.04 25.00 4,703.2 ELEC TRANSMISSION & DISTRIBUTION AUTOMATION ENGINEER-ESC 143,882.00 17,423.98 2,225.46 2,225.46 9,161.87 ELEC TRANSMISSION & DISTRIBUTION SUPERVISOR 12,8974.75 15,943.45 15,843.45 5,200.00 5,678.57 ELEC TRANSMISSION & DISTRIBUTION SENIOR MANAGER 17,4686.91 15,842.58 15,843.45 5,200.00 1,785.75 ELEC TRANSMISSION & DISTRIBUTION SENIOR MANAGER 12,664.00 14,363.20 1,788.79 1,755.31 ELEC TRANSMISSION & DISTRIBUTION SENIOR MANAGER 17,857.75 1,755.31 ELEC TRANSMISSION & DISTRIBUTION SENIOR MANAGER 12,664.00 14,363.20 1,788.79 1,755.31 ELEC TRANSMISSION & DISTRIBUTION SENIOR MANAGER 12,664.00 14,363.20 1,788.79 1,755.31 ELEC TRANSMISSION & DISTRIBUTION SENIOR MANAGER 12,664.00 14,363.20 1,788.79 1,755.31 ELEC TRANSMISSION & DISTRIBUTION SENIOR MANAGER 12,664.00 14,363.20 1,788.79 1,755.31 ELEC TRANSMISSION & DISTRIBUTION SENIOR MANAGER 12,664.00 14,363.20 1,788.79 1,755.31 ELEC TRANSMISSION & DISTRIBUTION SENIOR MANAGER 1,788.79 1,755.31 ELEC TRANSMIS		ENERGY POLICY & PROCUREMENT ENERGY POLICY & PLANNING ANALYST, EXP/PRN ELEC TRANSMISSION & DISTRIBUTION BUSINESS SYSTEM SPECIALIST, EXPERT	137,166.46 19,393.95	17,700.44	- -	1,520.00	284.56	
ELEC TRANSMISSION & DISTRIBUTION AUTOMATION ENGINEER-SC 143,882.00 17,423.98 2,225.46 9,161.87 ELEC TRANSMISSION & DISTRIBUTION SUPERVISOR 128,974.75 130,199.97 3,294.82 ELEC TRANSMISSION & DISTRIBUTION SENIOR MANAGER 174,686.91 35,842.58 15,843.45 5,200.00 5,578.57 SAFETY AND SHARED SERVICES LAND SURVEYOR, SENIOR 129,654.00 14,363.20 1,788.79 1,755.53		ELEC TRANSMISSION & DISTRIBUTION SENIOR MANAGER	180,477.00		12,685.75		7,233.16	
ELEC TRANSMISSION & DISTRIBUTION SUPERVISOR 128,974.75 130,199.97 3,294.82 ELEC TRANSMISSION & DISTRIBUTION SENIOR MANAGER 174,686.91 35,842.58 15,843.45 5,200.00 5,678.57 SAFETY AND SHARED SERVICES LAND SURVEYOR, SENIOR 129,644.00 14,363.20 1,758.79 1,775.53					- -			
SAFETY AND SHARED SERVICES LAND SURVEYOR, SENIOR 129,654.00 14,363.20 1,758.79 1,775.53		ELEC TRANSMISSION & DISTRIBUTION SUPERVISOR	128,974.75	-	- -	130,199.97	3,294.82	
SAFETY AND SHARED SERVICES MANAGER 148,997.16 26,336.33 - 2,435.80 4,662.94		ELEC TRANSMISSION & DISTRIBUTION SENIOR MANAGER SAFETY AND SHARED SERVICES LAND SURVEYOR, SENIOR		35,842.58 14.363.20	15,843.45			
		SAFETY AND SHARED SERVICES MANAGER			-			

LAST NAME INITIALS	OCCUPATION	BASE COMPENSATION PAYMENTS (1)	INCENTIVE PAYMENTS (2)	LONG TERM INCENTIVE PROGRAM PAYMENTS (3)	OTHER PAYMENTS (4)	EXPENSE REIMBURSEMENTS (5)	NOTES
	REGULATORY AFFAIRS CASE MANAGER, EX/PRIN ELEC TRANSMISSION & DISTRIBUTION ELECTRIC STDS ENGR, SR CNSLTNG	129,009.96 170.208.00	16,345.53 22,323,40	=	6,654.04 3,497.18	2,990.40 8.820.94	
	EXTERNAL AFFAIRS & PUBLIC POLICY DIRECTOR/CHIEF	195.858.30	50,120.93	83,271.39	1.800.00	7,305.44	
	CUSTOMER CARE STRATEGIC ANALYST, EXP/PRIN	82,008.01	16,912.08	-	11,356.19	=	
	GAS ENGR, CONSTR & OPS ANALYST, EXPERT	132,653.80	15,254.21	-	-	2,641.13	
	INFORMATION TECHNOLOGY PRODUCT SPECIALIST, SR/EXP ELEC TRANSMISSION & DISTRIBUTION SUPERVISOR	129,020.84 124,065.11	17,942.23		4,976.13 72,378.94	2,631.42 480.23	
	SAFETY AND SHARED SERVICES MANAGER	126,093.80	17,943.25	-	7,525.58	7,915.48	
	ELEC TRANSMISSION & DISTRIBUTION OUTAGE PLANNER, EXPERT	129,337.20	15,356.47	-	5,259.84	8,301.24	
	ELEC TRANSMISSION & DISTRIBUTION ELEC DISTRIBUTION OPS ENGINEER GENERATION PLANNER - ESC	143,496.00 128,934.73	16,616.14	€	22,556.24 33,737.46	=	
	INFORMATION TECHNOLOGY ENTERPRISE CHANGE ADVISOR, EXP/PRIN/CHIEF	155,000.04			33,737.40	4,031.03	
	GENERATION SENIOR DIRECTOR	243,006.96	53,508.95	62,036.21	7,500.00	19,562.77	
	GAS ENGR, CONSTR & OPS GAS IM ENGINEER, PRINCIPAL	161,140.80	30,529.28	1,450.75	7 788 47	13,515.13	
	ELEC TRANSMISSION & DISTRIBUTION SUPERVISOR GAS ENGR, CONSTR & OPS GAS PROJECT PLANT ENGINEER, SR/PRN - ESC	136,800.04 133,668.00	21,077.22 11,294.13	-	7,788.47 8,285.96	1,404.77 2,970.59	
	CUSTOMER CARE MANAGER	140,704.30	24,919.75	7,509.95	1,357.00	12,690.78	
	SAFETY AND SHARED SERVICES MANAGER	143,901.96	22,953.73	· -	1,444.68	=	
	SAFETY AND SHARED SERVICES SUPERVISOR SAFETY AND SHARED SERVICES LAND PLANNER SENIOR	98,650.17 125,428.00	20,433.24	€	18,611.92 17,456.13	6,692.44 2,043.66	
	ELEC TRANSMISSION & DISTRIBUTION PROJECT MANAGER BSENGR-ESC	143,496.00	13,831.99	-	11,450.15	2,043.00 8.119.60	
	INFORMATION TECHNOLOGY SENIOR MANAGER	189,100.00	34,889.03	9,784.25	3,257.00	8,778.12	
	GAS ENGR, CONSTR & OPS SUPERVISOR	130,156.70	17,290.50		1,000.00	7,589.74	
	CUSTOMER CARE SENIOR MANAGER INFORMATION TECHNOLOGY PRODUCT SPECIALIST, SR/EXP	173,992.50 134,820.84	30,863.12 13,567.91	14,960.05	3,000.00 1,150.00	4,105.57 177.30	
	REGULATORY AFFAIRS SENIOR MANAGER	192,481.00	37,300.56	33,309.43	5,359.64	622.96	
	GENERAL COUNSEL SUPERVISOR	126,066.64	19,656.54	· -	2,447.99	2,936.92	
	GENERATION (NUC) QUALITY AUDITOR - ESC/SR ELEC TRANSMISSION & DISTRIBUTION MANAGER	135,156.00 149,780.36	14,728.43 30,257.35	4,608.45	1,174.32 19.807.65	4,724.36 28,507.94	
	GENERATION PLANNER - ESC	117,295.60	30,237.33	4,006.43	115,987.43	5,256.47	
	GAS REGULATORY STRATEGY GAS REGULATORY SPECIALIST, PRINCIPAL	192,311.04	37,943.26	82,488.77	6,538.55	358.56	
	REGULATORY AFFAIRS RATE ANALYST, PRINCIPAL	144,666.68 223,933,70	22,918.38	-	1,000.00	225.00	
	FINANCE AND RISK DIRECTOR/CHIEF GENERATION SUPERVISOR	223,933.70 152,409.50	52,873.30 21,602.75	141,946.00	17.892.93	4,882.99 450.00	
	CUSTOMER CARE CUSTOMER RELATIONSHIP MANAGER, EXP/PRIN	126,905.96	16,855.72	-	2,050.00	8,031.34	
	ELEC TRANSMISSION & DISTRIBUTION SUBSTATION ENGR-PRJ ENGG, SR	146,938.00	16,054.97	-	6,121.48	1,267.92	
	GENERATION PRJ ENGINEER-ESC, SR GAS ENGR, CONSTR & OPS GAS FIMP ENGINEER, SENIOR	130,524.00 129,530.20	16,428.74 15,662.28	-	23,863.07 4 375 16	6,670.85 8,072.97	
	GENERATION SUPERVISOR	163,510.83	21,444.79	-	22,738.73	1,916.60	
	INFORMATION TECHNOLOGY DIRECTOR/CHIEF	201,035.00	62,268.50	59,385.00	17,925.40	18,718.28	
	GAS ENGR, CONSTR & OPS MANAGER GENERATION DIRECTOR/CHIEF	145,050.84 176,059.50	22,515.98 38.182.13	5,968.06 6,499.36	3,340.86 48.025.91	6,785.89 27,210.82	
	ELEC TRANSMISSION & DISTRIBUTION SUBSTN STRATGY ENGR, SR CNSLTNG	170,208.00	24,937.85	0,499.30	7,446.53	4,695.13	
	ELEC TRANSMISSION & DISTRIBUTION PROTECTION ENGINEER, SR	160,608.00	18,514.86	=	16,029.02	283.42	
	CUSTOMER CARE MANAGER	139,122.98	23,806.03	1,450.75	50.00	11,508.10	
	ELEC TRANSMISSION & DISTRIBUTION SUPERVISOR GENERATION SENIOR GENERATION PLANNER - ESC	154,254.00 132,969.80	16,469.69	= = =	1,225.95 42,601.49	1,863.66	
	INFORMATION TECHNOLOGY PROJECT MANAGER, SENIOR	130,449.44	16,136.81	=	3,218.33	719.28	
	GAS ENGR, CONSTR & OPS SUPERVISOR CUSTOMER CARE MANAGER	128,011.85 141.889.54	17,468.58 24,905.64	-	16,543.02 1,647.60	41,384.83 6,970.20	
	INFORMATION TECHNOLOGY PROGRAMMER ANALYST, EXP/PRN	141,889.54	24,905.64 15.074.97	-	18,977.02	6,970.20	
	ELEC TRANSMISSION & DISTRIBUTION PROJECT MANAGER BSENGR-ESC, SR	160,606.00	18,919.76	=	35.22	7,235.45	
	GENERATION SUPERVISOR FINANCE AND RISK MANAGER	138,375.00 147.375.70	14,786.55 25.481.74	€	18,761.48 2,912.68	435.09 1,224.41	
	ELEC TRANSMISSION & DISTRIBUTION SUPERVISOR	147,375.70	25,481.74 20,740.10	-	2,912.68 38,490.53	378.92	
	GENERATION MANAGER	173,684.96	30,660.36	19,868.66	6,228.50	13,756.52	
	INFORMATION TECHNOLOGY SUPERVISOR	144,325.00	23,419.18 24,156.12	11.584.23	-	4.385.79	
	GENERATION MANAGER ENERGY POLICY & PROCUREMENT MANAGER	180,491.64 146,678.66	24,136.12 28,435.66	1,450.75	130.00	4,385.79	
	INFORMATION TECHNOLOGY SUPERVISOR	130,412.45	21,491.56	=	1,000.00	36,295.78	
	CUSTOMER CARE MANAGER	176,970.96	36,869.28	9,283.61	10,223.61	3,927.03	
	GENERATION SUPERVISOR INFORMATION TECHNOLOGY DIRECTOR/CHIEF	137,247.46 203.329.20	19,459.82 66,714.00	160,596.22	15,385.85 10,250.00	2.368.35	
	ELEC TRANSMISSION & DISTRIBUTION SUPERVISOR	126,591.80	18,073.33	100,590.22	21,577.44	15,499.06	
	SAFETY AND SHARED SERVICES MANAGER	151,500.30	29,393.30	11,771.69	1,075.00	8,515.84	
	ELEC TRANSMISSION & DISTRIBUTION WORK METHODS & PROCED SPCLIST/SR/EXP ETHICS & COMPLIANCE SENIOR DIRECTOR	142,065.00 245,306.30	16,800.69 107,318.18	188,375.76	19,054.54	2,272.73 13,958.15	
	INFORMATION TECHNOLOGY SOLUTIONS ARCHITECT, PRINCIPAL	172,188.20	29,132.23	100,373.70	5,505.28	15,453.13	
	ELEC TRANSMISSION & DISTRIBUTION MANAGER	172,730.00	33,922.38	-	3,009.36	47,436.21	
	CUSTOMER CARE DIRECTOR/CHIEF ELEC TRANSMISSION & DISTRIBUTION EGI INTERCONNECTION MANAGER - ESC, SR	184,737.36 132,817.52	52,666.55	79,970.48	3,000.00 75.00	10,908.82 1,191.37	
	GENERATION (NUC) PERF IMPROVEMENT COORD-ESC	147,144.00	9,736.19		5,340.23	-	
	GENERATION OUTAGE SPECIALIST, SR/EXP	146,694.00	17,584.51	-	41,582.82	13,335.21	
	SAFETY AND SHARED SERVICES DIRECTOR/CHIEF INFORMATION TECHNOLOGY ERP FUNCTIONAL ANALYST, EXPERT	172,136.43 129,999,96	37,312.57	10,356.08	4,589.60 18,964.50	30,889.13 1,273.38	
	INFORMATION TECHNOLOGY BUSINESS SPECIALIST, PRIN	173,268.84	29.315.87	- -	10,704.50	9.465.53	
	GAS ENGR, CONSTR & OPS GAS IM ENGINEER, PRINCIPAL	161,799.34	19,629.84	-	-	8,307.09	
	GAS ENGR, CONSTR & OPS SUPER VISOR ELEC TRANSMISSION & DISTRIBUTION SUPER VISOR	151,592.04 142,337.78	23,443.16 16,458.18	=	2,713.96 16,706.81	13,397.97 2,963.76	
	ELEC TRANSMISSION & DISTRIBUTION MANAGER	150,000.00	-	- -	10,700.01	1,636.16	
	ELEC TRANSMISSION & DISTRIBUTION MAINTNCE & CONSTR ENGR, JRNY/SR	170,208.00	19,708.95	-	150.00	121.28	
	GENERATION SUPERVISOR CUSTOMER CARE PROGRAM MANAGER, SR/EXP/PRIN	185,092.86 143,259.96	28,590.42 17,708.07	-	100,859.06 12,672.78	1,515.71 3,888.54	
	INFORMATION TECHNOLOGY APPLICATIONS OPS ANALYST, SR-ESC	143,259.96 132,825.00	17,708.07	-	2,331.12	3,888.54 1,625.23	
	ENERGY POLICY & PROCUREMENT MANAGER	167,607.04	29,608.04	-	25.00	· -	
	SAFETY AND SHARED SERVICES SUPPLIER QUALITY/RESP SR/EXP/PRIN GENERATION SUPERVISOR	127,812.54 146,315,36	6,448.78 20.729.28	=	50.00 24.687.30	6,683.07	
	ELEC TRANSMISSION & DISTRIBUTION SUPERVISOR	146,315.36 110,902.50	20,729.28 22,112.73	-	24,687.30 20,350.40	4,003.59	
	FINANCE AND RISK CAP/CRED/RISK ANALYST	129,038.54	15,215.69	-	25.00	4,356.19	
	ELEC TRANSMISSION & DISTRIBUTION MANAGER ELEC TRANSMISSION & DISTRIBUTION SUPERVISOR	145,345.30 147.411.84	32,485.45 20,900.95	=	4,278.72 31,325.69	2,014.78 405.48	
	ELEC TRANSMISSION & DISTRIBUTION SUPERVISOR	147,411.84	20,900.95	-	31,323.09	405.48	

LAST NAME	INITIALS	OCCUPATION	BASE COMPENSATION PAYMENTS (1)	INCENTIVE PAYMENTS (2)	LONG TERM INCENTIVE PROGRAM PAYMENTS (3)	OTHER PAYMENTS (4)	EXPENSE REIMBURSEMENTS (5)	NOTES
		GAS ENGR, CONSTR & OPS SUPERVISOR ELEC TRANSMISSION & DISTRIBUTION CORPORATE SECURITY COMPL, PRINCIPAL	133,088.40 137,337,29	14,276.78 15.619.26	÷	15,451.17 500.00	3,129.23 3,672.04	
		ENERGY POLICY & PROCUREMENT MANAGER	157,144.20	27,675.61	- -	300.00	436.42	
		INFORMATION TECHNOLOGY BUSINESS ARCHITECT, EXPERT	151,157.86	17,001.11	-	5,100.00	10,881.44	
		CUSTOMER CARE MANAGER ELEC TRANSMISSION & DISTRIBUTION RAP ENGINEER, SENIOR	150,379.16 142,805.34	26,695.50 18 567 84	-	250.00 3.522.06	1,360.22 3,136.53	
		ENERGY POLICY & PROCUREMENT MARKET DESIGN ANALYST	165,025.70	29,098.26	7,341.95	6,223.00	7,028.07	
		GAS ENGR, CONSTR & OPS SUPERVISOR ENERGY POLICY & PROCUREMENT MANAGER	129,047.16 60.746.36	19,832.65 22,795.83	-	61,202.06 150.00	12,689.59	
		REGULATORY AFFAIRS SUPV/MANAGER	95,456.67	22,795.83	3,725.05	2,000.00	255.66	
		INFORMATION TECHNOLOGY SENIOR MANAGER	191,327.84	36,851.10	23,060.87	4,079.28	1,652.23	
		GAS ENGR, CONSTR & OPS GAS IM ENGINEER, EXPERT GENERATION SUPERVISOR	139,773.94 168.401.04	16,054.35 23,162.10	-	999.96 25.694.52	706.60 6.341.45	
		ENTERPRISE PROGRAMS PRINCIPAL	25,376,34	23,102.10	= =	7,605.42	6,341.45	
		GAS ENGR, CONSTR & OPS SUPERVISOR	127,945.16	16,536.41	-	2,668.09	-	
		INFORMATION TECHNOLOGY PROGRAMMER ANALYST, SENIOR ELEC TRANSMISSION & DISTRIBUTION BUSINESS OPERATIONS SPECIALIST, EXP/PRIN	127,161.66 128.325.04	15,030.76 16,782.82	-	-	17,050.52	
		ELEC TRANSMISSION & DISTRIBUTION ENGR-PRJ ENGG,SR CNSLTNG	155,318.31	17,644.21	- -	9,535.38	2,756.72	
		ELEC TRANSMISSION & DISTRIBUTION ELEC DISTRIBUTION OPS ENGINEER	129,380.00	14,323.61	-	8,772.40	441.88	
		INFORMATION TECHNOLOGY PROGRAMMER ANALYST, SENIOR ENERGY POLICY & PROCUREMENT MANAGER	139,835.80 161,578.80	16,522.32 28,648.46	-	-	741.81	
		SAFETY AND SHARED SERVICES DIRECTOR/CHIEF	147,180.48	27,659.69	<u> </u>	3,901.40	4,054.89	
		ELEC TRANSMISSION & DISTRIBUTION SYSTEMS DISPATCHER, SENIOR	92,085.10	13,276.29	-	113,972.57	2,792.82	
		SAFETY AND SHARED SERVICES CRE PROGRAM MANAGER, PRINCIPAL INFORMATION TECHNOLOGY TESTING ANALYST, EXPERT	111,900.85 132,613.14	14,217.63	Ī.	2,025.00	-	
		FINANCE AND RISK FINANCIAL ANALYST, EXP/PRIN	136,156.46	26,309.73	-	2,200.00	779.63	
		ELEC TRANSMISSION & DISTRIBUTION PROJECT MANAGER ESC	126,756.00	15,533.26	=	7,549.42 1.750.00	5,084.74	
		SAFETY AND SHARED SERVICES SUPERVISOR INFORMATION TECHNOLOGY SUPERVISOR	127,239.86 154,515.14	19,749.11 23,867.28	= =	1,750.00 4,775.84	204.78 5.888.18	
		HUMAN RESOURCES LEADERSHIP PROGRAM ASSOCIATE	39,000.00	17,743.86	11,870.00	8,061.99	774.44	
		ENTERPRISE PROGRAMS BUSINESS ANALYST, EXP/PRIN GENERATION SUPERVISOR	138,528.00 155,938.04	15,881.26 24.115.29	11,721.57	9,457.20 7,977.89	617.12	
		INFORMATION TECHNOLOGY APPLICATIONS OPS ANALYST, SR-ESC	137,394.42	15.208.35		4.228.64	19.44	
		ELEC TRANSMISSION & DISTRIBUTION SUPERVISOR	152,245.34	21,569.36	-	21,141.24	11,646.34	
		INFORMATION TECHNOLOGY PRODUCT SPECIALIST, SR/EXP HUMAN RESOURCES LABOR RELATIONS SPECIALIST, SR/EXP	129,368.34 120,602.36	17,229.14 16,466.02	÷	731.52 10.00	7,251.20 8,402.49	
		GENERATION DIRECTOR/CHIEF	205,642.36	41,736.58	11,806.83	30,468.46	16,065.35	
		INFORMATION TECHNOLOGY BUSINESS ANALYST, EXPERT	138,999.96	15,993.40	· -	3,753.00		
		GAS ENGR, CONSTR & OPS CHIEF OF STAFF, PRINCIPAL ELEC TRANSMISSION & DISTRIBUTION HUMAN PERFORMANCE SPECIALIST, SENIOR	122,473.96 132.297.96	18,864.84 15.837.49	-	1,250.00 5,616.23	1,099.55 14.417.56	
		HUMAN RESOURCES SENIOR MANAGER	143,848.04	29,082.41	25,104.31	8,750.00	4,438.49	
		ELEC TRANSMISSION & DISTRIBUTION SUPERVISOR GENERATION (NUC) ADVISING ENGINEER, SENIOR - ESC	141,712.00 156,130.00	20,141.69 17,362.67	-	55,386.70 14,375.27	489.61 2,455.92	
		GENERATION (NUC) ADVISING ENGINEER, SENIOR - ESC GAS ENGR, CONSTR & OPS SENIOR MANAGER	156,130.00 188,375,84	17,362.67 37,105.93	28.194.88	6.171.00	2,455.92 1,834.39	
		GAS ENGR, CONSTR & OPS SUPER VISOR	129,857.50	18,411.99		1,583.66	=	
		SAFETY AND SHARED SERVICES PRINCIPAL GAS ENGR, CONSTR & OPS SUPERVISOR	132,640.96 125,549.54	23,642.27 17,149.42	=	400.00 100.00	13,750.23 2,679.40	
		SAFETY AND SHARED SERVICES AIRCRAFT PILOT	138,784.36	16,336.86		1,570.92	19,791.41	
		ELEC TRANSMISSION & DISTRIBUTION TRANSMISSION OPS ENGINEER/SR - ESC	147,786.00	18,593.68	-	6,769.75	12,349.19	
		SAFETY AND SHARED SERVICES PROGRAM MANAGER, EXP/PRIN INFORMATION TECHNOLOGY SYSTEMS ENGINEER/SR	163,849.20 131.907.00	19,172.58 14.838.45	-		12,581.67	
		GAS ENGR, CONSTR & OPS DIRECTOR/CHIEF	210,762.66	49,790.42	130,018.87	-	7,283.57	
		GENERATION (NUC) PROJECT MANAGER - ESC ENTERPRISE PROGRAMS PROCESS IMPROVEMENT CONSULTANT, PRN	125,166.00 138.083.86	13,912.62 23.690.72	14 704 00	26,421.59 4.514.45	8,553.04	
		ENTERPRISE PROGRAMS PROCESS IMPROVEMENT CONSULTANT, PRN SAFETY AND SHARED SERVICES CONSULTING REMED PRJECT MANAGER-ES	138,083.86 153,988.00	23,690.72 17,117.05	14,784.00	4,514.45 2,068.54	8,553.04 1.091.04	
		GENERATION MANAGER	166,898.80	28,692.55	8,905.33	3,814.14	2,713.79	
		GENERATION HH (NUC) ENGINEER, ADVISING SR - ESC INFORMATION TECHNOLOGY PRODUCT SPECIALIST, SR/EXP	19,356.91 138.625.80	1,475.73 15.579.13	÷	23,929.11 3,575.00	1,046.52 1,831.01	
		SAFETY AND SHARED SERVICES DIRECTOR/CHIEF	215,250.00	39,102.21	75,285.60	8,010.25	30,401.48	
		ELEC TRANSMISSION & DISTRIBUTION SUPERVISOR	131,922.30	18,621.78	-	41,715.81	1,639.17	
		SAFETY AND SHARED SERVICES CATEGORY LEADER, EXPERT INFORMATION TECHNOLOGY TECHNOLOGY ARCHITECT. SR/EXP	139,265.30 148,094.55	17,868.36 15,877.45	- -	8,593.59	6 672 40	
		SAFETY AND SHARED SERVICES CATEGORY LEADER, EXPERT	143,874.50	18,623.77	-	8,708.32	1,808.91	
		EXTERNAL AFFAIRS & PUBLIC POLICY PLANNER, EXPERT ELEC TRANSMISSION & DISTRIBUTION PRINCIPAL	119,244.47 128,785.49	16,617.56 31,791.07	21,981.29	2,000.00	166.94	
		INFORMATION TECHNOLOGY SYSTEMS ENGINEER, EXP/PRN	143,779.70	15,604.52	-		1,220.73	
		FINANCE AND RISK MANAGER	156,875.04	28,498.53	3,597.86	4,731.25	3,922.47	
		ELEC TRANSMISSION & DISTRIBUTION COMPLIANCE SPECIALIST, EXP/PRIN GENERATION HH (NUC) ENGINEER, ADVISING SR - ESC	151,357.70 173,735,31	23,457.94	-	400.00 63,903.01	9,871.13	
		SAFETY AND SHARED SERVICES SAFETY LEADERSHIP COACH, PRINCIPAL	37,568.18	-	-	-	1,711.39	
		GAS ENGR, CONSTR & OPS GAS FIMP ASSET SPECIALIST, EXPERT	132,665.14	18,451.81	-	6,224.18	34,854.42	
		GAS ENGR, CONSTR & OPS SUPERVISOR ELEC TRANSMISSION & DISTRIBUTION RAP ENGINEER, EXPERT	139,357.80 151,271.04	19,031.87 17,418.10	= =	53,377.31 10,663.58	17,493.64 2,043.37	
		GAS ENGR. CONSTR & OPS MANAGER	172,362.54	29,162.50	÷	-	6,049.95	
		ENERGY POLICY & PROCUREMENT ENERGY POLICY, PLANNING, MKT DES ANALYST, PRN ELEC TRANSMISSION & DISTRIBUTION SUPERVISOR	180,816.20 148.496.17	35,064.57 20.461.09	2,274.30	50.00	5,755.11 13,704.69	
		ENERGY POLICY & PROCUREMENT DIRECTOR/CHIEF	194,061.64	42,573.18	91,929.80	-	9,651.30	
		GENERATION NUC OPERATIONS INSTRUCTOR - LCNSE	136,470.09	13,234.88	-	17,720.00 2,525.00		
		ELEC TRANSMISSION & DISTRIBUTION MANAGER ELEC STRATEGY & ASSET MANAGEMENT PROGRAM MANAGER/SCIENTIST, SR/EXP	154,028.34 62.114.85	31,150.49 23,503,37	20,530.54	2,525.00 25,639.53	10,668.65	
		ELEC TRANSMISSION & DISTRIBUTION MANAGER	181,159.50	32,501.63	4,069.80	14,756.03	10,030.31	
		GENERATION SENIOR MANAGER ENTERPRISE PROGRAMS BUSINESS PROJECT MANAGER, PRINCIPAL	28,657.84 124,862.86	30,952.43 20,322.92	26,181.61	29,143.42 1,759.28	3,422.82 4,870.97	
		ELEC TRANSMISSION & DISTRIBUTION SENIOR MANAGER	67,120.76	14,609.07	5,968.06	16,238.61	4,870.97 1,272.22	
		ELEC TRANSMISSION & DISTRIBUTION BUSINESS OPERATIONS SPECIALIST, EXP/PRIN	154,386.04	31,339.33		1,778.28	5,153.85	
		INFORMATION TECHNOLOGY PROGRAMMER ANALYST, SENIOR ENERGY POLICY & PROCUREMENT ENERGY POLICY, PLANNING, MKT DES ANALYST, PRN	128,032.30 149.898.54	14,452.45 28,768,67	- -	8 966 36	410.08 450.08	
		GAS ENGR, CONSTR & OPS BUSINESS PERFORMANCE ANALYST	132,925.36	17,954.40	- -	229.58	290.26	
		ELEC TRANSMISSION & DISTRIBUTION SUBSTATION ENGR-PRJ ENGG, SR INFORMATION TECHNOLOGY SYSTEMS ADMINISTRATOR, SRÆXP	126,136.63 124,603.92	17,411.64 15,741.56	=	230.80 3.540.48	1,018.16 626.23	
		EXTERNAL AFFAIRS & PUBLIC POLICY GOVERNMENT RELATIONS REPR, SR/EXP/PRIN	125,690.54	14,776.83		620.44	6,653.02	

LAST NAME	INITIALS	OCCUPATION	BASE COMPENSATION PAYMENTS (1)	INCENTIVE PAYMENTS (2)	LONG TERM INCENTIVE PROGRAM PAYMENTS (3)	OTHER PAYMENTS (4)	EXPENSE REIMBURSEMENTS (5)	NOTES
		GENERAL COUNSEL ATTORNEY GENERATION INSTRUCTOR	200,930.80 140,110.80	66,560.56 18,139.45	104,769.03	167.54 15.834.31	665.64 3.017.10	
		HUMAN RESOURCES TECHNICAL TRAINING INSTRUCTOR	133,716.48	15,937,35		3,413.10	3,017.10	
		GENERATION MANAGER	183,547.43	24,427.94	€	58,869.10	4,355.80	
		INFORMATION TECHNOLOGY PRODUCT SPECIALIST, SR/EXP	131,782.66	16,827.46	-	25.00	1,217.13	
		GENERAL COUNSEL CHIEF COUNSEL CUSTOMER CARE MANAGER	191,612.82 139,861.16	67,670.96 24,838.17	131,947.81 4,444.30	3,677.45	1,410.80 1,637.83	
		ELEC TRANSMISSION & DISTRIBUTION QUALITY ASSURANCE AUDITOR, SR/EXP	125,089.56	13,743.61	-	3,265.70	15,626.86	
		INFORMATION TECHNOLOGY PROJECT MANAGER, SENIOR	120,794.06	13,453.70	-	2,190.24	1,635.26	
		INFORMATION TECHNOLOGY PROGRAMMER ANALYST, SENIOR ELEC TRANSMISSION & DISTRIBUTION SUPERVISOR	132,007.80 129,999.96	18,963.78 4,471.15	-	3,297.93 39,970.96	495.00 3.629.74	
		INFORMATION TECHNOLOGY ERP FUNCTIONAL ANALYST, EXPERT	110,872.98	_	-	150.00	583.87	
		ENTERPRISE PROGRAMS BUSINESS PROJECT MANAGER, PRINCIPAL	145,398.84	28,187.47	1,450.75	2,368.92	12,842.40	
		ELEC TRANSMISSION & DISTRIBUTION MANAGER GENERATION HH (NUC) PROJECT MANAGER, SR - ESC	165,901.66 167,822.80	32,162.26	- -	4,024.02 71,080.34	5,335.42	
		INFORMATION TECHNOLOGY PROGRAMMER ANALYST, EXP/PRN	13,541.67	=	€	-	=	
		GAS ENGR, CONSTR & OPS BUSINESS PROCESS ANALYST, PRINCIPAL	129,939.66 156,335,36	22,502.14 27,708.91	÷	22.276.40	21,895.95	
		ELEC TRANSMISSION & DISTRIBUTION SUPERVISOR GAS ENGR. CONSTR & OPS BUSINESS SYSTEM SPECIALIST. SR/EXP	122,731.41	15.195.46	= =	23,276.49	15,104.65	
		CUSTOMER CARE MANAGER	133,742.54	24,810.98	€	40.00	3,821.38	
		GAS ENGR, CONSTR & OPS GAS DISTRIBUTION ENGINEER, SR/EXP	148,070.64	19,524.37	-	15,525.74 14,739.05	7,607.68 3,809.71	
		ELEC TRANSMISSION & DISTRIBUTION INDUSTRIAL POWER ENGINEER GAS ENGR, CONSTR & OPS GAS SYSTEM PLANNING ENGINEER, EXP/PRIN	133,741.44 146,736.04	15,371.32	= = = = = = = = = = = = = = = = = = = =	600.00	1,715.37	
		INFORMATION TECHNOLOGY PROGRAMMER ANALYST, SENIOR	133,183.34	15,748.81	-	14,081.20	-	
		GENERATION PRJ ENGINEER-ESC, SR REGULATORY AFFAIRS CASE MANAGER EX/PRIN	86,219.00 161.100.16	19,384.44 25,707.20	-	284.24 1.000.00	1,905.76	
		SAFETY AND SHARED SERVICES CATEGORY LEADER, SR/PRINCIPAL	161,100.16 174.167.20	25,707.20 20.461.66	7,454.58	1,000.00 672.00	5,593,49	
		ELEC TRANSMISSION & DISTRIBUTION BUSINESS ANALYST, EXPERT	137,788.16	18,846.36	-	5,032.93	280.26	
		ELEC TRANSMISSION & DISTRIBUTION MANAGER	175,717.86	35,336.52	10.520.15	3,456.74	46,176.62	
		INFORMATION TECHNOLOGY BUSINESS SPECIALIST, PRIN GENERATION SUPERVISOR	138,375.00 143,736.84	18,896.53 19,972.33	10,629.15	50.00 65,557.24	3,547.87 7.713.64	
		ENERGY POLICY & PROCUREMENT RENEWABLE ENERGY ANALYST, PRINCIPAL	134,335.54	24,216.53	1,450.75	2,025.00	1,589.85	
		GAS ENGR, CONSTR & OPS GAS PROGRAM MANAGER, EXPERT	121,651.81 148,933,54	17,625.35	÷	10,000.00	1,898.21	
		INFORMATION TECHNOLOGY PROGRAMMER ANALYST, EXP/PRN ELEC TRANSMISSION & DISTRIBUTION MANAGER	148,933.54	27.090.24	= =	-	4,257.84	
		REGULATORY AFFAIRS PRINCIPAL	58,192.56	24,439.65	11,235.00	-	7,585.88	
		GAS ENGR, CONSTR & OPS PROJECT MANAGER ESC, SR CUSTOMER CARE TARIEF ANALYST EXPERT	146,534.00 137,070.84	15,756.99 16,544.40	Ē	6,001.45 50.00	4,031.26 1.109.97	
		ENERGY POLICY & PROCUREMENT MARKET DESIGN ANALYST	128.541.44	21.109.77	9.729.44	125.00	993.37	
		CUSTOMER CARE DIRECTOR/CHIEF	188,004.24	43,083.14	47,723.88	3,715.20	9,774.83	
		GENERATION SENIOR GENERATION PLANNER - ESC INFORMATION TECHNOLOGY MANAGER	135,591.40 155,620.80	24,924.38	5,175.80	35,407.25	1,542.51 2,812.54	
		ELEC TRANSMISSION & DISTRIBUTION SUPERVISOR	128,163.79	24,724.30	5,175.80	55,163.97	2,812.34	
		GAS ENGR, CONSTR & OPS SUPERVISOR	141,461.04	20,989.49	=	17,449.13	13,188.93	
		ELEC TRANSMISSION & DISTRIBUTION PROJECT MANAGER ESC, SR CORP SVCS/STRATEGY DIRECTOR/CHIEF	152,970.00 192,927.54	18,545.44 45,335.28	24,617.11	4,144.70	5,299.66 9,323.59	(6)
		GENERATION (NUC) OUTAGE WINDOW MANAGER, SR - ESC	169,264.00	21,466.94	=	23,462.44	9,323.39	(0)
		FINANCE AND RISK FINANCIAL ANALYST, EXP/PRIN	159,770.46	26,703.18	4,444.30			
		GAS ENGR, CONSTR & OPS SUPERVISOR GAS ENGR, CONSTR & OPS SUPERVISOR	127,451.70 130,685,57	17,272.44 16,288.10	-	1,512.15 51,214.02	1,435.73 7,819.01	
		GAS ENGR, CONSTR & OPS GAS SYSTEM PLANNING ENGINEER, SENIOR	119,175.12	12,898.62	-	800.00	5,502.71	
		ELEC TRANSMISSION & DISTRIBUTION LEAD SYSTEM OPERATOR	126,474.24	-	÷	60,519.49	-	
		CUSTOMER CARE PROGRAM MANAGER, SR/EXP/PRIN INFORMATION TECHNOLOGY ERP FUNCTIONAL ANALYST, SENIOR	135,165.04 127,530.17	17,425.86 15,157.44	= = = = = = = = = = = = = = = = = = = =	1,500.00 50.00	194.67	
		GENERATION (NUC) ENGINEER - ESC	144,958.00	16,561.49	-	26,972.33	-	
		ELEC TRANSMISSION & DISTRIBUTION MANAGER GENERATION SUPERVISOR	165,987.20 140,000.04	32,229.21 19 957 99	4,608.45	11,474.16 12.991.30	28,122.23 2,931.83	
		GENERATION SUPER VISION GENERATION (NUC) PERF IMPROVEMENT COORD-ESC	126,756.00	14,444.06	= =	11,714.53	2,931.63	
		GENERATION SUPERVISOR	158,796.86	21,875.32	=	30,889.90	2,260.81	
		HUMAN RESOURCES SENIOR MANAGER GENERATION MANAGER	161,580.94 176,156.66	32,690.14 20,807.80	12,066.18	3,774.99 100.00	10,857.80 12,605.56	
		REGULATORY AFFAIRS CASE MANAGER, EX/PRIN	161,772.86	35,183.61	22,252.72	7,025.00	4,441.09	
		GENERATION SUPERVISOR	143,737.34	20,139.79			6,775.58	
		ELEC TRANSMISSION & DISTRIBUTION ATS ENGINEER SR/EXP/PRIN ELEC TRANSMISSION & DISTRIBUTION SUPERVISOR	141,061.84 151,052.46	16,352.28 21,521.69	- -	7,524.37	4,499.14 3,339.01	
		ELEC BUSINESS AND PERFORMANCE MGMT MANAGER/SPLIST	128,597.04	15,316.33	-	3,200.00		
		GENERAL COUNSEL ATTORNEY	188,854.14	10,627.87	-	-	1,276.22	
		ELEC TRANSMISSION & DISTRIBUTION ELECTRIC PROGRAM MANAGER, SENIOR GENERATION (NUC) EMERGENCY PLANNING COORD-ESC/ SR	126,888.96 140.806.00	18,291.51 16,037.94	-	19,255.26 27,081.09	15,816.82 378.98	
		INFORMATION TECHNOLOGY PROJECT MANAGER, EXPERT	136,406.96	16,733.75	€	1,740.34	2,613.63	
		ENERGY POLICY & PROCUREMENT SENIOR MANAGER INFORMATION TECHNOLOGY SOLUTIONS ARCHITECT, PRINCIPAL	174,790.89 172,449.50	33,014.77 33,457.66	23,653.56 6,631.03	10,434.51 5,645.60	950.24 22,003.34	
		ELEC TRANSMISSION & DISTRIBUTION SUPERVISOR	172,449.50	21.027.72	0,031.03	11,008.88	1,747.20	
		GENERATION PRJ ENGINEER-ESC, SR	142,774.00	20,283.13	€	44,257.96	11,460.97	
		GENERATION (NUC) ENGINEER - ESC	144,958.00 144,209.64	16,352.80 15,648.24	Ē	18,648.18	5,510.48 5,356.12	
		GAS ENGR, CONSTR & OPS GAS ENGINEER, EXP/PRN GENERATION DIRECTOR/CHIEF	144,209.64 214,733.64	15,648.24 55,016.96	89,776.19	3,750.00 497.50	5,356.12 7,267.52	
		GENERATION (NUC) ADVISING ENGINEER, SENIOR - ESC	156,130.00	17,354.63	=	15,990.74	3,640.55	
		GENERATION MANAGER INFORMATION TECHNOLOGY SOLUTIONS ARCHITECT, SR/EXP	180,357.16 144.462.30	37,535.38 21,599.62	3,725.05	7,624.10 10,000.00	773.04 2.697.88	
		GENERATION SUPERVISOR	144,462.30 154,328.36	23,875.71	= = = = = = = = = = = = = = = = = = =	15,989.36	2,697.88 3,260.58	
		INFORMATION TECHNOLOGY DIRECTOR/CHIEF	170,710.00	24,789.99	76,867.49	4,440.46	383.93	
		GAS ENGR, CONSTR & OPS MANAGER SAFETY AND SHARED SERVICES MANAGER	126,369.54 157,447.84	17,379.91 31,729.24	=	200.00 2.847.12	711.26 15.291.28	
		ELEC TRANSMISSION & DISTRIBUTION ANALYST, EXP/PRIN	75,866.00	30,263.94		11,372.78	444.14	
		HUMAN RESOURCES LABOR RELATIONS SPECIALIST, SR/EXP	125,819.20	13,433.98	-	1,045.00	4,279.79	
		GENERATION HH GENERATION PLANNER - ESC ELEC TRANSMISSION & DISTRIBUTION MANAGER	11,861.70 167,843.64	31,851.26	=	7,715.80 11,214.32	27 025 24	
		ELEC TRANSMISSION & DISTRIBUTION LEAD SYSTEM OPERATOR	126,167.04	_	<u> </u>	48,550.97	3,059.11	
		GAS ENGR, CONSTR & OPS SUPERVISOR GENERATION MANAGER	158,077.86 149,760.04	20,937.76 19,371.15	-	12,553.10 2.149.20	1,009.59 7.489.77	
		GENERATION MANAGER	149,/60.04	19,3/1.15	-	2,149.20	7,489.77	

AME INITIALS	OCCUPATION	BASE COMPENSATION PAYMENTS (1)	INCENTIVE PAYMENTS (2)	LONG TERM INCENTIVE PROGRAM PAYMENTS (3)	OTHER PAYMENTS (4)	EXPENSE REIMBURSEMENTS (5)	NOTES
	ELEC TRANSMISSION & DISTRIBUTION SUPERVISOR ELEC TRANSMISSION & DISTRIBUTION SUPERVISOR	21,212.12 119,574.65	16,852.22	-	28,969.22 9,966.46	7,282.95	
	GAS ENGR, CONSTR & OPS GAS PROGRAM MANAGER, SENIOR	126.488.04	16,895.18	-	3,897.32	67.17	
	CUSTOMER CARE CUSTOMER RELATIONSHIP MANAGER, EXP/PRIN	134,606.96	19,392.06	-	-	8,563.05	
	INFORMATION TECHNOLOGY SYSTEMS ADMINISTRATOR, SR/EXP	143,413.08	18,184.35	-	1,802.84	3,172.33	
	EXTERNAL AFFAIRS & PUBLIC POLICY COMMUNITY RELATIONS SPECIALIST, SR/PRN SAFETY AND SHARED SERVICES PRINCIPAL	135,207.66 54.681.01	25,794.88 24,304.45	-	789.64 7,103.23	4,316.27 424.16	
	GENERAL COUNSEL ATTORNEY	169.973.80	48.599.92	73,367.63	7,103.23	1.037.00	
	ELEC TRANSMISSION & DISTRIBUTION SUPERVISOR	160,516.50	22,990.32	=	4,696.35	1,831.81	
	GENERATION (NUC) ENGINEER - ESC SAFETY AND SHARED SERVICES SUPERVISOR	144,958.00	16,275.52	-	29,048.14	2,593.94	
	INFORMATION TECHNOLOGY PRODUCT SPECIALIST, SR/EXP	131,595.00 127,069.17	22,074.50 15,019.84	-	1,423.50 2.611.98	6,999.63 1.763.36	
	ELEC TRANSMISSION & DISTRIBUTION MANAGER	151.491.14	26.820.69	-	2,363.28	1,991.81	
	INFORMATION TECHNOLOGY BUSINESS ANALYST, SENIOR	129,727.64	13,919.33	-	750.00	331.63	
	GENERATION COORDINATOR	133,706.80	15,804.47	-	7,048.80	4,604.29	
	REGULATORY AFFAIRS REVENUE REQUIREMENTS ANALYST, EXP/PRIN INFORMATION TECHNOLOGY BUSINESS SPECIALIST, EXPERT	125,271.66 125,420.50	14,084.74 14,210.54	-	6,841.93 3,500.00	611.30	
	INFORMATION TECHNOLOGY BUSINESS SPECIALIST, EAPERT GAS ENGR CONSTR & OPS MANAGER	125,420.50	14,210.54 35,277.86	1 450 75	12,473.76	28 098 80	
	GENERATION SUPERVISOR	172,613.66	26,762.54	-,	72,882.23		
	GENERATION MANAGER	193,727.64	33,883.38	14,873.39	2,757.50	684.48	
	ELEC TRANSMISSION & DISTRIBUTION SUBSTATION ENGR-PRJ ENGG, SR CUSTOMER CARE SPECIALIST, SR/EXP	152,134.00 124.192.93	16,992.54 16,028.16	÷	13,392.48 14,855.36	803.70 25.210.55	
	GAS ENGR, CONSTR & OPS DIRECTOR/CHIEF	188,057.30	38.343.97	23,684.85	14,855.56	25,210.55 41.176.69	
	CUSTOMER CARE PROGRAM MANAGER, SR/EXP/PRIN	86,390.00	7,850.08	-	18,614.62	7,876.12	
	GENERATION AUDITOR/COMPLIANCE SR/EXP	131,480.56	17,647.72	=	13,882.07	246.44	
	ENERGY POLICY & PROCUREMENT MANAGER	173,766.86	33,334.86	101 011 51	3,175.00	4,613.38	
	HUMAN RESOURCES SENIOR DIRECTOR ELEC TRANSMISSION & DISTRIBUTION SUPERVISOR	238,712.00 129,066.64	92,253.83 22,120.51	181,811.56	10,688.97 8,836.57	8,582.11 13.153.84	
	GAS ENGR, CONSTR & OPS PROJECT MANAGER BSENGR-ESC, SR	129,066.64 153,272.00	22,120.51		8,836.57 19.68	13,153.84 1,559.47	
	SAFETY AND SHARED SERVICES TERRESTRIAL BIOLOGIST, SENIOR - ESC	126,004.00	14,269.22	-	1,603.38	9,280.75	
	GAS ENGR, CONSTR & OPS MANAGER	173,981.62	26,848.35	-	1,000.00	2,669.74	
	EXT AFFAIRS AND PUBLIC POLICY REPR, EXP/PRIN/MGR	1,150.79	25,988.89	₹		564.91 694.84	
	GENERATION SUPERVISOR ELEC TRANSMISSION & DISTRIBUTION PROTECTION ENGINEER EXP/PRIN	137,390.32 173,224.96	27.697.75	Ī.	69,831.13 2.050.00	694.84 6,498.13	
	ELEC TRANSMISSION & DISTRIBUTION SUPERVISOR	128,969.80	9,314.20	- -	616.20	577.79	
	ELEC TRANSMISSION & DISTRIBUTION RESOURCE MGMT PROCESS SPEC, PRINCIPAL	122,136.47	19,695.29	-	=	1,273.25	
	CUSTOMER CARE SPECIALIST, SR/EXP	132,889.36	16,480.03	-	9,871.51	7,455.62	
	GAS ENGR, CONSTR & OPS SUPERVISOR GENERATION SUPERVISOR	130,812.46 28,723.84	17,534.90 29,963.06	-	7.333.88	9,722.67	
	ELEC TRANSMISSION & DISTRIBUTION PROJECT MANAGER ESC	28,/23.84 136,668.00	29,963.06 5.274.90	-	7,333.88 1,535.10	7.659.38	
	INFORMATION TECHNOLOGY MANAGER	159,207.34	25,395.08	2,274.30	6,344.39	8,518.51	
	HUMAN RESOURCES TECHNICAL TRAINING INSTRUCTOR	130,980.87	17,775.90	-	2,279.94	565.43	
	INFORMATION TECHNOLOGY SPECIALIST, PRINCIPAL GENERATION SUPERVISOR	150,586.30	24,665.67 20,555.89	=	1,000.00	28,672.13	
	GENERATION SUPERVISOR GAS ENGR. CONSTR & OPS GAS TRANSMISSION ENGINEER. EXP/PRIN	131,141.70 140,960.88	20,555.89	Ī.	12,717.12	5,984.69 1,256.36	
	GAS ENGR, CONSTR & OPS GAS IM ENGINEER, PRINCIPAL	108,953.44	25,485.18	- -	23,022.60	3,111.75	
	GAS ENGR, CONSTR & OPS GAS ENGINEER, SENIOR	138,595.48	16,579.77	÷	4,268.58	1,166.85	
	CUSTOMER CARE MANAGER	129,280.00	27,610.69	-	3,278.37	3,354.88	
	INFORMATION TECHNOLOGY BUSINESS ANALYST, SR/EXP ELEC TRANSMISSION & DISTRIBUTION PROJECT MANAGER BSENGR-ESC, SR	42,763.82 161,256.00	16,783.86 19,197.94	=	13,694.70 6.048.99	10,051.66 1,264.32	
	SAFETY AND SHARED SERVICES STRATEGIC PLANNING SPECIALIST, EXP/PRIN	161,256.00	6,786,10	= =	6,048.99 2,596.05	1,264.32 14.382.30	
	CUSTOMER CARE MANAGER	163,523.04	29,706.21	9,624.58	2,772.85	19,874.23	
	GAS ENGR, CONSTR & OPS SUPERVISOR	134,406.70	21,223.50	=	44,453.15	3,905.92	
	GENERATION SUPERVISOR	141,500.04	8,968.85	-	10,205.03	4,018.64	
	GENERATION (NUC) WORK WEEK MANAGER - ESC/SR GENERATION (NUC) WORK WEEK MANAGER - ESC/SR	148,656.00 724.88	16,884.97 15,543.70	=	10,720.95 945.06	3,471.74	
	INFORMATION (NUC) WORK WEEK MANAGER - ESC/SR INFORMATION TECHNOLOGY MANAGER	724.88 131,969.14	15,543.70 18,711.38		2,000.00	1,991.32	
	HUMAN RESOURCES BUSINESS ANALYST JRNY/EXP	133,743.96	18,974.95	-	9,948.20	2,825.04	
	INFORMATION TECHNOLOGY MANAGER	160,937.51	33,680.47	4,352.25	75.00	2,964.18	
	GENERATION (NUC) ENGINEER - ESC	129,621.85	18,850.16	-	15,391.59	918.60	
	HUMAN RESOURCES TECHNICAL TRAINING INSTRUCTOR ELEC TRANSMISSION & DISTRIBUTION MANAGER	142,451.84 134.874.96	25,342.60 17,556.50	-	118,855.97 10,214,26	8,600.59 11.088.95	
	ELEC TRANSMISSION & DISTRIBUTION MANAGER ELEC TRANSMISSION & DISTRIBUTION INDUSTRIAL POWER ENGINEER	133,330.69	17,550.50		68,778.99	2,550.50	
	GENERATION SENIOR MANAGER	185,506.50	36,436.57	7,491.82		9,629.03	
	GENERATION CLEARANCE COORDINATOR, SR/EXP	143,500.04	9,938.84	-	13,393.20	1,974.09	
	GENERATION PLANNER - ESC SAFETY AND SHARED SERVICES LAND PLANNER, SENIOR	59,860.00 128,940.00	16.105.88	-	44,648.73 6,268.68	2,062.82	
	SAFETY AND SHARED SERVICES LAND PLANNER, SENIOR CUSTOMER CARE ANALYST, JRNY/SR/EX/PRIN	128,940.00 157,772.54	16,105.88 25,476.98	-	6,268.68 75.00	2,062.82	
	ELEC TRANSMISSION & DISTRIBUTION PROJECT MANAGER BSENGR-ESC, SR	159,584.00	17,743.81	-	3,770.29	6,651.09	
	GENERATION (NUC) OUTAGE WINDOW MANAGER, SR - ESC	154,848.00	17,929.97	-	30,818.16	-	
	INFORMATION TECHNOLOGY PROGRAMMER ANALYST, SENIOR	134,771.50	15,164.08	-	3,050.00	2,538.74 11.471.24	
	GAS ENGR, CONSTR & OPS BUSINESS PROCESS ANALYST, EXPERT ELEC TRANSMISSION & DISTRIBUTION SUPERVISOR	139,668.86 147,509,54	15,798.78 20,914.88	-	1,617.36 21,639.41	11,471.24 13,781.74	
	ENERGY POLICY & PROCUREMENT RENEWABLE ENERGY ANALYST, PRINCIPAL	159,694.96	28,042.41	- -	1,828.72	1,477.05	
	SAFETY AND SHARED SERVICES MANAGER	126,263.30	22,296.23	÷	7,583.72	14,075.20	
	ELEC TRANSMISSION & DISTRIBUTION ATS ENGINEER SR/EXP/PRIN	159,307.86	18,793.60	-	3,397.52	2,032.42	
	ELEC TRANSMISSION & DISTRIBUTION QUALITY ASSURANCE AUDITOR, SR/EXP REGULATORY AFFAIRS REVENUE REQUIREMENTS ANALYST, EXP/PRIN	131,472.00 162,988,14	11,946.58 31.585.22	11,495.47	55.00 2.025.00	2,211.67	
	REGULATORY AFFAIRS REVENUE REQUIREMENTS ANALYST, EXP/PRIN ELEC TRANSMISSION & DISTRIBUTION SUPERVISOR	162,988.14 34,790.83	31,585.22 25,800.81	11,495.4/	2,025.00 59.367.89	58.31	
	CORP SVCS/STRATEGY PRINCIPAL	117,641.04	14,643.24	- -	-	2,590.62	(6)
	SAFETY AND SHARED SERVICES TERRESTRIAL BIOLOGIST, SENIOR - ESC	126,360.00	14,631.08	-	7,091.28	2,235.80	,
	GAS ENGR, CONSTR & OPS SENIOR MANAGER	176,187.84	19,094.62	14,960.05		14,068.07	
	INFORMATION TECHNOLOGY ENTERPRISE CHANGE ADVISOR, EXP/PRIN/CHIEF GAS ENGR, CONSTR & OPS GAS ENGINEER, SENIOR	132,040.04 134.207.88	15,706.92 15,464.23	=	2,000.00	132.95	
	ELEC TRANSMISSION & DISTRIBUTION DIRECTOR/CHIEF	205.850.66	53,293,86	25,057.27	3.000.00	6.944.02	
	ELEC TRANSMISSION & DISTRIBUTION PROJECT MANAGER ESC, SR	152,970.00	17,709.57		1,634.34	2,870.55	
	ELEC TRANSMISSION & DISTRIBUTION SUPERVISOR	128,057.95	17,698.31	-	14,908.80	11,606.70	
	HUMAN RESOURCES CONSULTANT, JRNY/EXP/PRIN	163,113.30	27,463.62	8,333.50		1,740.91	
	SAFETY AND SHARED SERVICES AQUATIC BIOLOGIST, SENIOR - ESC ENERGY POLICY & PROCUREMENT RENEWABLE ENERGY ANALYST, PRINCIPAL	126,360.00 160,865.70	14,631.08 29,045.00	4,444.30	5,649.75 1,000.00	5,818.93 6.90	
	INFORMATION TECHNOLOGY PROJECT MANAGER, SENIOR	139,421.52	16,590.11	4,444.30	3,422.45	555.43	
		,			-,	333.43	

NAME INITI		BASE COMPENSATION PAYMENTS (1)	INCENTIVE PAYMENTS (2)	LONG TERM INCENTIVE PROGRAM PAYMENTS (3)	OTHER PAYMENTS (4)	EXPENSE REIMBURSEMENTS (5)	NOTES
	ELEC TRANSMISSION & DISTRIBUTION PROJECT MANAGER ESC EXTERNAL AFFAIRS & PUBLIC POLICY DIRECTOR/CHIEF	125,156.00 219,085.36	13,802.17 60,989,94	107,624.50	19,729.85	7,054.39 42.423.69	
	EA IEA/NAL AFFAIRS & FORDER FOLE. ELEC TRANSMISSION & DISTRIBUTION SUPERVISOR	139,175,16	19,171.72	107,024.30	-	42,423.09	
	GAS ENGR, CONSTR & OPS SUPERVISOR	133,649.12	17,027.02	-	28,546.36	4,277.09	
	INFORMATION TECHNOLOGY SUPERVISOR CUSTOMER CARE PRODUCT MANAGER, SR/EXP/PRIN	125,530.14 81,207.09	19,375.15 18,742.11	=	3,453.00 9,550.27	10,842.38 584.46	
	SAFETY AND SHARED SERVICES PRINCIPAL RIGHT-OF-WAY AGENT	129,202.00	17,340.42	-	6,851.61	6,244.14	
	GAS ENGR, CONSTR & OPS SUPERVISOR	145,735.20	22,554.27	-	20,850.75	42,895.47	
	GAS ENGR, CONSTR & OPS GAS PROGRAM MANAGER, PRINCIPAL ELEC TRANSMISSION & DISTRIBUTION SUPERVISOR	135,793.84 135,046.80	22,501.85 19,233.59	-	4,537.04 34.758.36	9,700.58 2,026.10	
	ELEC TRANSMISSION & DISTRIBUTION SUPERVISOR ELEC TRANSMISSION & DISTRIBUTION SUPERVISOR	131,451.84	15,531.78	-	79,084.27	13,796.82	
	ELEC TRANSMISSION & DISTRIBUTION MANAGER	144,682.18	21,034.32	-	1,778.72	6,550.25	
	GENERATION (NUC) MAINTENANCE COORD/ SR/ ADVSNG- ESC GAS ENGR, CONSTR & OPS MANAGER	124,526.00 155.287.82	14,055.35 26,595.09	-	19,155.64 7.182.00	5.808.30	
	ELEC TRANSMISSION & DISTRIBUTION PROJECT MANAGER ESC	136,668.00	18,820.07	-	13,144.45	11,520.51	
	CUSTOMER CARE SUPERVISOR	137,680.70	21,202.12	-	1,675.00	7,863.83	
	GAS ENGR, CONSTR & OPS GAS PROGRAM MANAGER, PRINCIPAL GAS ENGR, CONSTR & OPS GAS PROGRAM MANAGER, EXPERT	156,394.54 112,622.15	26,897.64 14.885.62	-	2.468.28	1,933.08 2.757.81	
	HUMAN RESOURCES COMMUNICATIONS SPECIALIST, SR/EX/PRIN	138,238.62	6,802.51	-	1,194.46	1,410.28	
	ELEC TRANSMISSION & DISTRIBUTION PROJECT MANAGER ESC	136,668.00	18,820.07	-	12,235.64	2,032.25	
	ENTERPRISE PROGRAMS DIRECTOR/CHIEF EXTERNAL AFFAIRS & PUBLIC POLICY DIRECTOR/CHIEF	192,454.16 238,850.80	44,036.52 84,664.44	21,101.10 176,911.76	4,500.00 240.00	18,321.43 39,557.29	
	ELEC TRANSMISSION & DISTRIBUTION ATS ENGINEER SR/EXP/PRIN	169,737.96	28,648.30	=	200.00	15,606.78	
	GAS ENGR, CONSTR & OPS WORKSTREAM PROGRAM SPECIALIST, PRINCIPAL GAS ENGR. CONSTR & OPS GAS TRANSMISSION ENGINEER. SENIOR	154,244.40 143.051.12	17,238.75 15,702.51	<u>-</u>	3,000.00 4.467.65	568.67 7.094.97	
	GAS ENGR, CONSTR & OPS GAS TRANSMISSION ENGINEER, SENIOR ELEC TRANSMISSION & DISTRIBUTION SUPERVISOR	143,051.12 148,976.64	21,140.03	- -	4,467.65 22,576.82	7,094.97 6,357.70	
	ELEC TRANSMISSION & DISTRIBUTION SUPERVISOR	126,500.04	10,199.17	=	12,825.03	27,560.96	
	FINANCE AND RISK SENIOR DIRECTOR GAS ENGR, CONSTR & OPS SUPERVISOR	111,143.70 146.210.66	55,510.68 24,085.05	1,650.77	109,441.96 34.497.18	245.97 55.00	
	GENERATION (NUC) QUALITY AUDITOR - ESC/SR	146,210.66 129,084.00	24,085.05 14,947.37	- -	34,497.18 16,192.58	33.00	
	ELEC TRANSMISSION & DISTRIBUTION SCADA SPECIALIST, SENIOR	127,079.16	16,383.41	=	36,523.88	19,066.11	
	GENERATION SPECIALIST JRNY/SR/EXP INFORMATION TECHNOLOGY ERP FUNCTIONAL ANALYST, EXPERT	147,924.14 144.958.36	17,556.28 17,220.88	÷	31,879.00 425.00	3,987.25	
	GENERATION NUC OPERATIONS INSTRUCTOR - LCNSE	144,958.36 150,908.80	17,220.88	= =	425.00 19,740.00	-	
	ELEC TRANSMISSION & DISTRIBUTION DIRECTOR/CHIEF	201,407.46	54,512.46	72,528.07	9,170.84	51,789.70	
	GAS ENGR, CONSTR & OPS PROJECT MANAGER BSENGR-ESC, SR GENERATION HH GENERATION PLANNER - ESC	160,608.00 12.103.44	18,596.91	-	25,638.41 31.347.14	2,828.17 2,265.84	
	GENERATION HIT GENERATION PLANNER - ESC GENERATION (NUC) OUTAGE WINDOW MANAGER, SR - ESC	154,848.00	17,929.97	<u>.</u>	21,143.01	2,203.84	
	GENERATION PLANNER - ESC	129,781.62	=	-	21,328.17		
	GAS ENGR, CONSTR & OPS WORKSTREAM PROGRAM SPECIALIST, PRINCIPAL GAS ENGR, CONSTR & OPS SUPERVISOR	130,812.04 124,932.46	14,495.82 17,716.47	-	4,168.09 27,330.65	683.28 1,068.38	
	ENERGY POLICY & PROCUREMENT ANALYST, SR/EXP/PRIN	130,683.36	15,965.41		965.00	-	
	FINANCE AND RISK TAX ANALYST, EXP/PRIN	156,499.80	26,970.33	-	4,592.60	1,007.03	
	GENERATION NUC TRAINING ACCREDITATION SPECLST, SR GAS ENGR. CONSTR & OPS PROJECT MANAGER ESC. SR	72,882.32 152,970.00	17.709.57	-	13,859.46 9.109.64	4,706.44 16.379.72	
	GENERATION (NUC) LEAD ISI / NDE SPECIALIST - ESC	144,958.00	16,352.80	-	14,632.39	2,499.59	
	HUMAN RESOURCES SUPERVISOR ENERGY POLICY & PROCUREMENT MANAGER	157,523.30 126,402.86	25,678.10 24,669.95	2,147.11	8,219.61 525.00	26,879.85 193.00	
	ENERGY POLICY & PROCUREMENT MANAGER ELEC TRANSMISSION & DISTRIBUTION SUPERVISOR	126,402.86 154,077.64	24,669.95 22,217.40	2,147.11	13,870.85	2,878.83	
	SAFETY AND SHARED SERVICES SAFETY PROG/PROJ MANAGER, SR/PRINCIPAL	59,771.39	26,380.11	=	1,493.81	265.45	
	GENERATION ASSET STRATEGY ANALYST, EXPERT ELEC TRANSMISSION & DISTRIBUTION MAINTNCE & CONSTR ENGR, JRNY/SR	80,965.94 108 997 33	12.010.23	÷	34,736.55 17 941 91	1,082.52 5,479.62	
	ELEC TRANSMISSION & DISTRIBUTION PROJECT MANAGER BSENGR-ESC, SR	143,714.00	15,779.53		1,264.94	6,441.26	
	GAS ENGR, CONSTR & OPS GAS PROGRAM MANAGER, EXPERT	119,395.44	18,446.89	-	26,916.29	14,210.15	
	GENERATION SUPERVISOR CUSTOMER CARE CUSTOMER MANAGER, SR/EXP/PRIN	144,435.34 164.246.64	20,380.03 35,357.51	-	55,322.11 6,000.00	5,249.80	
	GENERATION SUPERVISOR	134,740.53	-		51,220.96	=	
	SAFETY AND SHARED SERVICES PROJECT ARCHITECT GAS ENGR, CONSTR & OPS GAS SYSTEM PLANNING ENGINEER, EXP/PRIN	68,334.00 150.181.53	15,824.69 19,089.86	-	3,719.13 999.00	225.00 479.29	
	GAS ENGR, CONSTR & OPS GAS SYSTEM PLANNING ENGINEER, EXP/PRIN INFORMATION TECHNOLOGY BUSINESS SPECIALIST, EXPERT	150,181.53 136.304.46	19,089.86 19,232.80	-	999.00 2.000.00	479.29 625.40	
	ELEC TRANSMISSION & DISTRIBUTION SUPERVISOR	171,035.84	19,427.46	=	2,858.73	7,664.10	
	ELEC TRANSMISSION & DISTRIBUTION ELECTRIC REGULATORY ENGINEER, PRINCIPAL GAS ENGR, CONSTR & OPS WORKSTREAM PROGRAM SPECIALIST, EXPERT	162,546.36 111,124.16	31,433.88	10,175.55	1,000.00	116.92 3,603.04	
	GAS ENGR, CONSTR & OPS WORKSTREAM PROGRAM SPECIALIST, EXPERT GENERATION HH (NUC) ENGINEER, ADVISING SR - ESC	33,726.12	5,562.18	- -	2,614.68	5,005.04	
	ELEC TRANSMISSION & DISTRIBUTION CIVIL ENGINEER PRIN & PRJ ENGG, SR	170,208.00	22,323.40	=	17,315.95	5,554.22	
	GENERATION PLANNER - ESC SAFETY AND SHARED SERVICES CATEGORY LEADER, EXPERT	126,880.44 128,333.34	11.495.82	-	68,320.88 4,240.40	1.891.94	
	CUSTOMER CARE SUPERVISOR	138,936.34	24,784.49	<u>.</u>	2,025.00	5,903.59	
	INFORMATION TECHNOLOGY PROGRAMMER ANALYST, SENIOR	84,447.36	7,747.65	-	3,313.44	-	
	CUSTOMER CARE ELECTRIC METERING ENGINEER, SENIOR-ESC GAS ENGR, CONSTR & OPS SUPERVISOR	143,096.00 2,912.63	17,874.98 20,334.27	-	1,079.72 13.845.26	2,865.63 2,089.54	
	CUSTOMER CARE MANAGER	129,999.96	4,944.06	<u>.</u>	2,499.90	2,089.34 2,949.76	
	GENERATION (NUC) MAINTENANCE COORDINATOR, SR - ESC	116,422.20	16,180.59	-	49,784.66	-	
	ELEC TRANSMISSION & DISTRIBUTION INDUSTRIAL POWER ENGINEER ENTERPRISE PROGRAMS CHANGE MANAGEMENT CONSULTANT	133,330.58 135,015.54	14.404.17	-	31,924.25	125.08 8,957.93	
	GAS ENGR, CONSTR & OPS SENIOR MANAGER	190,426.64	38,442.50	77,587.16	=	7,697.61	
	EXTERNAL AFFAIRS & PUBLIC POLICY DIRECTOR/CHIEF	224,449.34	67,292.52	134,210.30	1,900.05	43,191.21	
	FINANCE AND RISK DIRECTOR/CHIEF SAFETY AND SHARED SERVICES SENIOR DIRECTOR	188,474.50 31.818.18	48,326.40	74,179.63	5,079.28 105.000.00	2,793.34 78.82	
	REGULATORY AFFAIRS ANALYST, EXPERT	130,225.54	15,079.60	-	3,104.40	402.64	
	ELEC TRANSMISSION & DISTRIBUTION SUPERVISOR	140,620.00	21,851.70	-	38,897.71	8,888.92	
	ELEC TRANSMISSION & DISTRIBUTION SUPERVISOR ELEC TRANSMISSION & DISTRIBUTION SUPERVISOR	150,270.96 151.542.00	11,226.28 22,795.13	-	30,036.30 24.924.40	1,132.71 8,700.75	
	ELEC TRANSMISSION & DISTRIBUTION RISK ANALYST, EXP/PRIN	162,913.00	28,367.12	=	544.68	3,702.47	
	INFORMATION TECHNOLOGY DATABASE ANALYST INFORMATION TECHNOLOGY BUSINESS ANALYST. SENIOR	132,009.86 125.338.36	17,094.77 16.191.57	=	50.00	4,524.91 181.75	
	INFORMATION TECHNOLOGY BUSINESS ANALYST, SENIOR NUCLEAR SR/EXP/PRIN ANALYST	125,338.36 37,884.02	16,191.57 13,636.72	= =	25,812.59	181.75 9,535.96	
	GENERAL COUNSEL ATTORNEY	168,732.30	46,029.51	66,290.38	2,010.50	3,978.19	
	ELEC TRANSMISSION & DISTRIBUTION PROJECT MANAGER ESC, SR GENERATION MANAGER	152,970.00 151.150.00	19,988.01 26,060.06	÷	14,891.52 20.00	4,335.41 6,243.69	
	GENERAL COUNSEL ATTORNEY	53,434.80	20,000.00	-	20.00	0,243.09	

LAST NAME	INITIALS	OCCUPATION	BASE COMPENSATION PAYMENTS (1)	INCENTIVE PAYMENTS (2)	LONG TERM INCENTIVE PROGRAM PAYMENTS (3)	OTHER PAYMENTS (4)	EXPENSE REIMBURSEMENTS (5)	NOTES
		INFORMATION TECHNOLOGY BUSINESS OPS ANALYST, SR-ESC ENTERPRISE PROGRAMS SPECIALIST, SR/EXP/PRIN	127,675.00 130.378.54	14,573.86 23,257.97	=	150.00	3 847 80	
		GENERATION SUPERVISOR	144,083.34	18,121.93	-	17,371.39	-	
		GENERATION SUPERVISOR SAFETY AND SHARED SERVICES LAND PLANNER, SENIOR	135,137.64 131,800.00	18,764.08 14,749.15	÷	515.44 6.644.33	15,221.86 2,953.21	
		ELEC TRANSMISSION & DISTRIBUTION PROJECT MANAGER ESC, SR	147,644.00	18,544.00		14,568.67	815.71	
		GAS ENGR, CONSTR & OPS SUPERVISOR	132,070.46	20,955.47	-	9,651.30	4,057.34	
		INFORMATION TECHNOLOGY PROGRAMMER ANALYST, SR/EXP ELEC TRANSMISSION & DISTRIBUTION CIVIL ENGINEER PRIN & PRJ ENGG, SR	33,858.32 170,208.00	12,013.35 11.664.48	-	2,012.36 10,274.41	-	
		INFORMATION TECHNOLOGY BUSINESS ARCHITECT, SR/PRINCIPAL	144,221.30	16,894.33	-	1,600.00	672.90	
		SAFETY AND SHARED SERVICES CATEGORY LEADER, EXPERT INFORMATION TECHNOLOGY BUSINESS SPECIALIST, EXPERT	128,530.78 141,408.16	17,457.85 16,656.36	-	2,200.00	1,075.54 81.00	
		INFORMATION TECHNOLOGY RISK ADVISOR, EXP/PRIN	13,336.25	26,114.31	6,971.30	2,231.26		
		ELEC TRANSMISSION & DISTRIBUTION SUPERVISOR ELEC TRANSMISSION & DISTRIBUTION SUPERVISOR	133,333.34 144.375.00	19,724.33 26,104.65	÷	100.00 439.80	1,675.15 103.34	
		INFORMATION TECHNOLOGY PORTFOLIO MANAGEMENT	153,872.00	31,192.97		50.00	20,391.51	
		INFORMATION TECHNOLOGY TECHNICAL WRITER ELEC TRANSMISSION & DISTRIBUTION MANAGER	126,638.42 178,790,70	14,464.77 31,559.38	3,411.45	1,733.58 4,107.72	1,856.08 11.725.90	
		ELEC TRANSMISSION & DISTRIBUTION CIVIL ENGINEER PRIN & PRJ ENGG, SR	178,790.70	22,323.40	3,411.45	18,997.19	10.783.76	
		INFORMATION TECHNOLOGY MANAGER	171,652.19	35,097.35	3,725.05	2,000.00	1,592.19	
		CUSTOMER CARE MANAGER GENERATION DIRECTOR/CHIEF	128,568.09 205,833.34	24,982.14 43,882.15	3,310.33	4,456.82 6,232.04	10,286.56 9,360.04	
		CUSTOMER CARE MANAGER	139,495.20	18,789.91	-	3,283.33	15,023.05	
		ELEC TRANSMISSION & DISTRIBUTION SUPERVISOR GAS ENGR, CONSTR & OPS GAS IM ENGINEER, PRINCIPAL	135,182.66 145,964.65	20,954.30 19,610.91	-	4,067.79	1,445.65 1.601.29	
		ELEC TRANSMISSION & DISTRIBUTION OPERATIONS SYSTEMS ENGINEER, EXP/PRIN	145,757.80	18,553.78		953.26	2,698.62	
		INFORMATION TECHNOLOGY TECHNOLOGY RISK ADVISOR, EXP/PRIN GENERATION (NUC) CONSULTING ENGINEER, SENIOR - ESC	164,711.91 156,130.00	30,860.08 18,218.66	6,216.91	17,577.62	2,344.72 1,383.99	
		INFORMATION (NUC) CONSULTING ENGINEER, SENIOR - ESC INFORMATION TECHNOLOGY ENTERPRISE CHANGE ADVISOR, EXP/PRIN/CHIEF	170,479.14	11,492.68	- -	3,037.52	7,755.06	
		GENERATION (NUC) ENGINEER, SENIOR - ESC		16,352.80	-	-	-	
		INFORMATION TECHNOLOGY PROGRAMMER ANALYST, EXP/PRN INFORMATION TECHNOLOGY ERP FUNCTIONAL ANALYST, EXPERT	146,220.54 145,693.30	17,594.09 16,433.52	- -	1,950.00 550.00	270.00 270.00	
		ELEC TRANSMISSION & DISTRIBUTION ATS ENGINEER SR/EXP/PRIN	21,212.13		-	9,875.03	=	
		GAS ENGR, CONSTR & OPS SUPERVISOR HUMAN RESOURCES COMPENSATION CONSULTANT, PRINCIPAL	127,290.80 161.168.21	18,223.31 24,972.85	11,954.25	5,548.18 10.523.88	2,126.97 1.743.63	
		ELEC TRANSMISSION & DISTRIBUTION MANAGER	146,248.69	25,908.71	-	8,425.45	4,660.15	
		ELEC TRANSMISSION & DISTRIBUTION RISK ANALYST, EXP/PRIN GENERATION HH (NUC) ENGINEER, SR/PRINCIPAL - ESC	126,501.75 15,669.17	17,752.00	÷	1,428.84 21,373.24	1,180.58 986.58	
		CUSTOMER CARE BUSINESS OPERATIONS SPECIALIST, EXPERT	131,559.96	23,363.93	-	3,378.72	4,494.51	
		ELEC TRANSMISSION & DISTRIBUTION ELECTRIC DISTRIBUTION ENGINEER	136,668.00	15,824.69	-	100.00	210.06	
		INFORMATION TECHNOLOGY SUPERVISOR GENERATION HH GENERATION PLANNER - ESC	137,633.70 116,890.92	19,868.70 1,609.97	- -	1,545.97 11,852.15	20,653.24 2,025.72	
		CUSTOMER CARE MANAGER	132,580.44	22,968.29	1,450.75	-	50.00	
		INFORMATION TECHNOLOGY TECHNOLOGY RISK ADVISOR, EXP/PRIN ENERGY POLICY & PROCUREMENT DIRECTOR/CHIEF	136,714.18 234.592.54	23,587.40 58.843.08	5,558.56 142,113.37	10.530.62	1,070.00 4 484 22	
		INFORMATION TECHNOLOGY SPECIALIST, PRINCIPAL	146,119.46	20,463.38	-	6,168.28	20,074.37	
		CUSTOMER CARE MANAGER INFORMATION TECHNOLOGY BUSINESS ANALYST, EXPERT	153,517.84 124,403.78	29,462.05 15.591.21	4,444.30	2,025.00 1,500.00	6,476.86 2.143.33	
		GENERATION (NUC) ADVISING ENGINEER, SENIOR - ESC	156,130.00	17,370.72		7,093.13	1,995.71	
		GAS ENGR, CONSTR & OPS ANALYST, EXPERT	129,870.70 160.097.50	20,235.52 23,484.98	-	3,917.93 3,676.66	1 704 05	
		INFORMATION TECHNOLOGY SUPERVISOR INFORMATION TECHNOLOGY BUSINESS SPECIALIST, EXPERT	143,650.66	23,484.98 18,823.70	- -	500.00	1,784.95 437.18	
		CUSTOMER CARE PROGRAM ENGINEER, SR/EXP	134,899.04 145,273.36	14,350.84 17,192.17	-	889.36 25.00	3,679.77 244.80	
		INFORMATION TECHNOLOGY DATABASE ANALYST GAS ENGR, CONSTR & OPS GAS SYSTEM PLANNING ENGINEER, SENIOR	145,273.36 122,141.96	17,192.17	- -	25.00 800.00	244.80 676.28	
		INFORMATION TECHNOLOGY PROGRAMMER ANALYST, SENIOR	135,525.20	19,263.17	-	4,362.15	-	
		INFORMATION TECHNOLOGY SOLUTIONS ARCHITECT, PRINCIPAL ELEC TRANSMISSION & DISTRIBUTION RESOURCE MGMT PROCESS SPEC, PRINCIPAL	143,061.86 129,175.64	16,150.61 21.873.01	-	500.00	1,255.30 4,170.55	
		ELEC TRANSMISSION & DISTRIBUTION SUPERVISOR	138,375.00	14,786.55	-	70,806.03	-	
		GAS ENGR, CONSTR & OPS SUPERVISOR ELEC TRANSMISSION & DISTRIBUTION SUPERVISOR	130,611.86 142,187.34	16,792.13 24,476.05	÷	11,328.59 14,384.60	975.68	
		INFORMATION TECHNOLOGY NETWORK SPECIALIST, EXPERT	131,438.68	24,563.58	-	30,439.69	4,116.05	
		ELEC TRANSMISSION & DISTRIBUTION SUPERVISOR ELEC TRANSMISSION & DISTRIBUTION DIRECTOR/CHIEF	148,313.04 222,154.64	22,092.83 57,104.05	130,888.51	17,050.01	727.90 1,074.55	
		ELEC TRANSMISSION & DISTRIBUTION PROJECT MANAGER ESC	129,882.00	14,341.50	130,000.31	1,645.28	3,139.31	
		INFORMATION TECHNOLOGY PROGRAMMER ANALYST, EXP/PRN	145,101.70	17,214.47	-	6,858.00	576.59	
		GENERATION SUPERVISOR ELEC TRANSMISSION & DISTRIBUTION ELECTRIC DISTRIBUTION ENGINEER	157,719.19 125,702.00	22,453.65 15,755.01	- -	48,168.28 35,599.84	2,579.64	
		SAFETY AND SHARED SERVICES SUPERVISOR	129,735.95	21,497.16	-		9,331.84	
		GAS ENGR, CONSTR & OPS MANAGER GAS ENGR, CONSTR & OPS WORK & RESOURCE PLANNER, EXP/PRIN	160,474.96 125,134.66	25,649.48 19,901.22	3,411.45	4,134.66	8,400.13 4.184.02	
		GENERATION (NUC) ENGINEER - ESC	134,750.00	12,744.06	-	5,668.66	115.00	
		ELEC TRANSMISSION & DISTRIBUTION MANAGER ELECTRIC SUPERVISOR	156,071.36 42,566.75	27,546.79 9.258.96	-	8,121.48 1,036.32	2,819.54	
		INFORMATION TECHNOLOGY TECHNOLOGY ARCHITECT, PRINCIPAL	139,380.20	22,232.54	2,274.30	· -	1,758.41	
		GAS ENGR, CONSTR & OPS CONSTRUCTION MANAGER, EXPERT CUSTOMER CARE PROGRAM ENGINEER, SR/EXP	132,845.04 134,260.84	15,237.56 17,084.95	-	45,053.64 444.68	1,568.08 36,164.41	
		ELEC TRANSMISSION & DISTRIBUTION TECHNICAL PROJECT MANAGER, EXP/PRIN	173,191.16	36,834.24		3,579.34	21,124.28	
		GAS ENGR, CONSTR & OPS MANAGER ELEC TRANSMISSION & DISTRIBUTION SUPERVISOR	168,590.66 148,072.16	28,431.13 26,901.67	5,685.75	3,081.40 79,567.63	16,455.72 2,454.30	
		INFORMATION TECHNOLOGY MANAGER	148,072.16 150,614.20	26,901.67 24,281.75	= =	79,567.63 1,525.00	2,454.30 728.05	
		FINANCE AND RISK DIRECTOR/CHIEF	183,999.96	33,902.41	33,936.63	-	8,511.25	
		FINANCE AND RISK DIRECTOR/CHIEF ENTERPRISE PROGRAMS SUPERVISOR	187,820.36 64,050.00	43,991.50 9.688.43	36,208.48	2,557.23	8,583.52 2,847.84	
		GENERATION SUPERVISOR	144,276.20	20,446.70	-	23,273.28	-	
		GAS CHIEF OF STAFF GAS ENGR, CONSTR & OPS SCADA SPECIALIST, SR/EXP	231,485.14 138.784.96	61,833.20 15.316.38	236,464.24	48,753.61	22,849.82 776.34	
		GENERATION INSTRUCTOR	135,582.45	7,910.50	-	33,666.85	9,993.23	
		GENERATION HH GENERATION PLANNER - ESC GENERATION SUPERVISOR	81,344.13 144,222.54	20.514.66	<u>.</u>	18,208.14 28,978.65	-	
		SAFETY AND SHARED SERVICES SUPPLIER QUALITY/RESP SR/EXP/PRIN	144,553.30	16,777.86	-	1,000.00	25,300.64	

LAST NAME	INITIALS	OCCUPATION	BASE COMPENSATION PAYMENTS (1)	INCENTIVE PAYMENTS (2)	LONG TERM INCENTIVE PROGRAM PAYMENTS (3)	OTHER PAYMENTS (4)	EXPENSE REIMBURSEMENTS (5)	NOTES
		CUSTOMER CARE CUSTOMER RELATIONSHIP MANAGER, EXP/PRIN FINANCE AND RISK BUSINESS FINANCE ANALYST, PRINCIPAL	125,270.00 132,172.68	17,925.95 23,664.41	-	7,625.00 3,850.00	2,519.87 113.44	
		ELEC TRANSMISSION & DISTRIBUTION PROTECTION ENGINEER, SR	160,608.00	18,596.91	-	5,026.60	1,002.90	
		INFORMATION TECHNOLOGY TECHNOLOGY RISK ADVISOR, EXP/PRIN	121,261.09	14,201.99	-	1,579.28	-	
		HUMAN RESOURCES DIRECTOR/CHIEF SAFETY AND SHARED SERVICES MANAGER	168,167.83 143,852,14	33,576.47 28,734.53	8,960.70	1,815.60 3.501.40	5,666.78 4,170.13	
		INFORMATION TECHNOLOGY NETWORK SPECIALIST, SENIOR	127,097.60	18,097.22		37,736.94	4,831.39	
		HUMAN RESOURCES LABOR RELATIONS, PRINCIPAL	128,209.46	13,706.12	-	1,010.00	3,520.09	
		ELEC TRANSMISSION & DISTRIBUTION BUSINESS SYSTEM SPECIALIST, EXPERT HUMAN RESOURCES DIRECTOR/CHIEF	139,909.70 200.838.14	15,976.72 47.672.66	93,665.24	6,805.49 4,806.16	7,917.06 12.858.76	
		ENERGY POLICY & PROCUREMENT GAS TRADER, SRÆXP	132,377.64	11,325.71	73,003.24	125.00	2,132.34	
		HUMAN RESOURCES PRINCIPAL	131,290.20	16,418.48			16,198.65	
		SAFETY AND SHARED SERVICES SENIOR MANAGER CUSTOMER CARE MANAGER	181,442.00 136.647.64	31,649.85 18,894.48	16,800.28	7,242.80	1,655.64 3.115.02	
		ELEC TRANSMISSION & DISTRIBUTION SPECIALIST, EXPERT	148,259.84	18,674.18	-	6,660.26	6,867.49	
		ELEC TRANSMISSION & DISTRIBUTION PROTECTION ENGINEER, SR GAS ENGR. CONSTR & OPS SUPERVISOR	160,608.00 125.863.36	23,474.34	-	8,592.24 4,927.72	2,758.87	
		GAS ENGR, CONSTR & OPS SUPERVISOR GENERATION (NUC) ENGINEER - ESC	125,863.36 125,394.00	15,211.44 12,880.29	-	1,698.14	3,397.67	
		GENERATION SUPERVISOR	130,011.20	17,794.47	=	13,702.55	7,003.38	
		FINANCE AND RISK INTERNAL AUDITOR, EXPERT/PRN ELEC TRANSMISSION & DISTRIBUTION RAP ENGINEER, EXPERT	133,905.00 158,585.04	17,333.26 19,567.49	÷	2,429.16 5,071.70	3,932.29 6.167.58	
		ELEC TRANSMISSION & DISTRIBUTION MANAGER ELEC TRANSMISSION & DISTRIBUTION MANAGER	162,351.70	33,309.22	13,077.05	15,248.38	7,338.31	
		ELEC TRANSMISSION & DISTRIBUTION AUTOMATION ENGINEER-ESC	156,964.00	17,777.32	· -	31,181.00	9,131.83	
		GENERATION MANAGER ELEC TRANSMISSION & DISTRIBUTION MANAGER	193,749.92 147,653.11	37,488.62 23,652.66	23,653.56	26.016.50	8,088.47	
		GENERATION PLANNER - ESC	121,665.70	-		70,668.49	263.52	
		EXTERNAL AFFAIRS & PUBLIC POLICY DIRECTOR/CHIEF	197,050.72	46,868.62	89,947.79	15,300.00	5,126.70	
		HUMAN RESOURCES MANAGER ELEC TRANSMISSION & DISTRIBUTION BUSINESS SYSTEM SPECIALIST, EXPERT	107,023.78 133.355.72	21,805.54 15,423.64	-	-	132.51 5,989.45	
		SAFETY AND SHARED SERVICES DIRECTOR/CHIEF	148,482.47	50,230.78	99,823.92	12,322.80	3,099.46	
		ELEC BUSINESS AND PERFORMANCE MGMT SENIOR MANAGER	157,434.96 222,474.14	30,336.68 56,860.31	11,728.64 118.190.66	750.00 2.975.04	1,619.69	
		EXTERNAL AFFAIRS & PUBLIC POLICY DIRECTOR/CHIEF EXTERNAL AFFAIRS & PUBLIC POLICY COMMUNITY RELATIONS SPECIALIST, SR/PRN	222,474.14 111.615.34	56,860.31 22,838.62	118,190.66 3,597.86	2,975.04 10.000.00	17,973.90 505.49	
		ELEC STRATEGY & ASSET MANAGEMENT PROGRAM MANAGER/SCIENTIST, SR/EXP	29,116.05	17,320.68	-	13,113.02	186.56	
		INFORMATION TECHNOLOGY PRODUCT SPECIALIST, SR/EXP SAFETY AND SHARED SERVICES SUPERVISOR	124,893.16 125,000.04	15,852.40	=	15,225.10	4,733.79 28,952.42	
		SAFETY AND SHARED SERVICES SUPERVISOR ELEC TRANSMISSION & DISTRIBUTION INDUSTRIAL POWER ENGINEER	125,000.04	-	- -	15,225.10 5,448.50	28,952.42 10.88	
		SAFETY AND SHARED SERVICES ENVIRONMENTAL POLICY SPECIALIST, PRN	140,886.34	26,821.43	=	2,178.72	7,880.12	
		GAS ENGR, CONSTR & OPS WORKSTREAM PROGRAM SPECIALIST, PRINCIPAL ELEC TRANSMISSION & DISTRIBUTION BUSINESS SYSTEM SPECIALIST, EXPERT	141,471.30 126,511.94	24,079.52 17,160.55	=	2,667.36 2.000.00	3,726.62 1,058.77	
		ELEC TRANSMISSION & DISTRIBUTION EGI INTERCONNECTION MANAGER - ESC, SR	84,525.58	-	<u>.</u>	1,284.16	1,038.77	
		GENERATION SUPERVISOR	152,588.30	21,502.93	-	51,823.41		
		ELEC TRANSMISSION & DISTRIBUTION MANAGER INFORMATION TECHNOLOGY SUPERVISOR	141,914.70 151,041.66	22,009.71 22,847.18	-	7,634.68 2,534.56	1,993.22 2.104.69	
		REGULATORY AFFAIRS DIRECTOR/CHIEF	233,963.04	58,370.27	150,021.55	6,791.68	7,472.99	
		INFORMATION TECHNOLOGY MANAGER	151,652.36	26,515.40	-	-	355.21	
		INFORMATION TECHNOLOGY BUSINESS ANALYST, EXPERT GENERATION MANAGER	133,148.28 184,507.01	16,877.66 35,078.99	22,488.90	75.00	405.00 7,276.39	
		INFORMATION TECHNOLOGY SYSTEMS ENGINEER, EXP/PRN	168,613.35	22,809.90	,	5,513.20	1,365.60	
		CUSTOMER CARE PRODUCT MANAGER, SR/EXP/PRN FLEC TRANSMISSION & DISTRIBUTION SUPERVISOR	100,173.94 139.401.46	19 776 33	÷	3,000.00 69.792.21	2,539.14	
		ELEC TRANSMISSION & DISTRIBUTION PROTECTION ENGINEER EXP/PRIN	122,685.20	12,641.97	-	20,706.88	5,894.02	
		GAS ENGR, CONSTR & OPS PROJECT MANAGER BSENGR-ESC	83,442.96	12,985.10	-	5,397.97	2,529.41	
		FINANCE AND RISK FINANCIAL ANALYST, EXP/PRIN ELEC TRANSMISSION & DISTRIBUTION SUPERVISOR	148,624.96 11,698.42	26,469.74 20,213.72	-	1,000.00 8.166.29	52.90	(6)
		INFORMATION TECHNOLOGY SOLUTIONS ARCHITECT EXP/PRIN	47,135.29	19,248.69	-	14,097.52	180.00	
		HUMAN RESOURCES PROGRAM MANAGER, EXP/PRIN CUSTOMER CARE CUSTOMER MANAGER, SR/EXP/PRIN	125,665.76 146,711.30	17,131.18 26,010.30	=	4,076.76 100.00	8,733.87 1,248.53	
		ELEC TRANSMISSION & DISTRIBUTION PROJECT MANAGER ESC	146,711.30 136,602.00	26,010.30 15,653.67	= = = = = = = = = = = = = = = = = = =	10,202.10	1,248.53 1,134.58	
		INFORMATION TECHNOLOGY SCRUM MASTER, SENIOR	33,313.49	-	=	3,374.67	9.98	
		SAFETY AND SHARED SERVICES LAND CONSULTANT - SURVEYING & OTHER EXP ETHICS & COMPLIANCE DIRECTOR/CHIEF	8,020.38 205,451.36	7,655.39 57,283.10	91,338.04	-	12,268.92	
		GAS ENGR, CONSTR & OPS MANAGER	=	32,694.77	91,338.04 15,976.73	-	12,208.92	
		CUSTOMER CARE CUSTOMER RELATIONSHIP MANAGER, EXP/PRIN	21,246.34	5,617.40	=	4,872.60		
		CUSTOMER CARE PROGRAM MANAGER, SR/EXP/PRIN GENERATION HH (NUC) ENGINEER. SR/PRINCIPAL - ESC	125,954.80 151,594.50	17,182.10	-	2,748.28 29,648.06	1,276.87	
		ELEC TRANSMISSION & DISTRIBUTION ENGINEER	127,231.84	15,584.85	-	200.00	2,609.41	
		GAS ENGR, CONSTR & OPS MANAGER	160,601.53	32,934.37	-	4,000.00	9,167.17	
		GAS ENGR, CONSTR & OPS SENIOR MANAGER HUMAN RESOURCES BUSINESS ANALYST, PRINCIPAL	204,790.00 88,293.68	29,638.82	49,434.73	937.50	13,094.24 1,986.69	
		ENERGY POLICY & PROCUREMENT MANAGER	40,340.91	-	-	49,008.02	· · · · · · · · · · · · · · · · · · ·	
		GAS ENGR, CONSTR & OPS MANAGER CUSTOMER CARE MANAGER	189,958.16 124,547.00	33,969.72 22,118.52	13,026.40	394.82	6,029.48 13.822.66	
		INFORMATION TECHNOLOGY STORAGE MGT ADMINISTRATOR, SENIOR	124,547.00 142,600.15	22,118.52 18,461.42		9,228.83	13,822.66	
		ELEC TRANSMISSION & DISTRIBUTION LEAD SYSTEM OPERATOR	127,180.80	=	=	12,194.45	692.00	
		INFORMATION TECHNOLOGY ENTERPRISE CHANGE ADVISOR, EXP/PRIN/CHIEF ELEC TRANSMISSION & DISTRIBUTION DIRECTOR/CHIEF	168,450.14 215,177.50	30,850.13 51,265.52	141,398.72	1,579.28 8,728.28	4,943.08 19,831.73	
		ELEC TRANSMISSION & DISTRIBUTION SUPERVISOR	215,177.50 146,122.80	23,946.81	141,398.72	8,728.28 26,894.94	19,831.73 791.78	
		INFORMATION TECHNOLOGY PROGRAMMER ANALYST, EXP/PRN	141,811.16	16,875.27	-	3,101.92	1,372.87	
		GENERATION DCPP SENIOR ENGINEER SAFETY AND SHARED SERVICES SUPERVISOR	131,195.20 130,704.16	20,214.63	=	10.20 1,825.50	28,561.90	
		GAS ENGR, CONSTR & OPS SUPERVISOR	149,543.30	22,366.78	<u>.</u>	6,350.60	7,012.35	
		ELEC TRANSMISSION & DISTRIBUTION LEAD SYSTEM OPERATOR	126,904.32	31.502.63	-	28,017.25	1,038.96	
		HUMAN RESOURCES PRINCIPAL GAS ENGR, CONSTR & OPS SENIOR MANAGER	162,902.00 140,839,84	31,502.63 22,670.99	-	4,393.92 1,250.00	729.84 12.838.80	
		GAS ENGR, CONSTR & OPS GAS FIMP ENGINEER, EXP/PRIN	167,754.16	21,727.37		50.00	2,074.67	
		ELEC TRANSMISSION & DISTRIBUTION FIELD SAFETY SPECIALIST, SR	123,103.56	14,296.12	17 (05 50	73,942.45	2,214.81	
		ELEC TRANSMISSION & DISTRIBUTION MANAGER ELEC TRANSMISSION & DISTRIBUTION PROTECTION ENGINEER EXP/PRIN	30,532.72 182,475.80	25,789.48 28,683.10	17,685.50	31,713.16 4,384.46	4,771.04 7,331.99	
		GENERATION (NUC) ENGINEER - ESC	144,958.00	16,352.80	=	10,035.57	6,331.87	
		GENERATION SUPERVISOR	12,429.42	21,026.28	-	2,509.85	648.68	

LAST NAME	INITIALS	OCCUPATION	BASE COMPENSATION PAYMENTS (1)	INCENTIVE PAYMENTS (2)	LONG TERM INCENTIVE PROGRAM PAYMENTS (3)	OTHER PAYMENTS (4)	EXPENSE REIMBURSEMENTS (5)	NOTES
		SAFETY AND SHARED SERVICES SAFETY SPECIALIST, EXPERT	120,254.07	15,339.60	-	4,009.28	5,119.68	
		INFORMATION TECHNOLOGY DEVELOPER, SENIOR INFORMATION TECHNOLOGY CNSLTNG TELECOMMUNICATIONS ENGR-ESC, SR	27,761.90 153,678.00	17,082.70	-	10,000.00 15,759.12	-	
		INFORMATION TECHNOLOGY PROGRAMMER ANALYST, SENIOR	124,955.30	14,699.77	=	4,971.24	315.12	
		INFORMATION TECHNOLOGY SENIOR MANAGER	177,258.45	32,474.02	5,175.80		4,051.55	
		ELEC TRANSMISSION & DISTRIBUTION SUPERVISOR INFORMATION TECHNOLOGY OPERATIONS SERVICE MANAGER, PRINCIPAL	134,239.50 131,807.55	18,125.66 17,775.81	=	17,546.85 6,505.00	2,581.39 87.86	
		INFORMATION TECHNOLOGY OPERATIONS SERVICE MANAGER, PRINCIPAL ELEC TRANSMISSION & DISTRIBUTION RAP ENGINEER, EXPERT	131,807.55 144,446.00	17,775.81		6,505.00 3,285.66	87.86 11.826.50	
		ELEC TRANSMISSION & DISTRIBUTION RAF ENGINEER, EATERT	136,668.00	15,982.29	=	11,993.68	355.02	
		HUMAN RESOURCES TECHNICAL TRAINING INSTRUCTOR	125,998.37	15,535.33	=	10,039.08	8,313.49	
		ELEC TRANSMISSION & DISTRIBUTION INDUSTRIAL POWER ENGINEER	133,330.56 141,352.46	-	=	2,180.52 5,074.72	2,527.74	
		INFORMATION TECHNOLOGY SUPERVISOR INFORMATION TECHNOLOGY PROGRAMMER ANALYST, EXP/PRN	141,352.46 20.549.25	21,043.96	-	5,074.72 10.000.00	8,395.52 87.96	
		GAS ENGR, CONSTR & OPS MANAGER	132,543.30	20,464.20	-	30,157.54	20,617.22	
		SAFETY AND SHARED SERVICES SUPERVISOR	132,225.00	18,676.27	=	2,579.56	16,434.46	
		GENERATION SUPERVISOR	19,375.00 160,608.00	18.596.91	=	5,865.36	4.456.77	
		ELEC TRANSMISSION & DISTRIBUTION PROTECTION ENGINEER, SR GENERATION SUPERVISOR	160,608.00	18,596.91 13,059.07	-	386.06 19.806.74	4,456.// 1,879.05	
		FINANCE AND RISK INFORMATION SYSTEMS ANALYST, SR/EXP/PRIN	125,588.70	16,086.32	-	2,500.00	-	
		GENERATION SUPERVISOR	109,753.00	16,443.55	=	60,773.65	994.96	
		GENERATION HH GENERATION PLANNER - ESC	50,253.06	-	-	46,258.18	1,080.54	
		INFORMATION TECHNOLOGY SUPERVISOR GENERATION (NUC) ENGINEER - ESC	154,689.14 145,060.00	25,100.85 16,424.36	-	25.00 11.817.88	2,469.24 108.67	
		GENERATION (NUC) MAINTENANCE COORD/ SR/ ADVSNG- ESC	148,620.00	17,208.65		19,528,98	-	
		ELEC TRANSMISSION & DISTRIBUTION STRATEGIC ANALYST, EXP/PRIN	129,222.34	15,778.53	-	6,247.32	620.00	
		GAS ENGR, CONSTR & OPS MANAGER	147,007.77	22,719.92	-	8,115.99	7,175.83	
		CUSTOMER CARE TECHNICAL PROJ/TRAINING/WRITER EXP/PRIN GENERATION SUPERVISOR	140,904.20 149,193.30	8,465.25 13,060.64	-	4.878.02	18,595.55 7.743.05	
		ELEC TRANSMISSION & DISTRIBUTION SENIOR MANAGER	166.504.34	29,015.04	14,960.05	4,878.02	24.835.35	
		ELEC TRANSMISSION & DISTRIBUTION COMPLIANCE SPECIALIST, EXP/PRIN	162,007.66	29,718.71		500.00	10,094.03	
		ENTERPRISE PROGRAMS BUSINESS SYSTEM SPECIALIST, EXPERT	133,749.98	16,589.61	=	3,077.62	· -	
		HUMAN RESOURCES SUPERVISOR	159,477.14	25,597.49	÷	55,119.76	42,696.53	
		ELEC TRANSMISSION & DISTRIBUTION BUSINESS ANALYST, PRINCIPAL SAFETY AND SHARED SERVICES LAND PLANNER, PRINCIPAL	139,473.16 144.276.00	27,103.45 16,706.31	-	2,600.00 12,352.88	11,146.48 5,991.79	
		GENERATION PRJ ENGINEER-ESC, SR	145,198.00	16,520.25	-	10,659.82	408.96	
		INFORMATION TECHNOLOGY PLANNING ANALYST, PRINCIPAL	131,327.96	13,778.08	=	1,974.10	=	
		ELEC TRANSMISSION & DISTRIBUTION LEAD SYSTEM OPERATOR GENERATION DIRECTOR/CHIEF	127,795.20	44 914 20	2.901.50	53,793.80	379.08	
		CUSTOMER CARE MANAGER	210,465.05 160,217,46	44,914.20 28.464.10	2,901.50 12.671.26	26,901.49 50.00	9,468.49 11.843.68	
		EXTERNAL AFFAIRS & PUBLIC POLICY SENIOR MANAGER	163,250,54	30.754.66	28,206.64	7.896.40	5,907.28	
		ELEC TRANSMISSION & DISTRIBUTION COMPLIANCE SPECIALIST, EXP/PRIN	88,262.35	26,973.64	-	14,947.83	5,813.40	
		GAS ENGR, CONSTR & OPS SUPERVISOR	167,234.34	22,700.25	-	301.73	3,856.37	
		ELEC TRANSMISSION & DISTRIBUTION MANAGER ELEC TRANSMISSION & DISTRIBUTION INDUSTRIAL POWER ENGINEER	136,433.98 133,946.88	21,644.29	-	7,992.96 41,189.55	27,226.97 1.990.51	
		GENERAL COUNSEL ATTORNEY	163,235,96	62.812.93	67.389.21	41,189.55	1,369.44	
		ELEC TRANSMISSION & DISTRIBUTION SUPERVISOR	154,848.50	24,081.85	-	12,302.60	27,011.28	
		GAS ENGR, CONSTR & OPS GAS QUALITY MANAGEMENT SPECIALIST, SR/EXP/PRIN	130,836.96	8,984.12		1,308.37	9,279.95	
		INFORMATION TECHNOLOGY MANAGER SAFETY AND SHARED SERVICES LAND SURVEYOR, PRINCIPAL	179,589.96 144,276.00	43,848.80 16.617.33	11,922.75	22,924.65 2.653.02	7,077.74 2.577.68	
		GENERATION SENIOR DIRECTOR	236,662.50	58,491.42	146,600.94	1,500.00	15,079.76	
		ELEC TRANSMISSION & DISTRIBUTION SUPERVISOR	125,660.04	=	≘	114,637.03	218.03	
		REGULATORY AFFAIRS SUPV/MANAGER	156,215.04	28,196.05	3,725.05	2,219.81	3,607.28	
		SAFETY AND SHARED SERVICES MANAGER ELEC TRANSMISSION & DISTRIBUTION ELEC DISTRIBUTION OPS ENGINEER	161,679.16 143.496.00	29,028.65 16,352.18	9,784.25	2,806.71 13,843.38	13,485.76 630.32	
		GENERATION DIRECTOR/CHIEF	201.126.00	42.568.72	102,143.16	5.751.60	22.876.01	
		ELEC TRANSMISSION & DISTRIBUTION SUPERVISOR	144,365.04	24,090.10	-	52,540.50	4,485.42	
		INFORMATION TECHNOLOGY SUPERVISOR	139,764.65	20,093.98	-	2,075.00	3,973.82	
		INFORMATION TECHNOLOGY DATABASE ANALYST GAS ENGR. CONSTR & OPS SUPERVISOR	157,238.16 16 589.66	22,816.15 19.253.63	-	1.862.58	-	
		SAFETY AND SHARED SERVICES LAND PLANNER, SENIOR	128.914.42	19,253.03	= =	9,626.80	12.308.59	
		ELEC TRANSMISSION & DISTRIBUTION WORK METHODS & PROCED SPCLIST/SR/EXP	129,000.00	15,969.72	-	5,556.80	7,861.90	
		INFORMATION TECHNOLOGY PROJECT MANAGER, EXPERT	135,080.00	16,425.85	=	4,092.00	76.93	
		INFORMATION TECHNOLOGY PROGRAMMER ANALYST, EXP/PRN ELEC TRANSMISSION & DISTRIBUTION ELECTRIC DISTRIBUTION ENGINEER	133,565.00 100,702,74	17,289.32 13,391.34	÷ .	362.80	48.50	
		GENERATION (NUC) ENGINEER - ESC	100,702.74 144.958.00	13,391.34	= = = = = = = = = = = = = = = = = = =	362.80 21.731.44	48.50 1.000.00	
		ELEC TRANSMISSION & DISTRIBUTION PROJECT MANAGER ESC	56,945.00	3,956.17	=	10,096.70	-	
		GENERATION (NUC) ENGINEER - ESC	129,621.85	17,042.23	-	16,210.86	3,980.29	
		GAS ENGR, CONSTR & OPS MANAGER ELEC TRANSMISSION & DISTRIBUTION ELECTRIC DISTRIBUTION ENGINEER	194,489.64 136,668.00	39,449.01 15.824.69	÷ .	-	6,416.42	
		SAFETY AND SHARED SERVICES MANAGER	136,668.00 138.228.02	15,824.69	= = = = = = = = = = = = = = = = = = =	6,330.89	20.012.63	
		ELEC TRANSMISSION & DISTRIBUTION SPECIALIST, SR/EXP	129,777.50	13,976.40		1,670.00	5,727.75	
		GENERATION SUPERVISOR	159,139.96	22,472.53	=	16,542.10	11,096.23	
		ELEC TRANSMISSION & DISTRIBUTION ELECTRIC DISTRIBUTION ENGINEER	136,668.00 136.180.20	15,824.69 17,443.27	÷	1,445.40 4.742.70	11.597.08	
		INFORMATION TECHNOLOGY SPECIALIST, PRN GENERATION SUPERVISOR	136,180.20 173,107.20	26,815.24	-	4,742.70 59,081.63	11,597.08	
		INFORMATION TECHNOLOGY HH PLANNER - ESC	63,985,59	20,813.24		45.875.50	75.06	
		HUMAN RESOURCES GENERALIST, PRINCIPAL	172,327.46	30,584.60	2,901.50	2,553.00	950.67	
		ELEC TRANSMISSION & DISTRIBUTION FIELD TRAINING COORDINATOR, SR/EXP	97,894.79	16,953.70	-	21,110.22	2,432.24	
		INFORMATION TECHNOLOGY BUSINESS ARCHITECT, SR/PRINCIPAL SAFETY AND SHARED SERVICES DIRECTOR/CHIEF	167,730.30 200,000.04	32,833.49 56,658,66	67.390.12	4,801.63 8,000.00	13,182.08 16,786.67	
		INFORMATION TECHNOLOGY BUSINESS ARCHITECT, SR/PRINCIPAL	200,000.04 160.639.54	30,990.67	10,042.48	6,000.00	4.382.76	
		HUMAN RESOURCES MANAGER	133,692.86	22,518.93		7,545.58	1,131.53	
		ELEC TRANSMISSION & DISTRIBUTION SUPERVISOR	170,338.04	26,352.50	-	10,049.49	5,277.16	
		GAS ENGR, CONSTR & OPS PROJECT MANAGER BSENGR-ESC, SR SAFETY AND SHARED SERVICES CATEGORY LEADER, EXPERT	160,608.00 150,196,04	18,596.91 20,279.94	÷ .	16,922.94 25.00	16,730.85	
		SAFETY AND SHARED SERVICES CATEGORY LEADER, EXPERT GENERATION SUPERVISOR	150,196.04 166.434.20	20,279.94	-	25.00 33.444.44	756.04	
		ELEC TRANSMISSION & DISTRIBUTION AUTOMATION ENGINEER-ESC	130,594.00	14,577.07		887.13	2,849.39	
		GENERATION HH (NUC) ENGINEER, ADVISING SR - ESC	24,146.87	11,818.90	=	21,300.82	=	
		FINANCE AND RISK DIRECTOR/CHIEF	212,522.46 158.229.14	47,498.49 26.021.31	84,775.33	14,320.00 2.687.04	4,924.81 8.171.87	
		INFORMATION TECHNOLOGY TECHNOLOGY ARCHITECT, PRINCIPAL INFORMATION TECHNOLOGY NETWORK SPECIALIST, SENIOR	158,229.14 131,159.80	26,021.31 16.853.64	-	2,687.04 27,043.93	8,171.87 646.08	
		and the second s	151,159.00	10,033.04	-	21,0-3.73	040.00	

LAST NAME INITIALS	OCCUPATION	BASE COMPENSATION PAYMENTS (1)	INCENTIVE PAYMENTS (2)	LONG TERM INCENTIVE PROGRAM PAYMENTS (3)	OTHER PAYMENTS (4)	EXPENSE REIMBURSEMENTS (5)	NOTES
	GENERATION HBPP SITE CLOSURE SPECIALIST, EXPERT CUSTOMER CARE INSTRUCTIONAL DESIGNER EXPIPRIN	148,246.70 129,346.16	21,005.96 18,665.45	-	11,978.78 255.00	4,809.18	
	ELEC TRANSMISSION & DISTRIBUTION SUPERVISOR	179,281.50	25,593,61	=	4.398.67	822.14	
	GENERATION (NUC) ADVISING ENGINEER, SENIOR - ESC	156,130.00	17,499.28	=	23,123.50	1,156.35	
	REGULATORY AFFAIRS ANALYST, EXPERT GAS ENGR, CONSTR & OPS DIRECTOR/CHIEF	127,459.46 191,737.67	14,770.74 36,062.16	15 430 18	839.64 10,000.00	97.20 40.409.32	
	SAFETY AND SHARED SERVICES PROGRAM MANAGER, EXP/PRIN	163,015.34	32,781.45	16,415.28	10,000.00	2,850.78	
	ENTERPRISE PROGRAMS PROCESS IMPROVEMENT CONSULTANT, EXPERT	129,956.96	14,438.23		3,990.20	4,241.88	
	CUSTOMER CARE MANAGER SAFETY AND SHARED SERVICES MANAGER	159,966.00 142,052.04	14,535.77 25,156.46	1,450.75 3,597.86	2,000.00 3,820.00	8,908.96 4,044.32	
	REGULATORY AFFAIRS SENIOR MANAGER	181,800.54	35,190.28	29,083.74	4,025.00	137.11	
	ELEC TRANSMISSION & DISTRIBUTION SUBSTATION ENGINEER-PRJ ENGG ELEC TRANSMISSION & DISTRIBUTION SUPERVISOR	135,767.01 156.497.66	22,160.83	-	716.98 7.583.17	811.92 2.202.56	
	INFORMATION TECHNOLOGY PROGRAMMER ANALYST, EXP/PRN	150,497.06 152.097.22	22,160.83	- -	7,583.17 9,706.00	2,202.56 2,269.51	
	INFORMATION TECHNOLOGY PROJECT MANAGER, EXPERT	154,597.68	18,136.06	÷	25.00	150.00	
	ELEC STRATEGY & ASSET MANAGEMENT ENGINEER, JRNY/EXPERT EXTERNAL AFFAIRS & PUBLIC POLICY SENIOR MANAGER	120,980.91 170.411.08	18,170.43 33,139.61	2,901.50	20,209.95 4,787.84	98.22 3,463.39	
	INFORMATION TECHNOLOGY SUPERVISOR	170,411.08	15,125.55	2,901.30	3,007.50	3,463.39	
	GAS ENGR, CONSTR & OPS CONTROL SYSTEMS ENGINEER, SENIOR - ESC	129,952.00	14,378.32	=	5,936.59	5,371.62	
	ELEC TRANSMISSION & DISTRIBUTION ELECTRIC STDS ENGR, SR CNSLTNG SAFETY AND SHARED SERVICES CORPORATE SAFETY BUSINESS PARTNER, PRN	167,274.00 53,260.88	18,414.27	-	205.01	2,887.27	
	ELEC TRANSMISSION & DISTRIBUTION CHIEF OF STAFF/PRIN	119,005.01	12,981.50	<u> </u>	2,500.00	213.21	
	FINANCE AND RISK BUSINESS FINANCE ANALYST, PRINCIPAL	132,708.36	22,866.33		3,135.16	198.20	
	SAFETY AND SHARED SERVICES DIRECTOR/CHIEF ELEC TRANSMISSION & DISTRIBUTION DIRECTOR/CHIEF	202,035.76 183,516.64	47,475.58 33,011.13	62,012.20 25,881.45	11,375.12 2,740.78	25,118.47 5,968.39	
	REGULATORY AFFAIRS DIRECTOR/CHIEF	182,361.54	38,784.65	8,796.55	5,000.00	2,902.27	
	SAFETY AND SHARED SERVICES SUPPLY CHAIN EMRGNCY MGMT SPECLST, PRN	126,616.02	25,148.11	2,901.50	9,994.60	2,778.67	
	ELEC TRANSMISSION & DISTRIBUTION SUPERVISOR INFORMATION TECHNOLOGY PROGRAMMER ANALYST, SENIOR	161,969.20 131.200.14	29,943.20 14,364.52	- -	39,959.50 1,855.76	32.13 656.86	
	GENERATION SUPERVISOR	138,375.00	8,214.75	÷	39,436.09	10,065.28	
	SAFETY AND SHARED SERVICES LAND CONSULTANT-LAND ACQUISITION, SR/EXP/PRIN GENERATION (NUC) PROCEDURE WRITER- ESC/SR	124,865.16 137,268.75	18,578.76 17,973.94	Ē	6,323.00 23,085,76	20,557.86	
	GENERATION (NUC.) PROCEEDURE WRITER- ESC/SK GENERATION (NUC.) SCIENTIST, SENIOR - ESC	126.360.00	14,631.08	= =	6,534.84	- -	
	SAFETY AND SHARED SERVICES LAND SURVEYOR, PRINCIPAL	143,990.00	16,440.34	-	22,202.39	806.58	
	GAS ENGR, CONSTR & OPS MANAGER GAS ENGR, CONSTR & OPS SUPERVISOR	128,591.70 17.154.26	18,535.55 16,369.61	-	20,185.89	5,042.23	
	ELEC TRANSMISSION & DISTRIBUTION INDUSTRIAL POWER ENGINEER	130,365.93	=	-	106,878.64	-	
	FINANCE AND RISK PRINCIPAL	156,076.64	27,617.39	8,960.70	-	1,308.93	
	GAS ENGR, CONSTR & OPS SUPERVISOR SAFETY AND SHARED SERVICES MANAGER	138,366.70 126,640.54	21,492.93 19,498.17	-	1,070.40 631.71	31,233.72 12,778.44	
	INFORMATION TECHNOLOGY ERP FUNCTIONAL ANALYST, SENIOR	132,783.14	15,882.74	÷	2,672.88	=	
	GAS ENGR, CONSTR & OPS DIRECTOR/CHIEF ELEC TRANSMISSION & DISTRIBUTION PROTECTION ENGR, SR CNSLTNG	223,548.34 177,980.00	52,892.85 20,067.22	146,428.70	753.07 7,934.21	20,645.76 2,170.64	
	ELEC TRANSMISSION & DISTRIBUTION PROJECT ION ENGR, SR CNSLING ELEC TRANSMISSION & DISTRIBUTION PROJECT MANAGER ESC	136,668.00	20,067.22 15.841.35	=	19.101.03	2,170.64 3,835.11	
	GAS ENGR, CONSTR & OPS PROJECT MANAGER ESC, SR	152,970.00	10,481.17	=	6,528.37	10,041.89	
	GAS ENGR, CONSTR & OPS SPECIALIST GAS ENGR, CONSTR & OPS SENIOR DIRECTOR	125,297.77 235,200.00	16,633.61 99,832.04	57,607.83	9,728.08 21,422.63	1,124.47 59,395.39	
	GAS ENGR, CONSTR & OPS GAS IM ENGINEER, EXPERT	133,183.36	16,249.59	-	503.84	4,089.06	
	SAFETY AND SHARED SERVICES MANAGER GAS ENGR, CONSTR & OPS MANAGER	74,877.27 162.674.70	29,800.51	-	7,368.92 3,400.00	2,098.38 15.844.63	
	SAFETY AND SHARED SERVICES DIRECTOR/CHIEF	162,674.70 242,986.86	29,800.51 62,808.45	161,464.95	3,400.00 4.577.85	15,844.63 27,386.57	
	ELEC TRANSMISSION & DISTRIBUTION SUPERVISOR	104,811.63	-		54,788.71	3,378.02	
	ELEC TRANSMISSION & DISTRIBUTION ATS ENGINEER SR/EXP/PRIN HUMAN RESOURCES LEADERSHIP DVLPMNT BUSN CONSULTANT	150,411.04 124,357.63	16,944.60 17,102.01	-	4,332.70	203.97	
	GENERATION LICENSE PRJ MGR/SR-ESC	125,846.00	13,989.90	-	1,675.54	2,489.52	
	SAFETY AND SHARED SERVICES DIRECTOR/CHIEF GENERATION (NUC) ADVISING ENGINEER, SENIOR - ESC	200,407.97 156,130.00	42,796.65 17.354.63	34,028.48	4,800.00 16,824.22	3,686.20 1,739.34	
	GAS ENGR, CONSTR & OPS SUPERVISOR	131,969.14	17,354.63	= =	2,779.28	1,739.34	
	INFORMATION TECHNOLOGY BUSINESS ANALYST, EXPERT	136,635.80	15,374.38	=	50.00	=	
	GAS ENGR, CONSTR & OPS SUPERVISOR ELEC STRATEGY & ASSET MANAGEMENT MGR/PRIN	142,266.53 92,842.66	14,722.22 22,523.74	÷	2,526.88 9,988.67	11,516.37 360.00	
	ELEC TRANSMISSION & DISTRIBUTION CHIEF OF STAFF/PRIN	172,293.34	33,199.76	9,029.86	4,332.00	3,122.82	
	SAFETY AND SHARED SERVICES MANAGER	167,461.16	34,700.38	2,901.50	3,050.00	7,960.00	
	ELEC TRANSMISSION & DISTRIBUTION PROTECTION ENGINEER, SR ELEC TRANSMISSION & DISTRIBUTION PROTECTION ENGR, SR CNSLTNG	160,608.00 178,728.00	18,512.23 20,695.03	-	11,666.67 4,627.65	1,597.61 1,005.95	
	ELEC TRANSMISSION & DISTRIBUTION ELECTRIC DISTRIBUTION ENGINEER	136,668.00	15,824.69	E .	222.10	692.01	
	ELEC TRANSMISSION & DISTRIBUTION PROJECT MANAGER BSENGR-ESC, SR ELEC TRANSMISSION & DISTRIBUTION AUTOMATION ENGINEER-ESC	147,682.00 156,964.00	17,007.15 17.858.41	Ē	3,439.09 5,885.26	4,199.87 3,491.21	
	GENERATION (NUC) CONSULTING ENGINEER, SENIOR - ESC	156,474.00	19,841.58	-	14,849.08	2,594.87	
	EXTERNAL AFFAIRS & PUBLIC POLICY COMMUNICATIONS REP, PRINCIPAL	131,884.66	22,167.43	2,147.11	· -	2,778.33	
	GAS ENGR, CONSTR & OPS MANAGER ELEC TRANSMISSION & DISTRIBUTION SUPERVISOR	161,782.96 165,170.34	25,730.65 25,513.06		5,705.32	7,692.45 10.292.69	
	ELEC TRANSMISSION & DISTRIBUTION MANAGER	31,428.57	-	÷	10,000.00	838.98	
	ELEC TRANSMISSION & DISTRIBUTION ELECTRIC STDS ENGR, SR CNSLTNG CUSTOMER CARE TECHNICAL PROJ/TRAINING/WRITER EXP/PRIN	170,208.00 128 960.00	19,639.53 17,166.41	=	5,518.96 2.280.00	9,554.99 4 261.96	
	CORP SVCS/STRATEGY SENIOR DIRECTOR	235.366.64	76,131.16	190,005.86	126.00	9,406.21	
	CUSTOMER CARE PROGRAM MANAGER, SR/EXP/PRIN	164,910.92	29,465.20		4,290.44	3,919.05	
	FINANCE AND RISK MANAGER CUSTOMER CARE MANAGER	133,249.96 147,733.36	18,454.82 26,310.92	-	5,000.00 60.00	535.09 8,813.17	
	REGULATORY AFFAIRS RATE ANALYST, PRINCIPAL	129,813.10	14,731.79	6,583.00	-	251.87	
	GAS ENGR, CONSTR & OPS SUPERVISOR GENERAL COUNSEL MANAGER	154,949.59 135.251.13	15,565.97 23,104.13	-	3,440.31	1,246.13 1,367.49	
	GENERAL COUNSEL MANAGER ELEC TRANSMISSION & DISTRIBUTION SUPERVISOR	135,251.13 142,517.16	23,104.13 20,779.93	= =	2,625.00 27,243.78	1,367.49 3,196.42	
	ELEC TRANSMISSION & DISTRIBUTION MANAGER	151,575.16	30,630.19	7,509.95	16,851.12	11,484.01	
	ELEC TRANSMISSION & DISTRIBUTION ELECTRIC QUALITY CONTROL SPECIALIST, EXP FINANCE AND RISK INTERNAL AUDITOR, EXPERT/PRN	128,544.00 29.023.81	17,791.35	-	18,795.33	24,775.42	
	FINANCE AND RISK SENIOR MANAGER	154,110.01	28,929.84	-	50.00	-	
	ELEC TRANSMISSION & DISTRIBUTION MANAGER	124,166.70	20,878.14	-	9,062.43	21,165.76	
	INFORMATION TECHNOLOGY TECHNOLOGY ARCHITECT ELEC TRANSMISSION & DISTRIBUTION SUPERVISOR	48,219.00 133,553.84	17,279.57 13,613.09	- -	4,078.74 63,263.49	819.41 375.55	
	INFORMATION TECHNOLOGY PROGRAMMER ANALYST, EXP/PRN	141,166.66	7,366.48	÷	· -	2,053.42	

LAST NAME	INITIALS	OCCUPATION	BASE COMPENSATION PAYMENTS (1)	INCENTIVE PAYMENTS (2)	LONG TERM INCENTIVE PROGRAM PAYMENTS (3)	OTHER PAYMENTS (4)	EXPENSE REIMBURSEMENTS (5)	NOTES
		ELEC TRANSMISSION & DISTRIBUTION SUPERVISOR SAFETY AND SHARED SERVICES MANAGER	168,497.96 162,489.02	28,566.18 28,873.80	1,624.84	4,617.58 25.00	1,185.98 2,010.93	
		ELEC TRANSMISSION & DISTRIBUTION MANAGER	151,211.00	25,495.52	1,024.04	26,489.25	7,338.18	
		INFORMATION TECHNOLOGY SUPERVISOR	130,904.64	20,276.89	-	2,807.60	25,259.88	
		SAFETY AND SHARED SERVICES (NUC) PROCUREMENT SPECIALIST - ESC ELEC TRANSMISSION & DISTRIBUTION ATS ENGINEER SR/EXP/PRIN	135,540.15 136,530.30	17,972.32 14,649.22		21,404.96	3,743.47	
		ELEC TRANSMISSION & DISTRIBUTION SUPERVISOR	130,670.42	13,074.05	-	52,379.38	7,680.34	
		INFORMATION TECHNOLOGY TECHNOLOGY ARCHITECT, SR/EXP ELEC TRANSMISSION & DISTRIBUTION SUPERVISOR	140,142.46 131.429.60	15,688.32 18,795.49	- -	1,624.80 29.889.02	6.900.70	
		INFORMATION TECHNOLOGY PRINCIPAL	131,435.91	23,817.29	÷	20,792.80	1,742.22	
		ELEC TRANSMISSION & DISTRIBUTION MANAGER GAS ENGR, CONSTR & OPS BUSINESS PROCESS ANALYST, PRINCIPAL	158,424.00 135,300.00	26,436.13 22,001.95	÷	23,724.04 507.68	1,291.10 4.196.82	
		GAS ENGR, CONSTR & OFS BUSINESS PROCESS ANALTST, PRINCIPAL GAS ENGR, CONSTR & OPS SUPERVISOR	126,966.70	17,469.01	- -	18,820.89	5,238.92	
		GAS ENGR, CONSTR & OPS MANAGER GENERATION MANAGER	146,376.50 184 768 66	20,162.99 31,109.74	16 538 27	2,439.36	1,113.52 4.776.13	
		INFORMATION TECHNOLOGY CHANGE MANAGEMENT CONSULTANT, PRINCIPAL	146,433.04	25,868.19	13,096.09	15,000.00 1,487.20	4,776.13 2,382.51	
		ELEC TRANSMISSION & DISTRIBUTION WORK METHODS & PROCED SPCLIST PRIN	156,245.46	27,706.27	=	-	71.06	
		SAFETY AND SHARED SERVICES SUPERVISOR ELEC TRANSMISSION & DISTRIBUTION MANAGER	132,768.64 164.462.04	22,604.19 35,090.07	28.865.13	9,164.96 10.854.88	3,334.25 14,471.85	
		ELEC TRANSMISSION & DISTRIBUTION PROTECTION ENGINEER, SR	161,946.40	18,711.83	-	19,759.60	6,766.13	
		CUSTOMER CARE SUPERVISOR ELEC TRANSMISSION & DISTRIBUTION MANAGER	124,827.40 167,294.20	16,722.22 33,786.01	1,450.75	12,481.21 16,209.05	1,048.91 2,525.02	
		GAS ENGR, CONSTR & OPS CORROSION ENGINEER, SR/EX/PRIN	110,850.81	6,804.96		10,209.03	3,361.83	
		INFORMATION TECHNOLOGY DIRECTOR/CHIEF	182,729.14	36,869.15	20,359.89	-	13,602.46	
		GENERAL COUNSEL ATTORNEY FINANCE AND RISK BUSINESS FINANCE ANALYST, PRINCIPAL	197,565.80 129,686.92	76,022.97 22,325,89	113,137.61	2.087.14	1,943.60 3.028.03	
		GENERATION CLEARANCE COORDINATOR, SR/EXP	142,733.66	16,856.72	=	28,875.84	-	
		GAS ENGR, CONSTR & OPS GAS PROGRAM MANAGER, PRINCIPAL EXTERNAL AFFAIRS & PUBLIC POLICY COMMUNICATIONS REP, PRINCIPAL	138,702.28 129,337.84	27,103.96 21.680.02	- -	4,253.06	14,041.88 2.884.44	
		GENERATION PLANNER - ESC	121,736.68	-	-	52,353.91	180.33	
		FINANCE AND RISK SENIOR MANAGER SAFETY AND SHARED SERVICES PRINCIPAL	187,365.00 154,594.64	31,419.16 27,343.68	32,558.89 4.444.30	2,000.00 2,810.16	2,607.89	
		SAFETY AND SHARED SERVICES PRINCIPAL SAFETY AND SHARED SERVICES TERRESTRIAL BIOLOGIST, SENIOR - ESC	126,076,00	27,343.08 8.182.33	4,444.30	13,747.76	2,007.89 6.846.77	
		HUMAN RESOURCES TECHNICAL TRAINING INSTRUCTOR	133,660.00	9,192.36	-	61,091.29	1,007.05	
		GENERATION LICENSE PRJ MGR/SR-ESC CUSTOMER CARE PROGRAM ENGINEER, SR/EXP	145,198.00 128,960.04	16,520.25 7,799.95	-	2,038.39 1,575.00	9,708.92 10,391.04	
		GENERAL COUNSEL ATTORNEY	166,030.00	47,168.87	92,416.80	9,815.04	1,565.60	
		ELEC TRANSMISSION & DISTRIBUTION MANAGER	180,666.66	31,969.99 23.043.31	8,960.70	991.77	18,382.21	
		GENERATION SUPERVISOR ELEC TRANSMISSION & DISTRIBUTION ATS ENGINEER SR/EXP/PRIN	152,180.80	19,998.60	-	16,340.24	10,177.00	
		GAS ENGR, CONSTR & OPS BUSINESS PROCESS ANALYST, PRINCIPAL	138,964.34	28,299.71	1,450.75	250.00	757.94	
		ELEC TRANSMISSION & DISTRIBUTION SUPERVISOR GENERATION PLANNER - ESC	130,235.70 127,926.92	18,456.90	= =	27,714.21 54,441.51	980.61	
		INFORMATION TECHNOLOGY PROJECT MANAGER, EXPERT	116,352.16	13,048.75	÷	50.00	=	
		SAFETY AND SHARED SERVICES SAFETY SPECIALIST, EXPERT GAS ENGR, CONSTR & OPS SUPERVISOR	131,727.35 141,383.04	15,501.26 21,861.08	-	3,740.01 10,691.32	1,361.43 531.80	
		FINANCE AND RISK MANAGER	53,804.35	-	÷	200.00	802.51	
		GENERATION SUPERVISOR SAFETY AND SHARED SERVICES LAND CONSULTANT-EP&P, PRINCIPAL	168,282.20 161,648.84	23,860.16 32,513.58	2,920.54	85,084.35 7,182.82	4.159.25	
		ELEC TRANSMISSION & DISTRIBUTION SUPERVISOR	159,682.84	24,713.91	2,920.34	2,274.29	524.08	
		INFORMATION TECHNOLOGY BUSINESS ARCHITECT, EXPERT SAFETY AND SHARED SERVICES TERRESTRIAL BIOLOGIST. SENIOR - ESC	111,003.36 126.360.00	20,513.91 8,360.62	-	15,640.89 865.70	103.79	
		CUSTOMER CARE ANALYST, JRNY/SR/EX/PRIN	130,601.92	16,662.80	- -	150.00	259.28	
		INFORMATION TECHNOLOGY BUSINESS ARCHITECT, EXPERT	132,432.00	17,191.13	-		774.25	
		GAS ENGR, CONSTR & OPS PROJECT MANAGER BSENGR-ESC FLFC STRATEGY & ASSET MANAGEMENT MGR/PRIN	134,584.00 37,800.00	14,196.99 12,508.82	- -	11,767.48 777.79	4,474.72	
		GAS ENGR, CONSTR & OPS WORKSTREAM PROGRAM SPECIALIST, EXPERT	149,833.51	20,358.67	=	-	2,719.09	
		GENERAL COUNSEL ATTORNEY ELEC TRANSMISSION & DISTRIBUTION INDUSTRIAL POWER ENGINEER	198,092.96 133.330.61	76,225.77	90,863.64	2,000.00 58,233.06	11,160.92	
		GAS ENGR, CONSTR & OPS GAS SYSTEM PLANNING ENGINEER, EXP/PRIN	154,038.36	17,019.13	-	500.00	-	
		INFORMATION TECHNOLOGY SENIOR MANAGER CUSTOMER CARE ELECTRIC METERING ENGINEER, SENIOR-ESC	188,475.70 137,380.00	30,162.65 15,334.42	21,454.44	11,130.64 599.65	1,333.64	
		ELEC TRANSMISSION & DISTRIBUTION ELECTRIC DISTRIBUTION ENGINEER	136,668.00	17,923.88	- -	399.03	-	
		ENERGY POLICY & PROCUREMENT DIRECTOR/CHIEF ENERGY POLICY & PROCUREMENT DAY AHEAD ANALYST, SR/EXPERT	207,717.70 135,868.69	48,848.80 15,516.75	128,948.82	- 812.00	1,938.17 601.04	
		INFORMATION TECHNOLOGY CHANGE MANAGEMENT CONSULTANT, PRINCIPAL	128,695.07	6,518.97	= =	7,239.41	1,927.09	
		ENERGY POLICY & PROCUREMENT/PORTFOLIO MANAGEMENT	166,110.30	32,174.32	26,868.10		1,335.58	
		REGULATORY AFFAIRS DIRECTOR/CHIEF ELEC TRANSMISSION & DISTRIBUTION TRANSMISSION PLANNING ENGR, JRNY/SR-ESC	205,102.50 166.320.00	47,911.48 19,258.12	104,367.13	2,214.34 20,637.18	28,647.12 2.093.72	
		GAS ENGR, CONSTR & OPS SUPERVISOR	52,487.17	17,097.93	=	13,683.42	225.19	
		GAS ENGR, CONSTR & OPS DIRECTOR/CHIEF GENERAL COUNSEL MANAGING COUNSEL	41,086.96 230.511.50	62,154.62 75,906.59	129,731.28 179,797.92	6,342.28 1,800.00	8,468.51 786.26	
		CORP SVCS/STRATEGY PRINCIPAL	128,100.00	17,004.53	6,583.00	6,807.60	2,628.49	(6)
		GAS ENGR, CONSTR & OPS PROJECT MANAGER ESC ELEC TRANSMISSION & DISTRIBUTION SENIOR DIRECTOR	126,060.00 237,623,16	17,589.83 80 157 02	170,887.65	1,696.53	2,714.73 8 300 01	
		SAFETY AND SHARED SERVICES SUPERVISOR	129,237.00	19,970.80	170,007.03	3,877.11	614.90	
		GAS ENGR, CONSTR & OPS SUPERVISOR	131,547.34	18,282.96	-	15,788.00	1,871.87	
		INFORMATION TECHNOLOGY SCADA SPECIALIST, EXPERT ELEC TRANSMISSION & DISTRIBUTION MANAGER	129,239.84 176,894.86	15,305.06 39,920.41	2,901.50	5,506.63 20,851.03	16,209.44 6,191.43	
		ENTERPRISE PROGRAMS CHANGE MANAGEMENT CONSULTANT	126,000.01	12,612.54		255.76	4,876.27	
		INFORMATION TECHNOLOGY PROJECT MANAGER, SENIOR CUSTOMER CARE MANAGER	96,780.34 142.042.14	24,269.46	- -	8,701.22 1.604.28	1,103.25 3,491.63	
		INFORMATION TECHNOLOGY SUPERVISOR	117,864.64	21,018.20	-	7,738.86	430.19	
		ELEC TRANSMISSION & DISTRIBUTION BUSINESS ANALYST, PRINCIPAL HUMAN RESOURCES BUSINESS ANALYST, PRINCIPAL	104,560.71 68,722.06	25,522.32 27.625.60	4,352.25 4,352.25	3,140.49	2,444.46	
		SAFETY AND SHARED SERVICES CONSULTING SCIENTIST-ESC, SR	145,176.00	19,040.78	*,332.23 -	5,391.77	3,627.19	
		INFORMATION TECHNOLOGY TECHNOLOGY ARCHITECT GAS ENGR. CONSTR & OPS DIRECTOR/CHIEF	110,210.37 208 404 46	33,755.16 55,379.85	116 116 06	10,810.17	2,598.35 39,689.06	
		INFORMATION TECHNOLOGY PROGRAMMER ANALYST, SENIOR	132,800.04	17,778.53	115,116.96	-	-	
		ELEC TRANSMISSION & DISTRIBUTION BUSINESS PROCESS ANALYST, EXP/PRIN GENERATION SUPERVISOR	149,695.34 13,650.25	25,216.31 26,065.47	-	700.00 19.110.65	7,167.34	
		GENERATION SUPERVISOR	13,050.25	26,065.47	-	19,110.65	-	

LAST NAME	INITIALS	OCCUPATION	BASE COMPENSATION PAYMENTS (1)	INCENTIVE PAYMENTS (2)	LONG TERM INCENTIVE PROGRAM PAYMENTS (3)	OTHER PAYMENTS (4)		OTES
		GAS ENGR, CONSTR & OPS BUSINESS PROCESS ANALYST, PRINCIPAL ELEC TRANSMISSION & DISTRIBUTION PROJECT MANAGER BSENGR-ESC, SR	131,181.50 160,608.00	17,185.35 18,596.91	-	2,233.37 18,298.77	3,161.59 3,983.42	
		INFORMATION TECHNOLOGY BUSINESS SPECIALIST, PRIN	142.263.72	13,520.51	-	18,298.77	3,983.42 1,545.71	
		INFORMATION TECHNOLOGY DATABASE ANALYST	134,496.64	14,244.45	-	9,134.48	46.51	
		INFORMATION TECHNOLOGY PROGRAMMER ANALYST, SENIOR INFORMATION TECHNOLOGY SUPERVISOR	135,188.04 137,084.04	16,945.96 14,878.62	- -	4,055.64 1,000.00	124.02 244.97	
		CUSTOMER CARE CUSTOMER RELATIONSHIP MANAGER, EXP/PRIN	122,515.40	16,105.91	Ţ.,	266.80	14,842.70	
		INFORMATION TECHNOLOGY BUSINESS ANALYST, PRINCIPAL GENERATION (NUC) PROJECT MANAGER - ESC	153,766.00 124.928.00	27,297.13 14.080.75	3,411.45	3,694.60 20,491.52	551.85 18.053.43	
		ELEC TRANSMISSION & DISTRIBUTION SUPERVISOR	138,284.80	19,617.87		56,125.92	25,364.63	
		ELEC TRANSMISSION & DISTRIBUTION SUPERVISOR	145,293.00	20,888.02	-	5,085.26	11,505.36	
		INFORMATION TECHNOLOGY TECHNOLOGY ARCHITECT, PRINCIPAL GENERATION SUPERVISOR	168,437.50 143,483,16	25,767.94 20,376.44	-	19,860.18	8,888.69	
		CUSTOMER CARE SENIOR MANAGER	179,576.04	36,147.71	2,920.54	5,488.32	10,358.04	
		GAS ENGR, CONSTR & OPS MANAGER	157,796.70	31,597.78	-	4,000.00	16,601.57	
		GAS ENGR, CONSTR & OPS SUPERVISOR INFORMATION TECHNOLOGY PROJECT MANAGER, SENIOR	129,019.14 124.699.20	21,246.25 7.439.17	-	68,593.75	11,951.15 5.028.05	
		SAFETY AND SHARED SERVICES MANAGER	154,328.30	32,148.66	15,287.44	-	7,393.27	
		INFORMATION TECHNOLOGY DATA ARCHITECTURE ENGINEER INFORMATION TECHNOLOGY SUPERVISOR	142,451.52 147,059,54	18,187.22 22,850.54	=	50.00 1.500.00	540.00 69.56	
		INFORMATION TECHNOLOGY PROGRAMMER ANALYST, SENIOR	136,101.00	14,561.74	-	1,784.21	450.00	
		GENERATION BUSINESS ANALYST, EXPERT/PLANNER	132,829.04	16,115.79	-	3,842.84	540.00	
		CUSTOMER CARE PROGRAM ENGINEER, SR/EXP INFORMATION TECHNOLOGY SYSTEMS ADMINISTRATOR, SR/EXP	129,946.34 131,299.04	15,384.89 15,060.00	-	1,214.00 634.20	244.62	
		GAS ENGR, CONSTR & OPS GAS IM ENGINEER, SENIOR	135,984.24	14,766.12	-	-	4,673.26	
		GENERATION SUPERVISOR INFORMATION TECHNOLOGY DIRECTOR/CHIEF	146,347.14 204.986.28	20,851.30 43.158.02	-	4,135.96 13.008.68	4,365.89 527.27	
		GAS ENGR, CONSTR & OPS SUPERVISOR	90,336.22	11,948.73	9,657.06	2.543.52	434.62	
		FINANCE AND RISK MANAGER	131,712.46	23,084.97	-	1,879.28	3,969.59	
		SAFETY AND SHARED SERVICES BUSINESS PROJECT MANAGER, EXP/PRIN ELEC TRANSMISSION & DISTRIBUTION MANAGER	130,512.85 174.118.84	15,464.34 29,739.30	=	400.00 9,235.13	3,833.76 2,992.69	
		GENERAL COUNSEL ATTORNEY	162,340.02	45,654.08	79,296.21	94.48	3,367.65	
		GENERATION INSTRUCTOR	127,007.46	14,093.42	· -	20,418.49	· -	
		INFORMATION TECHNOLOGY ERP FUNCTIONAL ANALYST, SENIOR ELEC TRANSMISSION & DISTRIBUTION WORK METHODS & PROCED SPCLIST/SR/EXP	107,142.89 128.990.04	15,248.63	-	40,698.43 1,015.00		
		INFORMATION TECHNOLOGY MANAGER	156,983.64	30,133.02	-	1,518.71	16,607.15	
		GENERATION MANAGER GAS ENGR. CONSTR & OPS GAS DISTRIBUTION ENGINEER. SR/EXP	182,294.20 127.401.40	35,196.10 12,255.18	-	200,068.26	996.79 1.791.90	
		ELEC TRANSMISSION & DISTRIBUTION ENGR-PRJ ENGG, SR CNSLTNG	170,208.00	22,323,40		2,793.94 9.415.25	6,111.13	
		ELEC TRANSMISSION & DISTRIBUTION PROJECT MANAGER ESC	135,742.00	15,061.63	-	6,621.57	404.26	
		FINANCE AND RISK MANAGER CUSTOMER CARE BUSINESS ANALYST, EXP/PRIN	151,216.30 130,733.50	24,110.95 16,854.48	10,690.96	1.775.00	2,842.08 1,099.43	
		SAFETY AND SHARED SERVICES BUSINESS ANALYST, PRINCIPAL	132,521.10	21,932.62	-	10,989.76	190.36	
		CUSTOMER CARE BUSINESS ANALYST, EXP/PRIN	127,537.30 178.728.00	15,105.69 23,440.29	-	7,225.86 35,090.86	3 016 60	
		ELEC TRANSMISSION & DISTRIBUTION PROTECTION ENGR, SR CNSLTNG GAS ENGR, CONSTR & OPS SUPERVISOR	178,728.00	23,440.29 21,698.71	-	35,090.80	4,697.75	
		HUMAN RESOURCES PRINCIPAL	92,044.00	22,881.78	10,175.55	3,586.23	1,431.07	
		ENTERPRISE PROGRAMS BUSINESS ANALYST, EXP/PRIN INFORMATION TECHNOLOGY PROGRAMMER ANALYST, SENIOR	146,525.04 133,541.51	20,435.01 14.156.76	-	817.24 1,422.98	9,583.32 393.11	
		GENERATION SPECIALIST, SENIOR	129,750.96	15,153.68		7,584.28	393.11	
		ENTERPRISE PROGRAMS MANAGER	142,260.16	27,467.79	1,450.75	3,158.56	6,733.30	
		ELEC TRANSMISSION & DISTRIBUTION SUPERVISOR INFORMATION TECHNOLOGY ENGAGEMENT MANAGER, SR/EXP/PRIN	131,355.42 124,641.80	9,630.52 16,039.06	-	47,429.43 50.00	12.112.33	
		INFORMATION TECHNOLOGY PROJECT MANAGER, EXPERT	138,129.66	15,335.76	-	1,225.00	9,282.29	
		GENERATION SUPERVISOR GENERATION (NUC) ENGINEER - ESC	158,923.39 127.213.70	17,647.90	-	83,475.54 19.875.39	4 176 68	
		GENERATION SUPERVISOR	146,092.00	18,497.68	-	12,602.95	9,130.10	
		GAS ENGR, CONSTR & OPS GAS METHODS & PROCEDURES SPECIALIST, SR/EXP	137,000.04	15,783.90	-	2,026.88	607.39	
		GENERATION PLANNER - ESC ENERGY POLICY & PROCUREMENT ENERGY POLICY, PLANNING, MKT DES ANALYST, PRN	124,961.53 151.832.70	26,135.08	14,489.02	56,889.25 765.00	2,186.58	
		GAS ENGR, CONSTR & OPS SPECIALIST	136,123.68	17,760.46	- 19 - 10 - 10	2,500.00	29,652.26	
		GENERATION AUDITOR/COMPLIANCE SR/EXP ELEC TRANSMISSION & DISTRIBUTION PROTECTION ENGR, SR CNSLTNG	136,431.66 178,728.00	14,537.64 20,695.03	=	8.291.28	19,040.98 5 378 76	
		GENERATION (NUC) PROJECT MANAGER, SR ADVISING-ESC	146,271.10	9,578.22		23,569.44	2,702.24	
		ELEC TRANSMISSION & DISTRIBUTION SUPERVISOR	130,242.30	18,541.92	-	18,671.81	5,086.07	
		GAS ENGR, CONSTR & OPS SUPERVISOR INFORMATION TECHNOLOGY SUPERVISOR	46,467.39 143,435.64	23,145.12	-	100.00 7,327.06	412.63	
		CUSTOMER CARE SUPERVISOR	131,613.80	16,828.97	Ţ.,	1,500.00	920.57	
		GAS ENGR, CONSTR & OPS SUPERVISOR ELEC TRANSMISSION & DISTRIBUTION DIRECTOR/CHIEF	74.666.67	21,027.86 44.116.73	38,700.83	41,587.33	204.28	
		HUMAN RESOURCES MANAGER	135,111.70	17,221.82	36,700.63	12,837.99	1,847.34	
		INFORMATION TECHNOLOGY SYSTEMS ENGINEER/SR	132,140.04	14,762.76	-	11,130.42	1,232.46	
		GENERATION INSTRUCTOR GAS ENGR, CONSTR & OPS GAS METHODS & PROCEDURES SPECIALIST, SR/EXP	138,021.70 135,300.00	15,303.14 10.602.50	-	17,839.58 566.00	4,397.53 14,873.21	
		GENERATION (NUC) PROCEDURE WRITER- ESC/SR	124,810.00	13,808.38	Ţ.,	5,488.56	-	
		SAFETY AND SHARED SERVICES FLEET ENGINEERING SPECIALIST, EXPERT	132,699.76	15,889.75	-	750.00	1,489.92	
		FINANCE AND RISK INFORMATION SYSTEMS ANALYST, SR/EXP/PRIN INFORMATION TECHNOLOGY ENTERPRISE CHANGE ADVISOR, EXP/PRIN/CHIEF	124,459.84 159,027.36	14,404.66 28,184.95	3,411.45	3,600.00	229.41 193.47	
		ELEC TRANSMISSION & DISTRIBUTION TRANSMISSION PLANNING ENGR, JRNY/SR-ESC	154,524.00	17,006.51	-	8,231.34	1,573.85	
		ENERGY POLICY & PROCUREMENT DAY AHEAD ANALYST, SR/EXPERT REGULATORY AFFAIRS RATE DATA ANALYST, EXPERT	142,872.86 133,416,78	16,915.56 18 932.03	=	75.00 4.769.24	403.00	
		CUSTOMER CARE STRATEGIC ANALYST, EXP/PRIN	133,416.78 129,015.64	18,932.03 15,274.77	= = = = = = = = = = = = = = = = = = =	4,769.24 25.00	13.42	
		ELEC TRANSMISSION & DISTRIBUTION CIVIL ENGINEER PRIN & PRJ ENGG, SR	152,970.00	10,481.17	-	3,619.49	5,371.99	
		INFORMATION TECHNOLOGY BUSINESS ANALYST, EXPERT HUMAN RESOURCES LEARNING STRATEGIST	145,046.36 134.968.66	19,881.25 23,457.38	-	7,146.20	2 152 25	
		ELEC TRANSMISSION & DISTRIBUTION ELECTRIC DISTRIBUTION ENGINEER	136,668.00	17,946.35	Ţ.,	3,539.95	389.10	
		ELEC TRANSMISSION & DISTRIBUTION SUPERVISOR INFORMATION TECHNOLOGY APPLICATION SUPPORT ANALYST	136,812.48 126,609.36	22,590.43 13.963.78	-	101,087.15 6,685.07	7,690.32	
		GAS ENGR, CONSTR & OPS MANAGER	126,609.36 157,748.66	13,963.78 31,192.58		16,827.60	4,536.94	
		CUSTOMER CARE CUSTOMER MANAGER, SR/EXP/PRIN	133,085.16	15,756.60	=	6,106.96	5,041.27	
		ELEC TRANSMISSION & DISTRIBUTION ELECTRIC DISTRIBUTION ENGINEER	136,668.00	14,309.02	-	4,352.63	131.22	

LAST NAME	INITIALS	OCCUPATION	BASE COMPENSATION PAYMENTS (1)	INCENTIVE PAYMENTS (2)	LONG TERM INCENTIVE PROGRAM PAYMENTS (3)	OTHER PAYMENTS (4)	EXPENSE REIMBURSEMENTS (5) NOTES
		ENERGY POLICY & PROCUREMENT DIRECTOR/CHIEF	209,557.46 186,495,64	53,378.47 38,324.41	90,076.19	2,090.10 9,648.92	9,754.41 37,079.30
		ELEC TRANSMISSION & DISTRIBUTION DIRECTOR/CHIEF INFORMATION TECHNOLOGY BUSINESS ANALYST, EXPERT	180,493.04 144,285.54	18,654.01	6,626.55	9,571.20	2,596.25
		INFORMATION TECHNOLOGY PRINCIPAL	177,716.34	34,229.53	10,356.08	50.00	1,614.23
		HUMAN RESOURCES DIRECTOR/CHIEF	187,425.00	44,542.20	70,891.10	8,248.20	6,715.78
		INFORMATION TECHNOLOGY DATABASE ANALYST REGULATORY AFFAIRS SENIOR MANAGER	150,508.30 150,643.14	16,936.13 26,411.20	13,077.05	6,908.16	920.51
		ELEC TRANSMISSION & DISTRIBUTION SUPERVISOR	130,202.04	20,208.86	-	12,389.58	1,510.70
		GENERATION PROJECT MANAGER-ESC	127,706.00	14,019.65	-	1,629.70	1,179.24
		GENERATION SUPERVISOR ELEC TRANSMISSION & DISTRIBUTION PROTECTION ENGINEER, SR	126,056.71 159,402.00	9,759.12 19,955.86	-	26,985.06 25,175.17	3.959.99
		ELEC TRANSMISSION & DISTRIBUTION ENGINEER, PRINCIPAL	141.220.00	17.815.24	- -	5,459,50	6,303.16
		INFORMATION TECHNOLOGY SUPERVISOR	144,189.76	22,968.55	-	300.00	28.98
		SAFETY AND SHARED SERVICES MANAGER ELEC TRANSMISSION & DISTRIBUTION ELECTRIC STDS ENGINEER, JRNY/SR	160,304.86 136,684.00	31,000.46 15.482.28	17,554.67	543.30	15,717.96 8,721.93
		CUSTOMER CARE BUSINESS ANALYST, EXP/PRIN	127,499.96	22,597.16	1,450.75	343.30	5,114.85
		GENERATION SUPERVISOR	134,482.16	22,579.82	· =	11,497.96	5,601.41
		GAS ENGR, CONSTR & OPS GAS ENGINEER, EXP/PRN GENERATION (NUC) CONSULTING ENGINEER. SENIOR - ESC	96,641.40 156.130.00	28,903.89 13,908.24	-	46,344.24 28.234.75	256.36 217.00
		GENERATION (NOC) CONSULTING ENGINEER, SENIOR - ESC GENERATION SUPERVISOR	174,607.50	27,540.12	= =	28,234.75 36,333.70	159.00
		REGULATORY AFFAIRS ISO/FERC REGULATORY ANALYST, PRINCIPAL	158,000.04	-	=	1,579.28	5,265.56
		HUMAN RESOURCES MANAGER GAS ENGR, CONSTR & OPS MANAGER	165,296.16 176,017.34	31,812.32 30,424.47	11,235.00 18,008.41	6,956.82	7,527.34 11,898.47
		GAS ENGR, CONSTR & OPS MANAGER GAS ENGR, CONSTR & OPS RESERVOIR ENGINEER, SR/PRINCIPAL	128,677.10	5.419.46	18,008.41	15,706,30	9.249.30
		ENERGY POLICY & PROCUREMENT RENEWABLE ENERGY ANALYST, PRINCIPAL	127,219.90	14,654.20	=	1,500.00	2,662.78
		CUSTOMER CARE STRATEGIC ANALYST, EXP/PRIN	119,190.16	16,629.16	-	25.00	1,727.72
		INFORMATION TECHNOLOGY PROJECT MANAGER, SENIOR INFORMATION TECHNOLOGY PROJECT MANAGER, SENIOR	137,677.86 97,978.09	15,286.44 11,111,21	-	10,511.89	960.23
		FINANCE AND RISK PRINCIPAL	133,093.36	26,941.33	2,901.50	=	5,969.21
		ELEC TRANSMISSION & DISTRIBUTION RAP ENGINEER, EXPERT	164,463.00	23,193.70	-	4,522.73	6,933.51
		HUMAN RESOURCES TECHNICAL TRAINING INSTRUCTOR ELEC TRANSMISSION & DISTRIBUTION SUPERVISOR	139,623.36 154 427 04	21,153.00 26,791.27	-	8,233.48 35,737.19	9,052.88 1,028.40
		FINANCE AND RISK BUSINESS FINANCE ANALYST, PRINCIPAL	125,670.46	17,436.59	-	1,300.00	1,120.66
		GENERAL COUNSEL ATTORNEY	203,137.84	58,319.49	84,598.05	-	=
		GENERATION SUPERVISOR EXTERNAL AFFAIRS & PUBLIC POLICY MANAGER	171,533.36 138,937.50	25,282.62 12,508.82	=	65,552.74 7.896.40	13,491.17 207.76
		GAS ENGR, CONSTR & OPS GAS SYSTEM PLANNING ENGINEER, EXP/PRIN	144.942.38	18,976.65		7,389.67	1.972.62
		ELEC TRANSMISSION & DISTRIBUTION SPECIALIST JRNY/SR/EXP	127,573.96	14,331.56	-	13,153.23	1,241.02
		INFORMATION TECHNOLOGY BUSINESS ARCHITECT, EXPERT	128,546.70 123,926.28	17,202.80 15.538.49	=	75.00 1.971.55	336.60 888.67
		INFORMATION TECHNOLOGY PROJECT MANAGER, SENIOR ELEC TRANSMISSION & DISTRIBUTION MANAGER	123,926.28	23,402.82	= =	7,114.90	7,948.34
		ELEC TRANSMISSION & DISTRIBUTION SUPERVISOR	126,437.14	18,191.97	=	41,681.58	195.29
		GENERAL COUNSEL ATTORNEY SAFETY AND SHARED SERVICES CATEGORY LEADER, SR/PRINCIPAL	174,020.86 33,875.00	60,550.92 6,667.04	73,946.51	11,168.81 4.482.13	3,980.13
		GAS ENGR, CONSTR & OPS GAS SYSTEM PLANNING ENGINEER, EXP/PRIN	160.070.80	28 251 71	1.450.75	4,482.13 3,000.00	706.47
		HUMAN RESOURCES GENERALIST, PRINCIPAL	150,756.66	25,610.24	21,410.55	1,425.00	1,366.34
		ELEC TRANSMISSION & DISTRIBUTION ELECTRIC DISTRIBUTION ENGINEER ELEC TRANSMISSION & DISTRIBUTION SPECIALIST, EXPERT	133,058.00 95,697.36	14,695.18 17,237.64		257.92 9,635.28	176.96
		ELEC TRANSMISSION & DISTRIBUTION MANAGER	153.592.54	26.047.70	6,626.55	10.360.82	1.141.42
		GAS ENGR, CONSTR & OPS MANAGER	171,697.99	21,098.10	-	2,198.38	4,557.13
		GAS ENGR, CONSTR & OPS GAS SYSTEM PLANNING ENGINEER, EXP/PRIN INFORMATION TECHNOLOGY APPLICATIONS OPS ANALYST, EXPERT-ESC	154,868.28 141,657.96	19,667.96 18 500 33	-	31,521.00	3,485.97 1,794.70
		GENERAL COUNSEL ASSISTANT CORPORATE SECRETARY, PRINCIPAL	172.184.00	33,406.12	15,328.32	3,115.56	7.55
		GENERATION HH (NUC) ENGINEER, SR/PRINCIPAL - ESC	21,544.17	5,981.80	-	21,742.22	=
		ELEC TRANSMISSION & DISTRIBUTION FIELD TRAINING COORDINATOR, SR/EXP	107,358.08 136.522.86	15,021.76 21,085.16	-	7,283.20 3.442.60	2,363.30 3,546.48
		GAS ENGR, CONSTR & OPS SUPERVISOR GAS ENGR, CONSTR & OPS SUPERVISOR	130,322.80	14,659.98		5,442.60 6.560.81	5,340.48 6,430.48
		CUSTOMER CARE MANAGER	167,992.16	29,073.30	14,205.66	2,369.00	1,767.51
		SAFETY AND SHARED SERVICES SAFETY LEADERSHIP COACH, PRINCIPAL	151,699.96	27,311.06	-	3,628.06	12,514.87 3,707.32
		GAS ENGR, CONSTR & OPS SUPERVISOR INFORMATION TECHNOLOGY DIRECTOR/CHIEF	161,463.34 217,770.00	22,296.26 64,440.44	141,700.93	67,473.00	3,707.32 27,843.38
		INFORMATION TECHNOLOGY BUSINESS ARCHITECT, SR/PRINCIPAL	163,174.04	28,897.09	,	2,000.00	3,270.51
		ENTERPRISE PROGRAMS MANAGER	151,859.20	21,393.25	-	9,032.36	4,061.56
		GAS ENGR, CONSTR & OPS GAS IM ENGINEER, EXPERT ELEC TRANSMISSION & DISTRIBUTION SUPERVISOR	137,889.86 130,913.36	15,353.14 18,561.68	- -	29.245.13	1,338.66 549.91
		FINANCE AND RISK MANAGER	139,416.86	24,589.93	-	5,100.00	3,054.61
		INFORMATION TECHNOLOGY PROGRAMMER ANALYST, EXP/PRN	135,771.16	17,253.58	-	2,856.72	327.00
		SAFETY AND SHARED SERVICES MANAGER GENERATION SUPERVISOR	161,789.64 140,378.16	28,620.77 19.911.55	-	400.00 27.337.78	16,376.01 1.263.36
		GENERATION HBPP DAILY WORK MGMT SPECIALIST, EXPERT	132,138.34	14,279.47		3,710.18	4,221.69
		ELEC TRANSMISSION & DISTRIBUTION SUPERVISOR	136,625.80	18,382.48	-	26,738.61	5,418.39
		GENERATION PRJ ENGINEER-ESC, SR INFORMATION TECHNOLOGY PROJECT MANAGER, SENIOR	143,904.00 146,882.98	15,869.53 18,761.66	-	1,527.62 75.00	9,662.56 300.00
		GENERATION (NUC) ADVISING ENGINEER, SENIOR - ESC	156,130.00	17,354.63	-	15,641.76	3,461.52
		GENERATION SPECIALIST, SENIOR	68,451.34	15,286.99	-	21,549.91	=
		GENERAL COUNSEL MANAGER ELEC TRANSMISSION & DISTRIBUTION CIVIL ENGINEER PRIN & PRJ ENGG, SR	132,475.44 151,848.00	21,245.58 16,795.28	-	6,344.20 14,906.74	1,955.38 712.02
		SAFETY AND SHARED SERVICES MANAGER	134,208.16	24,905.13	2,901.50	6,980.00	3,925.65
		INFORMATION TECHNOLOGY DATABASE ANALYST	143,364.96	18,502.28	=	832.32	495.00
		ELEC TRANSMISSION & DISTRIBUTION DIRECTOR/CHIEF GENERAL COUNSEL ATTORNEY	140,415.34 165,155.85	48,686.09 35,134.78	48,828.15 73,417.89	25.00	2,586.65 6,383.13
		GAS ENGR, CONSTR & OPS DIRECTOR/CHIEF	196,339.20	43,166.00	73,417.89	6,491.80	37,664.29
		FINANCE AND RISK MANAGER	132,762.50	24,414.02	-	100.00	4,424.47
		HUMAN RESOURCES SENIOR MANAGER ELEC TRANSMISSION & DISTRIBUTION SENIOR DESIGN ENGINEER	167,136.72	30,931.63	5,803.00	27,000.00 3.544.80	12,348.89
		ELEC TRANSMISSION & DISTRIBUTION SENIOR DESIGN ENGINEER INFORMATION TECHNOLOGY PROGRAMMER ANALYST, SENIOR	126,116.16 129,229,36	14.642.04	-	3,544.80 12,119.24	- -
		FINANCE AND RISK INTERNAL AUDITOR, EXPERT/PRN	128,655.30	15,201.26	-	,,	4,218.48
		INFORMATION TECHNOLOGY ADMIN/ANAYST, SR/EXP	=	15,674.38	-	-	=
		ELEC TRANSMISSION & DISTRIBUTION RAP ENGINEER, EXPERT GAS ENGR, CONSTR & OPS GAS DISTRIBUTION ENGINEER	150,423.86 136,668.00	16,133.54 15,838.57	- -	1.168.87	414.43 1.797.07
		ELEC TRANSMISSION & DISTRIBUTION PROJECT MANAGER ESC, SR	147,796.00	18,460.18	-	4,405.61	7,009.36

LAST NAME INITIALS	OCCUPATION	BASE COMPENSATION PAYMENTS (1)	INCENTIVE PAYMENTS (2)	LONG TERM INCENTIVE PROGRAM PAYMENTS (3)	OTHER PAYMENTS (4)	EXPENSE REIMBURSEMENTS (5)	NOTES
	INFORMATION TECHNOLOGY DIRECTOR/CHIEF GENERAL COLINSEL ATTORNEY	200,000.04 194,071.86	8,692.86 64.168.01	60,694.67 70,642.60	1,800.00 849.44	9,588.17 3,513.08	
	ELEC TRANSMISSION & DISTRIBUTION MANAGER	145,276.84	32,760.72	7,418.81	1,100.00	15,425.64	
	GAS ENGR, CONSTR & OPS DIRECTOR/CHIEF	242,859.50	65,288.12	165,697.84	9,572.22	17,829.54	
	INFORMATION TECHNOLOGY ENTERPRISE CHANGE ADVISOR, EXP/PRIN/CHIEF CUSTOMER CARE SENIOR MANAGER	185,250.00 169,519.72	17,143.82 33,402.10	14,596.96	8.270.64	9,098.24 15,492.39	
	ELEC TRANSMISSION & DISTRIBUTION SUPERVISOR	127,415.16	9,513.98	=	11,854.52	115.61	
	CUSTOMER CARE CUSTOMER RELATIONSHIP MANAGER, EXP/PRIN ELEC TRANSMISSION & DISTRIBUTION MANAGER	140,442.00 171.910.20	18,694.89 30,554.67	-	11,050.00 14,793.60	7,849.10 22,374.83	
	FINANCE AND RISK MANAGER	144,252.70	24,849.88	-	4,097.16	5,861.37	
	ELEC TRANSMISSION & DISTRIBUTION MANAGER	158,567.28	29,103.24	1,450.75	14,675.14	2,720.50	
	INFORMATION TECHNOLOGY PRODUCT SPECIALIST, SR/EXP CUSTOMER CARE MANAGER	136,821.54 143.364.14	15,370.01 21.084.53	- -	628.80 1.199.41	771.83 11.985.89	
	INFORMATION TECHNOLOGY PLANNING ANALYST, PRINCIPAL	154,376.04	28,318.87	€	1,000.00	470.00	
	ELEC TRANSMISSION & DISTRIBUTION MANAGER INFORMATION TECHNOLOGY SUPERVISOR	117,806.00 133,053.86	16,932.98 17,668.49	÷	1,500.00 2,419.56	6,021.30 270.00	
	INFORMATION TECHNOLOGY MANAGER	164,820.00	33,146.21	-	1,608.00	4,514.98	
	FINANCE AND RISK INTERNAL AUDITOR, EXPERT/PRN	127,083.34	8,585.85		2,403.73	6,218.49	
	GENERAL COUNSEL ATTORNEY SAFETY AND SHARED SERVICES LAND PLANNER. SENIOR	178,794.50 132,480.00	73,752.20 15,339.52	92,061.06	1,365.00 1,601.18	1,965.50 7,059.81	
	GAS ENGR, CONSTR & OPS SUPERVISOR	135,300.00	14,819.41	÷	34,560.18	3,589.25	
	FINANCE AND RISK SENIOR MANAGER ELEC BUSINESS AND PERFORMANCE MGMT CONSULTANT	158,333.34 110,442.62	30,431.78 21,274.90	6,626.55	6,350.00 5,221.12	3,091.81 1,154.27	
	ETHICS & COMPLIANCE, PRIN/MGR	31,428.57	-	-	· -	1,757.80	
	ELEC TRANSMISSION & DISTRIBUTION PROJECT MGR ESC, SR CNSLTNG	170,208.00	22,323.40 14.619.01	-	13,346.46	29,723.73	
	GAS ENGR, CONSTR & OPS QUALITY OPERATIONS SPECIALIST, SRÆXP GAS ENGR. CONSTR & OPS GAS DISTRIBUTION ENGINEER. SRÆXP	115,728.06 124.017.88	14,619.01	-	34.00	2,536.82 1,382.39	
	ENERGY POLICY & PROCUREMENT ENERGY COMPLIANCE & REPORTING ANALYST, P	140,123.00	25,299.75	÷	850.00	559.56	
	INFORMATION TECHNOLOGY PROGRAMMER ANALYST, SR/EXP ENERGY POLICY & PROCUREMENT MANAGER	19,709.11 140,077.64	14,702.76 20,876.28	÷	69,400.92 25.00	196.57	
	CUSTOMER CARE STRATEGIC ANALYST, EXP/PRIN	133,652.52	20,745.63	1,450.75	2,504.66	334.36	
	GAS ENGR, CONSTR & OPS SUPERVISOR	148,961.34	18,978.88	· -	12,271.09	514.65	
	GENERATION (NUC) ENGINEER, PRINCIPAL - ESC GAS ENGR, CONSTR & OPS GAS SYSTEM PLANNING ENGINEER, SENIOR	167,966.00 24.289.47	28,258.17	- -	9,099.52 12,000.00	15,613.16	
	ELEC TRANSMISSION & DISTRIBUTION CIVIL ENGINEER PRIN & PRJ ENGG, SR	132,406.00	14,601.50	-	9,852.61	4,243.34	
	ELEC TRANSMISSION & DISTRIBUTION TRANSM LINE ENGINEER-PRJ ENGG/SR GENERATION SPECIALIST JRNY/SR/EXP	130,449.82 132,160.04	8.726.34	÷	42,932.56 2,000.00	1,371.66 2,550.16	
	GAS ENGR, CONSTR & OPS ASSET MANAGEMENT SPECIALIST, PRINCIPAL	155,981.32	8,720.34 29,508.78	1.450.75	2,000.00	2,550.16 13.581.36	
	GAS ENGR, CONSTR & OPS GAS IM ENGINEER, EXPERT	141,700.80	18,016.05	· -	-	2,851.21	
	GAS ENGR, CONSTR & OPS SUPERVISOR GAS ENGR, CONSTR & OPS SUPERVISOR	109,557.92 124,709.34	15,857.16 15,960.66	-	2,513.67 5,000.00	10,313.30 1,054.44	
	GENERATION SUPERVISOR	140,375.16	24,720.40	-	3,959.78	1,944.20	
	GENERATION SUPERVISOR	138,033.80 197,155,34	20,080.10 46,535.25	-	18,967.71 3,997.56	1,596.85 2,381.56	
	ELEC TRANSMISSION & DISTRIBUTION DIRECTOR/CHIEF CUSTOMER CARE MANAGER	197,155.34 138.231.36	46,535.25 23.073.26	65,408.63	3,997.56	2,381.56 7.419.28	
	GAS ENGR, CONSTR & OPS MANAGER	149,569.93	19,233.58	€	9,500.00	11,093.94	
	GENERATION LEAD ELECTRIC AL TECHNICIAN ELEC TRANSMISSION & DISTRIBUTION SUPERVISOR	125,195.20 126,075.00	13,910.55	÷	74,563.46 67.418.28	14,283.97	
	INFORMATION TECHNOLOGY ENGAGEMENT MANAGER, SR/EXP/PRIN	139,733.98	21,358.34	-	3,582.45	5,274.83	
	GAS ENGR, CONSTR & OPS BUSINESS PROCESS ANALYST, PRINCIPAL	175,559.04	31,941.74	26,290.60	9,292.43	27,850.76	
	ELEC TRANSMISSION & DISTRIBUTION SUPERVISOR SAFETY AND SHARED SERVICES LAND SURVEYOR, PRINCIPAL	152,888.04 144.276.00	16.706.31	- -	41,406.63 10.895.80	13,925.29 22,049.06	
	GENERATION (NUC) QUALITY AUDITOR - ESC/SR	141,228.00	16,457.07	€	32,142.31	17,426.14	
	INFORMATION TECHNOLOGY TECHNOLOGY RISK ADVISOR, EXP/PRIN INFORMATION TECHNOLOGY SOLUTIONS ENGINEER, SR/EXP/PRIN	164,906.00 178,717.54	26,550.70 29,142.86	4,069.80 3.411.45	6,129.35	2,297.43 275.45	
	ELEC TRANSMISSION & DISTRIBUTION BUSINESS ANALYST, EXPERT	130,240.64	15,340.96	3,411.43	1,975.00	=	
	FINANCE AND RISK ANALYSIS & MODELING RISK ANALYST, SR/EXP/PRIN	186,186.00	40,511.04	17,461.29	1,525.00	425.00	
	CUSTOMER CARE SUPERVISOR GENERATION (NUC) PROJECT MANAGER, SR ADVISING-ESC	134,785.54 154,326.00	19,204.89 19,953.40	- -	2,135.63 29,340.66	5,163.37 1,279.98	
	GENERAL COUNSEL CHIEF COUNSEL	226,607.10	-	-	30,000.00	976.90	
	INFORMATION TECHNOLOGY MANAGER INFORMATION TECHNOLOGY SUPERVISOR	137,605.24 137,905.36	25,070.02 18,590.20	÷	75.00 11.015.28	12,235.58 5.102.30	
	ELEC TRANSMISSION & DISTRIBUTION TRANSMISSION OPS ENGINEER, SR CSLT - ESC	165,122.00	18,890.59	- -	11,958.89	3,633.13	
	INFORMATION TECHNOLOGY PROGRAMMER ANALYST, SENIOR	126,038.84	16,217.58	-	-	2,287.93	
	GENERATION DCPP (NUC) ENGINEER - ESC FINANCE AND RISK MANAGER	129,084.00 150,416.46	14,947.37 31.263.86	10,356.08	18,306.01 2,025.00	4,073.22 2,005.64	
	ELEC TRANSMISSION & DISTRIBUTION OPERATIONS SYSTEMS ENGINEER, EXP/PRIN	136,963.66	15,710.29	=	2,496.72	=	
	ELEC TRANSMISSION & DISTRIBUTION RELIABILITY SPECIALIST, EXPERT GENERATION (NUC) CONSULTING ENGINEER, SENIOR - ESC	138,080.46 156 576 00	18,121.57 19,921.01	-	2,514.23 49,605.28	202.83	
	GENERATION (NOC.) CONSULTING ENGINEER, SENIOR - ESC GENERATION MANAGER	162,049.50	28,131.84	10,432.17	6,137.42	18,986.07	
	SAFETY AND SHARED SERVICES MANAGER	138,342.05	20,247.83	-	870.00	1,662.40	
	ELEC TRANSMISSION & DISTRIBUTION SUPERVISOR ENERGY POLICY & PROCUREMENT SENIOR MANAGER	129,999.96 194,649.20	37,612.45	31,804.50	29,158.99 3,952.44	1,825.94 4,046.82	
	GAS ENGR, CONSTR & OPS GAS PROGRAM MANAGER, EXPERT	148,996.66	23,005.87	=	14,596.04	1,731.30	
	EXTERNAL AFFAIRS & PUBLIC POLICY COMMUNICATIONS REP, PRINCIPAL GAS ENGR, CONSTR & OPS GAS FIMP ENGINEER, SENIOR	36,560.60 132,294.92	14.920.42	=	2.403.72	69.46 75.36	
	INFORMATION TECHNOLOGY PROJECT MANAGER, SENIOR	144,256.24	17,297.79	<u>.</u>	2,403.72 4,284.84	8,554.62	
	GAS ENGR, CONSTR & OPS CONSTRUCTION MANAGER, EXPERT	143,702.10	18,276.26	-	25.00	8,212.86	
	INFORMATION TECHNOLOGY PROGRAMMER ANALYST, EXP/PRN EXT AFFAIRS AND PUBLIC POLICY REPR. EXP/PRIN/MGR	127,720.00 131.896.80	17,214.47 24.874.29	-	25.00 3.948.20	16,945.42 44.10	
	INFORMATION TECHNOLOGY ADMIN/ANAYST, SR/EXP	10,420.92	14,107.74	-	6,337.60	232.22	
	ELEC TRANSMISSION & DISTRIBUTION SUPERVISOR INFORMATION TECHNOLOGY MANAGER	134,874.95 173,912.86	24,480.42 30,876.20	9.395.89	66,532.86 631.74	11,057.17 3,293.64	
	SAFETY AND SHARED SERVICES SENIOR MANAGER	31,667.76	28,513.62	9,393.89 38,227.49	23,242.10	3,293.04 107.53	
	ELEC TRANSMISSION & DISTRIBUTION SUPERVISOR	150,000.00	24,337.57	-	24,751.53	1,551.62	
	ELECTRIC SUPERVISOR INFORMATION TECHNOLOGY MANAGER	49,769.28 170.416.70	29.646.55	2,274.30	2,400.00	238.46	
	CUSTOMER CARE CUSTOMER RELATIONSHIP MANAGER, EXP/PRIN	129,281.34	22,807.47	2,274.30	4,487.36	=	
	FINANCE AND RISK ACCOUNTING ANALYST, PRINCIPAL CUSTOMER CARE PROGRAM MANAGER, SR/EXP/PRIN	126,724.93 136,129,14	17,463.19 16.091.62	=	3,393.35	475.05 691.03	
	SAFETY AND SHARED SERVICES SUPERVISOR	134,533.64	21,699.25	- -	500.00	7,836.61	

LAST NAME INITIALS	OCCUPATION	BASE COMPENSATION PAYMENTS (1)	INCENTIVE PAYMENTS (2)	LONG TERM INCENTIVE PROGRAM PAYMENTS (3)	OTHER PAYMENTS (4)	EXPENSE REIMBURSEMENTS (5) NOTES	<u>s</u>
	ELEC TRANSMISSION & DISTRIBUTION ELECTRIC DISTRIBUTION ENGINEER ELEC TRANSMISSION & DISTRIBUTION SUPERVISOR	136,064.00 152,642.34	15,295.21 21,226.54	=	822.70 50.00	937.97 1.564.76	
	INFORMATION TECHNOLOGY BUSINESS ANALYST, EXPERT	138,917.61	19,588.69	-	217.36	530.05	
	ELEC TRANSMISSION & DISTRIBUTION MANAGER ENERGY POLICY & PROCUREMENT MANAGER	167,373.30 156.847.84	29,486.38 25,937.87	28,829.36	1,500.00 238.00	9,010.47 4,369.39	
	GENERATION SUPERVISOR	130,847.84	20,534.93	= =	31,129.26	6,571.46	
	ELEC TRANSMISSION & DISTRIBUTION MANAGER	150,385.34	23,325.17	-	2,500.00	12,197.60	
	ELEC TRANSMISSION & DISTRIBUTION CIVIL ENGINEER PRIN & PRJ ENGG, SR INFORMATION TECHNOLOGY BUSINESS SPECIALIST, EXPERT	139,591.64 136.682.64	17,782.55 17,466.37	-	7,593.38 100.00	3,801.26 3.392.87	
	SAFETY AND SHARED SERVICES CORPORATE SAFETY BUSINESS PARTNER, PRN	161,999.96	21,906.00	=	7,478.11	4,340.64	
	ENERGY POLICY & PROCUREMENT DAY AHEAD ANALYST, SR/EXPERT GENERATION MANAGER	142,235.64 154,333.35	16,840.12 23,835.62	÷	28,947.42	8,818.59	
	INFORMATION TECHNOLOGY PROGRAMMER ANALYST, SENIOR	135,945.36	23,835.02 14,578.38		28,947.42 8,697.80	2,400.00	
	ELEC TRANSMISSION & DISTRIBUTION OPERATIONS SYSTEMS ENGINEER, EXP/PRIN	136,041.00	15,282.71	-		7,697.63	
	GENERATION NUC TRAINING ACCREDITATION SPECLST, SR CUSTOMER CARE SERVICE SOLUTIONS SPECIALIST, EXP/PRIN	32,922.49 134.135.24	18,186.23 16,498.25		35,646.86 889.36	6.544.73	
	SAFETY AND SHARED SERVICES ENVIRONMENTAL POLICY SPECIALIST, PRN	147,830.84	26,296.77	-	11,413.24	6,917.29	
	REGULATORY AFFAIRS RATE ANALYST, EXPERT FINANCE AND RISK ANALYST. EXP/PRIN	119,059.46 130.415.00	13,094.27 10.597.28	=	4,769.16	379.40 803.21	
	ELEC TRANSMISSION & DISTRIBUTION SUPERVISOR	142,679.13	8,610.28	9,015.58	995.84 16,743.23	1,204.99	
	ELEC TRANSMISSION & DISTRIBUTION SUPERVISOR	127,287.56	5,927.71	· -	6,139.91	12,155.93	
	INFORMATION TECHNOLOGY TECHNOLOGY ARCHITECT, SR/EXP ENERGY POLICY & PROCUREMENT MANAGER	146,299.86 129,502.98	15,983.33 15,437.03		3,600.00 1,875.00	7,247.56 2,005.34	
	GENERAL COUNSEL CHIEF COUNSEL	185,911.76	65,610.01	138,300.44	2,527.36	430.00	
	GAS ENGR, CONSTR & OPS MANAGER FINANCE AND RISK MANAGER	147,190.88 152,977.80	23,086.00 27,091.49	=	7,874.32	6,720.91 3,212.22	
	GENERATION NUC OPERATIONS INSTRUCTOR - LCNSE	133,000,20	14.767.12		24,087.02	3,212.22	
	SAFETY AND SHARED SERVICES DIRECTOR/CHIEF	191,756.16	47,675.97	60,902.73	-	11,590.53	
	ELEC TRANSMISSION & DISTRIBUTION CIVIL ENGINEER PRIN & PRJ ENGG, SR INFORMATION TECHNOLOGY DIRECTOR/CHIEF	99,288.00 208,724.04	19,708.95 49,486.07	41,037.22	33,233.92	1,559.92 10,562.32	
	ELEC TRANSMISSION & DISTRIBUTION MANAGER	129,066.64	13,062.27	-	800.00	15,258.19	
	GENERAL COUNSEL DIRECTOR/CHIEF	203,333.34	44,985.90	31,817.61	15,407.04 27,112.29	5,369.88	
	ELEC TRANSMISSION & DISTRIBUTION SUPERVISOR GENERATION PLANNER - ESC	137,788.66	19,624.10	-	27,112.29 39,500.87	1,344.60	
	INFORMATION TECHNOLOGY PROGRAMMER ANALYST, SENIOR	133,308.84	17,496.08	=	3,933.69	=	
	GENERATION SPECIALIST JRNY/SR/EXP HUMAN RESOURCES SPECIALIST/ANALYST/PM. PRN	149,795.30 160.671.28	16,585.67 27,184.48	÷	13,985.56 814.64	6,581.75 3,001.76	
	GAS ENGR, CONSTR & OPS CONSTRUCTION MANAGER, SENIOR	134,582.54	15,474.25		40,542.92	9,022.95	
	INFORMATION TECHNOLOGY MANAGER	162,685.46	31,292.75	2,147.11	-	1,507.71	
	GAS ENGR, CONSTR & OPS SUPERVISOR FINANCE AND RISK BUSINESS FINANCE ANALYST, PRINCIPAL	130,520.14 148,692.54	20,167.82 32,414.50		26,399.83 10,113.96	298.41 1,581.20	
	ELEC TRANSMISSION & DISTRIBUTION ELECTRIC PROGRAM MANAGER, EXPERT	149,615.16	17,677.83	=	1,002.68	2,187.37	
	HUMAN RESOURCES SPECIALIST/ANALYST/PM, PRN GENERATION PRJ ENGINEER-ESC. SR	108,723.72 145,198.00	24,350.78 18 564 74	÷	2,532.05 3.285.05	764.84 6.394.26	
	GAS ENGR, CONSTR & OPS GAS ENGINEER, SENIOR	129,862.40	16,466.01		2,178.72	1,688.63	
	ELEC TRANSMISSION & DISTRIBUTION MANAGER	172,197.34	30,717.85	-	950.00	6,130.26	
	GENERATION PRJ ENGINEER-ESC, SR GAS ENGR, CONSTR & OPS MANAGER	130,524.00 165.845.70	18,261.38 27,960.89	-	29,859.87 3.044.64	6,928.20 324.92	
	GAS ENGR, CONSTR & OPS SUPERVISOR	159,632.50	21,547.75	=	6,380.39	10,498.29	
	GENERATION SUPERVISOR GAS ENGR, CONSTR & OPS SUPERVISOR	174,961.50 133.116.38	23,529.93	-	25,496.86 16,445.67	9,227.41 12,299.12	
	GAS ENGR, CONSTR & OPS MANAGER	138,150.96	23,818.13	9,015.58	-	9,547.79	
	INFORMATION TECHNOLOGY PROJECT MANAGER, EXPERT ELEC TRANSMISSION & DISTRIBUTION SUPERVISOR	129,440.64 145,624.50	14,667.76 20.689.63	=	584.40 10.523.88	463.69 19.765.57	
	GAS ENGR, CONSTR & OPS SUPERVISOR	58.252.49	20,303.24		9,487,36	3,775.03	
	FINANCE AND RISK MARKET & TRANSACTION RISK ANALYST	131,488.24	11,955.63	-	9,714.19		
	GAS ENGR, CONSTR & OPS SUPER VISOR ELEC TRANSMISSION & DISTRIBUTION PRINCIPAL	139,500.00 24,706.34	17,711.00 24,240.37	-	8,014.30 5,553.36	3,732.55	
	GAS ENGR, CONSTR & OPS DIRECTOR/CHIEF	192,280.84	36,315.02	10,388.44	8,457.76	38,058.44	
	GAS ENGR, CONSTR & OPS MANAGER EXTERNAL AFFAIRS & PUBLIC POLICY COMMUNICATIONS REP, PRINCIPAL	151,422.66 136,689.16	21,254.43 23,108.54	2,147.11	60.00	10,231.09 5.624.97	
	INFORMATION TECHNOLOGY BUSINESS SPECIALIST, PRIN	136,689.16 163,771.20	23,108.54 29,053.35	2,147.11	-	5,624.97 5,046.52	
	GAS ENGR, CONSTR & OPS SUPERVISOR	133,215.66	20,576.11		21,919.80		
	REGULATORY AFFAIRS PRINCIPAL GENERATION DIRECTOR/CHIEF	146,669.84 121,354.50	26,047.70 49,122.54	2,274.30 119,524.02	50.00 59,180.14	31.70 6,963.48	
	GAS ENGR, CONSTR & OPS BUSINESS PROCESS ANALYST, PRINCIPAL	144,533.14	16,534.81		5,788.44	55,527.17	
	GAS ENGR, CONSTR & OPS GAS PROGRAM MANAGER, PRINCIPAL CUSTOMER CARE STRATEGIC ANALYST. EXPIPRIN	152,936.24 60.952.40	26,871.06	=	1,895.14 35,330.36	792.35	
	ELEC TRANSMISSION & DISTRIBUTION COMPLIANCE SPECIALIST, EXP/PRIN	134,050.64	21,367.20	7,509.95	2,285.79	5,475.59	
	REGULATORY AFFAIRS ISO/FERC REGULATORY ANALYST, PRINCIPAL	145,721.00	24,520.16	5,175.80	1,589.28	5,579.12	
	GAS ENGR, CONSTR & OPS GAS PROGRAM MANAGER, PRINCIPAL ELEC TRANSMISSION & DISTRIBUTION SUPERVISOR	143,231.66 128,014.36	24,629.94 20,320.66	12,765.69	8,825.00 7,392.59	7,284.55 9,914.53	
	ELEC TRANSMISSION & DISTRIBUTION PROTECTION ENGINEER EXP/PRIN	180,303.21	24,081.54	=	14,191.79	23,977.31	
	INFORMATION TECHNOLOGY APPLICATION SUPPORT ANALYST INFORMATION TECHNOLOGY BUSINESS ARCHITECT, EXPERT	133,091.73 148,926.66	15,997.93 22,124.36	- -	9,118.55	90.00 1.335.78	
	ELEC TRANSMISSION & DISTRIBUTION FIELD TRAINING COORDINATOR, SR/EXP	112,201.20	19,551.56	- -	11,040.30	2,878.95	
	ELEC TRANSMISSION & DISTRIBUTION ELECTRIC DISTRIBUTION ENGINEER	136,668.00	15,824.69	-	=	8,573.51	
	ELEC TRANSMISSION & DISTRIBUTION ELECTRIC PROGRAM MANAGER, EXPERT INFORMATION TECHNOLOGY BUSINESS ANALYST, EXPERT	129,886.20 130,187.49	9,430.19 15,925.42	- -	1,515.63 3,828.72	5,979.61 2,006.22	
	GENERATION (NUC) ENGINEER - ESC	144,958.00	16,352.80	=	5,519.93	5,252.78	
	GENERATION DCPP GEOSCIENCES CONSULTANT, SENIOR GAS ENGR, CONSTR & OPS MANAGER	132,598.55 152.433.03	17,152.10 24.161.50	=	4,625.00 1.829.28	8,955.17 4,195.33	
	GAS ENGR, CONSTR & OPS GAS ENGINEER, SENIOR	152,453.03	13,381.55	- -	9,877.40	4,193.33 14,233.29	
	ELEC STRATEGY & ASSET MANAGEMENT SUPERVISOR	89,540.76	16,056.10		25,400.28	713.69	
	GENERATION DIRECTOR/CHIEF ELEC TRANSMISSION & DISTRIBUTION SUPERVISOR	208,397.96 156,946.36	47,827.51 22,430.48	122,571.54	1,800.00 4.440.00	14,729.28 1,133.63	
	CUSTOMER CARE PROGRAM MANAGER, SR/EXP/PRIN	126,815.04	18,627.54	-	17,050.21	1,229.97	
	EXTERNAL AFFAIRS & PUBLIC POLICY DIRECTOR/CHIEF ELEC TRANSMISSION & DISTRIBUTION MANAGER	201,666.63 49.909.41	-	÷ .	48,139.64 10,000.00	11,107.30	
	ELEC TRANSMISSION & DISTRIBUTION SUPERVISOR	135,249.50	21,864.92	- -	20,778.26	1,871.25	
	SAFETY AND SHARED SERVICES LAND PLANNER, SENIOR	131,854.00	14,787.55	-	2,636.16	8,945.69	

LAST NAME	INITIALS OCCUPATION	BASE COMPENSATION PAYMENTS (1)	INCENTIVE PAYMENTS (2)	LONG TERM INCENTIVE PROGRAM PAYMENTS (3)	OTHER PAYMENTS (4)	EXPENSE REIMBURSEMENTS (5)	NOTES
	GAS ENGR, CONSTR & OPS GAS SYSTEM PLANNING ENGINEER, EXP/PRIN INFORMATION TECHNOLOGY DATABASE ANALYST	170,622.48 144,676,46	28,397.68 10.378.61	1,450.75	1,249.00 34.360.84	6,637.54 516.06	
	HUMAN RESOURCES GENERALIST, PRINCIPAL	141.406.46	24,047,48	11,488.75	5,521.79	1,981.97	
	ELEC TRANSMISSION & DISTRIBUTION SUPERVISOR	148,487.14	21,053.98	-	=	981.24	
	ELEC TRANSMISSION & DISTRIBUTION SUPERVISOR INFORMATION TECHNOLOGY BUSINESS ANALYST, EXPERT	139,891.20 73,390.17	22,726.56	÷ .	58,438.61	4,380.16	
	INFORMATION TECHNOLOGY DIRECTOR/CHIEF	83,827.36	25,926.67	53,722.97	92,550.12	605.50	
	INFORMATION TECHNOLOGY ERP FUNCTIONAL ANALYST, EXPERT	129,226.70	14,516.91	-		3,833.65	
	GENERATION HH GENERATION PLANNER - ESC GAS ENGR, CONSTR & OPS MANAGER	7,491.60 175,662.34	28,390.38	-	2,923.23	3,510.76	
	ELEC TRANSMISSION & DISTRIBUTION MANAGER	171,365.64	29,211.69	-	18,635.05	1,290.74	
	GENERATION SUPERVISOR	140,662.50	10,649.67	-	26,020.48	1,186.50	
	ELEC TRANSMISSION & DISTRIBUTION WORK PLAN/WKSTREAM SPCLST, EXP/PRIN INFORMATION TECHNOLOGY PROJECT MANAGER, PRINCIPAL	159,701.70 149,462.25	16,726.35 22,712.79		400.00 3.138.00	4,100.95 755.34	
	SAFETY AND SHARED SERVICES AIRCRAFT PILOT	130,685.04	11,776.00	-	1,375.82	18,963.22	
	FINANCE AND RISK BUSINESS FINANCE ANALYST, EXPERT GAS ENGR, CONSTR & OPS BUSINESS SYSTEM SPECIALIST, SRÆXP	129,051.96 134.485.34	16,886.41 14,230.57	=	3,548.93 2.469.68	171.68 1.971.45	
	ELEC STRATEGY & ASSET MANAGEMENT MGR/PRIN	117,898.14	31,985.41	9,784.25	6,078.74	1,971.43 4,884.53	
	INFORMATION TECHNOLOGY BUSINESS SPECIALIST, PRIN	161,209.30	30,708.26	· -	11,707.18	4,784.43	
	INFORMATION TECHNOLOGY BUSINESS ANALYST, PRINCIPAL ENTERPRISE PROGRAMS BUSINESS ANALYST, EXP/PRIN	137,891.16 66.349.22	19,546.94	-	1,126.93 5,041.83	2,665.00 904.07	
	INFORMATION TECHNOLOGY ERP FUNCTIONAL ANALYST, SENIOR	126,784.34	16,547.71	<u> </u>	-	4,446.64	
	ELEC TRANSMISSION & DISTRIBUTION DIRECTOR/CHIEF	199,341.30	44,794.60	59,758.49	1,579.28	41,079.90	
	FINANCE AND RISK MANAGER GAS ENGR, CONSTR & OPS SUPERVISOR	112,499.98 124,729.00	15,940.34 17,620.21		9,867.31 20,257.45	3,965.83 163.00	
	GAS ENGR, CONSTR & OPS ENGINEER - ESC	144,745.45	15,385.96	-	19,807.58	34,239.43	
	ENERGY POLICY & PROCUREMENT SENIOR MANAGER	179,043.67	30,435.65	12,788.30	-	6,103.04	
	INFORMATION TECHNOLOGY PROGRAMMER ANALYST, EXP/PRN INFORMATION TECHNOLOGY PROGRAMMER ANALYST, SENIOR	147,046.96 128,979.85	17,486.56 15,351.71	- -	2,469.50 25.00	3,539.08 809.62	
	ELEC TRANSMISSION & DISTRIBUTION ANALYST, SR	126,893.55	20,871.86	-	51,904.44	_	
	SAFETY AND SHARED SERVICES SENIOR MANAGER SAFETY AND SHARED SERVICES SENIOR DIRECTOR	167,750.00 211.579.14	30,385.81 80.084.70	77.024.20	1,650.00 100.00	11,551.23 9.297.77	
	ELEC TRANSMISSION & DISTRIBUTION SUBSTATION ENGR-PRJ ENGG, SR	152,592.00	19,529.53		2,427.20	8,225.77	
	SAFETY AND SHARED SERVICES SUPERVISOR	134,496.64	19,400.37	-	8,486.87	8,645.18	
	GAS ENGR, CONSTR & OPS WORK & RESOURCE ANALYST, EXP/PRIN ELEC TRANSMISSION & DISTRIBUTION TRANSMISSION PLANNING ENGR, JRNY/SR-ESC	116,556.76 129,394.00	16,707.97 14.151.56		3,779.86 1.475.56	278.38	
	GENERATION ASSET STRATEGY ANALYST, EXPERT	137,075.70	17,838.49	-	4,050.00	805.48	
	INFORMATION TECHNOLOGY PROGRAMMER ANALYST, EXP/PRN	132,917.76 35 505 58	17,395.48	-	447.30	1.107.78	
	CUSTOMER CARE PROGRAM MANAGER, SR/EXP/PRIN ELEC TRANSMISSION & DISTRIBUTION MANAGER	35,505.58 169,037.54	17,408.21 29,959.11	= = = = = = = = = = = = = = = = = = =	9,433.04	1,107.78 8.642.38	
	GAS ENGR, CONSTR & OPS ANALYST, EXPERT	63,273.50	17,532.24	-	15,186.48	5,392.95	
	GAS ENGR, CONSTR & OPS GAS ENGINEER, SENIOR SAFETY AND SHARED SERVICES SUPERVISOR	123,006.34 31,456.00	13,609.63 18,295.07	-	14,111.29	7,503.13	
	GAS ENGR, CONSTR & OPS MANAGER	189,800.04	35,929.97	10,503.50	3,796.00	12,542.51	
	ELEC TRANSMISSION & DISTRIBUTION SUPERVISOR	133,326.84	21,572.76	-	18,661.86	1,539.33	
	INFORMATION TECHNOLOGY PROGRAMMER ANALYST, SENIOR INFORMATION TECHNOLOGY PROGRAMMER ANALYST, SENIOR	137,491.64 127,447.30	18,568.94 15,432.06	= = = = = = = = = = = = = = = = = = =	25.00	105.84	
	CUSTOMER CARE SUPERVISOR	131,354.46	16,914.62	-	2,173.54	2,109.35	
	INFORMATION TECHNOLOGY SUPERVISOR INFORMATION TECHNOLOGY ERP FUNCTIONAL ANALYST, EXPERT	111,083.40 132.291.66	14,085.40 18.396.38	-	9,171.74 25.00	42.35 8.412.64	
	GAS ENGR, CONSTR & OPS GAS FIMP ASSET SPECIALIST, EXPERT	135,378.00	13,628.99	=	4,067.50	10,532.56	
	ELEC TRANSMISSION & DISTRIBUTION DIRECTOR/CHIEF SAFETY AND SHARED SERVICES SUPPLIER QUALITY/RESP SR/EXP/PRIN	102,785.18 130,229.20	49,147.25 13,915.79	77,655.27	94,412.08	3,927.02 5.878.53	
	INFORMATION TECHNOLOGY PRODUCT SPECIALIST, SR/EXP	130,594.87	15,173.74	-		1,993.05	
	ELEC TRANSMISSION & DISTRIBUTION PRINCIPAL	156,437.14 133,656.00	32,491.72 15.476.91	-	3,156.85 3,598.56	17,628.86	
	GENERATION SPECIALIST-ESC JRNY/SR ELEC TRANSMISSION & DISTRIBUTION COMPLIANCE SPECIALIST, JRNY/SR	133,636.00	15,476.91		3,398.30 4,980.52	11,566.58	
	CUSTOMER CARE ENERGY CENTER TECH SPECIALIST, EXPERT	137,433.00	20,210.43	-	4,430.42	5,840.11	
	GENERATION BUSINESS ANALYST, EXPERT/PLANNER INFORMATION TECHNOLOGY PROGRAMMER ANALYST, SENIOR	145,300.34 125,660.96	17,155.14 14.253.60	-	23,633.04	-	
	GENERATION SENIOR DIRECTOR	244,759.34	84,599.06	129,406.62	-	12,296.94	
	ELEC TRANSMISSION & DISTRIBUTION SUPERVISOR	159,697.46	29,812.68	-	29,991.84	7,566.22	
	ELEC TRANSMISSION & DISTRIBUTION PROJECT MANAGER BSENGR-ESC, SR ELEC BUSINESS AND PERFORMANCE MGMT CONSULTANT	160,608.00 134,115.04	19,526.75 25,728.15	-	19,029.86	2,822.36 1,751.42	
	INFORMATION TECHNOLOGY PROGRAMMER ANALYST, SENIOR	126,739.66	13,521.84	-	625.00	1,746.70	
	INFORMATION TECHNOLOGY PROJECT MANAGER, EXPERT GENERATION PRJ ENGINEER-ESC, SR	149,571.00 135,360.00	16,710.17 14,845.36	-	2,991.42 25.00	5,844.60 1,048.10	
	ELEC TRANSMISSION & DISTRIBUTION TRANSMISSION OPS ENGINEER, SR CSLT - ESC	165,164.00	18,920.31	- -	2,373.14	2,309.86	
	FINANCE AND RISK DIRECTOR/CHIEF	211,747.58	52,153.52	56,048.04	2,069.99	50,041.14	
	ELEC TRANSMISSION & DISTRIBUTION WORK PLAN/WKSTREAM SPCLST, EXP/PRIN ELEC TRANSMISSION & DISTRIBUTION MANAGER	94,318.18 172,308.30	33,376.81		3,000.00 500.00	1,187.26 3,533.51	
	SAFETY AND SHARED SERVICES LAND PLANNER, PRINCIPAL	144,276.00	16,673.62	=	23,738.84	1,563.36	
	ELEC TRANSMISSION & DISTRIBUTION WORK & RESOURCE PLANNER, SR/EXP/PRIN FINANCE AND RISK SENIOR DIRECTOR	143,072.04 229,285.70	19,775.53 88.541.62	160,230.00	14,085.72 1.280.04	7,262.08 254.26	
	FINANCE AND RISA SENIOR DIRECTOR SAFETY AND SHARED SERVICES PRINCIPAL	149,397.34	31,755.08	8,206.31	4,050.00	254.26 2,154.33	
	FINANCE AND RISK DIRECTOR/CHIEF	195,200.80	46,091.85	43,556.18	4,943.70	968.72	
	ELEC TRANSMISSION & DISTRIBUTION SUPERVISOR SAFETY AND SHARED SERVICES LAND PLANNER, SENIOR	132,846.00 132,480.00	18,759.47 15,701.71	-	54,403.22 15.245.97	1,721.04 2,431.28	
	GAS ENGR, CONSTR & OPS GAS PROGRAM MANAGER, SENIOR	126,614.36	14,960.15	-	2,714.72	2,431.20	
	GAS ENGR, CONSTR & OPS SUPERVISOR	147,519.84 165,364,30	23,083.67 27,842.61	-	16,495.35 3.100.00	8 525 97	
	ELEC TRANSMISSION & DISTRIBUTION ATS ENGINEER SR/EXP/PRIN GAS ENGR, CONSTR & OPS MANAGER	165,364.30 159,479.96	27,842.61 32,441.45	2,147.11	3,100.00 2,662.92	8,525.97 5,045.58	
	GAS ENGR, CONSTR & OPS SUPERVISOR	128,074.20	17,788.93	-	1,092.08	872.75	
	ELEC TRANSMISSION & DISTRIBUTION SPECIALIST ELEC TRANSMISSION & DISTRIBUTION SUPERVISOR	80,075.78 151.970.84	21,796.33	-	572.14 40.664.97	5,681.85	
	FINANCE AND RISK MANAGER	29,454.72	30,740.59	2,901.50	4,330.03	140.53	
	GENERATION SUPERVISOR HUMAN RESOURCES GENERALIST, PRINCIPAL	163,635.84 143,863.00	20,824.80 23,463,65	=	21,477.35 3.465.42	4,214.40 4 992.52	
	ELEC TRANSMISSION & DISTRIBUTION MANAGER	143,383.34	18,614.02	13,420.89	6,525.00	23,531.10	
	ELEC TRANSMISSION & DISTRIBUTION SUPERVISOR GAS ENGR, CONSTR & OPS SUPERVISOR	124,294.67 139,824.84	13,804.36 22,579.79	-	8,650.60 33,160.68	4,164.89	
	GAS ENGR, CUNSTR & OFS SUFERVISOR	139,824.84	22,319.19	-	33,100.08	-	

LAST NAME INITIALS		BASE COMPENSATION PAYMENTS (1)	INCENTIVE PAYMENTS (2)	LONG TERM INCENTIVE PROGRAM PAYMENTS (3)	OTHER PAYMENTS (4)	EXPENSE REIMBURSEMENTS (5)	NOTES
	GAS ENGR, CONSTR & OPS CONSTRUCTION MANAGER, EXPERT	125,341.62	19,295.08	-	3,677.84	9,303.69	
	ELEC TRANSMISSION & DISTRIBUTION INDUSTRIAL POWER ENGINEER ENTERPRISE PROGRAMS BUSINESS ANALYST, EXP/PRIN	133,330.67 136,525.00	14,565.20	-	384.80 400.00	1,107.54 5,533.55	
	ELEC TRANSMISSION & DISTRIBUTION ENGR-PRJ ENGG, SR CNSLTNG	154,244.80	20,058.80	-	11,967.99	14,736.10	
	EXTERNAL AFFAIRS & PUBLIC POLICY COMMUNICATIONS REP, PRINCIPAL	163,307.04	19,777.98	43,091.44	12,298.42	12,213.06	
	HUMAN RESOURCES COMPENSATION CONSULTANT, PRINCIPAL CUSTOMER CARE MANAGER	161,168.21 140.802.00	24,972.85 26,410.25	Ē	24.99 2.112.03	949.57 19.282.48	
	GAS ENGR, CONSTR & OPS SUPERVISOR	125.075.00	20,410.25		11.917.04	19,282.48 437.69	
	CUSTOMER CARE ENERGY CENTER TECH SPECIALIST, EXPERT	137,649.00	11,782.38	-	3,885.91	8,597.42	
	EXTERNAL AFFAIRS & PUBLIC POLICY COMMUNICATIONS REP, PRINCIPAL	131,620.00	25,617.70	-	2,368.92	5,961.52	
	INFORMATION TECHNOLOGY BUSINESS ANALYST, EXPERT	142,135.00 152,970.00	19,928.38	-	2,432.76 3,235.76	4,522.19 10.166.61	
	ELEC TRANSMISSION & DISTRIBUTION SUBSTATION ENGR-PRJ ENGG, SR GAS ENGR, CONSTR & OPS SUPERVISOR	64,761.89	17,725.96	= =	3,233.70	6,957.13	
	INFORMATION TECHNOLOGY TELECOMMUNICATIONS ENGINEER-ESC, SENIOR	135,322.00	14,923.75	-	1,748.80	4,075.20	
	CUSTOMER CARE MANAGER	93,012.38	17,888.62	-	168.40	1,622.76	
	INFORMATION TECHNOLOGY BUSINESS ANALYST, EXPERT GENERATION SUPERVISOR	139,086.96 157,666.96	15,576.97 26,210.17	-	2,186.31 30,350.00	12,481.21 2,585.39	
	INFORMATION TECHNOLOGY PROGRAMMER ANALYST, SENIOR	125,691.86	26,210.17 14.827.92	_	30,330.00	2,385.39 495.00	
	SAFETY AND SHARED SERVICES AIRCRAFT PILOT	141,978.30	12,793.64	=	5,932.99	23,622.58	
	ELEC TRANSMISSION & DISTRIBUTION SUPERVISOR	139,142.00	19,816.75	-	19,370.84	1,348.21	
	INFORMATION TECHNOLOGY PROGRAMMER ANALYST, SENIOR GAS ENGR, CONSTR & OPS SUPERVISOR	127,680.30 138,871.04	14,112.46 21,350.56	-	14.461.00	19.426.68	
	ELEC TRANSMISSION & DISTRIBUTION RAP ENGINEER, EXPERT	153,886.54	16.518.10	-	100.00	3,132.38	
	INFORMATION TECHNOLOGY SUPERVISOR	-	18,595.47	=	-	-	
	SAFETY AND SHARED SERVICES LAND CONSULTANT-EP&P, PRINCIPAL	155,115.70	28,924.87		5,443.40	12,023.71	
	GENERAL COUNSEL ATTORNEY ELEC TRANSMISSION & DISTRIBUTION SUPERVISOR	146,947.50 170.468.50	60,921.83 24,170.15	103,259.94	232.69	2,716.49 2.278.40	
	INFORMATION TECHNOLOGY DIRECTOR/CHIEF	84,470.08	49,340.60	145,880.55	81,752.99	312.72	
	GENERATION PRJ ENGINEER-ESC, SR	158,604.00	18,365.05	=	20,587.67	11,851.25	
	GAS ENGR, CONSTR & OPS MANAGER	179,965.34	31,524.01	3,411.45	1,838.20	375.30	
	FINANCE AND RISK SENIOR MANAGER CUSTOMER CARE BUSINESS DEVELOPMENT MGR, EXP/PRIN	186,944.96 163,269.00	33,378.11 22,703.99	24,349.92	4,506.89 5,784.85	8,388.21 1,868.14	
	FINANCE AND RISK BUSINESS FINANCE ANALYST, PRINCIPAL	95.218.40	21,963.05		3,704.03	1,000.14	
	GAS ENGR, CONSTR & OPS MANAGER	167,992.50	29,572.28	15,355.83	250.00	2,636.82	
	HUMAN RESOURCES SENIOR MANAGER	163,830.09	32,580.48	-	10,523.96		
	GENERATION (NUC) PROCEDURE WRITER- ESC/SR GENERATION BUSINESS ANALYST. EXPERT/PLANNER	129,084.00 124,170.30	16,884.52 15,902.63	-	18,310.54 100.00	3,227.92 2,057.33	
	GENERATION BUSINESS ANALIST, EAFERT/FLANNER HUMAN RESOURCES DIRECTOR/CHIEF	120,000.00	13,902.03		30.832.30	2,037.33	
	INFORMATION TECHNOLOGY PROGRAMMER ANALYST, SENIOR	131,478.96	14,956.16	-	2,629.58	403.33	
	INFORMATION TECHNOLOGY PORTFOLIO OPERATIONS ANALYST, PRN	130,051.66	17,979.26	-		4,029.89	
	ELEC TRANSMISSION & DISTRIBUTION SUPERVISOR GENERATION MANAGER	133,770.31 128,149.80	21,679.71 16.414.95	-	38,993.41 14,035.39	26,836.80 11,425.20	
	GENERATION MANAGER GENERATION SUPERVISOR	150,608.04	14.109.62		16,704.33	585.00	
	FINANCE AND RISK ANALYST, EXP/PRIN	139,143.34	18,548.24	4,352.25	-	3,648.57	
	GAS ENGR, CONSTR & OPS SENIOR MANAGER	181,579.53	30,298.11	3,249.68	50.00	646.51	
	ELEC TRANSMISSION & DISTRIBUTION SUPERVISOR GENERATION SENIOR GENERATION PLANNER - ESC	131,226.16 138.064.24	18,538.07	-	85,773.21 22,306.26	297.32	
	SAFETY AND SHARED SERVICES DIRECTOR/CHIEF	193,207.54	45,656.98	71,383.44	4,812.24	3.824.77	
	GENERATION MANAGER	171,745.07	30,493.75	=	13,480.80	8,600.52	
	CUSTOMER CARE PROGRAM MANAGER, SR/EXP/PRIN	162,241.30	31,424.94	5,968.06	17,467.38	165.15	
	SAFETY AND SHARED SERVICES MANAGER INFORMATION TECHNOLOGY SOLUTIONS ENGINEER, SR/EXP/PRIN	22,281.34 171.120.00	29,075.51 34 568 89	1,450.75	10,205.43	217.97 4.417.82	
	GENERATION SUPERVISOR	145.091.30	20,605.46		18.814.82	4,417.02	
	GENERATION SUPERVISOR	157,452.54	22,216.73	-	7,119.55	11,995.39	
	INFORMATION TECHNOLOGY PROGRAMMER ANALYST, SENIOR	127,040.30	14,271.30	-		585.00	
	ELEC TRANSMISSION & DISTRIBUTION MANAGER SAFETY AND SHARED SERVICES SENIOR MANAGER	175,977.00 147,787.40	32,927.72 25,744.41	- -	6,091.32	4,580.57 2,407.16	
	CUSTOMER CARE MANAGER	147,766.64	26,104.66	-		6,981.38	
	CUSTOMER CARE SUPERVISOR	145,050.16	21,294.47	=	1,438.51	10,540.69	
	GENERATION SUPERVISOR	158,471.03	20.102.52	-	90,699.66	,,,,,,	
	CUSTOMER CARE SUPERVISOR ELEC TRANSMISSION & DISTRIBUTION RAP ENGINEER, SENIOR	128,695.34 140,080,64	22,163.53 18,320.43	-	2,513.60 1.666.64	484.36 3.752.77	
	ELEC TRANSMISSION & DISTRIBUTION ELECTRIC PROGRAM MANAGER, EXPERT	140,080.04	20,311.90		100.00	3,787.30	
	SAFETY AND SHARED SERVICES LAND CONSULTANT-LAND ACQUISITION, SR/EXP/PRIN	128,776.64	15,216.56	=	3,119.89	4,516.64	
	ELEC TRANSMISSION & DISTRIBUTION SUPERVISOR GAS ENGR, CONSTR & OPS MANAGER	135,992.64 157,906.64	21,961.02	=	66,218.87 9.291.19	10,122.42 4.146.33	
	GAS ENGR, CONSTR & OPS MANAGER ELEC TRANSMISSION & DISTRIBUTION INDUSTRIAL POWER ENGINEER	157,906.64	-		9,291.19 2,733.17	4,146.33 139.60	
	SAFETY AND SHARED SERVICES SITE OPERATIONS MANAGER, PRINCIPAL	157,467.09	30,801.79	-	554.28	7,256.81	
	ELEC TRANSMISSION & DISTRIBUTION WORK & RESOURCE PLANNER, SR/EXP/PRIN	135,952.86	23,670.87	-		3,808.62	
	ELEC TRANSMISSION & DISTRIBUTION RISK ANALYST, EXP/PRIN GAS ENGR, CONSTR & OPS GAS SYSTEM PLANNING ENGINEER, SENIOR	121,894.10 127,388.22	15,287.02 16,966.10	=	1,647.50 1.791.52	18,168.18 3,029.04	
	GAS ENGR, CONSTR & OPS GAS SYSTEM PLANNING ENGINEER, SENIOR GAS ENGR. CONSTR & OPS GAS METHODS & PROCEDURES SPECIALIST. SR/EXP	127,388.22 140,904.36	16,966.10	-	1,791.52 2.438.64	3,029.04 1.751.32	
	EXTERNAL AFFAIRS & PUBLIC POLICY CHANNEL/USER MKTG MANAGER, EX/PRIN	136,694.49	18,401.04	=	-	1,323.13	
	ENERGY POLICY & PROCUREMENT PROJECT MANAGER, PRINCIPAL	159,815.50	33,445.68	9,195.48	100.00	2,287.36	
	ELEC TRANSMISSION & DISTRIBUTION PROJECT MANAGER BSENGR-ESC, SR SAFETY AND SHARED SERVICES MANAGER	159,168.00 155,531.70	20,363.59 32,473.09	9,457.70	17,437.34 50.00	9,594.52 39,816.76	
	GAS ENGR, CONSTR & OPS MANAGER	155,531.70 151,722.50	32,473.09 25.765.26	9,457.70	50.00	39,816.76 19,588.67	
	GAS ENGR, CONSTR & OPS GAS QUALIFICATION SPECIALIST, SENIOR	128,988.27	21,094.51	-	36,995.51	8,267.15	
	ELEC TRANSMISSION & DISTRIBUTION MANAGER	145,354.56	19,448.98	-	16,755.87	4,084.43	
	SAFETY AND SHARED SERVICES SAFETY SPECIALIST, EXPERT ELEC TRANSMISSION & DISTRIBUTION DISTRIBUTION OPERATIONS SPECIALIST, SR/EXP	125,865.38 126.035.84	15,303.32	-	11,197.12 37,926.35	7,655.66 12.662.79	
	CUSTOMER CARE DIRECTOR/CHIEF	126,035.84 202,626.54	52,609.08	108,926.23	37,926.35 43,334.04	12,662.79 4,348.71	
	GENERATION HH (NUC) ENGINEER, ADVISING SR/PRIN - ESC	174,667.80	-		30,070.33	-	
	SAFETY AND SHARED SERVICES LAND AGENT, PRINCIPAL	128,592.00	14,868.89	-	2,335.80	5,858.01	
	GENERATION DCPP (NUC) ENGINEER - ESC SAFETY AND SHARED SERVICES DIRECTOR/CHIEF	127,572.00	14,105.59	151 102 01	21,738.81	2,986.02 7 159.67	
	SAFETY AND SHARED SERVICES DIRECTOR/CHIEF ENERGY POLICY & PROCUREMENT SETTLMNTS ANLYST/TRADER, EXP/PRIN	216,125.00 135.040.34	58,001.83 19,177.47	151,102.81	3,150.00 1,725.00	7,159.67 2,658.58	
	GAS ENGR, CONSTR & OPS WORKSTREAM PROGRAM SPECIALIST, PRINCIPAL	173,374.50	30,373.71	3,411.45	8,299.47	2,036.38	
	ELEC TRANSMISSION & DISTRIBUTION SENIOR DIRECTOR	237,158.66	69,667.35	138,165.51	28,606.20	25,583.11	
	GENERATION MANAGER	133,625.76 142,219,76	20,918.61	1,450.75	350.00	10,844.62 15 808 84	
	SAFETY AND SHARED SERVICES LAND CONSULTANT-EP&P, PRINCIPAL	142,219.76	21,591.22	-	-	15,808.84	

LAST NAME INITIALS	OCCUPATION	BASE COMPENSATION PAYMENTS (1)	INCENTIVE PAYMENTS (2)	LONG TERM INCENTIVE PROGRAM PAYMENTS (3)	OTHER PAYMENTS (4)		OTES
	SAFETY AND SHARED SERVICES LAND CONSULTANT - SURVEYING & OTHER EXP HUMAN RESOURCES PROGRAM MANAGER - EXP/PRIN	140,350.66 149,126,70	20,769.00 27,617.53	-	7,057.30 7.107.20	13,556.90 393.12	
	HUMAN RESOURCES PROGRAM MANAGER, EXP/PRIN ELEC TRANSMISSION & DISTRIBUTION SUPERVISOR	149,126.70 154,915.54	27,617.53	-	7,107.20 15,399.54	393.12 15.845.44	
	GENERATION PRJ ENGINEER-ESC, SR	145,198.00	16,520.25	-	1,330.95	7,524.01	
	HUMAN RESOURCES RECRUITER, EXPERT ELEC TRANSMISSION & DISTRIBUTION SUPERVISOR	42,954.56 135,733.30	21.066.56	=	23,000.00	404.73 7,620.28	
	ELEC TRANSMISSION & DISTRIBUTION SUPERVISOR ELEC TRANSMISSION & DISTRIBUTION SUPERVISOR	133,966.80	18,066.81	-	41,719.34	9,188.77	
	SAFETY AND SHARED SERVICES ENGINEER, SENIOR	76,189.75	14,236.38	-	10,737.29	6,584.60	
	FINANCE AND RISK SENIOR MANAGER	188,968.20	33,654.74	=	3,282.60	1,166.27	
	GAS ENGR, CONSTR & OPS SUPERVISOR INFORMATION TECHNOLOGY TESTING ANALYST, EXPERT	127,156.70 143,908.34	17,484.49 18,599.82		10,632.06	9,724.72 17,646.04	
	GAS ENGR, CONSTR & OPS GAS PROGRAM MANAGER, PRINCIPAL	116,182.77	16,146.53	-	5,351.89	27,063.66	
	SAFETY AND SHARED SERVICES LAND PLANNER, SENIOR	132,480.00	15,240.76	-	2,055.95	959.16	
	INFORMATION TECHNOLOGY PROJECT MANAGER, PRINCIPAL INFORMATION TECHNOLOGY PRODUCT SPECIALIST, SR/EXP	177,968.04 141.881.46	39,905.66 18.478.42	16,415.28	10,678.08 500.00	10,987.65 1.676.61	
	INFORMATION TECHNOLOGY MANAGER	142,339.18	26,157.31	-	-	17,331.44	
	SAFETY AND SHARED SERVICES CATEGORY LEADER, EXPERT SAFETY AND SHARED SERVICES BUSINESS PROCESS ANALYST, EXPERT	129,484.21 143,500.04	16.263.56	-	12,000.00 50.00	594.36 1,803.17	
	ELEC TRANSMISSION & DISTRIBUTION SUPERVISOR	143,500.04	19,603.12		50.00	1,803.17	
	ELEC TRANSMISSION & DISTRIBUTION SYSTEMS DISPATCHER, SENIOR	92,853.60	14,375.91	-	117,514.70	2,028.43	
	HUMAN RESOURCES BUSINESS ANALYST JRNY/EXP	97,826.12 145.307.54	10 700 20	-	11,700.00	2,271.60 2,236.23	
	INFORMATION TECHNOLOGY BUSINESS ANALYST, EXPERT INFORMATION TECHNOLOGY PLANNING ANALYST, PRINCIPAL	145,307.54	18,788.39 36,901.91	33,327.63	2,908.50 13,170.40	26,348.30	
	GAS ENGR, CONSTR & OPS GAS TRANSM INTERCONNECTION MGR, EXP	137,509.39	17,989.49	-	2,779.74	1,879.51	
	GENERATION HH GENERATION PLANNER - ESC GENERATION PRINCIPAL	32,716.20		-	38,554.06 6.619.37	128.52	
	GENERATION PRINCIPAL GAS ENGR, CONSTR & OPS GAS ENGINEER, SENIOR	27,008.84 128,095.00	28,601.51		6,619.37 24.853.24		
	GAS ENGR, CONSTR & OPS MANAGER	123,869.96	20,398.25	-	55,043.10	3,306.98	
	GAS ENGR, CONSTR & OPS GAS SYSTEM COORDINATOR, SR/EXP	124,293.58	16,453.94	-	15,239.92	7 680 27	
	ELEC TRANSMISSION & DISTRIBUTION SCADA SPECIALIST, SENIOR HUMAN RESOURCES COMMUNICATIONS SPECIALIST, SR/EX/PRIN	129,847.04 124.830.00	16,518.02 18.181.46		42,071.11 1.829.28	7,680.27 20.569.31	
	ELEC TRANSMISSION & DISTRIBUTION SUPERVISOR	136,149.30	19,233.59	-	50,052.77	55.00	
	GENERATION DCPP GEOSCIENCES CONSULTANT, PRINCIPAL	178,555.04	31,645.84	4,009.95	2,625.00	7,248.27	
	SAFETY AND SHARED SERVICES BUSINESS PROJECT MANAGER, EXP/PRIN ENERGY POLICY & PROCUREMENT SENIOR MANAGER	135,731.14 180.104.16	25,199.65 31.551.38	19,959.80	9,320.80 3.780.64	2,458.06 2,259.33	
	INFORMATION TECHNOLOGY BUSINESS SPECIALIST, PRIN	79,054.20	18,071.45	6,631.03	1,500.00	596.59	
	INFORMATION TECHNOLOGY MANAGER	145,177.05	31,229.43	13,513.78	1,050.00 33,996.02	3,104.54 2,355.55	
	HUMAN RESOURCES TECHNICAL TRAINING INSTRUCTOR FINANCE AND RISK INTERNAL AUDITOR, EXPERT/PRN	158,898.88 73,390,17	36,133.73		33,996.02 13,011.76	2,355.55 2.400.64	
	ELEC TRANSMISSION & DISTRIBUTION MANAGER	146,640.80	25,356.70	-	-	20,689.99	
	GENERATION SUPERVISOR	150,565.50	26,176.91 20.315.20	-	41,219.87 27.787.27	1,100.43	
	GAS ENGR, CONSTR & OPS DIRECTOR/CHIEF INFORMATION TECHNOLOGY SOLUTIONS ENGINEER, SR/EXP/PRIN	209,270.86 149,127.54	20,315.20 26,451.23	70,450.13	3,453.00	14,810.44 1,408.65	
	GENERATION (NUC) ENGINEER - ESC	144,808.00	15,479.88	-	8,227.33	5,829.15	
	ELEC TRANSMISSION & DISTRIBUTION ATS ENGINEER SR/EXP/PRIN	156,904.66	20,228.54	11.076.55	6,234.92	12.705.42	
	ELEC TRANSMISSION & DISTRIBUTION MANAGER GENERATION PRJ ENGINEER-ESC, SR	146,777.70 156,964.00	32,731.08 17.858.41	11,876.55	12,653.68 7.848.20	12,795.43 10,397.54	
	SAFETY AND SHARED SERVICES MANAGER	149,550.36	27,717.84	-	1,167.24	8,669.85	
	EXTERNAL AFFAIRS & PUBLIC POLICY SENIOR MANAGER ELEC TRANSMISSION & DISTRIBUTION MANAGER	162,895.04 171,780.84	31,476.49 33,113.86	11,235.00 12,322.66	1,579.28	835.84 5.221.05	
	INFORMATION TECHNOLOGY SUPERVISOR	140,094.30	15,173.38	12,322.00	6,781.24	14,283.36	
	INFORMATION TECHNOLOGY DIRECTOR/CHIEF	199,256.04	44,892.12	39,644.50	8,655.53	1,629.57	
	GENERATION DCPP (NUC) ENGINEER - ESC INFORMATION TECHNOLOGY SENIOR MANAGER	129,084.00 132,204.53	14,897.04 19.646.94	-	8,656.67 1.778.72	6,501.63	
	SAFETY AND SHARED SERVICES SUPERVISOR	128,315.86	16,450.48		711.49	10,595.36	
	INFORMATION TECHNOLOGY DIRECTOR/CHIEF	159,087.27		-	100,990.48	9,558.35	
	GAS ENGR, CONSTR & OPS MANAGER SAFETY AND SHARED SERVICES MANAGER	139,127.28 162,947.64	26,228.42 28.825.71	7,345.80	2,500.00	6,706.62 20,980.68	
	ELEC TRANSMISSION & DISTRIBUTION SUBSTATION ENGR-PRJ ENGG, SR	152,952.00	19,885.07	7,343.80	294.16	3,214.84	
	GENERATION SUPERVISOR	161,869.70	24,995.51	-	84,968.29	2,199.49	
	CUSTOMER CARE MANAGER CUSTOMER CARE SENIOR MANAGER	138,342.48 110.851.42	13,418.02	-	1,000.00	1,142.21 6.129.34	
	GAS ENGR, CONSTR & OPS GAS ENGINEER, EXP/PRN	164,501.98	28,779.34	1,798.93	7,106.63	5,822.79	
	GENERATION PRJ ENGINEER-ESC, SR	121,798.40	14,991.42	-	56,070.08	40,120.00	
	INFORMATION TECHNOLOGY BUSINESS ANALYST, SENIOR SAFETY AND SHARED SERVICES SENIOR DIRECTOR	131,999.86 248.377.30	15,107.92 88.041.19	179,694.13	1,637.73 7.040.00	2,156.45 46.583.47	
	INFORMATION TECHNOLOGY PLANNING ANALYST, PRINCIPAL	159,262.50	33,612.02	-	2,393.92	1,479.48	
	ELEC TRANSMISSION & DISTRIBUTION ELECTRIC PROGRAM MANAGER, EXPERT CUSTOMER CARE MANAGER	45,289.87	-	-	8,000.00	1,242.74	
	CUSTOMER CARE MANAGER ELEC TRANSMISSION & DISTRIBUTION SENIOR MANAGER	149,540.00 177,154.16	26,546.54 31.046.43	3,411.45	11,806.50 4.663.28	1,569.00 7.778.18	
	ENERGY POLICY & PROCUREMENT DIRECTOR/CHIEF	234,173.64	53,990.13	95,358.24	7,500.00	3,927.37	
	SAFETY AND SHARED SERVICES SUPERVISOR	115,318.76 208.361.66	13,137.55	112 402 50	9,309.21	3,965.30	
	SAFETY AND SHARED SERVICES DIRECTOR/CHIEF ENERGY POLICY & PROCUREMENT EPPA QUANTITATIVE ANALYST, SR/EXP/PRIN	208,361.66 76,231.08	53,599.62	113,403.58	7,500.00	19,917.90	
	ELEC TRANSMISSION & DISTRIBUTION MANAGER	152,878.86	31,414.92	-	5,259.32	22,816.47	
	ELEC TRANSMISSION & DISTRIBUTION SUPERVISOR	133,255.16	17,963.70	-	23,994.26	1,320.72	
	INFORMATION TECHNOLOGY BUSINESS ANALYST, EXPERT ELEC TRANSMISSION & DISTRIBUTION SUPERVISOR	125,000.04 133,946.80	19.146.01	= -	22,579,19	1,559.98 11,068.51	
	INFORMATION TECHNOLOGY DATABASE ANALYST	153,890.50	17,076.72	=	1,455.40	7,346.66	
	ELEC TRANSMISSION & DISTRIBUTION SUPERVISOR HUMAN RESOURCES TECHNICAL TRAINING INSTRUCTOR	140,672.66 148.019.68	19,993.97 24 968 14	-	7,566.98 36.510.05	1,582.45 2,565.34	
	HUMAN RESOURCES TECHNICAL TRAINING INSTRUCTOR ELEC TRANSMISSION & DISTRIBUTION SUPERVISOR	148,019.68 134,409.16	24,968.14 12.715.21	- -	36,510.05 41.859.58	2,565.34 3.583.44	
	FINANCE AND RISK MANAGER	141,796.72	26,510.81	-	19,062.18	1,463.44	
	GAS ENGR, CONSTR & OPS DIRECTOR/CHIEF	195,221.64	46,114.77	68,040.84	1,148.72	3,852.20	
	GAS ENGR, CONSTR & OPS GAS TRANSMISSION PRODUCT MANAGER, EXP/PRIN REGULATORY AFFAIRS ANALYST. EXPERT	142,032.50 139.998.64	16,173.39 12,615.27	- -	100.00 11.064.24	770.57	
	GENERATION SUPERVISOR	142,779.00	20,832.68	-	6,304.74	2,571.85	
	GAS ENGR, CONSTR & OPS SUPERVISOR	126,510.84	16,546.55	49.000.00	48,270.52	10,564.12	
	CUSTOMER CARE DIRECTOR/CHIEF INFORMATION TECHNOLOGY SUPERVISOR	178,694.14 139,870.66	42,908.53 20,124.80	47,867.54	1,800.00 4,324.48	9,885.72 6,164.59	
	ENERGY POLICY & PROCUREMENT RENEWABLE ENERGY ANALYST, PRINCIPAL	152,442.34	26,456.63	-	818.62	2,381.29	

NAME INITIALS	OCCUPATION	BASE COMPENSATION PAYMENTS (1)	INCENTIVE PAYMENTS (2)	LONG TERM INCENTIVE PROGRAM PAYMENTS (3)	OTHER PAYMENTS (4)		NOTES
	SAFETY AND SHARED SERVICES PRINCIPAL INFORMATION TECHNOLOGY PROGRAMMER ANALYST, SENIOR	153,765.00 126,586.46	27,263.08 15,288.96	=	5,203.72 1,500.00	11,815.05 1,919.16	
	INFORMATION TECHNOLOGY ENTERPRISE CHANGE ADVISOR, EXP/PRIN/CHIEF	73.809.52	13,288.90		1,300.00	1,919.10	
	SAFETY AND SHARED SERVICES DIRECTOR/CHIEF	156,462.50	30,491.67	-	10,944.24	4,011.91	
	GENERATION SUPERVISOR EXTERNAL AFFAIRS & PUBLIC POLICY COMMUNICATIONS REP, PRINCIPAL	166,998.36 43,465.91	23,689.31		95,445.88 47.866.17	385.79	
	SAFETY AND SHARED SERVICES LAND SURVEYOR, PRINCIPAL	144,276.00	16,706.31	Ţ.,	2,375.96	675.54	
	INFORMATION TECHNOLOGY PRODUCT SPECIALIST, SR/EXP	127,812.54	4,874.64	4 600 45	18,530.17	13,383.13	
	ELEC TRANSMISSION & DISTRIBUTION MANAGER INFORMATION TECHNOLOGY BUSINESS ANALYST, PRINCIPAL	162,378.96 149.556.46	18.993.63	4,608.45	2,868.92 250.00	3,139.22 12,767.70	
	ELEC TRANSMISSION & DISTRIBUTION SUPERVISOR	128,202.96	-	-	4,622.50	462.96	
	FINANCE AND RISK BUSINESS FINANCE ANALYST, PRINCIPAL	144,174.70	22,932.59	4,608.45	3,568.92	1,097.02	
	ELEC TRANSMISSION & DISTRIBUTION SUPERVISOR ELEC TRANSMISSION & DISTRIBUTION SUPERVISOR	115,625.55 129.279.64	21,570.57 16,537.18		22,248.73 93,225.22	367.28 7.685.65	
	INFORMATION TECHNOLOGY SUPERVISOR	147,912.14	22,767.38	-	1,848.88	10,639.23	
	GENERATION SUPERVISOR	139,780.20	19,826.78	-	61,285.30	923.54	
	ELEC TRANSMISSION & DISTRIBUTION SUPERVISOR HUMAN RESOURCES DIRECTOR/CHIEF	130,889.46 231,518,64	18,610.87 65,335,14	132 919 42	44,651.74 10.495.58	5,401.53 6,288.95	
	CUSTOMER CARE PROGRAM MANAGER, SR/EXP/PRIN	129,234.70	18,360.83			21,624.05	
	ELEC TRANSMISSION & DISTRIBUTION INDUSTRIAL POWER ENGINEER GENERAL COUNSEL CHIEF COUNSEL	133,330.57 245.359.14	101,770.48	100.054.70	235.20	1,602.51	
	ELEC TRANSMISSION & DISTRIBUTION SUPERVISOR	245,359.14 143.197.00	20.320.49	190,056.70	28,949,33	28.643.34	
	GAS ENGR, CONSTR & OPS CONSTRUCTION MANAGER, EXPERT	131,781.53	15,067.56	-	506.40	2,803.85	
	CUSTOMER CARE SUPERVISOR GENERATION (NUC) QUALITY AUDITOR - ESC/SR	126,618.34 130,040.00	17,923.30 16.481.14	€	25.00 17.178.79	5,720.78 1,385.38	
	HUMAN RESOURCES COMPENSATION CONSULTANT, PRINCIPAL	130,040.00	23,004.92	4,608.45	17,178.79	1,383.38	
	GENERATION (NUC) ENGINEER, PRINCIPAL - ESC	167,688.00	27,968.36	-	11,210.03	2,295.96	
	GENERATION MANAGER ELEC TRANSMISSION & DISTRIBUTION INDUSTRIAL POWER ENGINEER	145,531.54 133.330.59	22,976.90	=	20.578.45	13,212.82	
	GAS ENGR, CONSTR & OPS DIRECTOR/CHIEF	189,999.96	-	35,601.12	20,578.45 598.22	15,595.03	
	GENERATION PLANNER - ESC	132,470.64	-	-	30,630.45	-	
	GENERATION SUPERVISOR INFORMATION TECHNOLOGY BUSINESS ANALYST, EXPERT	139,383.02 141.407.30	18,352.53 15,258.87	-	31,180.29 1.100.00	2,876.97	
	ELEC TRANSMISSION & DISTRIBUTION INDUSTRIAL POWER ENGINEER	133,297.92	-	- -	16,534.93	731.75	
	EXTERNAL AFFAIRS & PUBLIC POLICY DIRECTOR/CHIEF	195,877.50	46,513.74	26,334.63	240.00	44,302.35	
	INFORMATION TECHNOLOGY TECHNOLOGY ARCHITECT, PRINCIPAL ENERGY POLICY & PROCUREMENT ENERGY POLICY & PLANNING ANALYST, EXP/PRN	171,000.84 128,671.70	33,336.72 13.585.29	2,901.50	3,525.00	3,588.19 3,604.60	
	CUSTOMER CARE MANAGER	120,071.70	28,129.03	-	3,323.00	5,004.00	
	CUSTOMER CARE DIRECTOR/CHIEF	200,072.04	48,697.53	95,485.40	4,540.12	29,948.57	
	GENERATION SUPERVISOR INFORMATION TECHNOLOGY SPECIALIST, EXPERT	172,712.16	28,663.73 15,812.79	-	63,007.51	4,811.98	
	ELEC TRANSMISSION & DISTRIBUTION SUPERVISOR	125,185.58	16,253.98	÷	16,901.93	41,426.96	
	GAS ENGR, CONSTR & OPS MANAGER INFORMATION TECHNOLOGY PRODUCT SPECIALIST, SR/EXP	137,303.04 147,698.84	21,644.96 16.498.75	€	7,800.00 75.00	22,092.80 95.04	
	FINANCE AND RISK DIRECTOR/CHIEF	224.758.96	51.644.97	157,515.07	3,000.00	95.04 8.545.01	
	ELEC TRANSMISSION & DISTRIBUTION SUPERVISOR	135,300.00	18,272.46	=	36,653.62	3,413.49	
	GAS ENGR, CONSTR & OPS SUPERVISOR GENERATION MANAGER	139,040.70 167,341.96	21,272.43 29,345.10	=	4,000.00 2,315.77	1,506.07 22,608.97	
	INFORMATION TECHNOLOGY PROJECT MANAGER, SENIOR	127,827.88	15,188.23	=	· -	5,297.48	
	SAFETY AND SHARED SERVICES LAND PLANNER, PRINCIPAL	144,276.00	9,546.46		8,719.56	3,872.91	
	ELEC TRANSMISSION & DISTRIBUTION SENIOR MANAGER GAS ENGR. CONSTR & OPS EMERG RESP/TRAIN COORD SR/EXP	155,945.30 132,297.64	27,319.54 15,037,98	19,136.25	150.00 11.934.93	2,306.29 12,254.60	
	INFORMATION TECHNOLOGY APPLICATION SUPPORT ANALYST	132,288.00	20,819.79	-	14,047.05	-	
	ELEC TRANSMISSION & DISTRIBUTION PROTECTION ENGINEER, SR SAFETY AND SHARED SERVICES (NUC) PROCUREMENT TECH SPECLST-ESC, SR	160,608.00 33,331.83	18,596.91	€	13,426.69 20,359.08	2,426.74	
	GENERATION HH GENERATION PLANNER - ESC	10,799.13	15,438.26		6,792.95	78.20	
	GAS ENGR, CONSTR & OPS SUPERVISOR	124,883.84	15,939.68	-	40,569.48	7,249.26	
	SAFETY AND SHARED SERVICES SUPPLY CHAIN BUSINESS OPERATIONS, PRN GENERAL COUNSEL DIRECTOR/CHIEF	102,903.65 191.106.96	24,279.16 47.794.61	75.849.41	3,287.21 26,644.25	3,840.69 3,311.73	
	ELEC TRANSMISSION & DISTRIBUTION SUPERVISOR	135,673.16	19,244.20	73,049.41	86,663.36	581.51	
	GENERATION HH (NUC) PROJECT MANAGER - ESC	23,974.46	-	-	14,658.00	-	
	ELEC TRANSMISSION & DISTRIBUTION MANAGER FINANCE AND RISK MANAGER	165,723.10 134,882.75	28,539.71 18.898.97	-	8,953.12 800.00	2,371.90 684.88	
	ELEC TRANSMISSION & DISTRIBUTION ELECTRIC PROGRAM MANAGER, PRINCIPAL	125,428.82	11,744.82	-	12,708.99	569.94	
	GAS ENGR, CONSTR & OPS SUPERVISOR GENERATION (NUC) ADVISING ENGINEER, SENIOR - ESC	116,458.34 156 130 00	11,949.62 17,466.52	-	1,000.00 22,211.50	355.23 4 128 06	
	CUSTOMER CARE MANAGER	156,130.00 160,688.30	17,466.52 31,038.06	32,906.02	22,211.50 3,408.56	4,128.06 3,705.05	
	HUMAN RESOURCES SENIOR MANAGER	166,342.66	27,885.24	46,644.50	=	1,344.72	
	GENERATION SENIOR PLANT ENGINEER - ESC GAS ENGR, CONSTR & OPS GAS PROGRAM MANAGER, PRINCIPAL	151,656.00 176,681.54	20,300.65 34,252.02	7,136.50	15,561.57 2,640.96	4,475.61 10,317.18	
	GAS ENGR, CONSTR & OPS GAS PROGRAM MANAGER, PRINCIPAL CUSTOMER CARE PRINCIPAL	176,681.54	34,252.02 21,992.14	/,136.50 -	2,040.96	9,217.95	
	SAFETY AND SHARED SERVICES DIRECTOR/CHIEF	194,957.04	41,430.83	78,091.79	3,607.05	6,745.96	
	INFORMATION TECHNOLOGY MANAGER FINANCE AND RISK INFORMATION SYSTEMS ANALYST, SR/EXP/PRIN	170,760.20 143.791.64	33,053.34 21,263.43	4,526.34	12,348.72 25.00	2,917.57 85.95	
	GAS ENGR, CONSTR & OPS DIRECTOR/CHIEF	207,863.66	61,171.98	33,194.42	558.60	28,485.81	
	SAFETY AND SHARED SERVICES STRATEGIC PLANNING SPECIALIST, EXP/PRIN	95,561.62	-	-	=	9,521.46	
	GENERATION DIRECTOR/CHIEF FLEC TRANSMISSION & DISTRIBUTION MANAGER	197,100.46 140,910.00	45,297.17 16 934 71	91,873.05 13,420.89	-	6,256.18 5,513.51	
	SAFETY AND SHARED SERVICES LAND PLANNER, PRINCIPAL	144,276.00	21,138.59	13,420.89	5,320.64	10,147.10	
	SAFETY AND SHARED SERVICES STRATEGIC PLANNING SPECIALIST, EXP/PRIN	130,138.30	15,359.55	140 000 05	5,453.72	6,496.45	
	CORP SVCS/STRATEGY DIRECTOR/CHIEF SAFETY AND SHARED SERVICES MANAGER	239,059.00 145,109.20	56,219.28 13,081.99	148,990.85 6,882.75	1,750.51	2,418.22 31,342.15	(6)
	ELEC TRANSMISSION & DISTRIBUTION DIRECTOR/CHIEF	209,944.50	56,505.34	123,260.47	3,452.24	2,426.15	
	CUSTOMER CARE ELECTRIC METERING ENGINEER, SR ADVG-ESC CUSTOMER CARE MANAGER	145,096.00 154.263.86	16,060.69 29,593.47	1.450.75	5,810.54 1,389.36	7,495.72 5,558.49	
	CUSTOMER CARE MANAGER GAS ENGR, CONSTR & OPS MANAGER	154,263.86 146,592.40	29,593.47 25,439.27	1,450.75	1,389.36 100.00	5,558.49 5,733.41	
	ETHICS & COMPLIANCE, PRIN/MGR	151,670.30	29,426.23	=	8,500.00	1,229.61	
	SAFETY AND SHARED SERVICES CATEGORY LEADER, EXPERT ELEC TRANSMISSION & DISTRIBUTION TRAINING & SIMULATION SPECIALIST/INSTR	141,477.14 23.574.57	20,020.41	=	5,638.00 25,000.00	1,632.02 1,249.30	
	GENERATION PLANNER - ESC	129,781.61	- -	-	17,699.80	-	
	ENTERPRISE PROGRAMS MANAGER	162,685.84	27,811.46	29,522.71	3,553.38	4,490.75	

LAST NAME	INITIALS	OCCUPATION	BASE COMPENSATION PAYMENTS (1)	INCENTIVE PAYMENTS (2)	LONG TERM INCENTIVE PROGRAM PAYMENTS (3)	OTHER PAYMENTS (4)	EXPENSE REIMBURSEMENTS (5)	NOTES
		ELEC TRANSMISSION & DISTRIBUTION SUPERVISOR	135,248.36	20,103.77	-	63,900.39	9,420.45	
		GENERAL COUNSEL ASSISTANT CORPORATE SECRETARY, PRINCIPAL GENERATION (NUC) ENGINEER - ESC	162,163.96 144,168.00	28,786.67	15,328.32	1,800.00	337.74	
		HUMAN RESOURCES GENERALIST, PRINCIPAL	156,756.16	19,264.60 25,710.24	-	26,211.15 5,872.20	3,529.43 5,575.36	
		ELEC TRANSMISSION & DISTRIBUTION DIRECTOR/CHIEF	217,396.14	55,993.85	152,196.29	4,220.68	18,465.58	
		HUMAN RESOURCES GENERALIST, PRINCIPAL	110,767.04	30,654.07	-	6,574.88	495.72	
		CUSTOMER CARE BUSINESS PROJECT MANAGER, SR/EXP/PRIN ELEC TRANSMISSION & DISTRIBUTION ELECTRIC DISTRIBUTION ENGINEER	135,404.54 136,668.00	15,807.08 15,824.69	-	15,833.88 309.45	945.00	
		ELEC TRANSMISSION & DISTRIBUTION SUPERVISOR	146,577.04	21,047.46		22,788.44	11,330.50	
		ELEC TRANSMISSION & DISTRIBUTION SUPERVISOR	130,444.51	17,640.77	-	81,744.92	827.45	
		GENERATION SENIOR MANAGER FINANCE AND RISK INTERNAL AUDITOR, EXPERT/PRN	184,154.84 153,343.04	38,434.70 27,134.97	26,147.80	3,602.48	14,159.90 828.01	
		ELEC TRANSMISSION & DISTRIBUTION BUSINESS SYSTEM SPECIALIST, EXPERT	133,343.04	27,134.97 8,091.84	= =	1.500.00	3,061.43	
		ELEC TRANSMISSION & DISTRIBUTION SUPERVISOR	145,064.19	19,831.60	-	8,265.61	24,873.05	
		INFORMATION TECHNOLOGY TELECOMMUNICATIONS ENGINEER-ESC, SENIOR GAS ENGR, CONSTR & OPS WHOLESALE MKTG BUSN PROCESS SPECLST, EXP	138,072.00 136,464.16	17,384.08 15,529.50	-	13,255.76 750.00	3,810.07 370.29	
		INFORMATION TECHNOLOGY DIRECTOR/CHIEF	136,464.16 178.503.00	15,529.50 34.911.23	2.147.11	3,089.52	370.29 12.580.84	
		GAS ENGR, CONSTR & OPS GAS PROGRAM MANAGER, PRINCIPAL	166,850.16	29,580.76	2,147.11	3,007.52	39,981.50	
		INFORMATION TECHNOLOGY SUPERVISOR	150,846.14	19,249.16	-	10,524.36	3,330.80	
		GAS ENGR, CONSTR & OPS MANAGER SAFETY AND SHARED SERVICES LAND CONSULTANT-LAND ACQUISITION, SR/EXP/PRIN	181,419.66 149.487.70	36,401.86 21.822.72	8,587.25	1,421.35	17,675.95 6,077.25	
		ELEC TRANSMISSION & DISTRIBUTION STRATEGIC ANALYST, EXP/PRIN	182,615,20	31,394,45	30.320.36	6,923,44	4.908.28	
		HUMAN RESOURCES SENIOR MANAGER	105,686.76	33,836.21	31,103.66	34,976.82	10,208.21	
		SAFETY AND SHARED SERVICES MANAGER	171,360.00	37,909.77	21,906.92	4,250.00	10,368.64	
		GENERATION DIRECTOR/CHIEF INFORMATION TECHNOLOGY TELECOMMUNICATIONS ENGINEER-ESC	196,846.30 129,040.00	46,292.25 14,915.88	68,612.79	712.91	7,344.03 3,243.16	
		HUMAN RESOURCES SENIOR MANAGER	178,656.70	35,830.76	4,608.45	2,636.05	271.14	
		HUMAN RESOURCES SENIOR MANAGER	165,175.74	26,295.75	11,655.20	· -	7,691.04	
		SAFETY AND SHARED SERVICES PRINCIPAL ELEC TRANSMISSION & DISTRIBUTION SUPERVISOR	134,762.16 146,453.30	23,944.29 23,497.74	-	638.73	22,264.97 18.55	
		ELEC TRANSMISSION & DISTRIBUTION SUPERVISOR ELEC TRANSMISSION & DISTRIBUTION SUPERVISOR	120,685,24	23,497.74 16.137.99		1.144.00	6,655,77	
		ELEC TRANSMISSION & DISTRIBUTION SUPERVISOR	24,010.34	20,313.45	€	42,156.39	816.67	
		ELECTRIC SUPERVISOR ELEC TRANSMISSION & DISTRIBUTION SUPERVISOR	60,895.32 156 508 13	2,120.67 18 325 41	-	4.098.20	7 284 04	
		ELEC TRANSMISSION & DISTRIBUTION SUPERVISOR ELEC TRANSMISSION & DISTRIBUTION CONSTR MNGR/CONTR SPLIST/CONTR ADMIN	156,508.13 126,299.42	18,325.41 21,579.21	-	4,098.20 14,000.05	7,284.04 3,384.34	
		SAFETY AND SHARED SERVICES AQUATIC BIOLOGIST, SENIOR - ESC	126,360.00	16,571.93	-	5,260.04	6,333.59	
		INFORMATION TECHNOLOGY PROGRAMMER ANALYST, EXP/PRN	149,331.46	20,088.04	-		1,744.26	
		ELEC TRANSMISSION & DISTRIBUTION MAINTNCE & CONSTR ENGR, JRNY/SR GAS ENGR, CONSTR & OPS GAS CONTRACT SPECIALIST, EXP/PRIN	131,058.00 111,192.95	14,547.70 16.054.35	-	18,806.52	3,709.09	
		GENERATION INSTRUCTOR	124.789.64	13,216,37		5.510.17	165.24	
		GENERATION SUPERVISOR	157,893.36	23,410.07	=	11,251.55	22,784.74	
		HUMAN RESOURCES SUPERVISOR SAFETY AND SHARED SERVICES SOURCING OTY INSPECTION ENGINEER, EXP/PRIN	40,496.43 134,617.38	25,062.44 14,267.48	÷	8,098.86 3,267.20	931.10 36,115.84	
		GAS ENGR, CONSTR & OPS GAS RESERVOIR SPECIALIST, EXPERT	134,617.38	14,267.48		26.792.21	30,113.84 2.154.26	
		GAS EXECUTIVE ASSISTANT	127,406.88	23,577.93	-	34,648.81	31.52	
		ELEC TRANSMISSION & DISTRIBUTION SUPERVISOR	138,641.36		-	26,632.41		
		ENERGY POLICY & PROCUREMENT SPECIALIST, EXPERT INFORMATION TECHNOLOGY TELECOMMUNICATIONS ENGINEER-ESC	126,505.80 129,040.00	16,677.41 18.873.16	-	8,906.44 992.96	575.27 1.321.37	
		GENERATION (NUC) EMERGENCY PLANNING COORD-ESC/ SR	127,698.00	13,951.26	-	600.00	3,436.28	
		GAS ENGR, CONSTR & OPS SUPERVISOR	125,883.04	16,038.57	-	52,127.82	766.88	
		CUSTOMER CARE SENIOR MANAGER GAS ENGR, CONSTR & OPS GAS FIMP ENGINEER, EXP/PRIN	164,922.66 152.746.84	31,650.84 19,259.45	14,960.05	4,283.72 11,137.60	11,855.20 424.23	
		CORP SVCS/STRATEGY PRINCIPAL	152,740.84	26.193.94	= =	25.00	165.03	
		GENERATION SPECIALIST-ESC JRNY/SR	126,696.00	14,669.72	-	2,070.94	22,652.88	
		GENERATION PLANNER - ESC	130,564.11	-	-	11,790.81	-	
		GENERATION (NUC) ENGINEER - ESC GAS ENGR, CONSTR & OPS SUPERVISOR	144,958.00 83 301 00	16,352.80 17,418.34	-	12,576.83 17,250.51	115.11	
		GAS ENGR, CONSTR & OPS SUPERVISOR	70,787.91	-	-	4,274.03	3,334.07	
		FINANCE AND RISK BUSINESS FINANCE ANALYST, PRINCIPAL	148,185.16	25,878.96	3,597.86	6,100.00	631.98	
		ELEC TRANSMISSION & DISTRIBUTION SENIOR DESIGN ENGINEER GENERAL COUNSEL CHIEF COUNSEL	128,271.20 131.243.89	69.630.66	130.065.55	4,432.16 362.24	228.68	
		HUMAN RESOURCES TECHNICAL TRAINING INSTRUCTOR	138,555,52	14 241 35	130,003.33	15.148.53	228.08	
		ELEC TRANSMISSION & DISTRIBUTION DIRECTOR/CHIEF	157,351.73	38,237.70	-	16,602.30	9,430.85	
		ELEC TRANSMISSION & DISTRIBUTION INDUSTRIAL POWER ENGINEER	133,330.56		-	6,421.35		
		GAS ENGR, CONSTR & OPS MANAGER ELEC TRANSMISSION & DISTRIBUTION SUPERVISOR	168,680.70 150,661.00	32,620.06 24,777.07	-	49,331.49	3,662.49 11.243.08	
		GAS ENGR, CONSTR & OPS BUSINESS SYSTEM SPECIALIST, SR/EXP	77,625.00	-	-	34,630.57	-	
		ELEC TRANSMISSION & DISTRIBUTION SENIOR MANAGER	195,116.16	37,902.95	28,829.36	2,944.68	13,459.26	
		GAS ENGR, CONSTR & OPS WORKSTREAM PROGRAM SPECIALIST, EXPERT FINANCE AND RISK MANAGER	123,809.48 143,079.02	24.861.82	-	8,000.00	129.00 3,162.04	
		GENERATION SUPERVISOR	159,088,00	11.501.58	= =	39,218.38	3,102.04	
		INFORMATION TECHNOLOGY APPLICATION SUPPORT ANALYST	122,349.86	7,351.84	€	24,104.65	119.99	
		ELEC TRANSMISSION & DISTRIBUTION OPERATIONS SYSTEMS ENGINEER, EXP/PRIN	140,984.80	16,424.72	÷	-	1,111.25	
		GAS ENGR, CONSTR & OPS SUPERVISOR ENERGY POLICY & PROCUREMENT MANAGER	133,127.00 142,562.00	12,316.77 25,144.68	6,755.56	1,000.00	981.09 563.46	
		GAS ENGR, CONSTR & OPS SPECIALIST, SR/EXP	138,878.86	14,831.40	-	15,111.40	3,441.94	
		GAS ENGR, CONSTR & OPS BUSINESS OPERATIONS SPECIALIST, EXPERT	135,300.00	15,942.70	-	253.84	278.42	
		CUSTOMER CARE DIRECTOR/CHIEF SAFETY AND SHARED SERVICES SOURCING OTY INSPECTION ENGINEER, EXP/PRIN	214,494.46 138,102.38	53,847.59 14.443.91	157,328.50	4,183.40 444.00	9,086.36 30.583.16	
		GAS ENGR, CONSTR & OPS SUPERVISOR	127,009.50	17,074,48	= = =	29,229.14	30,583.16	
		GENERATION HH (NUC) PROJECT MANAGER - ESC	136,357.50	-	-	42,793.71	-	
		GAS ENGR, CONSTR & OPS BUSINESS PROCESS ANALYST, EXPERT ENERGY POLICY & PROCLIFEMENT MANAGER	145,335.80 166,217.84	8,770.62	-	29,985.68 1.184.46	35,221.52 2.505.07	
		ENERGY POLICY & PROCUREMENT MANAGER ELEC TRANSMISSION & DISTRIBUTION PROTECTION ENGINEER, SR	166,217.84 106,388.15	29,316.93	- -	1,184.46 9,021.00	2,505.07 75.60	
		CUSTOMER CARE CUSTOMER RELATIONSHIP MANAGER, EXP/PRIN	126,073.70	16,215.85	-	8,025.00	9,861.35	
		ELEC TRANSMISSION & DISTRIBUTION ELECTRIC STDS ENGINEER, JRNY/SR	129,049.53	13,830.56	-	9,808.35	8,541.95	
		INFORMATION TECHNOLOGY SENIOR MANAGER ELEC TRANSMISSION & DISTRIBUTION BUSINESS SYSTEM SPECIALIST, EXPERT	160,691.14 148.169.04	29,687.66 17.435.21	11,235.00	1,000.00 4,225.00	9,995.03 20.696.98	
		INFORMATION TECHNOLOGY ARCHITECT, EXP/PRIN	76,125.00	17,433.21		4,225.00 5,056.70	20,096.98	
		GENERATION SUPERVISOR	143,855.36	20,396.77	-	43,336.89	50.50	
		ENERGY POLICY & PROCUREMENT GAS TRADER, SR/EXP	129,325.09	15,679.10	-	2,192.16	2,166.57	

LAST NAME INIT		BASE COMPENSATION PAYMENTS (1)	INCENTIVE PAYMENTS (2)	LONG TERM INCENTIVE PROGRAM PAYMENTS (3)	OTHER PAYMENTS (4)	EXPENSE REIMBURSEMENTS (5)	NOTES
	ETHICS & COMPLIANCE, PRIN/MGR ELEC TRANSMISSION & DISTRIBUTION BUSINESS ANALYST. EXPERT	126,216.70 123,707,89	20,666.18 13,907.10	-	1,480.71 5.753.98	4,374.65	
	SAFETY AND SHARED SERVICES CATEGORY LEADER, EXPERT	131,853.66	14,118.51	-	4,479.84	-	
	ELEC TRANSMISSION & DISTRIBUTION SUPERVISOR	129,926.80	21,022.67	-	37,560.58	14,019.34	
	ELEC TRANSMISSION & DISTRIBUTION SUPERVISOR CORP SVCS/STRATEGY DIRECTOR/CHIEF	144,016.80 187,813.51	22,211.42 32,291.61	29 456 56	28,946.68 1,800.00	19,292.06 4,583.95	(6)
	GAS ENGR, CONSTR & OPS MANAGER	141,601.14	24,588.34	4,700.43	4,500.00	2,667.99	(0)
	ELEC TRANSMISSION & DISTRIBUTION SUPERVISOR	129,543.04 139,781.98	17,455.91	=	39,849.28 53,715.53	1,335.89 12,995.56	
	ELEC TRANSMISSION & DISTRIBUTION SUPERVISOR ELEC TRANSMISSION & DISTRIBUTION INDUSTRIAL POWER ENGINEER	139,781.98	19,473.72		53,/15.53 13,612.30	12,995.56 7,787.40	
	CUSTOMER CARE DIRECTOR/CHIEF	175,061.46	39,221.15	14,960.05	5,388.28	15,249.45	
	GENERATION SUPERVISOR CUSTOMER CARE ENERGY CENTER TECH SPECIALIST, EXPERT	146,314.86 126,698,14	24,980.53 15,000.34	=	25,658.07 34,755.92	6,547.86 61.56	
	GENERATION PRJ ENGINEER-ESC. SR	120,098.14	15,000.34	= = = = = = = = = = = = = = = = = = =	1,234.69	447.96	
	ELEC TRANSMISSION & DISTRIBUTION INDUSTRIAL POWER ENGINEER	132,400.77	· -	-	23,113.95	662.98	
	GENERATION DIRECTOR/CHIEF GAS ENGR, CONSTR & OPS MANAGER	205,833.34 175,913.70	46,282.89 30,248.94	64,165.57 1,450.75	7,500.00 1,000.00	28,135.44 3,933.16	
	GAS ENGR, CONSTR & OPS MANAGER GAS ENGR, CONSTR & OPS MANAGER	162,017.28	29,188.63	1,430.73	600.00	6,630.23	
	INFORMATION TECHNOLOGY PLANNING ANALYST, EXPERT	71,496.23	-	-	-	920.00	
	SAFETY AND SHARED SERVICES LAND PLANNER, SENIOR GAS ENGR, CONSTR & OPS WORKSTREAM PROGRAM SPECIALIST, PRINCIPAL	125,428.00 126.111.34	13,831.99 23,617,23	-	17,980.05	1,729.97 388.48	
	INFORMATION TECHNOLOGY MANAGER	170,841.66	18,157.93	- -	3,900.00	277.94	
	INFORMATION TECHNOLOGY DIRECTOR/CHIEF	195,393.00	39,616.64	32,906.02	=	6,364.88	
	ELEC TRANSMISSION & DISTRIBUTION ELECTRIC DISTRIBUTION ENGINEER REGULATORY AFFAIRS SUPV/MANAGER	136,668.00 157,740.54	17,908.22 27,397.67	-	328.50 6.409.96	1,692.38 4,285.26	
	GAS ENGR. CONSTR & OPS MANAGER	169,812.49	15,889.79	- -	13,586.48	4,283.20	
	GENERATION (NUC) MAINTENANCE COORD/ SR/ ADVSNG- ESC	31,197.47	15,539.88	-	256.62	-	
	ELEC TRANSMISSION & DISTRIBUTION PROJECT MANAGER ESC, SR SAFETY AND SHARED SERVICES MANAGER	152,432.00 150,675.00	18,018.75 24,161.34	-	888.36 4,273.03	4,950.46 9,302.90	
	INFORMATION TECHNOLOGY PROGRAMMER ANALYST, EXP/PRN	132,708.14	15,648.41	- -	25.00	1,447.52	
	HUMAN RESOURCES BUSINESS ANALYST, PRINCIPAL	134,480.06	16,466.01	25.250	25.00	6,848.40	
	ELEC TRANSMISSION & DISTRIBUTION MANAGER INFORMATION TECHNOLOGY PROGRAMMER ANALYST, SENIOR	177,378.96 128 379 64	33,351.95 16,564.14	27,378.61	9,614.92 50.00	8,649.64 75.00	
	INFORMATION TECHNOLOGY MANAGER	176,215.14	34,161.66	2,901.50	1,783.73	3,380.29	
	ELEC TRANSMISSION & DISTRIBUTION BUSINESS ANALYST, PRINCIPAL	160,344.16	37,364.44	2,147.11	15,992.23 2,800.00	8,509.23 2,672.37	
	INFORMATION TECHNOLOGY SUPERVISOR INFORMATION TECHNOLOGY SUPERVISOR	133,726.70 125.558.34	19,351.30 9,380.86	-	2,800.00 500.00	2,672.37 4.707.56	
	ENERGY POLICY & PROCUREMENT DIRECTOR/CHIEF	223,006.00	56,908.01	120,744.30	-	15,179.96	
	CUSTOMER CARE SENIOR MANAGER	141,750.00	27,312.83	-	3,024.99	4,698.24 238.23	
	INFORMATION TECHNOLOGY SOLUTIONS ENGINEER, SR/EXP/PRIN ELEC TRANSMISSION & DISTRIBUTION SYSTEMS DISPATCHER, SENIOR	128,611.96 90,727.82	22,792.89 21,985.64	- -	651.67 173,931.21	238.23 3,442.44	
	INFORMATION TECHNOLOGY SYSTEMS ENGINEER, EXP/PRN	120,236.64	13,621.45	=	100.00	1,938.63	
	EXTERNAL AFFAIRS & PUBLIC POLICY MANAGER ELEC TRANSMISSION & DISTRIBUTION SUPERVISOR	144,506.70 131.373.50	27,934.26 18 636.45	11,742.36	8,067.83	7,065.80 5,734.74	
	INFORMATION TECHNOLOGY PLANNING ANALYST, PRINCIPAL	162.094.20	29,949.61	= =	6,687.56	5,734.74 875.00	
	CUSTOMER CARE BUSINESS ANALYST, EXP/PRIN	113,987.84	16,047.38	Ē	1,365.87	2,054.57	
	ENERGY POLICY & PROCUREMENT MARKET DESIGN ANALYST REGULATORY AFFAIRS REVENUE REQUIREMENTS ANALYST, EXP/PRIN	166,395.86 130,731.66	26,780.08 12,219.87	Ē	1,168.98 2,303.72	419.85	
	CUSTOMER CARE BUSINESS ANALYST, EXP/PRIN	10.613.67	15,431.06	= = = = = = = = = = = = = = = = = = =	18,517.20	-	
	GENERATION (NUC) ENGINEER, PRINCIPAL - ESC	167,688.00	26,835.11	-	14,179.88	3,156.62	
	CUSTOMER CARE MANAGER HUMAN RESOURCES LABOR RELATIONS, PRINCIPAL	170,283.84 145,423.36	32,411.60 24.544.63	-	3,109.40 10.00	1,788.71 4.687.59	
	ELEC TRANSMISSION & DISTRIBUTION PROJECT MGR ESC, SR CNSLTNG	165,286.00	23,108.24	- -	35,053.68	4,085.49	
	ELEC TRANSMISSION & DISTRIBUTION PRINCIPAL	160,617.96	27,312.34	6,631.03	6,825.48	6,546.90	
	GENERATION (NUC) ENGINEER - ESC GAS ENGR, CONSTR & OPS WORKSTREAM PROGRAM SPECIALIST, PRINCIPAL	144,958.00 128 301 24	16,403.40 21,037,96	-	10,880.11	360.36	
	INFORMATION TECHNOLOGY BUSINESS ANALYST, EXPERT	143,639.80	18,474.56		-	156.30	
	GAS ENGR, CONSTR & OPS SUPERVISOR	150,600.34	23,183.05	aa	3,279.30	894.52	
	GENERATION DIRECTOR/CHIEF GENERATION (NUC) ENGINEER - ESC	201,974.33 151.812.00	43,917.76 17,579.33	32,558.89	7,500.00 11,439.64	525.87 4.133.36	
	SAFETY AND SHARED SERVICES CULTURAL RESOURCE SPECIALIST	126,360.00	14,631.08	-	10,180.93	4,047.83	
	ELEC TRANSMISSION & DISTRIBUTION ELECTRIC CREW FOREMAN	123,880.55	22,453,65	-	63,148.11	-	
	GENERATION SUPERVISOR HUMAN RESOURCES MANAGER	157,719.21 96,882.40	22,453.65 28,970.95	6,626.55	39,042.23 16,259.43	2.394.17	
	GENERATION SUPERVISOR	151,160.09	5,840.81	-	28,454.65	6,653.81	
	ELEC TRANSMISSION & DISTRIBUTION SUPERVISOR	137,065.50	19,576.15	-	19,514.00	4,100.09	
	EXTERNAL AFFAIRS & PUBLIC POLICY MANAGER ELEC TRANSMISSION & DISTRIBUTION SYSTEMS DISPATCHER, SENIOR	124,277.17 90.445.31	8,070.96 16,645.90	- -	177.88 181.013.21	1,310.42 2,508.56	
	SAFETY AND SHARED SERVICES MANAGER	127,043.80	17,704.66	-	1,300.00	9,735.39	
	ELEC TRANSMISSION & DISTRIBUTION BUSINESS PROJECT MANAGER, EXP/PRIN	151,142.96	30,559.27	5,968.06	4,737.84	10,134.85	
	SAFETY AND SHARED SERVICES SAFETY PROG/PROJ MANAGER, SR/PRINCIPAL GENERATION PRJ ENGINEER-ESC, SR	125,564.50 140,904.00	7,842.68 17,600.17	- -	13,639.84 8,616.20	2,411.21 3,163.77	
	ELEC TRANSMISSION & DISTRIBUTION COMPLIANCE SPECIALIST, JRNY/SR	128,917.79	=	-	24,992.36	=	
	ELEC TRANSMISSION & DISTRIBUTION COMPLIANCE SPECIALIST, EXP/PRIN HUMAN RESOURCES DIRECTOR/CHIEF	142,262.00 126,458.36	16,910.00 31,291.66	8,960.70	1,250.00 1,525.00	780.82 2.246.04	
	HUMAN RESOURCES DIRECTOR/CHIEF ELEC TRANSMISSION & DISTRIBUTION SUPERVISOR	126,458.36 135,646.80	31,291.66 19,793.80	8,960.70	20,716.95	2,246.04 4,716.93	
	ELEC TRANSMISSION & DISTRIBUTION LEAD SYSTEM OPERATOR	127,764.48	-		47,701.56	383.06	
	INFORMATION TECHNOLOGY SENIOR MANAGER	158,866.47	12,401.49	9 207 21	2,896.72	769.06	
	ELEC TRANSMISSION & DISTRIBUTION MANAGER GENERATION DCPP (NUC) ENGINEER - ESC	175,039.54 129.084.00	35,262.01 8.822.26	8,206.31	1,500.00 13,721.39	7,015.52 2,142.68	
	CUSTOMER CARE SENIOR MANAGER	156,920.30	27,856.70	14,960.05	2,436.41	8,462.73	
	ELEC TRANSMISSION & DISTRIBUTION SUPERVISOR	124,785.66	17,621.23	-	16,051.15	2,010.96	
	INFORMATION TECHNOLOGY SUPERVISOR GENERATION SUPERVISOR	149,018.67 157,719.19	10,899.32 22,453.65	- -	100.00 43,697.30	8,033.54	
	EXT AFFAIRS AND PUBLIC POLICY REPR, EXP/PRIN/MGR	146,680.66	30,276.56	2,901.50	6,317.12	1,059.85	
	HUMAN RESOURCES MANAGER GAS ENGR, CONSTR & OPS PROJECT MANAGER ESC, SR	138,153.64 152,970.00	26,695.72 20,058.80	2,147.11	1,579.28 3.268.06	4,392.49 6,543.12	
	INFORMATION TECHNOLOGY PRODUCT SPECIALIST, SR/EXP	146,264.64	20,439.06	- -	11,537.50	6,308.99	
	ELEC TRANSMISSION & DISTRIBUTION MANAGER	183,593.46	30,932.95	-	1,500.00	694.25	
	INFORMATION TECHNOLOGY PROGRAMMER ANALYST, EXP/PRN INFORMATION TECHNOLOGY BUSINESS SPECIALIST, EXPERT	146,522.96 162.181.36	17,430.32 28,425,44	- -	2,208.00 8,986.04	4.083.88	
	, 441	102,101.00	20,720.44		0,700.07	4,003.00	

LAST NAME	INITIALS	OCCUPATION	BASE COMPENSATION PAYMENTS (1)	INCENTIVE PAYMENTS (2)	LONG TERM INCENTIVE PROGRAM PAYMENTS (3)	OTHER PAYMENTS (4)	EXPENSE REIMBURSEMENTS (5)	NOTES
		ELEC TRANSMISSION & DISTRIBUTION ELECTRIC DISTRIBUTION ENGINEER CUSTOMER CARE SENIOR MANAGER	136,668.00 194,472.00	15,824.69 17,692.43	15,997.59	1,051.20 25,953.16	294.11 13.807.16	
		CUSTOMER CARE SENIOR MANAGER CUSTOMER CARE ELECTRIC METERING ENGINEER, SR ADVG-ESC	156,964.00	17,858.41	13,997.39	75.00	2,005.66	
		ELEC TRANSMISSION & DISTRIBUTION ELECTRIC DISTRIBUTION ENGINEER	136,668.00	15,723.79	-	=	=	
		INFORMATION TECHNOLOGY SYSTEMS ADMINISTRATOR, SR/EXP INFORMATION TECHNOLOGY NETWORK SPECIALIST, SENIOR	126,323.93 128,982.91	15,432.27 15,310.82		17,871.60 13,263.87	1,091.92 1,867.66	
		INFORMATION TECHNOLOGY MANAGER	122,757.73	19,163.63	-	16,550.00	5,279.49	
		INFORMATION TECHNOLOGY PROJECT MANAGER, PRINCIPAL	175,401.20 141.102.30	28,502.12 19.060.42	2,147.11	5,252.11 4.141.13	19,649.18	
		INFORMATION TECHNOLOGY DATABASE ANALYST INFORMATION TECHNOLOGY BUSINESS ANALYST, EXPERT	133,777.36	14,346.96		1,733.02	1,674.00	
		INFORMATION TECHNOLOGY ANALYST, SR/EXP/PRIN	126,221.46	14,807.32	-	=	=	
		CUSTOMER CARE SUPERVISOR INFORMATION TECHNOLOGY NETWORK SPECIALIST, EXPERT	150,814.68 142.895.52	21,032.75 18.022.25	-	3,126.00 22,578.09	7,599.17 5,991.92	
		INFORMATION TECHNOLOGY NETWORK SPECIALIST, EXPERT INFORMATION TECHNOLOGY DIRECTOR/CHIEF	206.865.34	54.737.98	84,473.76	18.431.56	14.029.56	
		GAS ENGR, CONSTR & OPS SUPERVISOR	127,825.30	16,479.60	-	2,368.92	680.64	
		FINANCE AND RISK SENIOR MANAGER CUSTOMER CARE STRATEGIC ANALYST, EXP/PRIN	200,000.04 138.072.14	28,397.68	-	3,025.00	7,770.52 2.892.95	
		SAFETY AND SHARED SERVICES MANAGER	158,875.04	14,361.99		3,557.45	10,299.97	
		ELEC TRANSMISSION & DISTRIBUTION ELECTRIC STDS ENGINEER, JRNY/SR	152,970.00	21,007.87	-	1,773.60	4,243.32	
		SAFETY AND SHARED SERVICES PROGRAM MANAGER, EXP/PRIN INFORMATION TECHNOLOGY DIRECTOR/CHIEF	124,271.90 188,402.52	23,995.74 39,894.79	42,819.35	8,006.76 100.00	475.57 7.951.40	
		GAS ENGR, CONSTR & OPS SUPERVISOR	132,846.00	16,958.91	42,619.33	17,321.27	2,581.80	
		REGULATORY AFFAIRS RATE ANALYST, PRINCIPAL	142,717.32 125,800,84	19,773.90 23,922.84	-	2,000.00 3.438.92	8 152 87	
		CUSTOMER CARE MANAGER ENTERPRISE PROGRAMS SENIOR MANAGER	125,800.84 182,931.00	23,922.84 33,941.22	7,136.50 5,803.00	3,438.92 15,156.14	8,152.87 5,704.70	
		GAS ENGR, CONSTR & OPS GAS IM ENGINEER, SENIOR	129,100.58	13,470.41	-	1,500.00	7,023.29	
		GENERATION DCPP GEOSCIENCES CONSULTANT, PRINCIPAL	177,990.86	30,914.99 25,379.95	2,147.11	3,993.25	12,092.77	
		INFORMATION TECHNOLOGY NETWORK SPECIALIST, EXPERT ELEC TRANSMISSION & DISTRIBUTION RAP ENGINEER, EXPERT	132,948.33 148,726.34	25,379.95 15,944.71	-	46,106.68	7,220.02 350.06	
		HUMAN RESOURCES MANAGER	36,583.46	27,156.03	-	6,993.40	38.94	
		ELEC TRANSMISSION & DISTRIBUTION SUPERVISOR GENERATION PLANNER - ESC	133,317.70 140,323.06	9,611.34	÷	5,961.96 31.197.44	18,465.59	
		SAFETY AND SHARED SERVICES SAFETY SPECIALIST, SENIOR	137,000.05	24.367.25		8,869.44	20.760.02	
		GAS ENGR, CONSTR & OPS MANAGER	154,324.20	26,332.24	-		8,206.59	
		FINANCE AND RISK ACCOUNTING ANALYST, PRINCIPAL INFORMATION TECHNOLOGY SUPERVISOR	140,000.04 137,250.00	20,522.99 7.714.72	÷	125.00	2,723.21 864.21	
		ELEC TRANSMISSION & DISTRIBUTION SUPERVISOR	153,999.96	24,774.32		20,064.01	4,474.42	
		EXTERNAL AFFAIRS & PUBLIC POLICY MANAGER	107,379.04	20,741.34	5,206.95	-	9,776.64	
		GAS ENGR, CONSTR & OPS GAS DISTRIBUTION ENGINEER, SR/EXP GAS ENGR, CONSTR & OPS SUPERVISOR	127,840.46 127,015.34	14,191.04 17,915.88		1,000.00	718.04 10,714.68	
		CUSTOMER CARE SENIOR MANAGER	171,582.96	30,386.26	35,086.94	-	9,017.66	
		INFORMATION TECHNOLOGY MANAGER ELEC TRANSMISSION & DISTRIBUTION SUPERVISOR	162,347.36 131,188.46	27,446.18 18,525.49	9,157.05	1,376.28 9,891.73	459.21 2,678.67	
		ELEC TRANSMISSION & DISTRIBUTION SUPERVISOR ELEC TRANSMISSION & DISTRIBUTION PROTECTION ENGINEER EXP/PRIN	131,188.46	18,525.49 14,408.28		9,891.73 10.700.94	2,6/8.6/ 7.327.21	
		ELEC TRANSMISSION & DISTRIBUTION MANAGER	164,333.30	22,222.61	÷		1,328.16	
		ELEC TRANSMISSION & DISTRIBUTION ELECTRIC DISTRIBUTION ENGINEER ELEC TRANSMISSION & DISTRIBUTION MANAGER	136,668.00 174,405.80	15,839.35 33,674.60	8,960.70	5,081.14	205.18 9,592.00	
		FINANCE AND RISK MANAGER	144,195.70	25,556.30	8,900.70	1,500.00	288.16	
		ELEC TRANSMISSION & DISTRIBUTION ELECTRIC PROCESS ENGINEER, PRINCIPAL	159,023.46	26,850.83		125.00	27,359.41	
		GENERATION DIRECTOR/CHIEF ELEC TRANSMISSION & DISTRIBUTION ELECTRIC DISTRIBUTION ENGINEER	196,328.20 136.668.00	35,511.88 15.865.88	11,473.22	1.412.55	12,233.81	
		GENERATION SUPERVISOR	150,166.40	24,746.03	-	1,049.05	20,376.28	
		ELEC TRANSMISSION & DISTRIBUTION OPERATIONS SYSTEMS ENGINEER, EXP/PRIN EXTERNAL AFFAIRS & PUBLIC POLICY GOVERNMENT RELATIONS REPR, SR/EXP/PRIN	126,690.00 133,590.46	14,220.65 15.062.61	-	=	6,204.71 23.290.26	
		INFORMATION TECHNOLOGY BUSINESS ANALYST, SR/EXP	133,590.46	15,062.61	-	157.93	23,290.26 8,740.63	
		GENERAL COUNSEL MANAGING COUNSEL	153,428.80	90,331.51	145,171.39	1,419.86	3,015.66	
		ELEC TRANSMISSION & DISTRIBUTION SUPERVISOR CUSTOMER CARE BUSINESS ANALYST, EXP/PRIN	128,057.40 136,260.64	17,196.36 18,906.53	÷	24,793.54 3,400.56	7,546.78 440.57	
		HUMAN RESOURCES LABOR RELATIONS SPECIALIST, SR/EXP	125,029.20	16,054.36	-	924.36	5,306.45	
		INFORMATION TECHNOLOGY PROGRAMMER ANALYST, SENIOR	140,461.84	18,167.74	-	6,000.00	1,199.00	
		INFORMATION TECHNOLOGY SYSTEMS ENGINEER, EXP/PRN ELEC TRANSMISSION & DISTRIBUTION SUPERVISOR	169,267.64 139,783,96	23,008.54		90.00	934.00 1.450.14	
		GAS ENGR, CONSTR & OPS MANAGER	14,117.25	29,555.81	4,352.25	23,536.16	-	
		GAS ENGR, CONSTR & OPS SUPERVISOR INFORMATION TECHNOLOGY NETWORK SPECIALIST, EXPERT	133,658.54 128,140.50	18,018.88 21,867.16	-	17,354.00 20,905.85	6,260.55	
		EXTERNAL AFFAIRS & PUBLIC POLICY COMMUNICATIONS REP, PRINCIPAL	142,485.16	29,795.44	2,901.50	20,905.85	1,340.71	
		INFORMATION TECHNOLOGY PROGRAMMER ANALYST, EXP/PRN	149,465.96	16,313.73	-	2,000.00	1	
		GENERATION SUPERVISOR ELEC TRANSMISSION & DISTRIBUTION MANAGER	156,078.34 167,835,54	22,022.88 18,200.97	-	33,292.56 1,650.00	7 593 88	
		GAS ENGR, CONSTR & OPS MANAGER	76,258.21	· -	-	45,510.53	9,424.06	
		CUSTOMER CARE PRINCIPAL	125,009.04 147,446.04	7,560.98 16.392.02	-	1,828.72 5,799.60	2,607.11 5.040.67	
		GAS ENGR, CONSTR & OPS BUSINESS OPERATIONS SPECIALIST, EXPERT HUMAN RESOURCES BENEFITS ADMIN ANALYST/DES ANALYST	147,446.04	28.827.59	1,450.75	1,579.28	1,016.92	
		GENERATION PRJ ENGINEER-ESC, SR	11,889.00	18,711.71	· -	3,086.55	35.61	
		SAFETY AND SHARED SERVICES CRE PROGRAM MANAGER, PRINCIPAL GENERATION NUC OPERATIONS INSTRUCTOR - LCNSE	75,297.62 153,750.00	16.231.74	-	5,000.00 24.606.40	650.68	
		CUSTOMER CARE MANAGER	139,847.30	25,633.15	-	2,102.40	2,607.74	
		ELEC TRANSMISSION & DISTRIBUTION SENIOR MANAGER	164,133.36	27,150.53	-	5,125.00	3,241.47	
		GENERATION (NUC) PERF IMPROVEMENT COORD-ESC GENERATION SUPERVISOR	126,719.20 150 989 16	23 226 02	-	20,420.66	6.39 9.143.86	
		GAS ENGR, CONSTR & OPS MANAGER	154,086.48	23,501.38	=	21,204.33	8,569.02	
		ELEC TRANSMISSION & DISTRIBUTION PROJECT MANAGER ESC, SR GAS CHIEF OF STAFF	147,084.00 141,703.50	16,316.30 28,426.32	13,328.98	28,776.95	4,696.24 1,210.65	
		GAS ENGR, CONSTR & OPS SUPERVISOR	139,951.84	20,341.85	13,328.98	8,668.45	4,267.24	
		ELEC TRANSMISSION & DISTRIBUTION SUPERVISOR	132,519.04	9,597.21		73,832.38		
		GENERATION MANAGER ELEC TRANSMISSION & DISTRIBUTION MANAGER	182,872.50 150.761.50	35,519.06 26,850.18	11,075.33 5,180.28	4,776.23	1,405.10 7,957.76	
		FINANCE AND RISK MANAGER	101,926.11	13,492.83	5,760.26	8,074.82	· -	
		INFORMATION TECHNOLOGY SUPERVISOR EXTERNAL AFFAIRS & PUBLIC POLICY DIRECTOR/CHIEF	135,195.06 187.825.34	15,873.18 33,270.87	32,554.41	50.00 99.794.36	8,302.18 6,945.67	
		ENTERPRISE PROGRAMS ANALYST, SR/PRINCIPAL	13,355.42	26,808.69	32,334.41	15,718.11		

LAST NAME	INITIALS	OCCUPATION	BASE COMPENSATION PAYMENTS (1)	INCENTIVE PAYMENTS (2)	LONG TERM INCENTIVE PROGRAM PAYMENTS (3)	OTHER PAYMENTS (4)	EXPENSE REIMBURSEMENTS (5)	NOTES
		ELEC TRANSMISSION & DISTRIBUTION MANAGER GAS ENGR. CONSTR. & OPS CONSTRUCTION MANAGER EXPERT	61,631.49 147,661.10	34,474.56 18,787.27	5,968.06	49,096.10	302.65	
		ELEC TRANSMISSION & DISTRIBUTION SUPERVISOR	135,999.96		-	16,505.06	2,007.06	
		EXTERNAL AFFAIRS & PUBLIC POLICY CUSTOMER CARE PROGRAM MKTG CUSTOMER CARE DIRECTOR/CHIEF	139,436.86 51,947.81	23,477.18 28,900.63	5,968.06 94,616.69	177.88 1.800.00	897.85	
		ELEC TRANSMISSION & DISTRIBUTION SUPERVISOR	10,986.67	19,160.45	94,010.09	12,802.76	- -	
		INFORMATION TECHNOLOGY BUSINESS ARCHITECT, SR/PRINCIPAL	164,211.00	26,668.52	-	-	2,489.81	
		INFORMATION TECHNOLOGY PROJECT MANAGER, EXPERT HUMAN RESOURCES LEADERSHIP DVLPMNT BUSN CONSULTANT	143,322.04 26.920.64	15,835.79	<u> </u>	=	1,864.12 60.44	
		INFORMATION TECHNOLOGY MANAGER	173,201.34	38,083.17	6,971.30	6,388.72	8,833.80	
		SAFETY AND SHARED SERVICES MANAGER GENERATION (NUC) ENGINEER - ESC	157,912.64 144,958.00	34,308.36 16,352.80	10,939.71	13,084.71 11,537.48	10,022.70 1,743.64	
		ELEC TRANSMISSION & DISTRIBUTION ELECTRIC DISTRIBUTION ENGINEER	121,305.16	14,209.59	Ţ.,	4,066.04	1,191.85	
		GENERATION INSTRUCTOR	135,804.14 132.257.36	16,926.66 22,811.33	-	47,579.17 1.778.72	8,757.34	
		CUSTOMER CARE PRODUCT MANAGER, SR/EXP/PRN SAFETY AND SHARED SERVICES MANAGER	1,620.64	7,826.01		13,926.90	6,589.51	
		FINANCE AND RISK MANAGER	120,484.05	29,922.53	4,352.25	1,563.15	17,213.29	
		ENTERPRISE PROGRAMS PROCESS IMPROVEMENT CONSULTANT, EXPERT CUSTOMER CARE MANAGER	124,116.18 153,948.50	17,411.75 27,746.69	-	50.00 1.526.76	7,460.57 4.155.19	
		ELEC BUSINESS AND PERFORMANCE MGMT BUSINESS PROJECT MANAGER, PRINCIPAL	137,055.16	25,401.96	-	5,528.72	2,049.02	
		ELEC TRANSMISSION & DISTRIBUTION SPECIALIST, SENIOR GAS ENGR, CONSTR & OPS GAS PROJECT PLANT ENGINEER, SR/PRN - ESC	123,029.20 129,274.00	20,193.44 14,306.38	=	49,145.22 13.827.44	13,704.50 19,659.13	
		EXTERNAL AFFAIRS & PUBLIC POLICY GOVERNMENT RELATIONS REPR, SR/EXP/PRIN	162,033.64	14,300.38	34,318.20	3,557.45	2,597.33	
		ELEC TRANSMISSION & DISTRIBUTION SUPERVISOR	127,185.66		· -	7,612.37	76.68	
		ELEC TRANSMISSION & DISTRIBUTION SUPERVISOR GAS ENGR, CONSTR & OPS GAS QUALIFICATION SPECIALIST, SENIOR	137,014.64 125,960,96	19,426.85 20,339.21		20,798.06 39,946.87	17,793.18 721.10	
		GAS ENGR, CONSTR & OPS GAS METHODS & PROCEDURES SPECIALIST, SR/EXP	126,757.70	14,297.64	Ţ.,	1,995.00	1,734.36	
		GAS ENGR, CONSTR & OPS GAS TRANSMISSION PRODUCT MANAGER, EXP/PRIN INFORMATION TECHNOLOGY CYBER THREAT SPECIALIST, SR/EXP/PRIN	165,598.54 177,733.36	28,393.66 35,574.61	2,920.54	50.00 3,307.56	168.96 1,626.98	
		ELEC TRANSMISSION & DISTRIBUTION ELECTRIC DISTRIBUTION ENGINEER	136,668.00	15,835.10		1,676.80	1,92.32	
		ELEC TRANSMISSION & DISTRIBUTION SUPERVISOR	146,557.20	20,747.39	-	121,821.33	7,605.90	
		ELEC TRANSMISSION & DISTRIBUTION COMPLIANCE SPECIALIST, JRNY/SR INFORMATION TECHNOLOGY SOLUTIONS ENGINEER, SR/EXP/PRIN	128,368.80 143.211.35	11,101.09 21,198.71	-	15,717.20 200.00	899.25	
		INFORMATION TECHNOLOGY SUPERVISOR	143,932.34	23,272.15	Ţ.,	-	2,195.00	
		ELEC TRANSMISSION & DISTRIBUTION MANAGER ELEC TRANSMISSION & DISTRIBUTION SUPERVISOR	175,409.04 47,039.00	32,668.47 20.814.81	5,822.04	11,139.32 16,173.35	975.24	
		CUSTOMER CARE PROGRAM MANAGER, SR/EXP/PRIN	123.737.38	13,597.46		13,557.00	3.282.90	
		INFORMATION TECHNOLOGY TECHNOLOGY ARCHITECT, SR/EXP	146,812.46	-	-	· -	4,004.84	
		GENERATION SUPERVISOR CUSTOMER CARE MANAGER	163,375.04 145.760.34	22,506.05 27,049.00	4 608 45	41,631.08 9.401.00	5,362.98 2.118.32	
		ENERGY POLICY & PROCUREMENT EPPA QUANTITATIVE ANALYST, SR/EXP/PRIN	140,024.00	33,052.55	12,788.09	12,866.48	3,973.50	
		GENERATION INSTRUCTOR	142,659.50 120.563.67	16,529.98 8,403.48	-	5,270.52 3,902.90	2,493.41 13,790.66	
		SAFETY AND SHARED SERVICES LAND CONSULTANT-LAND ACQUISITION, SR/EXP/PRIN GENERATION SPECIALIST/CONSULTANT	178,357,66	8,403.48 29,675.57		3,902.90 756.20	4,456.23	
		HUMAN RESOURCES CONSULTANT, JRNY/EXP/PRIN	150,908.80	26,779.45	18,306.47	4,536.80	=	
		GENERATION WORK METHODS & PROCEDURES SPECLST, EXP INFORMATION TECHNOLOGY PERFORMANCE IMPROVEMENT CONSULTANT, PRN	137,839.36 157,358.04	17,253.77 31,858.98		6,294.32	10,188.22 14,935.90	
		GENERATION HH GENERATION PLANNER - ESC	102,947.07	-	=	74,301.25	-	
		SAFETY AND SHARED SERVICES MANAGER HUMAN RESOURCES LEADERSHIP PROGRAM ASSOCIATE	161,017.84 95,178.81	30,889.17 15,115,14	=	2,743.64 8.665.84	5,221.22 2,615.74	
		GAS ENGR, CONSTR & OPS SUPERVISOR	133,046.16	21,406.50		0,003.64	1,474.78	
		GAS ENGR, CONSTR & OPS SUPERVISOR	156,934.84	21,198.52	-	1,414.23	4,616.37	
		HUMAN RESOURCES TECHNICAL TRAINING INSTRUCTOR SAFETY AND SHARED SERVICES SUPERVISOR	147,362.77 125.518.96	19,653.59 14,631.08		16,979.11 12.069.78	10,365.13 23,281,64	
		ELEC TRANSMISSION & DISTRIBUTION MANAGER	134,892.64	26,296.91	=	16,684.18	8,727.87	
		CUSTOMER CARE ELECTRIC METERING ENGINEER, SR ADVG-ESC ELEC TRANSMISSION & DISTRIBUTION TRANSMISSION PROJECT DEV SPECIALIST, PRN	154,964.00 167,446.20	17,089.15 29,688.72	=	265.54	5,517.81 3,030.25	
		GENERATION DCPP GEOSCIENCES CONSULTANT, PRINCIPAL	174,109.70	29,338.32	-	2,974.32	4,606.75	
		REGULATORY AFFAIRS DIRECTOR/CHIEF	188,335.36 129,645.86	44,540.99 14,837.66	59,015.04	=	4,502.01 1.189.42	
		INFORMATION TECHNOLOGY PRODUCT SPECIALIST, SR/EXP INFORMATION TECHNOLOGY APPLICATION SUPPORT ANALYST	129,645.86 129,378.27	14,837.66 15,258.56		250.00	1,189.42	
		INFORMATION TECHNOLOGY MANAGER	133,397.49	7,399.36	-	416.20	2,412.67	
		ELEC TRANSMISSION & DISTRIBUTION SUPERVISOR ELEC TRANSMISSION & DISTRIBUTION SUPERVISOR	142,315.28 142,332.36	11,972.86	- -	60,775.93 27,012.80	548.20 6,297.18	
		INFORMATION TECHNOLOGY PROGRAMMER ANALYST, EXP/PRN	60,416.65	-	- -	10,000.00	5,277.10	
		ELEC TRANSMISSION & DISTRIBUTION SUPERVISOR ELEC TRANSMISSION & DISTRIBUTION SUBSTATION ENGINEER-PRJ ENGG	137,875.54 125,022.00	9,985.11 13,795.50	=	28,142.36 4.140.16	1,968.67	
		ELEC TRANSMISSION & DISTRIBUTION SUPERVISOR	138,200.84	18,706.00	- -	4,140.10	20,322.94	
		GENERATION ELECTRIC PROGRAM MANAGER, EXPERT	152,851.40 141,040.04	24.256.10	-	24,284.68 1.098.07	8,751.82	
		ELEC BUSINESS AND PERFORMANCE MGMT PRINCIPAL ENERGY POLICY & PROCUREMENT ENERGY POLICY & PLANNING ANALYST, EXP/PRN	141,040.04	24,256.18 19,786.93		7,198.40	10,985.53	
		CUSTOMER CARE BUSINESS ANALYST, EXP/PRIN	145,872.84	25,815.45	3,725.05	5,110.60	60.42	
		HUMAN RESOURCES LEARNING STRATEGIST CUSTOMER CARE PRINCIPAL	127,480.80 136,558.86	24,618.69 24,212.27	-	25.00	648.37 1.840.46	
		INFORMATION TECHNOLOGY PRODUCT SPECIALIST, SR/EXP	140,682.86	15,836.17		3,149.78	3,549.49	
		FINANCE AND RISK ANALYST, EXP/PRIN ELEC TRANSMISSION & DISTRIBUTION TRANSM LINE ENGINEER-PRJ ENGG/SR	147,207.64 149,168.00	19,955.03 18,795.91	=	1,778.72 6,712.89	4,049.02	
		ELEC TRANSMISSION & DISTRIBUTION PROJECT MANAGER BSENGR-ESC	152,940.00	17,917.53	- -	10,522.20	2,740.78	
		SAFETY AND SHARED SERVICES ENVIRONMENTAL SCIENTIST, SENIOR - ESC	126,360.00	14,631.08	-	6,822.50	4,935.79	
		ENERGY POLICY & PROCUREMENT RENEWABLE ENERGY ANALYST, PRINCIPAL INFORMATION TECHNOLOGY SUPERVISOR	158,551.20 31,178.38	25,538.40 20,980.68	- -	4.556.71	422.79	
		GENERATION SUPERVISOR	145,301.66	25,135.13		25,277.79	1,657.33	
		SAFETY AND SHARED SERVICES DIRECTOR/CHIEF INFORMATION TECHNOLOGY MANAGER	178,226.70 162.432.96	40,415.76 30,245.18	17,943.80 19,408.83	1,313.00 7.372.99	12,077.11 13.440.65	
		FINANCE AND RISK MANAGER	137,080.35	25,874.26	19,408.83 3,597.86	12,335.00	1,488.45	
		CUSTOMER CARE MANAGER	148,295.64	28,426.30		8,431.56	1,512.75	
		GENERATION SUPERVISOR EXTERNAL AFFAIRS & PUBLIC POLICY GOVERNMENT RELATIONS REPR, SR/EXP/PRIN	154,546.20 156.203.30	21,912.57 27,490.51	-	2,905.23 2,368.92	3.818.18	
		SAFETY AND SHARED SERVICES TERRESTRIAL BIOLOGIST, SENIOR - ESC	126,360.00	16,571.93	- -	6,539.85	3,653.96	
		INFORMATION TECHNOLOGY PROGRAMMER ANALYST, SENIOR ELEC TRANSMISSION & DISTRIBUTION SUPERVISOR	128,631.96 126.814.34	15,548.14 19.525.02	-	3,473.06 9.086.20	19,082.86 10,089.21	
		LLC TRANSMISSION & DISTRIBUTION SUFERVISOR	120,014.34	19,323.02	=	2,000.20	10,089.21	

LAST NAME INITIALS	OCCUPATION	BASE COMPENSATION PAYMENTS (1)	INCENTIVE PAYMENTS (2)	LONG TERM INCENTIVE PROGRAM PAYMENTS (3)	OTHER PAYMENTS (4)	EXPENSE REIMBURSEMENTS (5) NO	OTES
	ELEC TRANSMISSION & DISTRIBUTION SENIOR DIRECTOR HUMAN RESOURCES SUPERVISOR	162,200.34 141.067.00	84,657.10 21,744.48	167,683.83	55,609.87	9,249.04 9,646.18	
	ELEC TRANSMISSION & DISTRIBUTION SUPERVISOR	136,555.84	21,744.48		18,416.65	2,742.12	
	CUSTOMER CARE DIRECTOR/CHIEF	139,913.52	26,142.93		1,307.74	12,285.03	
	INFORMATION TECHNOLOGY DIRECTOR/CHIEF INFORMATION TECHNOLOGY PROGRAMMER ANALYST, EXP/PRN	226,761.34 145,293.04	67,870.73 17,216.98	125,214.81	323.68	3,069.09 1,360.06	
	ELEC TRANSMISSION & DISTRIBUTION SUPERVISOR	121,568.04	12,683.06	-	2,202.96	4,566.98	
	ELEC TRANSMISSION & DISTRIBUTION SUPERVISOR INFORMATION TECHNOLOGY BUSINESS ANALYST, PRINCIPAL	38,313.51 160,607.70	22,272.57 31,360.79		52,282.58 11.713.47	2,619.54 6,691.63	
	ELEC TRANSMISSION & DISTRIBUTION PROJECT MANAGER ESC	128,237.18	19,923.18	-	20,307.41	5,916.31	
	ELEC TRANSMISSION & DISTRIBUTION WORK METHODS & PROCED SPCLIST/SR/EXP GENERATION SUPERVISOR	136,251.96 165,517.16	16,323.52 23,517.45	=	15,050.66 105,211.96	25,203.34	
	HUMAN RESOURCES DIRECTOR/CHIEF	192,371.70	43,186.59	75,426.33	11,964.25	5,155.29	
	ENERGY POLICY & PROCUREMENT SENIOR MANAGER ELEC BUSINESS AND PERFORMANCE MGMT SENIOR MANAGER	166,256.96 158 521 32	29,397.45 29,361.92	36,741.32	175.00 2.188.68	1,495.14 1,917.10	
	GENERATION ASSET STRATEGY ANALYST, PRN	132,747.96	29,361.92 17,511.53		2,188.08 50.00	1,917.10	
	GAS ENGR, CONSTR & OPS GAS TRANSMISSION ENGINEER, SENIOR	119,785.12	7,042.69	-	3,540.36	6,984.97	
	ENERGY POLICY & PROCUREMENT SUPER VISOR SAFETY AND SHARED SERVICES PRINCIPAL	137,655.76 127,126.28	17,820.45 15.543.25	- -	50.00 4.809.36	1,622.58 322.92	
	CUSTOMER CARE BUSINESS DEVELOPMENT MGR, EXP/PRIN	148,445.54	28,443.93	4,862.20	2,538.14	20,169.27	
	INFORMATION TECHNOLOGY MANAGER FINANCE AND RISK BUSINESS FINANCE ANALYST, EXPERT	155,000.00 74,891.81	25,119.56 19,420.63	÷	4,596.08 17,038.26	1,863.15	
	ELEC TRANSMISSION & DISTRIBUTION MANAGER	155,526.96	16,979.19	=	777.63	22,253.49	
	FINANCE AND RISK SENIOR MANAGER SAFETY AND SHARED SERVICES PRINCIPAL	182,029.66 21,358.00	36,801.76 14,720.77	=	25.00 13,995.94	5,265.06	
	GENERATION PLANT ENGINEER-ESC	63,190.50	17,560.73	- -	17,573.67	- -	
	INFORMATION TECHNOLOGY TECHNOLOGY ARCHITECT, SR/EXP	135,641.46	18,343.89	-	100.00	-	
	ELECTRIC PROJECT/PROGRAM MANAGER ELEC TRANSMISSION & DISTRIBUTION SUPERVISOR	37,805.80 140,809.94	14,624.51 25,278.54	= =	660.00 176,671.47	9,389.08	
	ELEC TRANSMISSION & DISTRIBUTION SUPERVISOR	155,664.58	11,062.94	=	-	228.77	
	ELEC TRANSMISSION & DISTRIBUTION SUPERVISOR GENERATION MANAGER	103,098.35 185,175.86	24,481.48 24,796.70	3,725.05	11,459.35 893.20	2,769.12 27.00	
	ELEC TRANSMISSION & DISTRIBUTION RAP ENGINEER, SENIOR	130,699.50	15,216.15	· -	202.93	1,076.73	
	GENERAL COUNSEL ATTORNEY ELEC TRANSMISSION & DISTRIBUTION FIELD TRAINING COORDINATOR, SR/EXP	202,606.00 110.671.93	67,115.48 16,766.35	80,597.58	10.666.72	2,709.00 2,896.90	
	REGULATORY AFFAIRS SUPV/MANAGER	174,530.70	27,839.38	12,690.23	12,908.56	599.89	
	GENERATION DIRECTOR/CHIEF GAS ENGR, CONSTR & OPS GAS SYSTEMS PERFORMANCE ANALYST, EXPERT	215,000.04 170,500.00	53,861.41 23,001.31	-	36,557.55 889.29	25,880.93 344.06	
	GENERATION HYDRO	170,300.00	23,001.31 15.965.75		13.222.82	5.779.77	
	CUSTOMER CARE SUPERVISOR	139,757.64	19,855.87	-	3,000.00	3,768.29	
	INFORMATION TECHNOLOGY PROGRAMMER ANALYST, SENIOR ELEC TRANSMISSION & DISTRIBUTION SUPERVISOR	129,790.84 132,717.10	14,473.66	-	4,177.26		
	ELEC TRANSMISSION & DISTRIBUTION BUSINESS SYSTEM SPECIALIST, EXPERT	82,329.55	=	-	35,776.72	3,697.30	
	INFORMATION TECHNOLOGY MANAGER GENERATION SUPERVISOR	154,901.30 160.128.00	27,280.27 19.218.00	1,450.75	1,525.00 13.810.24	2,055.68 1,583.52	
	INFORMATION TECHNOLOGY PROJECT MANAGER, SENIOR	141,106.38	15,718.94	-	1,500.00	1,448.84	
	SAFETY AND SHARED SERVICES SUPPLIER QUALITY/RESP SR/EXP/PRIN GAS ENGR, CONSTR & OPS BUSINESS OPERATIONS SPECIALIST, PRN	128,621.04 98.888.92	16,636.26	=	1,607.28 25.405.47	5,263.85	
	GENERATION SUPERVISOR	138,212.16	-	-	133,297.10	6,797.94	
	ELEC TRANSMISSION & DISTRIBUTION SUBSTATION ENGR-PRJ ENGG, SR	139,394.74	15,726.19 24.275.35	-	125.00	2,331.07 4.093.80	
	CUSTOMER CARE BUSINESS PROJECT MANAGER, SR/EXP/PRIN INFORMATION TECHNOLOGY SUPERVISOR	136,914.20 152,162.34	20,562.23	- -	9,046.94 500.00	4,093.80 1,351.41	
	SAFETY AND SHARED SERVICES DIRECTOR/CHIEF	187,108.34 195,338.14	47,222.65 64.445.05	49,761.74	-	13,869.29 473.23	
	GENERAL COUNSEL ATTORNEY ENERGY POLICY & PROCUREMENT DAY AHEAD ANALYST, SR/EXPERT	195,338.14 131,483.32	64,445.05 16,240.49	90,294.47	-	473.23 264.82	
	ELEC TRANSMISSION & DISTRIBUTION SPECIALIST, EXPERT	145,319.36	17,187.34	-	331.52	2,019.55	
	GAS ENGR, CONSTR & OPS GAS ENGINEER, SENIOR SAFETY AND SHARED SERVICES MANAGER	130,270.88 163,770.30	5,704.69 30.402.61	2,901.50	2,030.63 1.167.24	14.958.78	
	ELEC TRANSMISSION & DISTRIBUTION SUPERVISOR	131,648.84	17,739.74	2,701.30	18,135.53	2,924.20	
	SAFETY AND SHARED SERVICES FLEET ENGINEERING SPECIALIST, EXPERT GAS ENGR, CONSTR & OPS SUPERVISOR	132,135.66 136,027.60	15,676.25 20,573.65	=	1,329.39 9.105.66	4,707.17 27,204.25	
	INFORMATION TECHNOLOGY SUPERVISOR	136,649.50	21,217.94	- -	10,290.88	6,332.74	
	ENTERPRISE PROGRAMS PROCESS IMPROVEMENT CONSULTANT, PRN FINANCE AND RISK MANAGER	145,881.70 138.345.16	24,989.41 28.197.25	29,693.16	4,767.56 9.095.56	10,013.08 2,402.93	
	GAS ENGR, CONSTR & OPS SUPERVISOR	129,567.66	20,054.10		1,600.00	3,741.46	
	GAS ENGR, CONSTR & OPS MANAGER ELEC TRANSMISSION & DISTRIBUTION SUPERVISOR	145,080.00 137,014.64	24,685.66 19.426.85	-	3,158.56 42,325.71	1,246.07 7,778.50	
	ELEC TRANSMISSION & DISTRIBUTION SUPERVISOR GENERATION PLANNER - ESC	137,014.64 136,558.56	19,426.85	- -	42,325.71 23,492.75	/,//8.50	
	GENERATION (NUC) WORK WEEK MANAGER - ESC/SR	161,347.19	30,904.66	-	11,312.82	3,086.64	
	ELEC TRANSMISSION & DISTRIBUTION DISTRIBUTION STANDARDS SPC, SR/EXP GENERATION SUPERVISOR	126,930.96 162,314.20	16,229.14 22,783.77	- -	6,964.17 27,625.38	4,311.49 5,988.71	
	GENERATION SUPERVISOR	125,254.80	-		34,499.88	2,660.84	
	ENERGY POLICY & PROCUREMENT MANAGER ENERGY POLICY & PROCUREMENT MANAGER	186,434.50 159,195.00	32,356.00 30,748.27	25,797.24	8,350.44 2,500.00	5,506.95 3,890.18	
	ELEC TRANSMISSION & DISTRIBUTION SUPERVISOR	132,232.30	18,687.99	- -	1,500.00	7,386.10	
	ELEC TRANSMISSION & DISTRIBUTION SUPERVISOR GENERATION DIRECTOR/CHIEF	212,831.84	20,113.26 58,361.05	110,381.46	11,668.20	24,675.94	
	GAS ENGR, CONSTR & OPS SUPERVISOR	150,084.80	23,300.23	110,381.46	1,232.12	3,922.51	
	FINANCE AND RISK MANAGER	134,219.77	26,522.99	-	989.36	2,727.97	
	ELEC TRANSMISSION & DISTRIBUTION SUPERVISOR INFORMATION TECHNOLOGY SENIOR MANAGER	153,519.96 190,488.00	22,212.05 33,959.88	11,954.25	30,336.87 9.738.42	43.54 2.014.43	
	ELEC TRANSMISSION & DISTRIBUTION BUSINESS ANALYST, PRINCIPAL	138,890.54	18,892.47		5,588.38	1,720.06	
	GAS ENGR, CONSTR & OPS GAS TRANSMISSION PRODUCT MANAGER, EXP/PRIN INFORMATION TECHNOLOGY DIRECTOR/CHIEF	157,583.34 209.002.30	12,490.34 55,041.99	122,179.78	1,330.79	236.05 8.401.12	
	GENERATION PROJECT MANAGER-ESC	133,440.00	15,519.32	122,179.78	26,204.97	3,742.50	
	INFORMATION TECHNOLOGY ENTERPRISE CHANGE ADVISOR, EXP/PRIN/CHIEF	148,815.96	13,437.73	-	. =	1,907.88	
	GAS ENGR, CONSTR & OPS BUSINESS OPERATIONS SPECIALIST, PRN INFORMATION TECHNOLOGY CYBER THREAT SPECIALIST, SR/EXP/PRIN	158,552.54 172,658.00	28,371.35 34,934.62	11,861.43	17,018.67 2,000.00	1,893.50 10,208.63	
	ELEC TRANSMISSION & DISTRIBUTION SUPERVISOR	162,000.00	22,686.98	-	6,843.60	7,790.17	
	FINANCE AND RISK DIRECTOR/CHIEF ELEC TRANSMISSION & DISTRIBUTION CONSTR MNGR/CONTR SPLIST/CONTR ADMIN	202,864.20 111,606.74	47,744.90	77,655.27	64,059.85	13,887.54	
					,		

LAST NAME	INITIALS	OCCUPATION	BASE COMPENSATION PAYMENTS (1)	INCENTIVE PAYMENTS (2)	LONG TERM INCENTIVE PROGRAM PAYMENTS (3)	OTHER PAYMENTS (4)		NOTES
		CUSTOMER CARE ELECTRIC METERING ENGINEER, SENIOR-ESC REGULATORY AFFAIRS ANALYST, EXPERT	141,430.00 124,653.04	15,596.90 3,700.08	=	75.00 2,084.04	7,142.34 2.632.16	
		ELEC TRANSMISSION & DISTRIBUTION SUBSTN STRATGY ENGR, SR CNSLTNG	162,615.60	18,596.91		19,507.25	2,254.54	
		INFORMATION TECHNOLOGY SUPERVISOR	141,828.16	23,256.81	=	3,339.04	2,117.42	
		INFORMATION TECHNOLOGY SUPERVISOR	143,286.46	22,530.32			275.72	
		GAS ENGR, CONSTR & OPS MANAGER INFORMATION TECHNOLOGY CYBER THREAT SPECIALIST, SR/EXP/PRIN	176,916.84 128.333.30	29,932.99 13.873.80	13,328.98	200.00 25.00	12,659.65 2,989.42	
		SAFETY AND SHARED SERVICES CATEGORY LEADER, SR/PRINCIPAL	48.372.16	24.735.10		17.545.61	2,635.45	
		FINANCE AND RISK SENIOR MANAGER	149,568.16	36,179.99	4,608.45	10,071.17	1,328.59	
		GENERATION AUDITOR/COMPLIANCE SR/EXP	134,873.84	20,833.34	-	46,965.26	1,627.53	
		ELEC TRANSMISSION & DISTRIBUTION PROJECT MANAGER BSENGR-ESC, SR GAS ENGR. CONSTR & OPS SUPERVISOR	160,608.00 131,950.46	23,530.79	-	2,960.73	9,681.58 12,767.07	
		GAS ENGR, CONSTR & OPS SUPERVISOR GENERATION PRINCIPAL	131,950.46 155.204.16	20,471.44 22.543.51	7.491.82	10,937.55	12,767.07	
		SAFETY AND SHARED SERVICES DIRECTOR/CHIEF	177,239.20	37,808.80	24,139.02	12.968.09	14.967.23	
		REGULATORY AFFAIRS SUPV/MANAGER	133,747.96	23,056.55		24,461.53	625.00	
		GAS ENGR, CONSTR & OPS GAS FIMP ASSET SPECIALIST, EXPERT	131,119.00	18,269.14	-	2,423.57	14,931.33	
		GAS ENGR, CONSTR & OPS BUSINESS PROCESS ANALYST, EXPERT FINANCE AND RISK ANALYSIS & MODELING RISK ANALYST, SR/EXP/PRIN	136,136.66 97,159.09	15,381.88	-	25.00	4,720.67	
		INFORMATION TECHNOLOGY SUPERVISOR	128 696 70	17 391 27		8.471.20	1,298.30	
		GAS ENGR, CONSTR & OPS SUPERVISOR	125,328.66	20,309.56	-	17,611.58	-	
		REGULATORY AFFAIRS SUPV/MANAGER	172,381.36	37,108.81	15,610.77	6,639.06	5,237.58	
		GENERAL COUNSEL ATTORNEY	207,489.14	68,899.96	121,319.43		1,523.72	
		GENERATION (NUC) QUALITY AUDITOR - ESC/SR GAS ENGR. CONSTR & OPS GAS PROGRAM MANAGER. EXPERT	141,228.00 129.867.64	18,522.05 21,022.49	-	44.16 19,752.71	162.83 21.081.07	
		ELEC TRANSMISSION & DISTRIBUTION PROTECTION ENGINEER EXP/PRIN	129,867.04	19.834.06	_	19,752.71	21,081.07 5 180 98	
		ELEC TRANSMISSION & DISTRIBUTION MANAGER	152,147.80	35,598.65	20,606.04	25,153.33	21,593.03	
		CUSTOMER CARE SUPERVISOR	143,514.50	22,211.52	=	7,270.56	5,217.05	
		INFORMATION TECHNOLOGY DIRECTOR/CHIEF	189,940.89	42,183.80	3,597.86	-	8,480.25	
		GAS ENGR, CONSTR & OPS SUPERVISOR ELEC TRANSMISSION & DISTRIBUTION PRINCIPAL	129,394.86 124,316.63	19,985.96 15.326.53	-	50,806.26 1,905.75	60,767.47 640.56	
		ELEC TRANSMISSION & DISTRIBUTION PRINCIPAL ELEC TRANSMISSION & DISTRIBUTION SPECIALIST, SENIOR	124,316.63	17,808.59	_	2.786.36	15,267.97	
		CUSTOMER CARE STRATEGIC ANALYST, EXP/PRIN	154,190.80	27,393.91	-	3,158.56	758.43	
		GENERATION (NUC) PROCEDURE WRITER- ESC/SR	138,840.00	15,258.76	-	9,334.48	-	
		GENERATION SUPERVISOR GENERATION SUPERVISOR	128,231.42 155,405,64	5,929.05	=	29,111.50 26,245,23	1,231.91	
		INFORMATION SUPERVISOR INFORMATION TECHNOLOGY PERFORMANCE IMPROVEMENT CONSULTANT, PRN	155,405.64	22,124.34	-	26,245.23 14,074.94	14.950.98	
		ELEC TRANSMISSION & DISTRIBUTION SUPERVISOR	96.144.76	18,707.57		190.562.53	2.901.53	
		EXTERNAL AFFAIRS & PUBLIC POLICY MANAGER	150,026.84	23,393.33	2,901.50	12,374.96	1,844.58	
		SAFETY AND SHARED SERVICES PRINCIPAL RIGHT-OF-WAY AGENT	129,300.00	14,971.70	-	3,248.96	5,738.50	
		ELEC TRANSMISSION & DISTRIBUTION SUPERVISOR GENERATION SUPERVISOR	138,873.54 120,730.50	21,119.19	-	20,593.19 50,339.40	19,810.27 2,413.95	
		GAS ENGR, CONSTR & OPS MANAGER	120,730.50	39,343.23	5,822.04	4,922.71	2,413.95	
		ELEC TRANSMISSION & DISTRIBUTION SUPERVISOR	141,732.16	20,067.56	-	61,565.27	1,150.61	
		ELEC TRANSMISSION & DISTRIBUTION ENGINEER, SENIOR-ESC	135,482.00	14,925.18	€	566.03	1,031.28	
		FINANCE AND RISK FINANCIAL ANALYST, EXP/PRIN	127,069.20	21,263.28	=	1,625.00	610.94	
		GAS ENGR, CONSTR & OPS SUPER VISOR HUMAN RESOURCES SPECIALIST/ANALYST/PM, PRN	146,492.34 75,246.19	18,916.22	-	19,985.00 789.64	23.95	
		GENERATION (NUC) ADVISING ENGINEER, SENIOR - ESC	156,130.00	17,354.63		15,472.75	2,730.17	
		ELEC TRANSMISSION & DISTRIBUTION BUSINESS SYSTEM SPECIALIST, PRINCIPAL	54,800.71	-	=	5,025.00	885.15	
		GENERATION SUPERVISOR	160,227.36	22,718.00	-	59,411.16	139.32	
		ELEC TRANSMISSION & DISTRIBUTION DIRECTOR/CHIEF ENERGY POLICY & PROCUREMENT RENEWABLE ENERGY ANALYST, PRINCIPAL	176,115.91 156,714.86	38,356.86 30.186.12	1 450 75	7,557.45 1,275.00	13,933.23 8,287.48	
		GENERAL COUNSEL CHIEF COUNSEL	139,085,21	68,307.62	151.230.05	1,273.00	10.069.09	
		CUSTOMER CARE SENIOR MANAGER	159,570.46	30,716.37	14,960.05	25.00	3,238.07	
		FINANCE AND RISK MANAGER	131,146.08	20,428.11	-	4,832.80	5,975.33	
		INFORMATION TECHNOLOGY DIRECTOR/CHIEF	209,205.77	45,675.81	102,318.72	174,385.14	4,448.54	
		ELEC TRANSMISSION & DISTRIBUTION MANAGER HUMAN RESOURCES SENIOR MANAGER	169,486.16 170,853,76	33,042.32 27,320.66	-	15,554.41 4.446.82	27,001.30 2,662.77	
		ELEC TRANSMISSION & DISTRIBUTION ELEC DISTRIBUTION OPS ENGINEER	143,496.00	9.833.84	-	14.385.11	343.44	
		GENERATION SENIOR DIRECTOR	228,005.70	49,256.98	130,653.32	5,281.31	15,451.72	
		CUSTOMER CARE SUPERVISOR	140,536.16	22,185.22	-	160.00	1,038.65	
		SAFETY AND SHARED SERVICES BUSINESS ANALYST, PRINCIPAL	165,547.66 158.123.46	33,209.63	13,096.09	2,913.74 96,135,24	16,901.88	
		GENERATION SUPERVISOR GAS ENGR. CONSTR & OPS SUPERVISOR	158,123.46 147.163.88	20,987.57	-	96,135.24 2,358.21	4.260.29	
		SAFETY AND SHARED SERVICES SUPERVISOR	134,368.40	16,850.58		2,466.81	4,259.84	
		INFORMATION TECHNOLOGY DIRECTOR/CHIEF	191,916.64	41,697.90	13,509.30	180.27	3,972.89	
		ELEC TRANSMISSION & DISTRIBUTION SUBSTATION ENGR-PRI ENGG, SR	152,970.00 133,589.22	17,709.57 4,292.93	-	12,708.58	2,369.85 768.00	
		SAFETY AND SHARED SERVICES BUSINESS PROJECT MANAGER, EXP/PRIN GAS ENGR, CONSTR & OPS PROJECT MANAGER BSENGR-ESC, SR	133,589.22 155.786.00	4,292.93 17,180.03	-	5,480.45 1.358.82	1,762.66	
		GENERATION SENIOR GENERATION PLANNER - ESC	135,329.80	17,180.03		28.269.29	1,702.00	
		INFORMATION TECHNOLOGY NETWORK SPECIALIST, SENIOR	126,871.22	16,938.47	-	19,356.98	1,250.98	
		INFORMATION TECHNOLOGY PROGRAMMER ANALYST, SR/EXP	102,537.84	20,234.12	-	32,515.56		
		ENTERPRISE PROGRAMS BUSINESS PROJECT MANAGER, PRINCIPAL	37,301.92 151,295.65	17,631.17 23,711.05	=	6,699.64 67,857.30	580.58 819.91	
		GENERATION MANAGER ELEC TRANSMISSION & DISTRIBUTION MANAGER	151,295.65 158,943.72	25,711.05 25,261.21	Ī.	67,857.30 23,378.44	7,006.77	
		SAFETY AND SHARED SERVICES AIRCRAFT OPS	142.377.00	13,421.86	-	4.081.89	12.507.77	
		ELEC TRANSMISSION & DISTRIBUTION SUPERVISOR	140,903.66	19,478.62	€	250.00	1,185.47	
		INFORMATION TECHNOLOGY BUSINESS ANALYST, SENIOR	137,820.00	8,428.28	-	1,525.00		
		INFORMATION TECHNOLOGY SUPERVISOR	143,791.64	6,908.42	-	19,411.29	18,305.45	
		ELEC TRANSMISSION & DISTRIBUTION ATS ENGINEER SR/EXP/PRIN GAS ENGR, CONSTR & OPS GAS ENGINEER, SENIOR	135,100.43 147,065,38	18,626.71 15.972.97	- -	2,415.88 889.36	1,334.41 4,605.43	
		ELEC TRANSMISSION & DISTRIBUTION SUPERVISOR	139,415.54	23,036.43		36,311.10	21,180.66	
		SAFETY AND SHARED SERVICES SUPERVISOR	131,493.30	17,517.48	=	1,465.67	15,509.92	
		HUMAN RESOURCES LABOR RELATIONS SPECIALIST, SR/EXP	90,277.75		-	760.00	2,104.64	
		GENERATION DIRECTOR/CHIEF ELEC TRANSMISSION & DISTRIBUTION TECHNICAL PROJECT MANAGER, EXP/PRIN	167 688 20	49,802.52 32,428.25	129,000.41 5.968.06	2,357.55 5,000.00	8 403 71	
		ELEC TRANSMISSION & DISTRIBUTION TECHNICAL PROJECT MANAGER, EXP/PRIN ELEC TRANSMISSION & DISTRIBUTION PROJECT MANAGER BSENGR-ESC, SR	167,688.20	32,428.25 21.765.98	3,908.06	5,000.00 7,294.48	8,403.71 4.823.26	
		INFORMATION TECHNOLOGY MANAGER	146,914.70	23,382.78	-	=	1,764.53	
		SAFETY AND SHARED SERVICES CATEGORY LEADER, SR/PRINCIPAL	142,869.09	26,253.49	5,685.75	4,903.98	646.46	
		SAFETY AND SHARED SERVICES DIRECTOR/CHIEF	197,788.66	55,019.10 39.310.84	58,793.56 29,083.74	1,800.00 13,643.20	9,324.49	
		INFORMATION TECHNOLOGY SENIOR MANAGER	178,027.80	39,310.84	29,083.74	13,643.20	33,884.53	

INITIALS	OCCUPATION	BASE COMPENSATION PAYMENTS (1)	INCENTIVE PAYMENTS (2)	LONG TERM INCENTIVE PROGRAM PAYMENTS (3)	OTHER PAYMENTS (4)	EXPENSE REIMBURSEMENTS (5)	NOTES
	CUSTOMER CARE CUSTOMER MANAGER, SR/EXP/PRIN GENERATION MANAGER	125,878.80 183 940 04	16,254.47 24.856.31	11.898.88	4,800.00 11.797.30	6,038.57 946.72	
	INFORMATION TECHNOLOGY SECURITY ADMINISTRATOR	125,472.64	15,393.65	11,090.00	4,350,35	405.00	
	CUSTOMER CARE MANAGER	152,204.80	26,895.24	14,463.89	1,089.50	9,309.18	
	GENERATION (NUC) PROCEDURE WRITER- ESC/SR INFORMATION TECHNOLOGY MANAGER	124,610.00 126,514,53	13,971.06		16,801.86 25.00	2.887.30	
	SAFETY AND SHARED SERVICES DIRECTOR/CHIEF	204,726.20	52,873.44	125,473.04	4,300.00	3,700.22	
	INFORMATION TECHNOLOGY PROJECT MANAGER, SENIOR	135,546.78	17,270.23	=		3,133.79	
	ELEC TRANSMISSION & DISTRIBUTION INVESTIGATOR, SENIOR	142,901.04	23,881.10	=	19,477.83	2,098.32	
	GENERATION (NUC) CONSULTING ENGINEER, SENIOR - ESC GAS MANAGER	156,130.00 41.750.01	17,354.63	= =	6,757.17 1,099.17	3,981.36	
	INFORMATION TECHNOLOGY DEVELOPER, SENIOR	24,400.80	-	=	23,006.35	=	
	GAS ENGR, CONSTR & OPS GAS SYSTEM PLANNING ENGINEER, EXP/PRIN	154,548.26 132.267.80	17,066.23 15,628.17	-	8,093.92 25.00	11,649.62	
	REGULATORY AFFAIRS RATE ANALYST, EXPERT CUSTOMER CARE MANAGER	32,992.41	13,026.17	-	25,695.04	226.60	
	GAS ENGR, CONSTR & OPS WORKSTREAM PROGRAM SPECIALIST, PRINCIPAL	154,947.46	26,451.17	-	5,433.92	-	
	ELEC TRANSMISSION & DISTRIBUTION SUPERVISOR INFORMATION TECHNOLOGY PROGRAMMER ANALYST, SENIOR	128,260.00 132,951.50	18,963.33 16.513.52	-	53,344.15 2.627.28	1,800.45	
	ELEC TRANSMISSION & DISTRIBUTION BUSINESS SYSTEM SPECIALIST, PRINCIPAL	13,619.50	29,822.94	-	8,014.14	763.49	
	ELEC TRANSMISSION & DISTRIBUTION RAP ENGINEER, SENIOR	138,867.66 139.684.66	16,529.43 23,130.50	=	3,730.49 6,910.79	4,802.18 3.171.70	
	GAS ENGR, CONSTR & OPS SUPERVISOR GAS ENGR, CONSTR & OPS GAS ENGINEER, SENIOR	67,179.68	23,130.30 14,094.32		2,750.00	1,945.76	
	ELEC TRANSMISSION & DISTRIBUTION DIRECTOR/CHIEF	195,314.14	46,154.73	52,055.77	13,557.52	11,479.60	
	GAS ENGR, CONSTR & OPS PROJECT MANAGER BSENGR-ESC, SR SAFETY AND SHARED SERVICES MANAGER	160,236.00 135,626.30	18,193.79 28.114.16	9,784.25	13,763.55 7,830.00	14,718.82 9,942.25	
	ELEC TRANSMISSION & DISTRIBUTION SPECIALIST	127,071.88	10,663.58	>,764.23	8,409.19	211.70	
	GAS ENGR, CONSTR & OPS SUPER VISOR	129,365.96	17,425.26	-	17,950.34	906.24	
	SAFETY AND SHARED SERVICES CATEGORY LEADER, EXPERT ELEC TRANSMISSION & DISTRIBUTION WORK METHODS & PROCED SPCLIST PRIN	126,470.20 163,265,66	16,383.88 32,678.79	3,411.45	3,650.00	54.23 11,228.78	
	GAS ENGR, CONSTR & OPS SUPERVISOR	142,226.16	18,120.74		9,621.40	4,472.60	
	GENERATION MANAGER GAS ENGR. CONSTR & OPS MANAGER	195,314.14	34,616.05 29,943.10	2,901.50 19.228.30	24,810.00	23,863.25	
	GAS ENGR, CONSTR & OPS MANAGER GAS ENGR, CONSTR & OPS GAS ENGINEER, EXP/PRN	168,810.36 106.434.42	29,943.10 29,389.77	19,228.30 3,249.68	4,304.64 19,058.39	23,863.25 4,539.30	
	GAS ENGR, CONSTR & OPS GAS FIMP ENGINEER, SENIOR	141,983.96	19,256.06	-	7,606.38	3,741.55	
	ELEC TRANSMISSION & DISTRIBUTION SUPERVISOR HUMAN RESOURCES GENERALIST, PRINCIPAL	127,361.54 148,495.86	18,402.85 25,110.39	=	8,386.36	13,821.46	
	ELEC TRANSMISSION & DISTRIBUTION SUPERVISOR	146,636.04	21,319.19	-	5,259.11	349.27	
	INFORMATION TECHNOLOGY PROJECT MANAGER, PRINCIPAL	176,166.64	29,614.17	-	2,675.00	798.12	
	GENERATION SUPERVISOR INFORMATION TECHNOLOGY PROGRAMMER ANALYST, EXP/PRN	146,388.80 142,916.64	21,587.14	-	76,700.61 2,000.00	4,626.44 2.344.24	
	INFORMATION TECHNOLOGY PRODUCT SPECIALIST, SR/EXP	153,166.70	21,784.99	-	13,759.02	354.80	
	INFORMATION TECHNOLOGY MANAGER ELEC TRANSMISSION & DISTRIBUTION MANAGER	163,885.45 174,650.00	25,775.82 32,656.38	-	-	11,255.17 5,595.22	
	GAS ENGR, CONSTR & OPS QUALITY OPERATIONS SPECIALIST, SR/EXP	174,650.00	32,030.38 15,557.62		4.090.61	25,555.40	
	ELEC TRANSMISSION & DISTRIBUTION BUSINESS SYSTEM SPECIALIST, PRINCIPAL	135,685.04	21,346.73	÷	2,000.00	5,228.93	
	INFORMATION TECHNOLOGY PROGRAMMER ANALYST, EXP/PRN INFORMATION TECHNOLOGY BUSINESS ARCHITECT, EXPERT	131,081.39 123,451.12	17,211.68 15,791.08	=	6,270.28 2,188.08	3,229.02 3,218.94	
	GAS ENGR, CONSTR & OPS CONTROL SYSTEMS ENGINEER, SENIOR - ESC	146,825.96	16,384.87		14,253.36	27,988.18	
	GAS ENGR, CONSTR & OPS MANAGER INFORMATION TECHNOLOGY OPERATIONS SERVICE MANAGER, PRINCIPAL	142,904.96 132,269.96	22,117.17 22,126.13	-	13,329.81 1,525.00	13,794.72 467.76	
	ELEC TRANSMISSION & DISTRIBUTION ENGR-PRJ ENGG, SR	126,266,90	13.000.66		1,525.00 4.535.05	3.621.86	
	GENERATION PROJECT MANAGER-ESC	126,476.00	15,923.52	-	1,907.07	4,041.48	
	INFORMATION TECHNOLOGY APPLICATIONS OPS ANALYST, SR-ESC ELEC BUSINESS AND PERFORMANCE MGMT BUSINESS ANALYST, SR/EXP/PRIN	130,064.00 22,865.09	18,458.73		7,622.24 10,000.00		
	GENERATION MANAGER	168,201.54	29,882.50	3,725.05	9,242.32	540.00	
	INFORMATION TECHNOLOGY PROGRAMMER ANALYST, EXP/PRN ELEC TRANSMISSION & DISTRIBUTION SPECIALIST	136,918.88 135,960.00	17,417.64 19.378.92	=	11,156.28 5.377.00	2.285.58	
	CUSTOMER CARE STRATEGIC ANALYST, EXP/PRIN	133,277.96	23,736.48	- -	-	2,285.58 1,098.49	
	GENERAL COUNSEL MANAGER	128,554.57	21,444.04	-	4,000.00	=	
	GAS ENGR, CONSTR & OPS BUSINESS ANALYST, PRINCIPAL ELEC TRANSMISSION & DISTRIBUTION ENGINEER, PRINCIPAL	149,907.96 167,278.46	28,554.53 28,816.43	-	1,500.00	5,231.00 21,325.92	
	GAS ENGR, CONSTR & OPS MANAGER	172,935.00	41,749.45	15,355.83	9,084.36	1,351.10	
	INFORMATION TECHNOLOGY PROGRAMMER ANALYST, SENIOR	125,972.50	13,584.46	-	2,000.00	78.48	
	GAS ENGR, CONSTR & OPS MANAGER ELEC TRANSMISSION & DISTRIBUTION COMPLIANCE SPECIALIST, EXP/PRIN	83,829.05 143,492.03	26,282.66	1,450.75	89,883.46	219.98 532.72	
	FINANCE AND RISK SENIOR MANAGER	178,350.00	29,349.59	5,872.16	1,144.82	4,490.51	
	ELEC TRANSMISSION & DISTRIBUTION MANAGER ELEC TRANSMISSION & DISTRIBUTION MANAGER	91,003.81 140,339.34	21,125.86	=	1,025.00 11,386.38	447.77 10.743.57	
	INFORMATION TECHNOLOGY NETWORK SPECIALIST, SENIOR	123,941.35	21,123.80	- -	28,983.99	9,685.81	
	ELECTRIC SUPERVISOR	82,946.81	22,709.97	-	64,331.17	· · · · · · · · · · · · · · · · · · ·	
	GENERATION NUC OPERATIONS INSTRUCTOR - LCNSE ELEC TRANSMISSION & DISTRIBUTION ELEC DISTRIBUTION OPS ENGINEER	124,112.35 143,496.00	16,616.14	- -	34,255.70 16,066.49	284.62	
	INFORMATION TECHNOLOGY SUPERVISOR	151,645.66	20,492.45	<u> </u>	6,790.10	2,906.60	
	INFORMATION TECHNOLOGY SUPERVISOR ELEC BUSINESS AND PERFORMANCE MGMT BUSINESS PROJECT MANAGER, PRINCIPAL	134,886.50 168 300 00	20,064.70 30,536.33	=	4.200.00	3,024.85 13.466.20	
	GENERATION HH GENERATION PLANNER - ESC	41,848.50	50,550.55	-	41,548.62	284.58	
	GENERATION SUPERVISOR	155,405.63	22,124.34	-	61,449.81	1,771.59	
	GAS ENGR, CONSTR & OPS BUSINESS PROCESS ANALYST, PRINCIPAL GENERATION PRJ ENGINEER-ESC, SR	136,675.20 145,198.00	17,236.66 16,520.25	-	1,694.16	190.47 2,744.44	
	ELEC TRANSMISSION & DISTRIBUTION INDUSTRIAL POWER ENGINEER	46,113.76	-	-	4,755.33	89.71	
	GENERATION SUPERVISOR ELEC TRANSMISSION & DISTRIBUTION PROJECT MANAGER ESC, SR	83,523.16 131.453.80	23,601.56 4.472.48	-	49,276.25	5 445 52	
	ELECTRANSMISSION & DISTRIBUTION PROJECT MANAGER ESC, SR INFORMATION TECHNOLOGY SUPERVISOR	131,453.80 141,834.20	4,472.48 19,321.09	= =	4,209.06	5,445.53	
	SAFETY AND SHARED SERVICES CONSULTING REMED PRJECT MANAGER-ES	153,988.00	17,117.05	-	400.00	4,781.42	
	ELEC TRANSMISSION & DISTRIBUTION TRANSMISSION PLANNING ENGR, JRNY/SR-ESC ELEC TRANSMISSION & DISTRIBUTION SUPERVISOR	137,120.00 136,950.00	15,559.77 14,779.25	=	1,863.20 31,288.82	142.84 3.879.99	
	GENERATION SUPERVISOR	159,539.42	18,031.68	- -	28,726.75	12,452.44	
	INFORMATION TECHNOLOGY MANAGER	96,556.09	21,619.69	2,901.50	3,557.45	185.13	
	GAS ENGR, CONSTR & OPS MANAGER ELEC TRANSMISSION & DISTRIBUTION ELECTRIC DISTRIBUTION ENGINEER	170,481.40 129,404.00	27,430.14 10,676.36	= = = = = = = = = = = = = = = = = = = =	1,599.20	6,016.78 61.56	
	ELEC TRANSMISSION & DISTRIBUTION SUPERVISOR	141,153.50	20,052.80	-	21,709.81	9,218.21	

LAST NAME INITIAL		BASE COMPENSATION PAYMENTS (1)	INCENTIVE PAYMENTS (2)	LONG TERM INCENTIVE PROGRAM PAYMENTS (3)	OTHER PAYMENTS (4)	EXPENSE REIMBURSEMENTS (5)	NOTES
	GAS ENGR, CONSTR & OPS DIRECTOR/CHIEF SAFETY AND SHARED SERVICES PRINCIPAL	160,683.75 95,367.97	38,890.00 26,013.38	140,002.31 4,352.25	2,157.85 16,703.55	4,461.46 2,611.71	
	ELEC TRANSMISSION & DISTRIBUTION SUPERVISOR	143.304.96	20,013.38	4,332.23	9,697.93	8.895.05	
	HUMAN RESOURCES PRINCIPAL	172,479.96	32,115.94	-	7,576.80	1,781.39	
	INFORMATION TECHNOLOGY SENIOR MANAGER GENERATION (NUC) EMERGENCY PLANNING COORD-ESC/ SR	191,367.46 128.208.00	33,863.60 14,756.30	25,470.48	25.00 3.482.00	1,697.12	
	GENERATION NUC OPERATIONS INSTRUCTOR - LCNSE	146,889.80	16,822.53	- -	23,959.50	1,896.29	
	INFORMATION TECHNOLOGY SENIOR MANAGER	184,334.86	32,670.24	23,134.09	2,000.00	4,631.07	
	ELEC TRANSMISSION & DISTRIBUTION SUPERVISOR INFORMATION TECHNOLOGY PRODUCT SPECIALIST, SR/EXP	148,292.04 127,297.64	20,888.47 16.464.36	=	73,788.03 3,325.00	2.235.75	
	INFORMATION TECHNOLOGY PRODUCT SPECIALIST, SK/EAP EXTERNAL AFFAIRS & PUBLIC POLICY MANAGER	127,297.64	10,404.30		3,323.00 16,945.12	6,282,84	
	ELEC TRANSMISSION & DISTRIBUTION ELECTRIC DISTRIBUTION ENGINEER	136,668.00	16,038.36	-	2,628.00	328.56	
	ELEC TRANSMISSION & DISTRIBUTION DIRECTOR/CHIEF	191,515.80	51,213.03	45,280.48	24,450.28	112,338.69	
	INFORMATION TECHNOLOGY MANAGER GENERAL COUNSEL ATTORNEY	165,936.70 186,937.14	35,583.97 61,673.47	26,572.70 80,116.84	15,475.57 616.35	1,212.56 5,090.20	
	ELEC TRANSMISSION & DISTRIBUTION SUPERVISOR	127,363.36	9,246.21	-	21,199.97	1,900.76	
	GAS ENGR, CONSTR & OPS GAS ENGINEER, SENIOR	144,921.77 196.850.56	18,655.00 48,951.69	07.44.07	17,539.34	16,291.76	
	CUSTOMER CARE DIRECTOR/CHIEF GENERAL COUNSEL ATTORNEY	190,830.36	48,951.69 79,281.46	87,614.87 89,786.76	3,975.68	18,134.92 5,750.49	
	ELEC TRANSMISSION & DISTRIBUTION SUPERVISOR	47,583.34	21,286.41	-	26,820.15	=	
	GENERATION (NUC) CONSULTING ENGINEER, SENIOR - ESC	156,480.00	17,522.09	-	15,871.08	2,584.54	
	GENERATION SENIOR MANAGER GENERATION SUPERVISOR	166,819.20 22,451.29	21,326.68 18,609.76	-	4,000.00 923.39	7,904.34	
	ENERGY POLICY & PROCUREMENT ENERGY COMPLIANCE & REPORTING ANALYST, P	125,442.36	15,624.71	-	25.00	-	
	GAS ENGR, CONSTR & OPS BUSINESS SYSTEM SPECIALIST, SR/EXP	132,070.54	20,206.08	-	1,000.00	6,290.82	
	GAS ENGR, CONSTR & OPS GAS PROGRAM MANAGER, EXPERT INFORMATION TECHNOLOGY BUSINESS ANALYST, EXPERT	132,816.66 157,048.20	8,952.04 20.825.77	-	2,499.98 200.00	231.49	
	ELEC TRANSMISSION & DISTRIBUTION SENIOR MANAGER	180,104.16	20,825.77 37,345.23	= = = = = = = = = = = = = = = = = = = =	9,184.66	19,721.01	
	ELEC TRANSMISSION & DISTRIBUTION SUBSTATION ENGR-PRJ ENGG, SR	146,986.00	16,049.67	-	1,604.44	3,144.96	
	INFORMATION TECHNOLOGY COMPLIANCE, SR/PRIN CUSTOMER CARE MANAGER	126,823.20 140,000.04	13,804.39 23,143.49	-	1,801.12	2,263.80 13,257.30	
	CUSTOMER CARE MANAGER INFORMATION TECHNOLOGY PROJECT MANAGER, PRINCIPAL	140,000.04 159,416.36	23,143.49 30,268.51	-	750.00	13,257.30 3,326.62	
	GAS ENGR, CONSTR & OPS ANALYST, EXPERT	88,044.91	14,362.98	-	-	-	
	FINANCE AND RISK BUSINESS SYSTEM SPECIALIST, PRINCIPAL	177,025.50	32,342.34	-	5,043.24	585.00	
	GAS ENGR, CONSTR & OPS GAS IM ENGINEER, EXPERT SAFETY AND SHARED SERVICES CONSULTING SCIENTIST-ESC, SR	128,226.70 145,176.00	9,642.60 18,925.42	-	17,925.43	10,343.84 20.148.72	
	GENERATION (NUC) ENGINEER - ESC	144,958.00	16,352.80	-	10,146.60	-	
	INFORMATION TECHNOLOGY PROGRAMMER ANALYST, EXP/PRN	118,108.33	13,630.40	-	2,000.00	132.24	
	ELEC TRANSMISSION & DISTRIBUTION SUPERVISOR GENERATION HH (NUC) ENGINEER, ADVISING SR/PRIN - ESC	163,590.50 173,243.20	25,657.27	=	29 288 35	6,898.60	
	FINANCE AND RISK ACCOUNTING ANALYST, PRINCIPAL	173,243.20 139,737.04	24,715.73	5,180.28	29,288.35 2,190.24	121.64	
	GENERATION HH (NUC) ENGINEER, ADVISING SR/PRIN - ESC	154,499.99	-	-,	31,360.92	-	
	GAS ENGR, CONSTR & OPS MANAGER ELEC TRANSMISSION & DISTRIBUTION WORK METHODS & PROCED SPCLIST/SR/EXP	176,671.62 26,289.69	31,023.03	-	683.36 2.500.00	48,578.65 6.062.56	
	CUSTOMER CARE MANAGER	26,289.69 128,574.96	15.566.21	- -	2,500.00 405.62	6,062.56 4.531.53	
	GAS ENGR, CONSTR & OPS GAS TRANSMISSION ENGINEER, SENIOR	126,713.60	13,372.08	-	4,782.16	4,622.21	
	GAS ENGR, CONSTR & OPS SUPERVISOR	125,417.96	18,836.00	-	20,683.04	1,993.31	
	GENERATION NUC OPERATIONS INSTRUCTOR - LCNSE ELEC TRANSMISSION & DISTRIBUTION SUPERVISOR	133,188.36 131.046.31	14,639.98	-	18,739.76 95,099.44	-	
	GENERATION (NUC) WORK WEEK MANAGER - ESC/SR	162,602.00	18,262.97	- -	50,688.05		
	SAFETY AND SHARED SERVICES SAFETY SPECIALIST, EXPERT	124,529.46	14,725.47	-		7,525.10	
	GENERATION PRINCIPAL GENERATION SUPERVISOR	159,087.66 150,583.62	31,158.69 18.808.43	-	13,100.05	10,732.76 5.674.34	
	GENERATION SUPERVISOR ELEC TRANSMISSION & DISTRIBUTION MANAGER	150,583.62 169,680.54	18,808.43 37,775.18	1,450.75	27,799.25	5,674.34 34,295.66	
	GAS ENGR, CONSTR & OPS SUPERVISOR	139,911.00	19,737.89	-	8,796.00	6,666.77	
	CORP SVCS/STRATEGY PRINCIPAL CAS FACE CONCTR & ORS MANAGER	140,625.00	18,442.92	-	22.244.09	1,304.82 3.481.44	
	GAS ENGR, CONSTR & OPS MANAGER SAFETY AND SHARED SERVICES AIRCRAFT PILOT	134,444.41 160.779.36	18,889.40	-	22,244.09 4,392.96	3,481.44 21,404.52	
	ELEC TRANSMISSION & DISTRIBUTION SUPERVISOR	128,387.90	9,297.43	-	47,918.36	, i	
	GENERATION HH (NUC) ENGINEER, ADVISING SR - ESC	16,390.07	-	-	19,629.25	219.24	
	SAFETY AND SHARED SERVICES ENGINEER, SENIOR GAS ENGR, CONSTR & OPS GAS IM ENGINEER, SENIOR	152,879.96 131.587.51	17,560.14 10.624.26	-	-	30,288.76 7.094.03	
	GAS ENGR, CONSTRÆ OPS GAS IN ENGINEER, SENIOR GENERATION SUPERVISOR	131,387.51	21,688.79	- -	55,834.65	7,094.03	
	FINANCE AND RISK MANAGER	145,555.86	19,506.60	5,968.06	=	448.21	
	SAFETY AND SHARED SERVICES MANAGER INFORMATION TECHNOLOGY SUPERVISOR	184,755.86 30.392.77	43,659.87 20,160.89	7,253.75	1,928.51 23.821.30	2,553.38 81.36	
	CUSTOMER CARE MANAGER, SR/EXP	138,350.46	20,700.53		4,506.48	12,515.96	
	ELEC TRANSMISSION & DISTRIBUTION ELECTRIC PROGRAM MANAGER, PRINCIPAL	115,512.58	14,134.57	-	4,353.72	2,080.02	
	GENERATION SUPERVISOR ELEC TRANSMISSION & DISTRIBUTION SUPERVISOR	133,620.20 160.727.84	18,680.92 22,764.72	-	47,394.37 48,442.19	21.085.73	
	ELEC TRANSMISSION & DISTRIBUTION SUPERVISOR CUSTOMER CARE TARIFF ANALYST, EXPERT	160,727.84 125.506.04	22,764.72 16,387.16	-	48,442.19 2,442.38	21,085.73 913.96	
	SAFETY AND SHARED SERVICES SAFETY LEADERSHIP COACH, PRINCIPAL	124,661.46	20,480.91	-	200.00	26,388.09	
	INFORMATION TECHNOLOGY ADMINISTRATOR/MGR	74,356.04	-	-	-	-	
	GENERATION INSTRUCTOR ELEC TRANSMISSION & DISTRIBUTION SUPERVISOR	146,689.54 134,839.20	18,929.33 19,125.86	-	18,390.30 62,125.28	7,447.34	
	GAS ENGR, CONSTR & OPS GAS TRANSMISSION TRADER, SR/EXP	160,284.20	20,791.68	-	2,231.88	3,603.11	
	ELEC TRANSMISSION & DISTRIBUTION SUPERVISOR	126,502.80	13,138.03	-	1,206.20	1,445.03	
	ELEC TRANSMISSION & DISTRIBUTION TRANSMISSION OPS ENGINEER/SR - ESC ELEC TRANSMISSION & DISTRIBUTION MANAGER	121,997.36 171.981.50	13,653.86 33,258,54	-	2,619.08 400.00	87.48 1.534.90	
	SAFETY AND SHARED SERVICES MANAGER	171,981.50	33,258.54 30,360.20	-	400.00 7.428.92	1,534.90 25,400.28	
	FINANCE AND RISK SENIOR MANAGER	135,541.28	25,833.56	-	11,200.00	3,664.87	
	GENERATION SUPERVISOR	139,387.50	15,823.43	-	5,139.61	15,841.93	
	ELEC TRANSMISSION & DISTRIBUTION PROTECTION ENGR, SR CNSLTNG ELEC TRANSMISSION & DISTRIBUTION PROJECT MANAGER BSENGR-ESC	178,728.00 143,496.00	20,695.03 18 820 32	-	22,461.44 690.00	1,012.73 6,623.99	
	SAFETY AND SHARED SERVICES MANAGER	42,864.51	28,032.95	- -	4,735.50	· -	
	GAS ENGR, CONSTR & OPS DIRECTOR/CHIEF	194,175.84	42,607.05	90,770.19	6,500.00	18,297.47	
	GENERATION MANAGER GENERATION MANAGER	161,726.70 161,279.92	31,263.13 28.113.17	3,725.05	51,030.00	12,926.84 9.101.36	
	GAS ENGR, CONSTR & OPS BUSINESS ANALYST, PRINCIPAL	163,199.96	29,718.87		4,111.24	978.65	
	ELEC TRANSMISSION & DISTRIBUTION MANAGER	170,419.86	30,229.42	-	2,321.44	1,481.85	
	ELEC TRANSMISSION & DISTRIBUTION MANAGER	149,673.66	26,417.64	-	3,987.04	19,955.97	

LAST NAME IN	TALS OCCUPATION	BASE COMPENSATION PAYMENTS (1)	INCENTIVE PAYMENTS (2)	LONG TERM INCENTIVE PROGRAM PAYMENTS (3)	OTHER PAYMENTS (4)		OTES
	GENERATION DIRECTOR/CHIEF GAS ENGR CONSTR & OPS SUPERVISOR	174,017.64 143.228.36	46,619.71 21,233,43	37,460.86	900.00 5.336.18	7,837.98 6.381.40	
	GENERAL COUNSEL ATTORNEY	168,015.20	48,235.96	65,147.53	3,330.16	4,731.42	
	ELECTRIC SUPERVISOR	61,218.72	-	· -		=	
	GENERATION SUPERVISOR INFORMATION TECHNOLOGY SENIOR MANAGER	154,009.54 190,395.84	23,793.66 14,683.37	-	35,564.82 5,000.00	5,863.51 10,067.35	
	HUMAN RESOURCES LABOR RELATIONS, PRINCIPAL	117,426.97	7,997.08	-	10.00	5,440.83	
	SAFETY AND SHARED SERVICES MANAGER GAS ENGR, CONSTR & OPS CONSTRUCTION MANAGER, EXPERT	173,610.00 146.111.04	33,683.00 16,891.07	18,273.92	3,050.00 30,261.22	3,271.59 4,688.68	
	ELEC TRANSMISSION & DISTRIBUTION SUPERVISOR	96,560.61	10,891.07	-	132,685.63	6,170.44	
	GENERATION (NUC) SCHEDULER, SENIOR - ESC	125,136.00	16,551.65	-	8,049.30	=	
	GENERATION SUPERVISOR GAS ENGR, CONSTR & OPS MANAGER	150,000.00 100.625.00	19,652.48	- -	1,548.58 40,248.66	5,337.56 84.14	
	GENERATION SUPERVISOR	135,356.50	23,181.24	-	63,559.11	1,282.81	
	ELEC TRANSMISSION & DISTRIBUTION MANAGER	173,601.18 146,203.36	35,917.82 18.873.83	-	5,620,26	10,008.76	
	GAS ENGR, CONSTR & OPS SPECIALIST, SR/EXP GENERATION NUC OPERATIONS INSTRUCTOR - LCNSE	136,197.80	14,985.64		18.240.00	18,343.45	
	EXTERNAL AFFAIRS & PUBLIC POLICY COMMUNICATIONS REP, PRINCIPAL	74,356.04	-	-	36,904.62	1,335.06	
	SAFETY AND SHARED SERVICES SUPERVISOR CUSTOMER CARE MANAGER SR/EXP	132,498.96 146.309.14	17,890.81 13,184,94	15,636.25	24,705.96 50.00	25,455.81 2.387.18	
	INFORMATION TECHNOLOGY MANAGER	175,985.46	34,350.98	6,661.13	854.99	1,181.20	
	GAS SPECIALIST, EXPERT	44,897.16	15,304.54	10.520.02	44,404.61	5,978.02	
	GENERATION MANAGER EXTERNAL AFFAIRS & PUBLIC POLICY MANAGER	193,293.04 127,640.00	37,350.48 12,965.40	16,536.03 6,657.70	5,100.00 2,200.00	22,481.10 11,200.96	
	GAS ENGR, CONSTR & OPS MANAGER	165,496.70	27,842.98	=	2,368.92	844.34	
	SAFETY AND SHARED SERVICES STRATEGIC PLANNING SPECIALIST, EXP/PRIN ELEC TRANSMISSION & DISTRIBUTION PROJECT MANAGER ESC, SR	161,620.84 133,630.48	29,852.41 17.242.77	2,147.11	312.20 660.34	3,976.08 1,802.70	
	ELEC TRANSMISSION & DISTRIBUTION PROJECT MANAGER ESC, SK ELEC TRANSMISSION & DISTRIBUTION SUPERVISOR	147,784.88	17,141.34	-	7,589.55	5,332.39	
	GENERATION HH (NUC) PROJECT MANAGER - ESC	138,723.50	· -	-	70,422.39	=	
	ELEC TRANSMISSION & DISTRIBUTION SUPERVISOR GENERATION SUPERVISOR	125,157.01 147.884.99	19,849.91	-	34,888.53 49,629.46	301.81 1.503.99	
	GENERATION (NUC) PROJECT MANAGER, SR ADVISING-ESC	159,996.00	23,649.39	-	66,924.98	159.00	
	GAS ENGR, CONSTR & OPS MANAGER INFORMATION TECHNOLOGY SENIOR MANAGER	153,250.30 161,939.83	25,835.21 31,586.39	1,450.75	50.00 1.000.00	822.93 2.921.89	
	GENERATION SUPERVISOR	161,939.83	22,823.01	-	35,152.15	4,882.17	
	ELEC TRANSMISSION & DISTRIBUTION DIRECTOR/CHIEF	190,493.95	40,169.25	70,203.35	1,500.00	3,715.51	
	ELEC TRANSMISSION & DISTRIBUTION SUPERVISOR ELEC TRANSMISSION & DISTRIBUTION MANAGER	82,973.49 159,935,14	20,238.23	- -	8,875.74 2,763.74	6,019.18 5,906.73	
	GAS ENGR, CONSTR & OPS SUPERVISOR	12,997.33	20,871.92	-	3,074.18	-	
	ELEC TRANSMISSION & DISTRIBUTION MANAGER INFORMATION TECHNOLOGY TELECOMMUNICATIONS ENGINEER-ESC, SENIOR	174,003.96 128,988.00	30,669.28 14,269.94	-	25,910.93 937.65	3,204.23 3,230.52	
	INFORMATION TECHNOLOGY TELECOMMUNICATIONS ENGINEER-ESC, SENIOR INFORMATION TECHNOLOGY APPLICATIONS OPS ANALYST, EXPERT-ESC	144,637.50	20,222,92		757.63	3,230.32 2,995.00	
	GAS ENGR, CONSTR & OPS DIRECTOR/CHIEF	174,549.16	40,200.89	10,450.60	674.40	3,995.93	
	INFORMATION TECHNOLOGY SUPERVISOR GAS ENGR, CONSTR & OPS MANAGER	130,172.20 160,902.00	18,381.91 31,180.93	12.122.67	-	15,492.74	
	SAFETY AND SHARED SERVICES CONSULTING REMED PRJECT MANAGER-ES	153,988.00	17,117.05	12,122.07	161.45	3,006.17	
	ELEC TRANSMISSION & DISTRIBUTION SUPERVISOR GAS ENGR, CONSTR & OPS GAS TRANSMISSION ENGINEER, EXP/PRIN	128,044.71 133,347.50	14,174.55	-	29,916.01 50.00	3,100.49 2,020.32	
	GAS ENGR, CONSTR & OPS GAS TRANSMISSION ENGINEER, EXP/PRIN INFORMATION TECHNOLOGY MANAGER	133,347.50 135,812.14	14,174.55 23,954.06	5,048.61	4.600.15	2,020.32 2,999.17	
	GAS ENGR, CONSTR & OPS CHIEF OF STAFF, PRINCIPAL	113,539.46	16,700.28	-	5,000.00	2,004.43	
	GAS ENGR, CONSTR & OPS CONTRACT ADMINISTRATOR/MGR HUMAN RESOURCES SENIOR MANAGER	90,412.73 180,215.46	36 596 86	21.683.34	10,000.00 2,500.00	807.56 1,285.87	
	ELEC TRANSMISSION & DISTRIBUTION DIRECTOR/CHIEF	181,037.57	38,278.15	17,866.10	17,074.92	10,637.54	
	GENERATION HH GENERATION PLANNER - ESC	95,907.03	22,528.27	· -	85,209.87	300.00	
	GENERATION (NUC) ENGINEER - ESC GENERATION HH (NUC) PROJECT MANAGER SR - ESC	128,154.00 17,778.97	15,959.32	-	4,222.78 24,331.64	5,084.89 88.56	
	GAS ENGR, CONSTR & OPS ASSET MANAGEMENT SPECIALIST, PRINCIPAL	178,190.50	34,116.91	5,175.80	· =	504.89	
	INFORMATION TECHNOLOGY BUSINESS SPECIALIST, PRIN GAS ENGR, CONSTR & OPS GAS ENGINEER, EXP/PRN	136,068.64 139,364.36	30,396.27 15,994.79	5,180.28	7,000.00 4,394.82	900.37 2,626.65	
	ELEC TRANSMISSION & DISTRIBUTION SUPERVISOR	134,513.04	19,025.73		20.367.75	8,514.76	
	SAFETY AND SHARED SERVICES DIRECTOR/CHIEF	195,532.14	43,896.02	89,006.32	262.50	23,431.66	
	GAS ENGR, CONSTR & OPS SENIOR MANAGER GENERATION INSTRUCTOR	167,717.50 126,017.86	33,989.13 13.688.26	84,222.88	19,366.51 20.671.37	4,898.66	
	GAS ENGR, CONSTR & OPS GAS DISTRIBUTION ENGINEER, SR/EXP	136,127.52	17,689.09	Ţ.,	4,619.88	6,358.63	
	ELEC TRANSMISSION & DISTRIBUTION COMPLIANCE SPECIALIST, EXP/PRIN FINANCE AND RISK BUSINESS FINANCE ANALYST, PRINCIPAL	163,242.96 145,959.86	33,747.01 26.416.01	-	6,233.23 3,633.85	15,007.62	
	FINANCE AND RISK BUSINESS FINANCE ANALYST, PRINCIPAL ELEC TRANSMISSION & DISTRIBUTION MANAGER	145,959.86 164,898.00	28,699.49		3,633.85 7,331.76	4,772.95	
	CUSTOMER CARE PRINCIPAL	86,666.64	-	=	50.00	5,691.61	
	GAS ENGR, CONSTR & OPS MANAGER GENERATION HBPP SITE CLOSURE SPECIALIST, EXPERT	148,405.84 154,500.00	28,815.52	=	21.095.03	8,188.53 17,524.20	
	GAS ENGR. CONSTR & OPS SUPERVISOR	159,973.64	24,660.74		11,380.68	-	
	GENERATION PRJ ENGINEER-ESC INFORMATION TECHNOLOGY WORK METHODS & PROCEDURES SPECLST, EXP	128,454.00 153,897.20	14,509.43 27,220.00	-	27,703.86 5,000.00	1,738.67 9,949.94	
	INFORMATION TECHNOLOGY WORK METHODS & PROCEDURES SPECEST, EXP INFORMATION TECHNOLOGY SOLUTIONS ARCHITECT, PRINCIPAL	153,897.20 163.761.64	27,220.00 25,321.74	-	5,000.00	3,640.74	
	SAFETY AND SHARED SERVICES MANAGER	131,142.14	17,720.13	5,685.75	5,000.00	13,241.00	
	GENERATION DIRECTOR/CHIEF GENERATION PRINCIPAL	221,386.46 148,531.70	61,141.34 20,590.29	151,123.28	2,432.64	14,333.99 2.504.82	
	ELEC TRANSMISSION & DISTRIBUTION DISTRIBUTION STANDARDS SPC, SR/EXP	135,662.36	17,589.66		1,970.71	4,140.15	
	CUSTOMER CARE MANAGER	175,241.04	32,869.98	11,148.34	7,703.62	2,797.60	
	GAS ENGR, CONSTR & OPS GAS CONTRACT SPECIALIST, EXP/PRIN GAS ENGR. CONSTR & OPS SUPERVISOR	125,336.48 125,457,64	16,140.67 19,377.77	- -	40.00 22.437.66	591.06 1.728.99	
	CUSTOMER CARE DIRECTOR/CHIEF	219,505.14	52,749.66	100,482.62	5,150.91	18,098.82	
	GAS ENGR, CONSTR & OPS SUPER VISOR SAFETY AND SHARED SERVICES MANAGER	128,023.54 164,989.20	8,664.26 29.576.22	-	28,368.24 4,438.54	11,013.42 24,746.74	
	SAFETY AND SHARED SERVICES MANAGER GENERATION PRJ ENGINEER-ESC	164,989.20 114.862.88	29,5 /6.22	-	4,438.54 10.843.20	24,746.74 3.543.78	
	GAS ENGR, CONSTR & OPS CONSULTANT	133,319.16	12,706.23	-	2,500.00	16,953.76	
	INFORMATION TECHNOLOGY PROGRAMMER ANALYST, SENIOR CUSTOMER CARE. ANALYST, JRNY/SR/EX/PRIN	128,069.80 178,809.54	14,166.06 36.047.69	23,452,17	1,264.89 3,596.64	540.00	
	INFORMATION TECHNOLOGY PROGRAMMER ANALYST, EXP/PRN	134,323.44	16,426.33	23,432.17	1,783.28	5,170.15	
	INFORMATION TECHNOLOGY PROGRAMMER ANALYST, SENIOR	131,617.86	15,118.30	-	3,470.88	1,800.00	
	ELEC TRANSMISSION & DISTRIBUTION SUPERVISOR	145,842.36	22,549.93	-	44,988.79	5,410.06	

AST NAME INITIALS OCCUPATION	BASE COMPENSATION PAYMENTS (1)	INCENTIVE PAYMENTS (2)	LONG TERM INCENTIVE PROGRAM PAYMENTS (3)	OTHER PAYMENTS (4)	EXPENSE REIMBURSEMENTS (5)	NOTES
GENERATION SUPERVISOR	147,502.34	20,202.42	-	18,566.17	3,411.37	,
ELEC TRANSMISSION & DISTRIBUTION SUPERVISOR ELEC TRANSMISSION & DISTRIBUTION SUPERVISOR	136,542.64 134,409.16	4,964.48 15.894.02	-	58,852.02 89,282.50	3,471.56 35,269.97	
SAFETY AND SHARED SERVICES SUPPLIER QUALITY/RESP SR/EXP/PRIN	132,827.04	14,061.87		1,150.00	10,652.34	
SAFETY AND SHARED SERVICES LAND PLANNER, SENIOR	130,394.00	14,380.14	-	5,083.77	1,797.45	
GAS ENGR, CONSTR & OPS GAS QUALITY MANAGEMENT SPECIALIST, SR/EXP/PRIN GENERATION SUPERVISOR	133,899.96 143,178.76	15,106.04	-	50.00 28,115.03	4,141.48 3,040.25	
SAFETY AND SHARED SERVICES PRINCIPAL	144,521,04	25.617.92	-	20,113.03	12.402.32	
GENERATION (NUC) WORK WEEK MANAGER - ESC/SR	138,072.01	7,887.22	-	12,431.72	2,434.34	
ELEC TRANSMISSION & DISTRIBUTION MANAGER	78,073.32	30,491.29	-	2,354.28	2,447.97	
GAS ENGR, CONSTR & OPS MANAGER GAS ENGR, CONSTR & OPS SUPERVISOR	152,490.16 127,640.00	19,690.76 16,064.40		1,000.00 234.00	689.28 261.94	
ELEC TRANSMISSION & DISTRIBUTION SUPERVISOR	132,323.30	20,455.34	-	29,651.07	10,465.07	
GENERATION INSTRUCTOR	45,647.18	15,342.92	-	4,273.92	-	
ELECTRIC SUPERVISOR HUMAN RESOURCES LEARNING STRATEGIST	88,450.44 132,383,86	15.141.83	-	1,500.00	2.679.92	
HUMAN RESOURCES LEARNING STRATEGUTS ELEC TRANSMISSION & DISTRIBUTION SUPERVISOR	166.223.16	22.453.15		1,500.00	4.249.50	
GAS ENGR, CONSTR & OPS GAS DISTRIBUTION ENGINEER	143,508.00	16,627.01	-	220.59	2,869.79	
ELEC TRANSMISSION & DISTRIBUTION PRINCIPAL		25,199.83	-			
GAS ENGR, CONSTR & OPS SUPERVISOR GAS ENGR, CONSTR & OPS BUSINESS ANALYST, PRINCIPAL	124,504.01 131.648.84	23.341.76	-	46,586.22 25.00	1,465.01 205.86	
SAFETY AND SHARED SERVICES LAND PLANNER, SENIOR	126,702.00	13,972.49	-	13,979.58	5,443.61	
GENERATION (NUC) CONSULTING ENGINEER, SENIOR - ESC	156,130.00	17,354.63	=	9,079.20	-	
GAS ENGR, CONSTR & OPS GAS PROGRAM MANAGER, SENIOR	132,166.66	14,152.60	-	6,950.00	1,352.59	
ENERGY POLICY & PROCUREMENT ENERGY COMPLIANCE & REPORTING ANALYST, P INFORMATION TECHNOLOGY SUPERVISOR	135,606.52 5 303 03	16,014.22	-	4,700.00	1,195.78	
ELEC TRANSMISSION & DISTRIBUTION MANAGER	139,858.90	22,450.00	= =	90.00	2,290.70	
ELEC TRANSMISSION & DISTRIBUTION RAP ENGINEER, SENIOR	140,950.44	15,079.83	=	800.00	3,957.59	
ELEC TRANSMISSION & DISTRIBUTION PROTECTION ENGINEER, SR	100,061.33	23,811.25	-	13,673.83	1,940.12	
ELEC TRANSMISSION & DISTRIBUTION ELECTRIC DISTRIBUTION ENGINEER REGULATORY AFFAIRS RATE DATA ANALYST, EXPERT	136,668.00 139,851.86	17,815.54 16,485.70	-	2,350.00	272.85	
ELEC TRANSMISSION & DISTRIBUTION ELECTRIC STDS ENGINEER, JRNY/SR	121,594.01	13,206.56	-	2,330.00	142.84	
INFORMATION TECHNOLOGY PRODUCT OWNER, EXPERT	8,636.37		=	-	=	
CUSTOMER CARE CUSTOMER RELATIONSHIP MANAGER, EXP/PRIN INFORMATION TECHNOLOGY SUPERVISOR	85,675.82 146,200.70	15,038.27	=	3,703.21	5,547.24	
INFORMATION TECHNOLOGY SUPERVISOR GAS ENGR, CONSTR & OPS GAS METHODS & PROCEDURES SPECIALIST, SR/EXP	146,299.70 127.891.14	20,348.24 14.425.52	=	1,147.84	80.00 8,422.07	
INFORMATION TECHNOLOGY PROGRAMMER ANALYST, SENIOR	129,472.34	13,960.28		=	=	
GAS ENGR, CONSTR & OPS MANAGER	172,456.46	33,485.33	2,274.30	6,066.88	21,530.62	
GAS ENGR, CONSTR & OPS SUPERVISOR ELEC TRANSMISSION & DISTRIBUTION ELECTRIC DISTRIBUTION ENGINEER	132,227.04 136,668.00	23,408.06 15.824.69	=	18,968.32 525.60	15,497.06 61.08	
GAS ENGR, CONSTR & OPS MANAGER	136,668.00 157,722.46	15,824.69 26,788.26	10,038.00	323.00	13,666.75	
ELEC TRANSMISSION & DISTRIBUTION INDUSTRIAL POWER ENGINEER	133,330.58	· -	=	36,433.91	3,095.62	
CUSTOMER CARE SENIOR MANAGER	179,651.96	34,687.55	30,315.88	4,390.88	6,762.61	
ELEC TRANSMISSION & DISTRIBUTION RESOURCE MGMT PROCESS SPEC, PRINCIPAL ELEC TRANSMISSION & DISTRIBUTION ELECTRIC DISTRIBUTION ENGINEER	140,836.70 138,944.00	24,869.61 16.616.14	-	1,118.43 16,232.22	1,353.92	
SAFETY AND SHARED SERVICES MANAGER	183,166.86	35,481.97	2,147.11	11,080.16	27,422.68	
GAS ENGR, CONSTR & OPS GAS DISTRIBUTION ENGINEER	133,082.00	14,789.15	-,,	· -	489.08	
INFORMATION TECHNOLOGY PROGRAMMER ANALYST, EXP/PRN	137,527.62	19,302.59	=	8,576.40	540.00	
ELEC TRANSMISSION & DISTRIBUTION MANAGER REGULATORY AFFAIRS DIRECTOR/CHIEF	139,721.14 214.762.50	24,175.18 55,109.81	106,076.62	11,847.00 7.189.44	5,057.73 1,169.66	
GENERAL COUNSEL ATTORNEY	195,245.64	64,677.35	95,188.45	1,470.00	2,917.17	
SAFETY AND SHARED SERVICES MANAGER	147,375.00	30,992.60	2,901.50	4,250.71	12,172.62	
INFORMATION TECHNOLOGY CYBER THREAT SPECIALIST, SR/EXP/PRIN ELEC TRANSMISSION & DISTRIBUTION ELECTRIC STDS ENGINEER, JRNY/SR	177,016.66 152,970.00	21,560.37 17,629.53	-	3,307.56	8.918.65	
ELEC TRANSMISSION & DISTRIBUTION ENGINEER, PRINCIPAL	178,701.20	34,781.31	- -	2,520.90	5,955.91	
SAFETY AND SHARED SERVICES ENVIRONMENTAL POLICY SPECIALIST, PRN	150,066.52	25,159.63	10,671.92	· =	18,276.77	
GAS ENGR, CONSTR & OPS MANAGER ELEC TRANSMISSION & DISTRIBUTION WORK METHODS & PROCED SPCLIST/SR/EXP	165,305.54 140,041.66	30,548.03 20,289.36	4,671.73	150.00	10,814.68 27,027.67	
ELEC TRANSMISSION & DISTRIBUTION WORK METHODS & PROCED SPCLIST/SR/EXP	155,415.00	14,103.33	= =		7,952.33	
ELEC TRANSMISSION & DISTRIBUTION COMPLIANCE SPECIALIST, EXP/PRIN	145,073.84	26,171.60	-	-	449.00	
ELEC TRANSMISSION & DISTRIBUTION SUPERVISOR	121,857.76	=	-	51,965.91	21.95	
GAS ENGR, CONSTR & OPS BUSINESS ANALYST, PRINCIPAL INFORMATION TECHNOLOGY SUPERVISOR	139,778.54 132.691.25	17,524.81 16,658.09	-	25.00	292.00 35.00	
INFORMATION TECHNOLOGY SUPERVISOR INFORMATION TECHNOLOGY PROGRAMMER ANALYST, SENIOR	132,091.25	18,496.46	- -	1,280.00	33.00	
ELEC TRANSMISSION & DISTRIBUTION SUPERVISOR	161,613.66	22,869.96	-	2,122.40	3,966.03	
GENERATION (NUC) PERF IMPROVEMENT COORD-ESC, SENIOR CUSTOMER CARE PRINCIPAL	112,957.06 174.000.00	18,316.18 21,141.92	19,191.13	48,236.41	115.00 2,132.77	
CUSTOMER CARE PRINCIPAL GENERATION SUPERVISOR	174,000.00 150.823.20	21,141.92 20,753.44	19,191.13	14,878.51	2,132.77 217.13	
ELEC TRANSMISSION & DISTRIBUTION SUPERVISOR	155,651.04	24,844.11		17,657.14	521.38	
GAS ENGR, CONSTR & OPS BUSINESS PROCESS ANALYST, EXPERT	128,930.04	14,784.09		· =	5,198.31	
GAS ENGR, CONSTR & OPS DIRECTOR/CHIEF GENERATION SUPERVISOR	197,688.62 150,972.54	39,329.83 21,405.82	40,731.81	1,250.00 53,278.75	10,203.09 274.96	
HUMAN RESOURCES LABOR RELATIONS SPECIALIST, SR/EXP	74,885.25	17,862.13	= = = = = = = = = = = = = = = = = = = =	9,911.34	3,389.02	
GENERATION (NUC) SCHEDULER, SENIOR - ESC	137,640.00	15,838.29	=	12,407.50	=	
INFORMATION TECHNOLOGY PRODUCT SPECIALIST, SR/EXP	142,900.43	19,180.99	-	3,321.54	1,941.01	
HUMAN RESOURCES BUSINESS ANALYST, PRINCIPAL EXTERNAL AFFAIRS & PUBLIC POLICY SENIOR MANAGER	132,899.80 156,691.98	25,475.13 31,697.50	11,235.00	2,750.24	10,099.29 4,424.12	
ELEC TRANSMISSION & DISTRIBUTION SUPERVISOR	134,720.04	18,075.11	11,233.00	11,958.37	3,195.75	
GAS ENGR, CONSTR & OPS GAS PROCESS SAFETY ENGINEER, EXP/PRIN	133,056.00	18,900.82	-	2,200.00	3,503.43	
ELEC BUSINESS AND PERFORMANCE MGMT MANAGER/SPLIST	30,476.18	26.621.00	0.000.00	20,000.00	-	
ENERGY POLICY & PROCUREMENT DAY AHEAD ANALYST, PRINCIPAL INFORMATION TECHNOLOGY SOLUTIONS ARCHITECT, SR/EXP	151,287.50 46.636.38	26,621.88	9,395.89	1,180.72	270.00	
GAS ENGR, CONSTR & OPS SUPERVISOR	130,940.14	20,184.98		5,898.25	17,564.63	
SAFETY AND SHARED SERVICES REMEDIATION, PROJECT MANAGER SR.	135,500.00	15,061.87	-	=	1,633.58	
INFORMATION TECHNOLOGY SUPERVISOR INFORMATION TECHNOLOGY SENIOR DIRECTOR	135,099.96 241.406.70	17,333.51 101,041.43	135,257.29	3,377.50 9,893.20	14,973.81 42.829.15	
GENERATION HH (NUC) ENGINEER, ADVISING SR/PRIN - ESC	241,406.70 191,563.80	101,041.43	133,257.29	25,083.40	42,029.13	
CUSTOMER CARE TARIFF ANALYST, PRINCIPAL	135,378.46	24,051.99	=	75.00	1,659.72	
ELEC TRANSMISSION & DISTRIBUTION PRINCIPAL INFORMATION TECHNOLOGY SUPERVISOR	141,509.96 129.354.16	27,083.56 19,790.45	-	2.000.00	7,782.30 5,312.47	
INFORMATION TECHNOLOGY SUPERVISOR GENERATION SPECIALIST JRNY/SR/EXP	129,354.16 157,465.80	19,790.45	-	2,000.00 19,922.72	5,312.47 302.18	
	, 705.00	,0.00		,	.02.10	

ME INITIALS	OCCUPATION	BASE COMPENSATION PAYMENTS (1)	INCENTIVE PAYMENTS (2)	LONG TERM INCENTIVE PROGRAM PAYMENTS (3)	OTHER PAYMENTS (4)	EXPENSE REIMBURSEMENTS (5)	NOTES
	ELEC TRANSMISSION & DISTRIBUTION SUBSTATION ENGR-PRJ ENGG, SR ELEC TRANSMISSION & DISTRIBUTION RAP ENGINEER. SENIOR	140,505.00 100,634.44	17,667.49 4,150.11	-	4,045.80 5.476.12	15,344.37 2,839.51	
	ELEC TRANSMISSION & DISTRIBUTION SUPERVISOR ELEC TRANSMISSION & DISTRIBUTION SUPERVISOR	153,055.30	21,701.13	=	5,476.12 49,493.40	2,839.51	
	GENERATION (NUC) PROJECT MANAGER, SENIOR - ESC	145,664.00	16,761.88		20,633.99	264.00	
	HUMAN RESOURCES DIRECTOR/CHIEF ELEC TRANSMISSION & DISTRIBUTION SUPERVISOR	183,305.84 132,144,66	41,151.27 9,553.69	73,425.24	5,667.77 17.784.74	2.790.93	
	SAFETY AND SHARED SERVICES SPECIALIST, PRINCIPAL	150,497.86	19,189.58	=	5,017.24	2,853.70	
	ELEC TRANSMISSION & DISTRIBUTION SUPERVISOR GAS ENGR. CONSTR & OPS MANAGER	147,805.04 139,886,64	20,956.75	-	76,239.58	2,038.90 7.233.86	
	GAS ENGR, CONSTR & OPS GAS FIMP ENGINEER, EXP/PRIN	150,347.32	17,136.27	-	1,575.00	9,182.94	
	INFORMATION TECHNOLOGY BUSINESS ARCHITECT, SR/PRINCIPAL INFORMATION TECHNOLOGY SUPERVISOR	172,200.00 150.199.64	14,009.89 23,786.30	÷	1,100.00	4,048.00 9,074.53	
	ELEC TRANSMISSION & DISTRIBUTION SUPERVISOR	53,156.75	14,488.93	-	49,897.14	9,074.53 3,830.10	
	GENERATION SUPERVISOR	149,134.50	21,079.76		30,246.65	4,600.87	
	ELEC TRANSMISSION & DISTRIBUTION TECHNICAL PROJECT MANAGER, EXP/PRIN INFORMATION TECHNOLOGY PROJECT MANAGER, PRINCIPAL	185,765.04 162,121,10	37,063.42 26,454.16	11,771.06	9,931.28 3.174.30	5,266.77 7,268.97	
	CUSTOMER CARE MANAGER	136,076.62	20,783.29	÷	-	5,356.74	
	ELEC TRANSMISSION & DISTRIBUTION MANAGER ELEC TRANSMISSION & DISTRIBUTION SUPERVISOR	188,434.66 140,165,96	31,728.97 20,461.26	26,181.61	4,828.00 31.301.02	1,141.87 3,251.92	
	GENERATION (NUC) PERF IMPROVEMENT COORD-ESC	126,972.00	8,518.42	-	19,571.39	1,843.04	
	GENERATION (NUC) QUALITY AUDITOR - ESC/SR	136,480.00 32,012,97	16,930.19 46,440.36	22 402 00	13,196.23 25,209.77	-	
	CUSTOMER CARE DIRECTOR/CHIEF ELEC TRANSMISSION & DISTRIBUTION TRAINING & SIMULATION SPECIALIST/INSTR	32,012.97 127,784.70	15,098.45	33,482.88	1,000.00	3,941.97	
	EXTERNAL AFFAIRS & PUBLIC POLICY COMMUNICATIONS REP, PRINCIPAL	131,345.74	11,941.20	=	4,011.16	3,865.65	
	INFORMATION TECHNOLOGY MANAGER SAFETY AND SHARED SERVICES LAND SURVEYOR, PRINCIPAL	172,516.84 142.094.00	34,780.99 15.730.37	-	1,422.98 6.049.82	10,965.55 1,905.10	
	CUSTOMER CARE DIRECTOR/CHIEF	167,633.43	36,681.12	30,315.88	15,705.36	12,115.32	
	CUSTOMER CARE SENIOR MANAGER ELEC TRANSMISSION & DISTRIBUTION SUPERVISOR	171,016.64 128,720.16	33,020.22 18,309.59	14,960.05	3,125.00 100.00	7,359.18 5,838.17	
	ELEC TRANSMISSION & DISTRIBUTION SUPERVISOR ELEC TRANSMISSION & DISTRIBUTION BUSINESS SYSTEM SPECIALIST, EXPERT	128,720.16 143,418.20	18,309.59 16,124.23	=	6,363.56	5,838.17 5,530.61	
	GENERATION DIRECTOR/CHIEF	181,991.36	37,793.46	10,734.36	5,370.24	7,095.64	
	GENERATION (NUC) ENGINEER, PRINCIPAL - ESC ELEC TRANSMISSION & DISTRIBUTION ENGR-PRJ ENGG,SR CNSLTNG	167,902.00 170.208.00	28,191.62 19,708.95	-	6,901.59 20.388.29	35,953.32 1,422.77	
	GENERATION ASSET STRATEGY ANALYST, EXPERT	129,051.50	14,724.98	÷	50.00	4,937.51	
	SAFETY AND SHARED SERVICES DIRECTOR/CHIEF ELEC TRANSMISSION & DISTRIBUTION SUPERVISOR	241,882.04 131,891.64	51,402.88 17,229.88	152,739.45	1,900.00 50.00	1,041.76 12,531.65	
	INFORMATION TECHNOLOGY PROGRAMMER ANALYST, EXP/PRN	145,383.34	19,589.86	- -	12,553.88	12,331.03	
	HUMAN RESOURCES BUSINESS ANALYST, PRINCIPAL	151,416.30	25,576.20	4,608.45	-	270.40	
	ELEC TRANSMISSION & DISTRIBUTION SUPERVISOR CUSTOMER CARE PROGRAM MANAGER, SR/EXP/PRIN	132,492.16 138,000,00	21,419.05 12,595.95	- -	56,764.05 2,653.80	3,862.32 3,108.73	
	ELEC TRANSMISSION & DISTRIBUTION MANAGER	171,000.00	-	=	46,807.13	17,657.81	
	CUSTOMER CARE SUPERVISOR EXTERNAL AFFAIRS & PUBLIC POLICY CUST CARE MARKET RESEARCH ANALYST	132,167.36 141.558.54	18,777.50 19,325.95	÷	3,166.59 4.812.84	5,232.54	
	GENERATION SUPERVISOR	152,095.85	21,439.52	- -	43,201.24	495.00	
	GAS ENGR, CONSTR & OPS BUSINESS SYSTEM SPECIALIST, SR/EXP	128,564.54	11,122.41	-	2,386.20	14,145.22	
	GENERATION SUPERVISOR ELEC TRANSMISSION & DISTRIBUTION SUPERVISOR	147,136.89 134,109.66	25,783.16 19,933.00	= =	15,536.90 56,271.82	18,316.90 1,072.97	
	ENERGY POLICY & PROCUREMENT SENIOR MANAGER	164,156.22	29,235.77	21,175.42	253.00	2,896.53	
	CUSTOMER CARE MANAGER ELEC TRANSMISSION & DISTRIBUTION DIRECTOR/CHIEF	140,807.12 189.418.30	24,955.61 48 204 16	26 988 50	3,874.96 160.10	34,918.18 3.428.60	
	HUMAN RESOURCES SUPERVISOR	149,946.50	20,219.79	-	527.50	4,905.99	
	GENERATION SUPERVISOR ELEC TRANSMISSION & DISTRIBUTION ATS ENGINEER SR/EXP/PRIN	149,152.84 167,523.30	23,039.89 18,842.36	÷	17,759.16	=	
	GAS ENGR, CONSTR & OPS PROJECT MANAGER ESC	60,476.17	-	-	2,619.30	939.55	
	INFORMATION TECHNOLOGY PROGRAMMER ANALYST, SENIOR	129,169.14	13,763.76	-	25.00	687.48	
	ENERGY POLICY & PROCUREMENT DAY AHEAD ANALYST, PRINCIPAL GENERATION (NUC) ENGINEER - ESC	157,202.14 139,300.00	27,861.43 15,321.03	-	909.76 10,387.50	1,022.52	
	GAS ENGR. CONSTR & OPS SUPERVISOR	130,174.96	22,103.69	-	27,401.84	817.16	
	ELEC TRANSMISSION & DISTRIBUTION SUBSTATION ENGR-PRJ ENGG, SR INFORMATION TECHNOLOGY PROGRAMMER ANALYST, EXP/PRN	152,970.00 147,204.14	17,709.57 16,940.03	-	2,757.61 2,050.00	922.58	
	GAS ENGR, CONSTR & OPS DIRECTOR/CHIEF	162,006.94	31,239.90	1,798.93	6,500.00	11,139.99	
	INFORMATION TECHNOLOGY PROGRAMMER ANALYST, SENIOR ELEC TRANSMISSION & DISTRIBUTION SENIOR DIRECTOR	129,199.64 239,777.36	14,938.73 84,601.75	161,308.34	25,076.20	6,906.54	
	GAS ENGR, CONSTR & OPS BUSINESS PROCESS ANALYST, PRINCIPAL	239,777.36 164,883.00	26,558.29	101,308.34	25,076.20	6,906.54 8,375.50	
	INFORMATION TECHNOLOGY BUSINESS ARCHITECT, SR/PRINCIPAL HUMAN RESOURCES GENERALIST, PRINCIPAL	142,431.20	22,737.14	-	100.00	533.01	
	HUMAN RESOURCES GENERALIST, PRINCIPAL GAS ENGR. CONSTR & OPS SUPERVISOR	154,474.54 142.414.56	27,104.22 23,830.24	- -	1,000.00 3,200.00	533.01 6.348.04	
	HUMAN RESOURCES INSTRUCTIONAL DESIGNER, EXP/PRIN	141,137.66	24,674.18	-	100.00	2,429.03	
	INFORMATION TECHNOLOGY PROGRAMMER ANALYST, SENIOR CUSTOMER CARE MANAGER	129,534.36 143,083,80	13,887.58 25,095.91	5,558.56	18,303.20 1.019.23	9,947.88	
	GAS ENGR, CONSTR & OPS GAS TRANSMISSION PRODUCT MANAGER, EXP/PRIN	126,643.36	13,900.82	05.6 <i>دد,د</i> -	3,214.24	14.90	
	ELEC TRANSMISSION & DISTRIBUTION SUPERVISOR INFORMATION TECHNOLOGY DIRECTOR/CHIEF	134,776.46 211,750.00	21,798.69 47,158.75	93,367.55	19,603.97 4,200.00	8,112.11 4,613.33	
	INFORMATION (NUC) RAD PROTCTN ENGR-ESC	211,750.00 167,688.00	47,158.75 27,968.36	93,367.55	4,200.00 11.820.04	4,613.33 3,900.71	
	ENERGY POLICY & PROCUREMENT MANAGER	177,403.54	34,392.08	÷	4,250.00	498.44	
	CUSTOMER CARE CUSTOMER RELATIONSHIP MANAGER, EXP/PRIN FINANCE AND RISK DIRECTOR/CHIEF	130,716.96 186,203.70	7,903.14 43,933.09	23,151.23	120.00	5,422.12 3,347.50	
	GENERATION (NUC) PROCEDURE WRITER- ESC/SR	150,010.00	21,313.94	23,131.23	10,006.64	244.56	
	GAS ENGR, CONSTR & OPS MANAGER INFORMATION TECHNOLOGY PROGRAMMER ANALYST, SENIOR	133,718.04 100,029.39	14,518.76 16,771.85	-	922.85	2,441.49	
	INFORMATION TECHNOLOGY BUSINESS ARCHITECT, EXPERT	100,029.39 145,248.54	17,087.02	=	922.85 4,636.24	2,350.00	
	FINANCE AND RISK FINANCIAL ANALYST, EXP/PRIN	125,364.34	14,161.09	-	1,845.17	572.36	
	GAS ENGR, CONSTR & OPS GAS FIMP ENGINEER, EXP/PRIN GAS ENGR, CONSTR & OPS BUSINESS PERFORMANCE ANALYST	133,701.25 133,017.83	15,651.64 15,193.11	-	1,778.00	4,722.50 269.40	
	GENERATION SUPERVISOR	160,894.34	22,173.10	-	23,770.33	2,397.25	
	GENERATION PRJ ENGINEER-ESC GAS ENGR, CONSTR & OPS MANAGER	128,454.00 125,472.50	13,639.90 20,741.33	-	3,141.69 42.823.37	6,224.04 25,684.51	
	HUMAN RESOURCES RECRUITER, EXPERT	125,472.50 109,984.47	20,741.33	- -	42,823.37 13,000.00	25,684.51 477.19	
	GAS ENGR, CONSTR & OPS GAS QUALITY MANAGEMENT SPECIALIST, SR/EXP/PRIN	113,968.96	16,809.89	-	10,000.00	23,028.38	
	FINANCE AND RISK SUPERVISOR SAFETY AND SHARED SERVICES MANAGER	24,571.43 153,750.00	20,321.05	- -	100.00	2,400.02	
		,.50.00	,		223.00	2,100.02	

LAST NAME	INITIALS	OCCUPATION	BASE COMPENSATION PAYMENTS (1)	INCENTIVE PAYMENTS (2)	LONG TERM INCENTIVE PROGRAM PAYMENTS (3)	OTHER PAYMENTS (4)	EXPENSE REIMBURSEMENTS (5)	NOTES
		INFORMATION TECHNOLOGY SOLUTIONS ENGINEER, SR/EXP/PRIN ELEC TRANSMISSION & DISTRIBUTION SUPERVISOR	164,922.64 135.092.04	28,109.36 24,869.72	3,411.45	18,243.48	3,851.35 11.618.02	
		GENERATION MANAGER	186,516.64	35,551.96	5,180.28	3,000.00	9,975.22	
		ELEC TRANSMISSION & DISTRIBUTION SUPERVISOR	137,564.96	19,672.53	· -	41,822.20	3,621.83	
		GENERATION SUPERVISOR GAS ENGR, CONSTR & OPS GAS RESERVOIR SPECIALIST, EXPERT	142,492.36 156,994.79	20,105.86 18,197.21	-	3,203.63	1,198.93 5,118.99	
		INFORMATION TECHNOLOGY PROJECT MANAGER, EXPERT	144,253.84	17,124.21		5,205.05	1,609.95	
		HUMAN RESOURCES GENERALIST, PRINCIPAL	106,890.82	13,320.90	-	5,974.64	307.01	
		GENERAL COUNSEL SUPERVISOR GAS ENGR, CONSTR & OPS SUPERVISOR	133,729.00 143,583.70	11,564.63 24,118.33	-	-	4,413.39 8,049.32	
		CUSTOMER CARE SENIOR MANAGER	143,583.70	24,118.33 31,509.65	32.170.04	2,750.00	5,346.48	
		GENERATION HH (NUC) ENGINEER, ADVISING SR/PRIN - ESC	172,794.80		=	25,820.92	· -	
		HUMAN RESOURCES SENIOR MANAGER ELEC TRANSMISSION & DISTRIBUTION ATS ENGINEER SR/EXP/PRIN	176,325.80 147,516.88	30,153.82 17.631.91	25,300.66	12,416.80 39,881.86	2,154.46 37,798.79	
		ELEC TRANSMISSION & DISTRIBUTION ATS ENGINEER SE/EAF/PRIN ELEC TRANSMISSION & DISTRIBUTION ELECTRIC PROGRAM MANAGER, SENIOR	147,516.88	17,031.91		39,881.80	1,713.61	
		GENERATION (NUC) ENGINEER - ESC	133,614.65	16,553.02	=	18,817.99	8,491.99	
		SAFETY AND SHARED SERVICES SUPPLY CHAIN BUSINESS OPERATIONS, PRN ELEC TRANSMISSION & DISTRIBUTION SUPERVISOR	133,721.64 139,824.36	21,643.13 18 474 73	=	6,535.16 22,356.62	€	
		GAS ENGR, CONSTR & OPS SENIOR MANAGER	139,824.36	20.176.27	= = = = = = = = = = = = = = = = = = =	22,330.02 9.079.28	34.257.96	
		GAS ENGR, CONSTR & OPS PRINCIPAL	165,000.00	7,872.47	Ē	10,873.08	6,496.06	
		INFORMATION TECHNOLOGY STORAGE MGT ADMINISTRATOR, SENIOR GAS ENGR, CONSTR & OPS BUSINESS SYSTEM SPECIALIST, SR/EXP	133,921.13 149.316.65	15,755.05 24.082.96	=	9,104.84 2,651.52	1,440.66 2,509.92	
		ELEC TRANSMISSION & DISTRIBUTION MANAGER	156,560.00	28,180.54	= =	2,031.32 9.685.84	2,509.92 4,551.21	
		SAFETY AND SHARED SERVICES SUPERVISOR	131,493.34	17,517.51	-	4,391.89	1,634.71	
		INFORMATION TECHNOLOGY SUPERVISOR	145,608.68 125,050.04	20,053.29 8 366.40	=	225.00	960.79 4.804.49	
		ELEC TRANSMISSION & DISTRIBUTION TRAINING & SIMULATION SPECIALIST/INSTR ELEC TRANSMISSION & DISTRIBUTION ELECTRIC DISTRIBUTION ENGINEER	125,050.04 136,668.00	8,366.40 16,002.53	- -	21,113.83 1,517.68	4,804.49 359.02	
		EXT AFFAIRS AND PUBLIC POLICY REPR, EXP/PRIN/MGR	31,736.25	10,292.25	-	4,208.01	135.30	
		INFORMATION TECHNOLOGY BUSINESS ANALYST, PRINCIPAL	148,393.64	28,766.36	-	7,571.44	5,860.41	
		GENERATION SPECIALIST/SR FINANCE AND RISK ANALYST	135,042.96 126,105,54	11,675.87 14.892.94		13,683.20 2,501.26	3,395.11 6,087.24	
		INFORMATION TECHNOLOGY PROJECT MANAGER, PRINCIPAL	152,116.54	20,968.10	-	2,678.44	5,154.57	
		GENERATION INSTRUCTOR	124,707.36	13,917.99	-	14,985.18		
		GAS ENGR, CONSTR & OPS SUPERVISOR ELEC TRANSMISSION & DISTRIBUTION ELECTRIC QUALITY CONTROL SPECIALIST, EXP	141,295.68 132.877.44	5,578.56 18.225.92	-	384.34 13.020.67	822.19 6.639.85	
		INFORMATION TECHNOLOGY PROGRAMMER ANALYST, SENIOR	134,493.00	19,102.39	- -	4,827.44	891.38	
		ELEC TRANSMISSION & DISTRIBUTION ELECTRIC STDS ENGINEER, JRNY/SR	152,970.00	17,709.57	-	2,648.31	1,713.22	
		ELEC TRANSMISSION & DISTRIBUTION SUPERVISOR INFORMATION TECHNOLOGY PROJECT MANAGER, PRINCIPAL	151,429.54 170,615,64	21,514.37 29,293.48	-	19,383.50 8,965.06	6,746.01 4,029.62	
		INFORMATION TECHNOLOGY BUSINESS SPECIALIST, PRIN	110,930.54	16,061.71	- -	5,000.00	12,529.17	
		GENERATION (NUC) EMERGENCY PLANNING COORD-ESC/ SR	128,068.00	14,659.70	-	4,914.47	8,258.28	
		ELEC TRANSMISSION & DISTRIBUTION PROJECT MANAGER BSENGR-ESC, SR INFORMATION TECHNOLOGY ENTERPRISE CHANGE ADVISOR, EXP/PRIN/CHIEF	134,723.10 151.838.37	14,232.70 28,441.28	15.081.75	2,744.12 7,470.01	7,944.31 811.15	
		INFORMATION TECHNOLOGY ENTERPRISE CHANGE ADVISOR, EXP/PRIN/CHIEF INFORMATION TECHNOLOGY SENIOR MANAGER	175.248.14	28,441.28 34.220.78	12,058.55	7,470.01	8.780.85	
		ELEC TRANSMISSION & DISTRIBUTION SUPERVISOR	134,820.84	11,159.89	=	16,087.09	=	
		CUSTOMER CARE PRINCIPAL ELEC TRANSMISSION & DISTRIBUTION ELECTRIC PROGRAM MANAGER, PRINCIPAL	25,178.57 87,191.59	23.806.78	=	2,625.69	271.98 534.70	
		ELEC TRANSMISSION & DISTRIBUTION ELECTRIC PROGRAM MANAGER, PRINCIPAL ELECTRANSMISSION & DISTRIBUTION SUPERVISOR	32,608.33	2,847.78	= =	20,242.09	241.29	
		ELEC TRANSMISSION & DISTRIBUTION SUPERVISOR	130,345.11	-	Ē	82,478.81	6,468.80	
		GAS ENGR, CONSTR & OPS MANAGER ELEC TRANSMISSION & DISTRIBUTION SUPERVISOR	77,014.71 152,682,14	23,985.30 22,212.57	Ē	2,532.68 2,525.40	1,154.42 2,609.17	
		ELEC TRANSMISSION & DISTRIBUTION SUPERVISOR ELEC TRANSMISSION & DISTRIBUTION ELEC DISTRIBUTION OPS ENGINEER	132,082.14	14.002.84	= =	2,323.40 17.218.47	2,609.17 832.90	
		ELEC TRANSMISSION & DISTRIBUTION MANAGER	151,893.00	26,820.52	Ē	13,575.52	10,199.82	
		ELEC TRANSMISSION & DISTRIBUTION SUPERVISOR ELEC TRANSMISSION & DISTRIBUTION LEAD TRANSM CONSTRUCTION INSPECTOR, SR	63,025.02 124,526,46	17,006.24 14,713.43	Ē	5,377.41 8,516.36	628.39 1.946.56	
		FINANCE AND RISK ANALYST/PRINCIPAL	124,526.46	27,339.06		8,281.13	3,357.96	
		SAFETY AND SHARED SERVICES CONSULTING REMED PRJECT MANAGER-ES	48,295.46	-	Ē	-	2,618.03	
		GAS ENGR, CONSTR & OPS MANAGER GENERATION SUPERVISOR	154,275.96 164 311 78	32,999.19 23.714.48	=	29.285.17	4,374.79	
		GENERATION SUPERVISOR GENERATION MANAGER	190.304.30	25,714.48 36.619.54	9,253.51	29,285.17	9.831.91	
		GENERATION SUPERVISOR	143,105.80	24,249.95	-	35,471.22	6,872.68	
		GAS ENGR, CONSTR & OPS MANAGER	157,649.54 127,776.86	30,562.53	=	2,000.00	7,889.86 10.853.34	
		ELEC TRANSMISSION & DISTRIBUTION SUPERVISOR GENERAL COUNSEL ATTORNEY	127,776.86	9,222.93	- -	26,033.81	10,853.34 2.316.64	
		EXTERNAL AFFAIRS & PUBLIC POLICY MANAGER	135,020.30	23,197.01	5,175.80	1,600.00	14,671.51	
		GENERATION SUPERVISOR CUSTOMER CARE ANALYST, JRNY/SR/EX/PRIN	169,390.86 142,155.96	28,201.78 24,230.50	5,180.28	38,380.74	13,193.45 658.30	
		GENERATION BUSINESS ANALYST, EXPERT/PLANNER	142,155.96 151,750.18	24,230.50 21,500.10	5,180.28	35,149.17	9.00	
		ELEC TRANSMISSION & DISTRIBUTION MANAGER	145,131.16	15,694.55	=	3,000.00	3,920.92	
		GAS ENGR, CONSTR & OPS GAS ENGINEER, SENIOR REGULATORY AFFAIRS ANALYST, EXPERT	125,251.32 136,634.40	13,064.27 14,798.19	=	1,250.00	188.48	
		ELEC TRANSMISSION & DISTRIBUTION SUBSTN STRATGY ENGR. SR CNSLTNG	170,208.00	22.179.93	= =	2.277.59	1,639.03	
		ELEC TRANSMISSION & DISTRIBUTION DIRECTOR/CHIEF	180,944.34	35,419.76	30,280.11	3,544.03	9,918.93	
		GENERATION SUPERVISOR ELEC TRANSMISSION & DISTRIBUTION PROJECT MANAGER BSENGR-ESC	148,715.04 143,496.00	14,459.31 16,616.14	Ē	23,085.60 1,193.84	2,745.36 4,242.08	
		CUSTOMER CARE MANAGER	143,496.00 159,650.04	30,237.02	14,960.05	1,193.84 4,149.03	4,242.08 7,208.41	
		SAFETY AND SHARED SERVICES BUSINESS PROJECT MANAGER, EXP/PRIN	133,778.86	18,839.16	,,,,,,,,,,		1,968.39	
		GAS ENGR, CONSTR & OPS BUSINESS SYSTEM SPECIALIST, SR/EXP GENERATION (NUC) ENGINEER - ESC	66,428.57 144,958.00	16 275 52	-	21.420.55	1,955.88 5,041.25	
		GAS ENGR, CONSTR & OPS GAS QUALITY MANAGEMENT SPECIALIST, SR/EXP/PRIN	144,958.00 125.674.04	16,2/5.52	- -	21,420.55 3,182.76	5,041.25 12.330.76	
		FINANCE AND RISK BUSINESS FINANCE ANALYST, PRINCIPAL	112,255.74	11,599.66	=	5,357.68	897.15	
		ELEC TRANSMISSION & DISTRIBUTION INDUSTRIAL POWER ENGINEER	133,330.66 132,259.99	200000	-	21,889.30	591.84	
		INFORMATION TECHNOLOGY PROGRAM MANAGER, PRINCIPAL GENERATION SUPERVISOR	132,259.99 152,971.84	26,759.64 21,821.35	- -	80.308.87	3,781.68	
		GENERATION SUPERVISOR	168,315.16	26,007.00	-	78,164.35		
		GAS ENGR, CONSTR & OPS PROJECT MANAGER ESC	124,406.00	17,014.49	-	3,021.40	4,215.74	
		SAFETY AND SHARED SERVICES CATEGORY LEADER, SR/PRINCIPAL ELEC TRANSMISSION & DISTRIBUTION ATS ENGINEER SR/EXP/PRIN	156,589.16 142,877.50	27,752.77 15,330.22	-	164.00 8,153.05	2,351.02	
		ELEC TRANSMISSION & DISTRIBUTION WORK METHODS & PROCED SPCLIST/SR/EXP	133,100.00	16,144.72	- -	3,560.46	32.19	
		GENERATION HH (NUC) ENGINEER, ADVISING SR/PRIN - ESC	165,198.88	17 654 59	-	89,516.30 3,206.84	3,624.35 1,890.08	
		INFORMATION TECHNOLOGY PROJECT MANAGER, SENIOR	134,677.02	17,054.59	-	3,206.84	1,890.08	

LAST NAME	INITIALS	OCCUPATION	BASE COMPENSATION PAYMENTS (1)	INCENTIVE PAYMENTS (2)	LONG TERM INCENTIVE PROGRAM PAYMENTS (3)	OTHER PAYMENTS (4)	EXPENSE REIMBURSEMENTS (5)	NOTES
		ELEC TRANSMISSION & DISTRIBUTION SPECIALIST JRNY/SR/EXP GAS ENGR, CONSTR & OPS MANAGER	130,622.20 28,009.16	11,835.29 27,476.56	17,903.90	24,028.33 16,163.02	30,395.57	
		GENERATION SUPERVISOR	138,375.00	16,429.50	17,903.90	20,783.03		
		ELEC TRANSMISSION & DISTRIBUTION SUPERVISOR	132,979.16	14,382.72	-	22,697.70	2,196.36	
		GENERAL COUNSEL ATTORNEY EXTERNAL AFFAIRS & PUBLIC POLICY MANAGER	226,275.16 138 545 80	74,592.27 28,179.34	122,021.64 13,386.59	1,818.39	2,311.41 13.951.31	
		GAS ENGR, CONSTR & OPS SUPERVISOR	126,571.24	19,038.72	13,300.39	31,233.05	265.51	
		SAFETY AND SHARED SERVICES LAND PLANNER, SENIOR	132,480.00	15,339.52	-	10,477.09	3,899.71	
		CUSTOMER CARE STRATEGIC ANALYST, EXP/PRIN HUMAN RESOURCES TECHNICAL TRAINING INSTRUCTOR	134,150.28 133,386.80	16,815.91 18,476.74	-	2,304.28 14,233.20	7,328.16 9,390.64	
		REGULATORY AFFAIRS DIRECTOR/CHIEF	188,975.66	43,528.56	71,375.99	1,525.00	1,143.93	
		REGULATORY AFFAIRS CASE MANAGER, EX/PRIN	127,833.26	20,127.18	-	6,000.00	2,181.50	
		ELEC TRANSMISSION & DISTRIBUTION SUPERVISOR INFORMATION TECHNOLOGY BUSINESS SPECIALIST, EXPERT	138,172.96 137,594.34	19,575.66 22,290.18	2,274.30	26,333.98	11,708.42 3.573.95	
		ELEC TRANSMISSION & DISTRIBUTION SUPERVISOR	128,625.00	18,061.00	-	42,029.31	7,935.62	
		GAS ENGR, CONSTR & OPS GAS PROGRAM MANAGER, PRINCIPAL SAFETY AND SHARED SERVICES PRINCIPAL	151,001.84 130,020.53	25,632.72 27,376.67	-	6.468.00	18,156.17 1,638.01	
		GAS ENGR. CONSTR & OPS MANAGER	130,020.53 152,638.04	27,376.67	- -	5,468.00 5,429.60	1,638.01	
		EXTERNAL AFFAIRS & PUBLIC POLICY MANAGER	147,326.04	25,089.36	=	5,527.48	8,207.93	
		EXTERNAL AFFAIRS & PUBLIC POLICY COMMUNICATIONS REP, PRINCIPAL GENERATION EXPERT	140,903.21 125,970.00	28,654.68 16,332.14	15,355.83	200.00 2.100.00	24,167.24 1,739.18	
		INFORMATION TECHNOLOGY BUSINESS ANALYST, EXPERT	125,000.04	10,332.14	=	2,403.75	1,739.10	
		GENERATION SUPERVISOR	158,471.15	-	-	84,685.59	-	
		ELEC TRANSMISSION & DISTRIBUTION SUPERVISOR SAFETY AND SHARED SERVICES LAND PLANNER SENIOR	136,198.34 132,480.00	22,858.47 15,364.12	-	2,648.00 3,776.66	19,860.84 2,684.45	
		GENERATION SUPERVISOR	143,850.00	1,750.65	-	-	2,099.38	
		INFORMATION TECHNOLOGY PROJECT MANAGER, SENIOR	121,449.88	13,115.32	-	12,024.36	17,205.48	
		INFORMATION TECHNOLOGY PLANNING ANALYST, PRINCIPAL GAS ENGR, CONSTR & OPS SUPERVISOR	132,539.04 125,897.33	11,948.79 14,578.04	5,180.28	255.00 29,708.98	22,688.69	
		GAS ENGR, CONSTR & OPS GAS CONTRACT SPECIALIST, EXP/PRIN	122,214.30	14,866.98	-	=	-	
		GAS ENGR, CONSTR & OPS SUPERVISOR ELEC TRANSMISSION & DISTRIBUTION BUSINESS SYSTEM SPECIALIST, EXPERT	120,942.55 144 344 34	17,735.16 27,164.88	€	37,734.31 12.714.39	8 387 55	
		GAS ENGR, CONSTR & OPS SUPERVISOR	136.615.34	21,160,73	- -	48.744.77	4.661.66	
		ELEC TRANSMISSION & DISTRIBUTION SUPERVISOR	139,939.14	18,106.23	-	1,080.00	1,775.82	
		INFORMATION TECHNOLOGY TECHNOLOGY ARCHITECT, PRINCIPAL GAS ENGR, CONSTR & OPS GAS QUALIFICATION SPECIALIST, SENIOR	161,554.15 118,719.54	26,150.35 29,172.42	2,920.54	7,708.14 43.828.14	1,919.45 23,826.85	
		INFORMATION TECHNOLOGY BUSINESS SPECIALIST, EXPERT	131,681.42	16,389.64	-	3,485.32	432.33	
		ELEC TRANSMISSION & DISTRIBUTION INDUSTRIAL POWER ENGINEER	133,330.62	· -	-	10,972.50	-	
		INFORMATION TECHNOLOGY SENIOR MANAGER SAFETY AND SHARED SERVICES ENVIRONMENTAL POLICY SPECIALIST, PRN	174,839.13 145.017.17	34,262.25 26,290.70	2,901.50	5,025.00 889.36	16,181.10 9.810.39	
		GENERATION MANAGER	148,926.66	22,155.33	-	=	9,737.49	
		EXTERNAL AFFAIRS & PUBLIC POLICY DIRECTOR/CHIEF GENERATION (NUC) PROCEDURE WRITER- ESC/SR	184,176.69	41,702.54	33,863.62	2,033.12	7,152.72	
		GAS ENGR, CONSTR & OPS BUSINESS SYSTEM SPECIALIST, SR/EXP	141,228.00 125,570.00	16,403.27 13,505.93	- -	7,002.90	7,720.24	
		ELEC TRANSMISSION & DISTRIBUTION SUBSTATION ENGR-PRJ ENGG, SR	152,914.00	18,085.00	-	3,515.29	6,425.52	
		ELEC TRANSMISSION & DISTRIBUTION SUPERVISOR ELEC TRANSMISSION & DISTRIBUTION ELECTRIC DISTRIBUTION ENGINEER	130,950.12 136,668.00	3,027.96 9,048.33	=	33,738.57 25,000.00	3,526.27	
		SAFETY AND SHARED SERVICES LAND PLANNER, SENIOR	132,480.00	15,339.52	= = = = = = = = = = = = = = = = = = = =	909.52	975.60	
		ELEC TRANSMISSION & DISTRIBUTION SUPERVISOR	156,781.70	29,460.95	-	11,585.24		
		GAS ENGR, CONSTR & OPS MANAGER INFORMATION TECHNOLOGY BUSINESS ANALYST, SENIOR	148,924.04 128,755.96	25,551.89 15,632.86	-	60.00 15.223.04	14,225.29	
		REGULATORY AFFAIRS RATE ANALYST, EXPERT	125,190.36	16,271.11	€	3,418.36	142.04	
		ELEC TRANSMISSION & DISTRIBUTION ELEC DISTRIBUTION OPS ENGINEER GENERATION MANAGER	140,784.00 160,176.00	15,681.57 27,241.48	=	8,253.98 3,238.80	1,768.48 20,838.77	
		INFORMATION TECHNOLOGY PROGRAMMER ANALYST, SENIOR	140.060.14	16.468.94	- -	1,500.00	20,636.77	
		CUSTOMER CARE MANAGER	177,999.96	31,414.31	-	12,214.72	10,884.08	
		INFORMATION TECHNOLOGY TECHNOLOGY RISK ADVISOR, EXP/PRIN GAS ENGR. CONSTR & OPS SUPERVISOR	156,959.48 140,228,98	26,104.66 14.118.05	-	889 36	1,447.06 643.18	
		FINANCE AND RISK ANALYST, EXP/PRIN	131,150.00	17,721.04		-	-	
		REGULATORY AFFAIRS SUPV/MANAGER	134,917.40	13,903.70	-	7,050.00	160.56 45.90	
		INFORMATION TECHNOLOGY SUPERVISOR FINANCE AND RISK FINANCIAL ANALYST, EXP/PRIN	149,599.20 139.050.00	17,641.43 12,691.79	- -	1,000.00 5,573.96	630.00	
		ELEC TRANSMISSION & DISTRIBUTION ENGR-PRJ ENGG, SR CNSLTNG	170,208.00	22,323.40	-	17,420.64	3,919.31	
		SAFETY AND SHARED SERVICES SENIOR MANAGER GENERATION LICENSE PRI MGR/SR-ESC	174,209.06 150.708.00	36,071.88 17,450.53	11,488.75	2,028.72 5.147.00	26,712.94 2,533.91	
		INFORMATION TECHNOLOGY PROGRAMMER ANALYST, SENIOR	124,599.20	14,745.50		4,908.96	-	
		ELEC TRANSMISSION & DISTRIBUTION MANAGER GENERATION DCPP (NUC) ENGINEER - ESC	148,501.35 129,083.99	19,459.85 11,771.05	-	4,168.09	3,410.58 2,928.57	
		GENERATION DCPF (NUC.) ENGINEER - ESC GENERATION (NUC.) ENGINEER - ESC	144.958.00	17,442.04	- -	16,617.22	2,928.57 5.142.30	
		ELEC TRANSMISSION & DISTRIBUTION PROJECT MANAGER BSENGR-ESC	141,468.91	=	-	606.42	1,634.47	
		ELEC TRANSMISSION & DISTRIBUTION ELEC DISTRIBUTN OPS ENGR, LEAD GAS ENGR CONSTR & OPS SUPERVISOR	152,666.00 140.590.14	19,251.47 20,909.21	=	85,769.77 11,559.51	1,798.57 1,845.64	
		SAFETY AND SHARED SERVICES SUPERVISOR	136,784.14	21,364.27		4,337.15	9,326.53	
		INFORMATION TECHNOLOGY SUPERVISOR	136,242.36	17,957.97	10.005.45	5,248.54	12,499.26	
		SAFETY AND SHARED SERVICES MANAGER GAS ENGR, CONSTR & OPS MANAGER	164,153.52 165,357,64	31,322.23 29,791.25	19,097.47 10,175.55	92.00 4.959.87	8,032.02 6,056.17	
		GAS ENGR, CONSTR & OPS MANAGER	158,459.16	28,503.84	6,755.56	8,143.00	4,301.63	
		ELEC TRANSMISSION & DISTRIBUTION INDUSTRIAL POWER ENGINEER ELEC TRANSMISSION & DISTRIBUTION INDUSTRIAL POWER ENGINEER	132,240.35 128,647,84	-	=	118,103.84 53,706,36	5,662.75 270.59	
		ELEC TRANSMISSION & DISTRIBUTION SUPERVISOR	130,076.46	18,434.38	- -	74,356.03	682.03	
		GAS ENGR, CONSTR & OPS MANAGER	179,521.36	44,682.30	22,234.10	13,201.82	23,420.89	
		ENERGY POLICY & PROCUREMENT/PORTFOLIO MANAGEMENT ELEC TRANSMISSION & DISTRIBUTION DIRECTOR/CHIEF	128,325.20 223,302.80	20,618.78 54,334.39	149,184.94	620.00 4.996.68	7.65 5.407.32	
		HUMAN RESOURCES GENERALIST, PRINCIPAL	162,249.00	31,288.60		5,837.93	596.31	
		INFORMATION TECHNOLOGY PRODUCT SPECIALIST, SR/EXP ELEC TRANSMISSION & DISTRIBUTION ELECTRIC DISTRIBUTION ENGINEER	139,724.34 136,668.00	16,522.22 15,824.69	=	1,771.25 36.00	479.42	
		GAS ENGR, CONSTR & OPS SUPERVISOR	120,310.37	14,012.85	- -	250.00	4,247.18	
		CUSTOMER CARE BUSINESS ANALYST, EXP/PRIN	125,658.00	14,877.26	-	25.00	12,399.61	
		INFORMATION TECHNOLOGY SOLUTIONS ARCHITECT, PRINCIPAL INFORMATION TECHNOLOGY NETWORK SPECIALIST, EXPERT	39,126.99 149,117.80	19,303.55	- -	32,868.18 1,430.82	9,974.86	
		ELEC TRANSMISSION & DISTRIBUTION PROJECT MANAGER ESC, SR	138,830.00	20,071.61	-	4,463.60	7,976.93	
		=						

LAST NAME	INITIALS	OCCUPATION	BASE COMPENSATION PAYMENTS (1)	INCENTIVE PAYMENTS (2)	LONG TERM INCENTIVE PROGRAM PAYMENTS (3)	OTHER PAYMENTS (4)	EXPENSE REIMBURSEMENTS (5)	NOTES
		HUMAN RESOURCES LEARNING STRATEGIST SAFETY AND SHARED SERVICES SUPERVISOR	157,527.14 76,573.31	25,240.20 19,611.08	-	3,483.04 19.919.32	2,162.36	
		GENERATION SPECIALIST/CONSULTANT	/6,5/3.31 130.585.16	19,611.08		2,317.70	1,726.52	
		GENERAL COUNSEL CHIEF COUNSEL	201,929.86	66,891.60	100,046.03	=	€	
		GAS ENGR, CONSTR & OPS GAS PROCESS SAFETY ENGINEER, EXP/PRIN ELEC TRANSMISSION & DISTRIBUTION PROJECT MANAGER ESC	134,582.54 129,142.00	23,929.27 16,936.42	-	2,999.55 12,135.67	3,068.43 12,320.63	
		INFORMATION TECHNOLOGY PRODUCT SPECIALIST, SR/EXP	138,195.34	14,857.98		392.58	1,872.12	
		INFORMATION TECHNOLOGY SOLUTIONS ARCHITECT, PRINCIPAL	155,339.96	24,883.33	=	-	2,961.84	
		GAS ENGR, CONSTR & OPS DIRECTOR/CHIEF	140,880.98	17.016.00	=	49,082.21	4,452.54	
		GAS ENGR, CONSTR & OPS SUPERVISOR GENERATION SENIOR MANAGER	124,596.54 2,573.63	17,015.86 29,549.64	= = =	2,544.40 19,776.69	24,152.30	
		INFORMATION TECHNOLOGY MANAGER	157,734.20	33,743.06	3,725.05	3,422.98	6,178.87	
		INFORMATION TECHNOLOGY SUPERVISOR CUSTOMER CARE SUPERVISOR	138,976.12 108,955.80	19,683.88 14,093.61	-	50.00 7.475.62	17,779.01 16.167.21	
		ELEC TRANSMISSION & DISTRIBUTION SUPERVISOR	153,969.00	26,027.49		29,778.76	5,017.58	
		GENERATION SUPERVISOR	142,203.51	17,669.82		5,849.33	225.00	
		GAS ENGR, CONSTR & OPS MANAGER GENERATION (NUC) PROCEDURE WRITER- ESC/SR	182,291.66 155,328.00	35,779.79 22,714.53	2,901.50	3,948.20 16,923,69	1,310.29 4,114.75	
		ELEC TRANSMISSION & DISTRIBUTION SENIOR MANAGER	185,056.41	32,259.87	-	13,702.05	3,546.41	
		SAFETY AND SHARED SERVICES REMEDIATION SPECLST, PRN	146,582.34	28,166.93	9,784.25	7,489.64	10,005.30	
		ELEC TRANSMISSION & DISTRIBUTION SUPERVISOR ELEC TRANSMISSION & DISTRIBUTION SUPERVISOR	129,157.90 121,984.27	21,081.51 14,954.15	-	19,177.37 4,059.62	20,733.43 845.36	
		GAS ENGR, CONSTR & OPS SUPERVISOR	140,577.36	21,670.66	=	73,588.64	29,214.14	
		GENERATION SUPERVISOR FINANCE AND RISK MANAGER	178,507.86 152,345.86	27,418.56 26,958.46	25,100.46	51,976.74	11,506.33 1,643.56	
		CUSTOMER CARE CUSTOMER MANAGER SR/EXP/PRIN	74.489.09	20,958.40 15,210.72	25,100.46	20.985.14	1,043.30	
		ELEC TRANSMISSION & DISTRIBUTION SUPERVISOR	133,228.36	13,663.59	=	44,537.34	9,648.18	
		SAFETY AND SHARED SERVICES LAND PLANNER, SENIOR GENERATION DCPP GEOSCIENCES CONSULTANT, SENIOR	132,480.00 134,484.04	15,339.52 15,584.57	-	1,146.42 10.648.88	1,139.98 3,551.85	
		ELEC TRANSMISSION & DISTRIBUTION MANAGER	159,103.80	15,584.57 31,717.88	2,274.30	9,134.12	3,551.85 35,293.22	
		ENERGY POLICY & PROCUREMENT COMPL/CONTRACT EXP/PRIN	128,690.50	22,697.93	, i	2,164.32	342.96	
		CUSTOMER CARE TARIFF ANALYST, EXPERT GENERATION HBPP DAILY WORK MGMT SPECIALIST, EXPERT	132,434.54 144.014.80	15,622.25 15,415.91	-	75.00 5.663.69	3,669.44 1,020.00	
		ELEC TRANSMISSION & DISTRIBUTION SCADA SPECIALIST, EXPERT	134,213.92	15,504.19		17,332.00	11,727.09	
		GENERATION SUPERVISOR	152,356.81	20,740.97	-	17,548.74	2,828.06	
		SAFETY AND SHARED SERVICES MANAGER GENERATION SUPERVISOR	156,959.30 179,578.14	30,405.19 17,236.20	-	4,566.56 52.757.12	3,128.95	
		GENERATION SUPER VISOR GENERATION (NUC) CHEMISTRY ENGINEER/SR - ESC	141,858.00	15,736.43		10,616.41	1,926.09	
		GENERAL COUNSEL MANAGER	148,937.16	28,779.50	9,144.73		3,817.88	
		GENERATION (NUC) PERF IMPROVEMENT COORD-ESC, SENIOR GENERATION (NUC) ENGINEER - ESC	11,639.00 17,234.84	16,172.47	-	43,431.80 2,906.25	-	
		GAS ENGR, CONSTR & OPS BUSINESS SYSTEM SPECIALIST, SR/EXP	133,644.54	17,062.20	-	2,500.00	1,185.28	
		ELEC TRANSMISSION & DISTRIBUTION SUPERVISOR ELEC TRANSMISSION & DISTRIBUTION SUBSTATION ENGR-PRI ENGG. SR	132,063.80 152,970.00	18,865.28	-	3,524.00	4,264.56	
		INFORMATION TECHNOLOGY PRODUCT SPECIALIST, SR/EXP	152,970.00	17,709.57 17,355.69	-	2,453.77 850.00	5,431.93 5,573.00	
		ELEC TRANSMISSION & DISTRIBUTION PROJECT MANAGER ESC, SR	152,970.00	20,560.26	=	8,139.75	7,485.60	
		SAFETY AND SHARED SERVICES LAND AGENT, PRINCIPAL GAS ENGR, CONSTR & OPS BUSINESS ANALYST, PRINCIPAL	123,290.95 128,952.80	15,712.11 13.712.18	=	3,522.51	3,762.44	
		GAS ENGR, CONSTR & OPS GAS DISTRIBUTION ENGINEER	136,668.00	15,824.69	=	1,405.50	3,738.77	
		SAFETY AND SHARED SERVICES (NUC) PROCUREMENT SPECIALIST - ESC	126,360.00	14,631.08	-	9,054.69	51.74	
		ELEC TRANSMISSION & DISTRIBUTION DISTRIBUTION STANDARDS SPC, SR/EXP GENERATION (NUC) QUALITY AUDITOR - ESC/SR	132,809.04 141,228.00	19,467.15 16.352.80	-	514.48 17.327.41	14,020.28 3.841.30	
		ELEC TRANSMISSION & DISTRIBUTION SUPERVISOR	119,038.80	20,313.26	-	65,312.36	46.75	
		EXTERNAL AFFAIRS & PUBLIC POLICY DIRECTOR/CHIEF	225,499.96	38,538.33	57,352.90	322.35	11,870.27	
		EXTERNAL AFFAIRS & PUBLIC POLICY MANAGER ELEC TRANSMISSION & DISTRIBUTION TRANSMISSION PROJECT DEV SPECIALIST, PRN	131,200.04 175,702.80	19,469.00 34 200 74	4 352 25	3,411.77	8,628.49 8 878.77	
		ELEC TRANSMISSION & DISTRIBUTION WORK METHODS & PROCED SPCLIST/SR/EXP	125,552.50	15,495.87	-	-	5,489.77	
		GENERATION (NUC) ENGINEER - ESC INFORMATION TECHNOLOGY SYSTEMS ADMINISTRATOR, SR/EXP	72,726.67 133,225.45	17,442.79	=	11.353.79	10.747.74	
		SAFETY AND SHARED SERVICES MANAGER	94,562.01	29,945.47	=	46,238.60	3,405.28	
		GAS ENGR, CONSTR & OPS MANAGER	176,337.84	30,945.28	7,136.50	=	4,333.97	
		ELEC TRANSMISSION & DISTRIBUTION SUPERVISOR GENERATION (NUC) WORK WEEK MANAGER - ESC/SR	127,959.74 133,104,30	15,584.26	-	52,775.01 21,438.57	-	
		ELEC TRANSMISSION & DISTRIBUTION ATS ENGINEER SR/EXP/PRIN	184,097.54	32,445.22	7,509.95	3,414.20	11,767.09	
		ELEC TRANSMISSION & DISTRIBUTION BUSINESS SYSTEM SPECIALIST, EXPERT SAFETY AND SHARED SERVICES CATEGORY LEADER, SR/PRINCIPAL	133,068.66 127,865.04	20,040.37 13.691.25	=	6,559.92 750.00	2,403.44 15,965.17	
		INFORMATION TECHNOLOGY NETWORK SPECIALIST, SENIOR	126,142.72	-		49,767.01	5,524.76	
		ELEC TRANSMISSION & DISTRIBUTION MANAGER	149,208.36	30,056.77	-	14,993.22	10,409.54	
		ELEC TRANSMISSION & DISTRIBUTION SUPERVISOR GAS ENGR, CONSTR & OPS ENGINEER, EXP/PRIN	108,560.88 144,999.96	-	-	88,094.76 76,208.68	258.12 3.912.13	
		ETHICS & COMPLIANCE, PRIN/MGR	135,129.30	22,251.35	36,215.41	-	877.74	
		GAS ENGR, CONSTR & OPS MANAGER HUMAN RESOURCES PRINCIPAL	181,471.46 75,638.84	35,208.17 7,013.08	23,026.36	5,700.00 6,508.00	8,794.46 378.98	
		INFORMATION TECHNOLOGY DIRECTOR/CHIEF	214.102.80	7,013.08 44.161.90	61,117.54	0,308.00	9.311.03	
		ELEC TRANSMISSION & DISTRIBUTION SUPERVISOR	157,230.00	23,582.72		27,455.85	666.08	
		REGULATORY AFFAIRS RATE ANALYST, PRINCIPAL ELEC TRANSMISSION & DISTRIBUTION SUPERVISOR	140,308.42 125,002.15	18,696.77 15,841.14	=	1,125.00 20,191.80	29.29 3,143.63	
		SAFETY AND SHARED SERVICES DIRECTOR/CHIEF	169,791.66	34,604.17	12,287.80	10,710.00	3,143.03 4,797.11	
		GENERATION SUPERVISOR	144,191.64	20,444.46	=	32,041.41	=	
		GENERATION DIRECTOR/CHIEF SAFETY AND SHARED SERVICES TERRESTRIAL BIOLOGIST, SENIOR - ESC	217,437.50 126,360.00	54,717.44 10.071.74	83,631.59	22,277.70 4 922.25	29,567.32 5.449.58	
		ELEC TRANSMISSION & DISTRIBUTION SUPERVISOR	122,335.52	14,828.21	-	28,118.95	7,669.84	
		INFORMATION TECHNOLOGY PROJECT MANAGER, SENIOR	138,117.96	20,033.26	-	4,251.54	10,096.96	
		CUSTOMER CARE ENERGY CENTER TECH SPECIALIST, EXPERT INFORMATION TECHNOLOGY SENIOR MANAGER	126,973.16 185,653.30	16,245.16 32,878.01	10,375.12	25.00 11.806.32	10,058.95 11,296.20	
		SAFETY AND SHARED SERVICES BUSINESS PROCESS ANALYST, PRINCIPAL	151,287.96	28,153.87		6,196.82	6,108.52	
		GENERATION SUPERVISOR DISORMATION TECHNOLOGY COMPLIANCE SPORIN	128,269.50 138,337,50	19,124.06 22,110.72	-	17,693.28 3,158.56	- 375 20	
		INFORMATION TECHNOLOGY COMPLIANCE, SR/PRIN INFORMATION TECHNOLOGY DATABASE ANALYST	138,337.50 129,806.30	22,110.72 15,292.23	- -	3,158.56	3/5.20 4,191.86	
		INFORMATION TECHNOLOGY SENIOR MANAGER	157,664.16	33,724.06		-	1,849.73	
		HUMAN RESOURCES DIRECTOR/CHIEF	230,000.04	-	54,132.65	93,423.96	8,031.72	

E INITIALS OCCUPATION	BASE COMPENSATION PAYMENTS (1)	INCENTIVE PAYMENTS (2)	LONG TERM INCENTIVE PROGRAM PAYMENTS (3)	OTHER PAYMENTS (4)	EXPENSE REIMBURSEMENTS (5)	NOTES
FINANCE AND RISK ANALYST, EXP/PRIN	139,395.86	12,852.25	-	3,807.44	995.00	
ELEC TRANSMISSION & DISTRIBUTION SPECIALIST SAFETY AND SHARED SERVICES DIRECTOR/CHIEF	131,423.82 198,240.48	28,378.39 53,166.49	38.094.44	31,206.57	6,567.60 12,292.66	
CUSTOMER CARE MANAGER, SR/EXP	140,657.70	13,128.39	-	6,794.16	20,373.45	
SAFETY AND SHARED SERVICES CATEGORY LEADER, SR/PRINCIPAL	154,377.00	27,360.75	-	-	10,006.84	
GENERATION (NUC) ADVISING ENGINEER, SENIOR - ESC SAFETY AND SHARED SERVICES CONSULTING REMED PRJECT MANAGER-ES	156,130.00 153,988.00	17,323.86 17,043.35	-	8,615.78 746.20	2,199.69 1.604.33	
SAFETT AND STARED SERVICES CONSULTING REMED FRUET MANAGER-ES SAFETY AND SHARED SERVICES LAND SURVEYOR, PRINCIPAL	144.276.00	9,546.46		2.358.24	452.00	
SAFETY AND SHARED SERVICES BUSINESS PROCESS ANALYST, PRINCIPAL	138,897.50	22,923.98	≘	4,095.64	6,355.34	
INFORMATION TECHNOLOGY PRODUCT SPECIALIST, SR/EXP GAS ENGR. CONSTR & OPS SUPERVISOR	141,583.36 129,692.52	15,079.94 18 283 99	-	2,644.46 1.750.51	5,564.58 7,367.52	
GAS ENGR, CONSTR & OPS SUPERVISOR ELEC TRANSMISSION & DISTRIBUTION PRINCIPAL	129,692.52 165,917.64	18,283.99 15,129.91	-	1,/50.51 13,586.52	7,367.52 5,329.72	
GAS ENGR, CONSTR & OPS WORK & RESOURCE ANALYST, EXP/PRIN	83,549.27	13,129.91		15,500.52	3,323.12	
GENERATION DCPP GEOSCIENCES CONSULTANT, PRINCIPAL	189,289.16	36,724.89	11,337.34	125.00	7,871.94	
INFORMATION TECHNOLOGY PROGRAMMER ANALYST, EXP/PRN ELEC TRANSMISSION & DISTRIBUTION MANAGER	148,023.04 165,880.16	19,458.92 29,339.79	-	1,494.13 15,257.56	3,674.45	
SAFETY AND SHARED SERVICES AQUATIC BIOLOGIST, SENIOR - ESC	165,880.16 126,360.00	29,339.79 14,631.08		15,257.56 2,060.58	3,6/4.45 2,842.60	
ELEC TRANSMISSION & DISTRIBUTION MANAGER	14,260.92	30,252.78		41,135.00	2,042.00	
INFORMATION TECHNOLOGY PROGRAMMER ANALYST, SENIOR	127,330.86	10,962.77	-	3,165.16	-	
ELEC TRANSMISSION & DISTRIBUTION ENGR-PRJ ENGG,SR CNSLTNG GAS ENGR, CONSTR & OPS SENIOR MANAGER	169,052.00 192,000.00	18,854.29 38,870.57	28.898.52	5,004.94 5,682.36	1,138.49 13.861.26	
GAS ENGK, CONS IR & OPS SERIOR MANAGER INFORMATION TECHNOL OGY SUPERVISOR	192,000.00	38,870.57 14,793.50	28,898.52	5,682.36 22,566.91	13,861.26 94.75	
REGULATORY AFFAIRS RATE DATA ANALYST, EXPERT	143,286.96	20,382.95	-	3,122.60	585.00	
ELEC TRANSMISSION & DISTRIBUTION GIS APPLICATION ENGINEER	129,384.00	14,981.72	≘	400.00	43.26	
GENERATION (NUC) RAD PROTCTN ENGR-ESC	141,816.00	18,681.67 40,305,69	32.558.89	33,303.91	5,338.23	
ELEC TRANSMISSION & DISTRIBUTION SENIOR MANAGER ENERGY POLICY & PROCUREMENT MANAGER	186,842.04 172.692.14	40,305.69 30,435.17	32,558.89 2.147.11	38,779.72 50.00	10,426.39 6,067.21	
ELEC TRANSMISSION & DISTRIBUTION MAINTNCE & CONSTR ENGR, JRNY/SR	172,092.14	18,852.64	2,147.11	17,115.70	8,064.41	
ELEC TRANSMISSION & DISTRIBUTION SUPERVISOR	139,632.80	19,798.01	-	39,588.56	7,518.55	
ELEC TRANSMISSION & DISTRIBUTION DIRECTOR/CHIEF	217,740.60	66,026.76	128,974.14	28,238.68	19,344.46	
GENERATION (NUC) ENGINEER - ESC ELEC TRANSMISSION & DISTRIBUTION PROJECT MANAGER ESC, SR	142,952.00 152,970.00	15,902.13 21,061.74	-	14,929.33 3.331.04	3,025.27 4.203.60	
INFORMATION TECHNOLOGY BUSINESS ARCHITECT, SR/PRINCIPAL	181,072.70	35,186.23	13,077.05	-	3,340.67	
ELEC TRANSMISSION & DISTRIBUTION SUPERVISOR	130,475.02	17,263.65	-	10,257.48	326.36	
ELEC TRANSMISSION & DISTRIBUTION SUPERVISOR	84,451.50	21,048.48		16,971.22	2,968.13	
HUMAN RESOURCES SENIOR MANAGER GAS ENGR, CONSTR & OPS GAS ENGINEER, SENIOR	201,785.50 140,118.74	41,938.95 16,870.11	96,175.94	4,536.20 2,453.40	7,225.53	
GAS ENGR, CONSTR & OPS GAS ENGINEER, SENIOR GENERAL COUNSEL ATTORNEY	140,118.74	62,058.97	77,982.17	2,433.40	4,313.55	
SAFETY AND SHARED SERVICES (NUC) PROCUREMENT SPECIALIST - ESC	132,672.00	17,400.28		25,245.35	· -	
ELEC TRANSMISSION & DISTRIBUTION SUPERVISOR	131,739.28	13,322.00		97,175.77	654.71	
ELEC TRANSMISSION & DISTRIBUTION SENIOR MANAGER ELEC TRANSMISSION & DISTRIBUTION SUPERVISOR	187,124.64 148.689.54	36,186.88 21,095.83	7,509.95	17,787.28 200.00	29,587.66 3,883.94	
ELEC TRANSMISSION & DISTRIBUTION SUPERVISOR ELEC TRANSMISSION & DISTRIBUTION SUPERVISOR	148,689.54 140,475.70	21,095.83 25,317.71	-	24,946.32	3,883.94 16,056.16	
SAFETY AND SHARED SERVICES BUSINESS ANALYST, PRINCIPAL	148,781.70	29,815.66	1,624.84	2,064.00	1,505.68	
ELEC TRANSMISSION & DISTRIBUTION SUPERVISOR	153,095.50	22,290.65		1,629.53	15,622.68	
INFORMATION TECHNOLOGY SOLUTIONS ARCHITECT, SR/EXP SAFETY AND SHARED SERVICES CULTURAL RESOURCE SPECIALIST	157,583.86 126,360.00	20,417.83 18.512.79	=	1,928.56 7,378.80	99.00 16.072.54	
INFORMATION TECHNOLOGY PROGRAMMER ANALYST, SENIOR	126,360.00 126,450.80	18,512.79 14,274.42	-	7,578.80	10,0/2.54	
GENERATION (NUC) ENGINEER - ESC	144,958.00	16,352.80	-	19,274.26	3,198.96	
GAS ENGR, CONSTR & OPS GAS TRANSMISSION ENGINEER, SENIOR	137,356.40	14,986.99	-	1,779.04	2,881.94	
GENERATION (NUC) PERF IMPROVEMENT COORD-ESC ELEC TRANSMISSION & DISTRIBUTION SUPERVISOR	134,698.00 126,999.96	16,675.35 1,545.59	=	2,085.48 69,449.38	=	
ELEC TRANSMISSION & DISTRIBUTION SUPERVISOR ELEC TRANSMISSION & DISTRIBUTION SUPERVISOR	126,999.96 160,727.00	1,545.59 22,569.09	-	09,449.38	100.00	
ELEC TRANSMISSION & DISTRIBUTION INDUSTRIAL POWER ENGINEER	133,330.56	=	÷	34,603.87	-	
INFORMATION TECHNOLOGY PROGRAM MANAGER, PRINCIPAL	159,964.88	26,379.94	-	2,073.12	10,002.87	
ELEC TRANSMISSION & DISTRIBUTION MANAGER SAFETY AND SHARED SERVICES SITE OPERATIONS MANAGER, PRINCIPAL	167,783.04 19.242.06	30,408.97	-	10,066.73 10,940.28	3,554.40 307.80	
INFORMATION TECHNOLOGY BUSINESS ANALYST, EXPERT	128,513.20	14,466.13	- -	3,774.00	170.25	
INFORMATION TECHNOLOGY SYSTEMS ENGINEER/SR	137,827.84	17,741.39	Ţ.,	2,244.20	996.56	
GENERATION (NUC) PROJECT MANAGER, SENIOR - ESC	145,408.00	12,291.36	-	27,506.69	4,892.51	
ENERGY POLICY & PROCUREMENT EPPA QUANTITATIVE ANALYST, SR/EXP/PRIN	119,082.34 132.570.96	14,022.89 16,577,57	-	1,350.00 3.314.28	549.38 65.98	
ELEC TRANSMISSION & DISTRIBUTION CONSTR MNGR/CONTR SPLIST/CONTR ADMIN ELEC ENERGY POLICY AND PROCUREMENT MGR/PRIN	132,570.96 87,627.07	15,592.26	-	3,314.28 1,538.39	65.98 987.55	
INFORMATION TECHNOLOGY APPLICATIONS OPS ANALYST, SR-ESC	144,691.44	18,140.63	-	8,973.58	1,490.77	
INFORMATION TECHNOLOGY PROGRAMMER ANALYST, SENIOR	140,060.84	16,010.71	-	4,818.56	413.15	
INFORMATION TECHNOLOGY PROJECT MANAGER, PRINCIPAL GAS ENGR, CONSTR & OPS SUPERVISOR	170,390.22 153,705.86	32,671.45 20,619.93	=	4,828.96	82.00 7.254.36	
GAS ENGR, CONSTR & OPS SUPERVISOR GAS ENGR, CONSTR & OPS SENIOR MANAGER	153,705.86 174,958.34	20,619.93 32.462.56	-	-	7,254.36 3,658.50	
GAS ENGR, CONSTR & OPS SUPERVISOR	151,136.04	21,553.55	<u> </u>	55,335.76	1,448.86	
GAS ENGR, CONSTR & OPS SUPERVISOR	127,487.36	18,902.86	-	22,111.79	2,001.65	
ELEC TRANSMISSION & DISTRIBUTION MAINTINGE & CONSTR ENGR, JRNY/SR FLEC TRANSMISSION & DISTRIBUTION SUPERVISOR	38,235.00 132,784.30	17,709.57 19,790.61	=	17,494.79 19.495.91	2.023.83	
ELEC TRANSMISSION & DISTRIBUTION SUPERVISOR ENTERPRISE PROGRAMS MANAGER	132,784.30 164,153.37	19,790.61 29,244.41	4,352.25	19,495.91	2,023.83 2,104.00	
ELEC TRANSMISSION & DISTRIBUTION SUPERVISOR	133,333.34	19,414.58	- gart at data data?	15,968.82	2,132.16	
FINANCE AND RISK ANALYSIS & MODELING RISK ANALYST, SR/EXP/PRIN	144,353.56	9,553.46	-	3,916.41	=	
ELEC TRANSMISSION & DISTRIBUTION ENGR-PRJ ENGG,SR CNSLTNG FINANCE AND RISK SENIOR MANAGER	170,208.00 176,559.14	19,708.95 30.218.87	4,444.30	1,791.11 5.832.08	1,863.44 1,941.40	
GENERATION CLEARANCE COORDINATOR, SR/EXP	1/6,559.14 141.302.16	30,218.87 16,714.48	4,444.30	5,832.08 36.049.95	1,941.40 6.440.05	
GAS ENGR, CONSTR & OPS SUPERVISOR	137,350.04	17,632.13	Ţ.,	103,577.57	6,295.10	
CUSTOMER CARE PRODUCT MANAGER, SR/EXP/PRN	130,534.70	17,674.12	-	11,746.38	2,910.53	
GENERATION PRJ ENGINEER-ESC, SR	130,605.40	14,509.43	-	31,801.42 3.050.00	670.36	
SAFETY AND SHARED SERVICES MANAGER FINANCE AND RISK PRINCIPAL	160,267.36 150.398.84	25,614.16 32.786.49	2,920.54	3,050.00 1,500.00	40,023.06 550.29	
INFORMATION TECHNOLOGY PROGRAMMER ANALYST, SENIOR	128,520.00	16,730.43	2,920.34	3,144.95	360.00	
ELEC TRANSMISSION & DISTRIBUTION AUTOMATION ENGINEER-ESC	167,688.00	27,968.36	=	14,623.13	16,796.60	
GAS ENGR, CONSTR & OPS GAS SYSTEM PLANNING ENGINEER, SENIOR	118,756.28	14,287.28	-	5,244.73	889.00	
INFORMATION TECHNOLOGY ERP FUNCTIONAL ANALYST, EXPERT ELEC TRANSMISSION & DISTRIBUTION SUPERVISOR	129,166.64 160.911.04	16,338.06 23,403.78	-	25.00	4,254.19 5,773.75	
GAS ENGR, CONSTR & OPS CONTRACT ADMINISTRATOR/MGR	95,357.14	25,405.70	- -	10,000.00	1,980.77	
GENERATION HH (NUC) PROJECT MANAGER, SR - ESC	148,596.00	=	-	82,127.40	1,057.98	
ENTERPRISE PROGRAMS PRINCIPAL	121,638.37	23,389.23	=	909.64	5,022.62	

LAST NAME	INITIALS	OCCUPATION	BASE COMPENSATION PAYMENTS (1)	INCENTIVE PAYMENTS (2)	LONG TERM INCENTIVE PROGRAM PAYMENTS (3)	OTHER PAYMENTS (4)	EXPENSE REIMBURSEMENTS (5)	NOTES
		INFORMATION TECHNOLOGY PROGRAMMER ANALYST, EXP/PRN ELEC TRANSMISSION & DISTRIBUTION INDUSTRIAL POWER ENGINEER	140,895.84 133,330,56	16,715.50	-	13.233.20	1 421 71	
		CORP SVCS/STRATEGY DIRECTOR/CHIEF	194,979.13	34,418.63	24,931.72	10,566.69	11,983.09	
		ELEC TRANSMISSION & DISTRIBUTION BUSINESS SYSTEM SPECIALIST, EXPERT	119,125.94	15,865.30	-	-	4,105.30	
		GAS ENGR, CONSTR & OPS GAS FIMP ENGINEER, EXP/PRIN INFORMATION TECHNOLOGY PRODUCT SPECIALIST, SR/EXP	154,462.00 127,797.34	17,666.31 14,799.39	-	5,175.52 4,798.66	6,952.02 8,776.36	
		ELEC TRANSMISSION & DISTRIBUTION ELECTRIC PROGRAM MANAGER, EXPERT	136,162.52	21,386.16	÷	5,800.00	3,818.93	
		INFORMATION TECHNOLOGY PROGRAMMER ANALYST, SENIOR GENERATION (NUC) ENGINEER - ESC	126,456.34 119,499.80	14,052.82 12,217.67	=	4,223.71 15.818.67	244.56 4.477.16	
		CUSTOMER CARE SERVICE SOLUTIONS SPECIALIST, EXP/PRIN	124,375.68	21,643.59	-	5,764.36	4,765.89	
		INFORMATION TECHNOLOGY DATABASE ANALYST	125,982.00	14,872.96	-	8,408.28	=	
		ELEC TRANSMISSION & DISTRIBUTION PRINCIPAL INFORMATION TECHNOLOGY ERP FUNCTIONAL ANALYST, SENIOR	195,233.14 111,428.54	45,078.98	89,705.26	9,801.38 82,979.05	4,549.43 405.00	
		CUSTOMER CARE BUSINESS OPERATIONS SPECIALIST, EXPERT	124,867.84	21,205.28	-	5,478.44	11,739.66	
		GENERATION (NUC) ADVISING ENGINEER, SENIOR - ESC GENERATION COORDINATOR	156,130.00 129,048.00	17,405.36 16.864.53	-	17,589.96 300.00	5 596 92	
		ELEC TRANSMISSION & DISTRIBUTION RAP ENGINEER, EXPERT	159,342.96	19,275.23	-	7,359.01	2,534.68	
		ELEC TRANSMISSION & DISTRIBUTION ELECTRIC STDS ENGR, SR CNSLTNG	164,114.00	18,031.26	-	850.00	11,882.11	
		GAS ENGR, CONSTR & OPS DIRECTOR/CHIEF GENERATION DIRECTOR/CHIEF	204,351.70 210,390,30	52,691.23 48 324 19	44,030.15 128,541,93	5,500.00 4.240.00	17,587.35 19.328.09	
		SAFETY AND SHARED SERVICES BUSINESS OPERATIONS SPECIALIST, PRN	172,546.86	15,606.12	13,096.09	2,632.64	-	
		GAS ENGR, CONSTR & OPS WHOLESALE MKTG BUSN PROCESS SPECLST, EXP	142,170.96	16,561.16	-	2,132.56	70.20	
		ELEC TRANSMISSION & DISTRIBUTION ELECTRIC DISTRIBUTION ENGINEER CUSTOMER CARE PROGRAM ENGINEER, SRÆXP	136,668.00 133,174.34	15,824.69 15,741.47	-	868.18 55.00	4 897 96	
		SAFETY AND SHARED SERVICES LAND PLANNER, SENIOR	132,480.00	8,765.44		766.07	3,108.69	
		GENERATION SUPERVISOR SAFETY AND SHARED SERVICES MANAGER	150,088.10 153,634.46	21,177.02 27,250.63	11.181.87	65,372.44 7,837,84	2,582.39 11.581.30	
		GAS ENGR, CONSTR & OPS MANAGER	178,977.46	27,250.65 34.767.98	5,685.75	2,648.24	1,830.59	
		ELEC TRANSMISSION & DISTRIBUTION SUPERVISOR	130,986.64	18,024.84	-	29,406.10	6,777.09	
		GAS ENGR, CONSTR & OPS SPECIALIST INFORMATION TECHNOLOGY MANAGER	125,498.66 59.749.66	16,232.36 27,389.76	-	700.00 21.386.24	17,927.90 2.031.64	
		INFORMATION TECHNOLOGY MANAGER CUSTOMER CARE BUSINESS PROJECT MANAGER, SR/EXP/PRIN	59,749.66 129,999.96	27,389.76 14,523.68	-	21,386.24 1,950.00	2,031.64 121.00	
		GAS ENGR, CONSTR & OPS SUPERVISOR	159,955.36	24,807.55	=	250.00	9,736.79	
		SAFETY AND SHARED SERVICES SUPERVISOR GENERATION SUPERVISOR	138,462.86 66,178.85	19,554.17 22,738.12	=	2,895.44 20.041.62	12,933.72	
		ELEC TRANSMISSION & DISTRIBUTION SUPERVISOR	148,624.96	20,361.82		600.00	3,288.65	
		ELEC TRANSMISSION & DISTRIBUTION ELECTRIC QUALITY CONTROL SPECIALIST, EXP	132,882.56	16,937.71	÷	11,236.32	7,832.10	
		GAS ENGR, CONSTR & OPS SUPERVISOR INFORMATION TECHNOLOGY PROGRAM MANAGER, PRINCIPAL	134,085.96 183,990.96	19,035.82 20,857.87	20,290,90	36,861.89 2,282.16	20,268.01 3.068.48	
		ENERGY POLICY & PROCUREMENT MANAGER	181,192.03	33,503.99	33,016.27	10.00	688.43	
		INFORMATION TECHNOLOGY ENTERPRISE CHANGE ADVISOR, EXP/PRIN/CHIEF	163,509.16	31,195.51	-		14,919.35	
		ELEC TRANSMISSION & DISTRIBUTION SUPERVISOR GAS ENGR, CONSTR & OPS GAS PROGRAM MANAGER, SENIOR	119,616.08 133,899.96	15,605.29 15,106.04	5,180.28	2,746.86 2,008.50	1,724.70 154.30	
		SAFETY AND SHARED SERVICES DIRECTOR/CHIEF	218,333.04	48,976.26	129,661.07	1,778.72	10,548.19	
		GENERATION SENIOR PLANT ENGINEER - ESC	151,524.00	17,405.68	-	17,586.72	2,137.07	
		ELEC TRANSMISSION & DISTRIBUTION MANAGER ELEC TRANSMISSION & DISTRIBUTION MANAGER	160,335.96 146,994.00	26,661.73	-	18,970.70 5,409.82	26,312.04 11.131.94	
		GAS ENGR, CONSTR & OPS SUPERVISOR	128,317.96	16,397.27	-	4,381.67	25,933.18	
		INFORMATION TECHNOLOGY SYSTEMS ENGINEER/SR ELEC TRANSMISSION & DISTRIBUTION SUPERVISOR	138,787.70 153,409.30	18,527.52 24,851.95	÷	3,266.95 3,158.56	324.11 10.203.71	
		ELEC TRANSMISSION & DISTRIBUTION SENIOR MANAGER	191,391.30	34,114.00	23,653.56	3,770.34	8,680.40	
		CUSTOMER CARE PROGRAM MANAGER, SR/EXP/PRIN	136,381.46	22,349.75	-	25.00	1,875.51	
		HUMAN RESOURCES GENERALIST, PRINCIPAL ELEC TRANSMISSION & DISTRIBUTION SUPERVISOR	173,945.54 131,598.00	30,527.84 21,284.59	-	3,800.00 28,789.65	1,702.32 4.196.01	
		INFORMATION TECHNOLOGY SENIOR DIRECTOR	245,333.34	109,164.91	56,034.18	12,323.88	10,841.82	
		INFORMATION TECHNOLOGY PROGRAMMER ANALYST, EXP/PRN ELEC TRANSMISSION & DISTRIBUTION SUPERVISOR	147,145.80 153,042.30	18,127.63 21,007.45	=	675.68 626.56	29.99 3.569.92	
		GENERATION HH (NUC) PROJECT MANAGER, SR - ESC	166,193.60	21,007.43	-	51,151.74	3,298.93	
		INFORMATION TECHNOLOGY OPERATIONS SERVICE MANAGER, PRINCIPAL	117,864.17	19,265.59	-	2,055.80	5,618.98	
		GAS ENGR, CONSTR & OPS SCADA SPECIALIST, SR/EXP GENERATION MANAGER	130,836.04 74,377.00	15,139.12 27,242.85	-	2,266.45 42,081.93	2.179.00	
		INFORMATION TECHNOLOGY PLANNING ANALYST, EXPERT	129,792.00	16,332.74	-	3,893.76	419.00	
		INFORMATION TECHNOLOGY SYSTEMS ENGINEER, EXP/PRN	149,307.46	17,843.04	-	3,000.00	5,764.92	
		INFORMATION TECHNOLOGY ARCHITECT, EXP/PRIN INFORMATION TECHNOLOGY BUSINESS ANALYST, EXPERT	136,512.46	15,869.01 17,172.28	= = =	9,759.25	= = =	
		ELEC TRANSMISSION & DISTRIBUTION GIS APPLICATION ENGINEER	129,384.00	14,976.47	-	1,097.60	3,726.83	
		ELEC TRANSMISSION & DISTRIBUTION PROJECT MANAGER ESC, SR GAS ENGR. CONSTR & OPS MANAGER	152,970.00 152,083.86	17,709.57 25,990.10	- -	1,193.10 3.262.32	3,278.91 30.316.68	
		GAS ENGR, CONSTR & OPS SUPERVISOR	131,378.14	20,252.51		25,557.38	3,809.98	
		HUMAN RESOURCES MANAGER	165,997.29	30,773.37	13,763.05	-	4,519.36	
		GAS ENGR, CONSTR & OPS GAS IM ENGINEER, SENIOR INFORMATION TECHNOLOGY MANAGER	122,430.74 143,499.14	13,959.56 25,361.22	-	1,612.08	540.00 53.123.39	
		GENERATION NUC OPERATIONS INSTRUCTOR - LCNSE	133,817.14	14,709.05	-	35,343.65	4,632.63	
		ELEC TRANSMISSION & DISTRIBUTION SUBSTATION ENGR-PRJ ENGG, SR GENERATION (NUC) ENGINEER - ESC	126,803.05 123,301.70	15 354 34	÷	2,120.88 12,190.19	6 274 34	
		INFORMATION (NOC.) ENGINEER - ESC. INFORMATION TECHNOLOGY PROGRAMMER ANALYST, SENIOR	141,162.96	17,609.02	-	13,498.72	4,588.56	
		CUSTOMER CARE MANAGER	158,103.96	33,970.44	23,909.55	4,743.12	4,344.77	
		ELEC TRANSMISSION & DISTRIBUTION RAP ENGINEER, EXPERT HUMAN RESOURCES TECHNICAL TRAINING INSTRUCTOR	152,474.76 129,728.98	20,185.00 17,848.87	-	17,514.06	3,669.90 21,085.85	
		ELEC TRANSMISSION & DISTRIBUTION MAINTNCE & CONSTR ENGR, JRNY/SR	152,970.00	17,709.57		10,860.17	5,441.57	
		SAFETY AND SHARED SERVICES INTEGRATED DISABILITY MGMT CNSLTNT, PRN	126,852.14	17,993.01	-	6,553.70	3,353.35	
		GAS ENGR, CONSTR & OPS SUPERVISOR CUSTOMER CARE PRINCIPAL	149,044.30 151,117.74	23,020.90 17,530.39	-	1,830.04	2.859.22	
		SAFETY AND SHARED SERVICES LAND CONSULTANT - SURVEYING & OTHER EXP	139,545.34	10,048.43		=	10,154.88	
		INFORMATION TECHNOLOGY APPLICATIONS OPS ANALYST, EXPERT-ESC CUSTOMER CARE MANAGER	142,475.00 53,806.44	17,832.61 24,630.35	-	43,471.80	7.218.62	
		CUSTOMER CARE MANAGER ELEC TRANSMISSION & DISTRIBUTION SUPERVISOR	53,806.44 158.630.86	24,630.35 22,400.61	- -	135.62 22,602.04	7,218.62 450.05	
		REGULATORY AFFAIRS DIRECTOR/CHIEF	197,415.00	46,386.64	70,162.39	-	2,644.57	
		SAFETY AND SHARED SERVICES LAND CONSULTANT-LAND ACQUISITION, SR/EXP/PRIN ELEC TRANSMISSION & DISTRIBUTION RAP ENGINEER, SENIOR	143,656.32 126,041.64	15,708.72 7,606.25	=	4,022.38 8,486.99	436.39 1.857.24	
		SAFETY AND SHARED SERVICES CATEGORY LEADER, SR/PRINCIPAL	158,925.00	18,863.23		4,500.00	5,859.28	
		_						

T NAME	INITIALS	OCCUPATION	BASE COMPENSATION PAYMENTS (1)	INCENTIVE PAYMENTS (2)	LONG TERM INCENTIVE PROGRAM PAYMENTS (3)	OTHER PAYMENTS (4)	EXPENSE REIMBURSEMENTS (5)	NOTES
		ELEC TRANSMISSION & DISTRIBUTION PROTECTION ENGINEER, SR FINANCE AND RISK SENIOR MANAGER	157,108.00 172.650.00	19,675.43 28,550.93	13,405.00	51,858.11 4.441.25	5,044.02 3.870.47	
		ELEC TRANSMISSION & DISTRIBUTION SUPERVISOR	128,903.14	19,877.92	13,403.00	8,148.83	440.17	
		ELEC TRANSMISSION & DISTRIBUTION SUPERVISOR	165,807.20	26,090.88	-	2,802.09	6,907.87	
		ELEC TRANSMISSION & DISTRIBUTION SUPERVISOR	132,935.50	18,757.38	-	38,542.87	5,579.85	
		GAS ENGR, CONSTR & OPS GAS IM ENGINEER, SENIOR INFORMATION TECHNOLOGY SCADA SPECIALIST, SENIOR	110,846.99 137,776.04	12,201.45 17.809.20	-	5,067.59 4.046.60	8,569.51 1,489.80	
		INFORMATION TECHNOLOGY SENIOR MANAGER	172,900.00	34.988.75	12,939.50	5,608.62	11,848.77	
		GENERATION (NUC) MAINTENANCE COORD/ SR/ ADVSNG- ESC	124,610.00	14,012.32	=	13,008.54	=	
		ELEC TRANSMISSION & DISTRIBUTION BUSINESS SYSTEM SPECIALIST, PRINCIPAL	143,133.86	23,324.38	-	5,950.24	40,516.86	
		ELEC TRANSMISSION & DISTRIBUTION SUPERVISOR FINANCE AND RISK BUSINESS FINANCE ANALYST. PRINCIPAL	149,746.84 131,498.44	21,859.94 17.291.14	-	16,982.54 858.59	157.29 1.007.21	
		ELEC TRANSMISSION & DISTRIBUTION SUBSTATION ENGR-PRJ ENGG, SR	140.985.00	8.864.47		15,780.81	541.50	
		ELEC TRANSMISSION & DISTRIBUTION MANAGER	146,000.04	16,862.55	-	65.00	2,837.77	
		GAS ENGR, CONSTR & OPS GAS DISTRIBUTION ENGINEER	127,810.00	14,094.61	-	647.76	483.13	
		SAFETY AND SHARED SERVICES LAND CONSULTANT-EP&P, PRINCIPAL	160,651.34	29,711.58	10,175.55	6,900.00	22,165.85	
		GENERATION (NUC) CONSULTING ENGINEER, SENIOR - ESC ELEC TRANSMISSION & DISTRIBUTION BUSINESS PROJECT MANAGER, EXP/PRIN	149,824.00 165,007.20	16,420.94 22,693.21	-	13,136.76	3,630.87 1,729.97	
		INFORMATION TECHNOLOGY MANAGER	166,146,46	28,313.82			792.25	
		INFORMATION TECHNOLOGY SENIOR MANAGER	54,734.86	-	-	31,848.99	1,134.26	
		ELEC TRANSMISSION & DISTRIBUTION SUPERVISOR	134,195.30	21,915.03	-	4,384.34	17,508.24	
		INFORMATION TECHNOLOGY DIRECTOR/CHIEF	210,324.34	25,322.39	90,328.07	810.24	22,462.33	
		ELEC TRANSMISSION & DISTRIBUTION SUPERVISOR SAFETY AND SHARED SERVICES SUPERVISOR	135,050.66 139,674.64	17,858.58 19.803.98	-	26,444.32 2,000.00	4,998.79 6,939.49	
		HUMAN RESOURCES SENIOR MANAGER	159,674.64	32,515.81	6,755.56	2,000.00	0,232.49	
		ELEC TRANSMISSION & DISTRIBUTION BUSINESS SYSTEM SPECIALIST, PRINCIPAL	166,964.04	-	-	1,500.00	12,490.08	
		GAS ENGR, CONSTR & OPS GAS DISTRIBUTION ENGINEER, SR/EXP	126,168.08	16,262.42	-	6,986.52	837.29	
		INFORMATION TECHNOLOGY PROGRAMMER ANALYST, EXP/PRN	135,179.64 135,993.96	18,734.72 15,659.03	=	2,300.00 6,206.60	=	
		INFORMATION TECHNOLOGY PROGRAMMER ANALYST, SENIOR INFORMATION TECHNOLOGY APPLICATIONS OPS ANALYST. SR-ESC	135,993.96	15,659.03		6,206.60 9.908.43		
		ELEC TRANSMISSION & DISTRIBUTION ELECTRIC DISTRIBUTION ENGINEER	136,668.00	15,894.63	- -	1,905.30	<u> </u>	
		FINANCE AND RISK INFORMATION SYSTEMS ANALYST, SR/EXP/PRIN	126,382.50	15,171.17	=	1,000.00	675.00	
		INFORMATION TECHNOLOGY SUPERVISOR	138,704.30	18,879.70		75.00	18.50	
		INFORMATION TECHNOLOGY ENTERPRISE CHANGE ADVISOR, EXP/PRIN/CHIEF GAS ENGR, CONSTR & OPS MANAGER	150,034.04 137,296.67	33,019.95 24,343.59	8,460.06	2.500.00	13,222.77 10.421.87	
		ELEC TRANSMISSION & DISTRIBUTION ELEC DISTRIBUTN OPS ENGR, LEAD	137,296.67	24,343.59 17,368.54	= =	2,500.00 16,993.98	10,421.87	
		GENERATION SUPERVISOR	135,430.31	-	-	73,819.05	1,113.88	
		CUSTOMER CARE TARIFF ANALYST, PRINCIPAL	139,583.34	25,927.70	=	4,122.88	3,439.82	
		SAFETY AND SHARED SERVICES PROGRAM MANAGER, EXP/PRIN	146,017.30	25,782.45	-	2,668.09	3,383.21	
		FINANCE AND RISK SUPERVISOR GAS ENGR, CONSTR & OPS CONTROL SYSTEMS ENGINEER, SENIOR - ESC	128,920.00 139,274.00	18,067.32 15,382.33	-	5,607.00 8,623.03	652.20 8,761.40	
		EXTERNAL AFFAIRS & PUBLIC POLICY GOVERNMENT RELATIONS REPR, SR/EXP/PRIN	139,274.00	24,338.06	20,866.51	5,726.92	5,243.26	
		REGULATORY AFFAIRS PRINCIPAL	129,999.96	-		5,699.90	789.00	
		CUSTOMER CARE PRODUCT MANAGER, SR/EXP/PRN	139,402.96	24,716.59	-	2,545.32	18,039.05	
		ENERGY POLICY & PROCUREMENT MANAGER	146,835.70	28,466.02	=	1,025.00	-	
		GAS ENGR, CONSTR & OPS MANAGER FINANCE AND RISK FINANCIAL ANALYST, EXP/PRIN	150,458.16 128.340.00	27,755.22 16.204.97	6,583.00	1.000.00	6,926.99 8,809.17	
		INFORMATION TECHNOLOGY PROJECT MANAGER, EXPERT	123,091.50	13,828.72	0,583.00	7,723.06	3,542.54	
		GENERATION MANAGER	66,195.65	-	÷ .	32,498.02	2,562.14	
		CUSTOMER CARE SENIOR MANAGER	154,855.14	29,683.64	31,103.66	1,629.28	8,601.68	
		GAS ENGR, CONSTR & OPS MANAGER ENERGY POLICY & PROCUREMENT MANAGER	145,755.00 146,140.08	25,526.28 22,348.64	1.740.90	2,573.04 2,377.85	38,089.84 2,024.60	
		INFORMATION TECHNOLOGY BUSINESS ARCHITECT, EXPERT	146,140.08 138,125.00	22,348.64 18.439.07	1,740.90	2,377.85	2,024.60 544.20	
		INFORMATION TECHNOLOGY PROJECT MANAGER, SENIOR	129,615.16	13,155.32	- -	10,767.60	1,732.70	
		GAS ENGR, CONSTR & OPS ANALYST, EXP/PRIN	82,971.62	12,912.58	-		697.96	
		INFORMATION TECHNOLOGY SUPERVISOR	80,835.66	18,862.92	10005	8,518.24	1,141.53	
		FINANCE AND RISK SENIOR MANAGER GAS ENGR. CONSTR & OPS PROJECT MANAGER ESC	181,491.00 135,044.00	39,662.21 5.149.26	4,352.25	10,000.00 14,076.54	8,986.21 5,926.00	
		GAS ENGR, CONSTR & OPS PROJECT MANAGER ESC ELEC TRANSMISSION & DISTRIBUTION SUPERVISOR	135,044.00 121.424.58	5,149.26 17.512.35	= =	14,076.54 582.54	5,926.00 7.853.60	
		GENERATION HH GENERATION PLANNER - ESC	74,281.36	-	-	68,845.75	-	
		INFORMATION TECHNOLOGY MANAGER	153,263.46	32,034.30	=	5,050.00	289.20	
		INFORMATION TECHNOLOGY SUPERVISOR	133,249.96	16,312.10	-	2,500.00	6,681.13	
		GAS ENGR, CONSTR & OPS BUSINESS PROCESS ANALYST, PRINCIPAL CUSTOMER CARE MANAGER	120,654.85 134,275.66	13,063.41 24,921.62	÷	9.095.76	4,997.82 11.343.76	
		ELEC TRANSMISSION & DISTRIBUTION SUPERVISOR	134,2/5.66 148,709.04	24,921.62 25,974.10	= =	9,095.76 60,388.96	11,343.76 22,000.09	
		CUSTOMER CARE SUPERVISOR	129,182.04	9,471.41	÷ .	1,000.35	431.09	
		ELEC TRANSMISSION & DISTRIBUTION ELECTRIC DISTRIBUTION ENGINEER	136,668.00	15,831.47	=	2,336.70	1,035.23	
		SAFETY AND SHARED SERVICES BUSINESS PROCESS ANALYST, PRINCIPAL	132,911.82	25,662.88	19,472.28	250.00	883.53	
		ELEC TRANSMISSION & DISTRIBUTION WORK METHODS & PROCED SPCLIST/SR/EXP ELEC TRANSMISSION & DISTRIBUTION ELECTRIC STDS ENGINEER, JRNY/SR	138,450.30 150,046.00	20,089.63 16,755.89	-	3,233.68 2,496.46	7,374.87 2.292.37	
		GENERATION (NUC) ADVISING ENGINEER, SENIOR - ESC	156,130.00	17,354.63	= =	2,490.46 9.610.03	9,779.02	
		CUSTOMER CARE SENIOR DIRECTOR	234,188.34	87,332.83	121,528.96	8,491.00	1,908.60	
		GENERATION MANAGER	169,684.86	21,289.05		40,299.00	8,775.04	
		HUMAN RESOURCES LABOR RELATIONS, PRINCIPAL ELECTRICINESS AND DEDECOM ANCE MONT DIRECTOR CHIEF	157,812.70 197,436.20	27,611.99 82,242.05	16,143.61 82,139.05	1,000.00 8,799.72	7,458.36 4,540.46	
		ELEC BUSINESS AND PERFORMANCE MGMT DIRECTOR/CHIEF GENERATION (NUC) PROJECT MANAGER, SENIOR - ESC	197,436.20 145,664.00	82,242.05 18,985.40	82,139.05	8,799.72 11,232.74	4,540.46	
		GENERATION (NOC) PROJECT MANAGER, SENIOR - ESC GENERATION DIRECTOR/CHIEF	145,664.00	38,244.56	13,763.05	11,232.74	18,739.81	
		ELEC TRANSMISSION & DISTRIBUTION LEAD TRANSM CONSTRUCTION INSPECTOR, SR	129,999.96	9,012.70	=	16,937.50	2,455.65	
		GENERATION QUALITY OPERATIONS SPECIALIST, SR/EXP	115,600.86	17,393.70	-	4,076.63	8,248.65	
		ELEC TRANSMISSION & DISTRIBUTION MANAGER	192,648.96	38,202.68	53,160.38	7,362.60	9,936.69	
		GENERAL COUNSEL ATTORNEY GAS ENGR, CONSTR & OPS SUPERVISOR	187,206.86 133,497.04	61,646.62 20,553.90	92,061.06	4,414.00 7,287.36	220.00 6,873.73	
		INFORMATION TECHNOLOGY PRODUCT SPECIALIST, SR/EXP	133,477.04	20,555.90	= =	1,201.30	0,073.73	
		INFORMATION TECHNOLOGY DIRECTOR/CHIEF	197,480.66	57,294.73	91,668.99	5,653.28	7,858.60	
		INFORMATION TECHNOLOGY PROJECT MANAGER, SENIOR	126,781.18	14,854.07	-	=	1,645.14	
		ELEC TRANSMISSION & DISTRIBUTION MANAGER	151,947.64	27,650.81	=	1,864.12	13,780.06	
		ELEC TRANSMISSION & DISTRIBUTION SUPERVISOR SAFETY AND SHARED SERVICES MANAGER	129,663.84 149,926.20	21,323.97 30,213.40	7,770.42	16,954.44 7,939.88	16,502.03 20,073.06	
		ELEC TRANSMISSION & DISTRIBUTION PRINCIPAL	163,355.72	31,548.66	7,770.42	3,309.11	310.38	
		INFORMATION TECHNOLOGY SENIOR MANAGER	182,954.20	29,302.01	-	-	2,079.87	
		ELEC TRANSMISSION & DISTRIBUTION SUBSTATION ENGR-PRJ ENGG, SR	149,204.00	16,454.42	-	4,667.68	4,713.71	

March Marc	LAST NAME 1	INITIALS	OCCUPATION	BASE COMPENSATION PAYMENTS (1)	INCENTIVE PAYMENTS (2)	LONG TERM INCENTIVE PROGRAM PAYMENTS (3)	OTHER PAYMENTS (4)	EXPENSE REIMBURSEMENTS (5)	NOTES
CALL-PROCESS 19.00			SAFETY AND SHARED SERVICES LAND PLANNER, PRINCIPAL			-			
### TRANSPORTERS OF THE PROPERTY OF THE PROPER			GENERATION (NUC) EMERGENCT PLAINING COURD-ESC/ SR GAS ENIGE CONSTER & ODE EMERG DEROTTO AN COODED SPIEVE			=			
March Marc			ELEC TRANSMISSION & DISTRIBUTION SUPERVISOR			-			
ELECTRONOMONO AS DEFENDENCE 100.00			ELEC TRANSMISSION & DISTRIBUTION SUPERVISOR			-			
MILESTON CONTINUES AND AND 100			GAS ENGR, CONSTR & OPS SUPERVISOR ELECTRANSMISSION & DISTRIBUTION SUPERVISOR			-			
Colored Courts in the fine Bloombank to Dollars 1920 150.000			ELEC TRANSMISSION & DISTRIBUTION SOFERVISOR REGILATORY AFFAIRS CASE MANAGER EXPRIN			- -			
MARCHANCH TREMEMBER ATTEMS AND ASSESSMENT OF THE ADMINISTRATION OF			GAS ENGR, CONSTR & OPS GAS TRANSMISSION TRADER, SR/EXP	153,940.80	20,223.12	=	4,140.80	494.95	
GEREATEN TO PERCHARDELE ALL PARCEL MANY METERS CONTROL AND TERROR. MANY METERS CONTROL AND TERROR. ALL PERCHARDES CONTROL AND THE PERCHARD. ALL PERCHARDES CONTROL AND THE PERCHARD. ALL PERCHARD AND THE PERCHARD. ALL PERCHARD AND THE PERCHARD. ALL PERCHARD AND THE PERCHARD. ALL PERCH			INFORMATION TECHNOLOGY SENIOR MANAGER		35,529.12	4,421.41			
GREATMEN INTERCOM SERVICE MEMORY SERVICE MEMORY SERVICE SERVICE MEMORY					-	-			
Miscon STROMER CREATER AS FEW TOWNS 100 10					15.661.91	=		3,187.92	
MAY SERVICE CONTENT ON THE PART SERVICE AND ALL AS A STATE OF THE PART SERVICE AND ALL AS A STAT			HUMAN RESOURCES GENERALIST, PRINCIPAL			=	1,000.00		
ADDITIONAL PROCESSOR STREET, 1800 1900			SAFETY AND SHARED SERVICES SENIOR MANAGER			-		6,342.30	
MINASCRICKS STRUCTURE 14,000 1,0			GAS ENGR, CONSTR & OPS PROFINED MGR BSENGR-ESC, SR CNSLING ENTERDRIFE DROFG AMS ORDINGIBAT		22,181.93	-	18,557.67	594.20	
ADMARD 1995					42.273.67	74.325.65	2,000,00		
ELC TEAMONDERS AND GENTSETT MARGE EXPRES 12,0031 1,1719 1,2504 1,2505 1,2605 1,						24,374.18			
CREATION COLOR (LAUTH ACTION A. EACH COLOR COL			GENERATION SPECIALIST-ESC JRNY/SR			€			
DOMESTICS HEREOGRAPH CONTROLL AND PROPERTY OF THE PROPERTY AND PROPE			ELEC TRANSMISSION & DISTRIBUTION BUSINESS PROJECT MANAGER, EXP/PRIN GENERA ATION (AUTO) OILA ITY ATIOTOR - ESC/SD			-		9,725.49	
File Proceedings 10,000			INFORMATION TECHNOLOGY PROGRAMMER ANALYST, EXP/PRN			-		5,683.80	
GAS ENCR. CONTER AND MARKETINES STREPHONE HELD TRANSPORTED AND			GENERATION SUPERVISOR			-			
SET INACKSMERSON STORMER THAN STREPTONS CASE FOR COUNTY A OF STREET SALVEY FROM STREET ST						=			
BLECT RANSENSON & ROTHER TORS SERVING 1,000 1,00			GAS ENGR, CONSTR & OPS MANAGER FIFO TRANSMISSION & DISTRIBITION SUPERVISOR						
GALFORD, CORTER AND ALT PRINCIPAL (1978) BIAM INSTRUMENT, PRINCIPAL (1978) BIAM INSTRUMENT, PRINCIPAL (1978) BIAM INSTRUMENT, PRINCIPAL (1978) BIAM INSTRUMENT, PRINCIPAL (1978) CONTROL CREETE AND ALT PRINCIPAL (1978) BIAM INSTRUMENT, PRINCIPAL (1978) BI			ELEC TRANSMISSION & DISTRIBUTION SUPERVISOR	132,708.36	12,247.88	-		6,304.07	
HIMAN RESOURCE TRUMPSON DETAILED 19-20 15-20 1			GAS ENGR, CONSTR & OPS BUSINESS ANALYST, PRINCIPAL			=	-		
GENERATIVOS (TENTRALE) CLITTORIA CREATE STRUCTURE (SANISH) BERETORIA CLITTORIA CREATE STRUCTURE (SANISH) BERETORIA CLITTORIA CREATE STRUCTURE (SANISH) BERETORIA CLITTORIA CREATE STRUCTURE (SANISH) CAN INDICATE TO STRUCTURE (SANISH) CAN INDI			ELEC TRANSMISSION & DISTRIBUTION ELECTRIC STDS ENGINEER, JRNY/SR			-			
CUSTOMER CAME PRICEATION SHEET AND			HUMAN RESOURCES TECHNICAL TRAINING INSTRUCTOR GENERATION SUPERVISOR			= =			
BLIC TRANSMISSON A PRIMERITY SERVINGER 14,411,67 19,9915 - 4,965-94 1,2918			INFORMATION TECHNOLOGY SENIOR DIRECTOR	234,341.70	90,931.19	139,234.07	25,438.40	18,835.67	
GAS DERG LOVINT & ORS INTERVENCE. HER TRANSMESSING BETERLITTOR SENDER FREELATION PROBEER PRINCIPAL (AS DAME, CONTR. of the SUPERVENCE. HER TRANSMESSING SERVER TORS SERVER SER			CUSTOMER CARE SPECIALIST, SR/EXP			· -			
INDIGNATION PERIORALO PROGRAMMER ANALYT. ISANIPS CASE DEC. CONTR. of a prilarity of a prilarity of a prilarity of a prilary of a prilarity of a prilarit			ELEC TRANSMISSION & DISTRIBUTION SUPERVISOR CAS ENUE CONSTITUTE & ODE SUBERVISOR			-			
ELEC TRANSMISSON & INTERNATIVE PLATFOR SPECIAL PRINCIPAL 162,114.6 20,064.5 1,000.5 1,000.6			GAS ENGR, CUNS IR & UPS SUPER VISOR INFORMATION TECHNOLOGY PROGRAMMER ANALYST FXP/PRN			=		8,439.07	
ENTERONAL PRINCE CORNEL OF STEEPANCES GAS FROME CONTROL CONTROL OF STEEPANCES ELLE CHANNESSION A DESTRUCTURE ELLE CHANNESSION A DESTRUCTURE CHANNESSION A D			ELEC TRANSMISSION & DISTRIBUTION ELECTRIC REGULATORY ENGINEER, PRINCIPAL			-	-	_	
STREAM_TINN PELEPOLOGY SURPENDENCE 12,004.00 13,000.00 13,			GAS ENGR, CONSTR & OPS SUPERVISOR			-	39,123.20		
GAS ENGR. COUNTR & OF SUPERVINOR AMERICA AND SUPERVINOR SAFETY AND SHEED SUPERVINOR ELECT TRANSMISSION & DEPRETURE BLECTECT STIPS KENDER, REVYSE ELECT TRANSMISSION & DEPRETURE BLECTECT TRANSMISSION & DEPRETURE BLEC			EXTERNAL AFFAIRS & PUBLIC POLICY COMMUNITY RELATIONS SPECIALIST, SR/PRN INCOMMA TION TECHNICA COY SUBERIAVISOR		11,482.44	-	6 000 00		
ELECT TRANSMISSION & DETERMINED SET SET STORE SCREEN PROVIDED 1,000 1,00					19 196 38	- -			
ELECTRANSSESSION & DETERMINENT SETEMENT STEELS (SERVICE SERVICES) FIRST Comment			ELEC TRANSMISSION & DISTRIBUTION SUPERVISOR	163,299.86	19,699.29	=		753.28	
DEFORMATION TICLISALOGY BUSINESS SPECIALIST, RIPS 3,009.63						10,175.55			
ELEC TRANSMISTOR & DETRETATION SUPERVISOR SAFETY ADD SURFIDE SERVICES LAST PARKS SAFETY ADD SURFIDE SERVICES SERV						-			
DRIOMATION TECHNOLOGY PROBLET MANAGER, SINDRE 13,006.23 15,53.28 7,500.12 1,000.03 1,00			ELEC TRANSMISSION & DISTRIBUTION SUPERVISOR			_			
ELECT BASSMISSIN & DISTRIBUTION GES, APPLICATION ENNERS 129,340.0 14,981.7 2,967.50 166,14 166,14 167,15 166,14			INFORMATION TECHNOLOGY PROJECT MANAGER, SENIOR			-	7,569.12	· -	
GENERATION SIPERVISION (1984) 432.25 (20) 72.216 PROPRIENTING INFORMACINE HINDROCK MANAGER FESCR GAS PORC, CONSTR. 6 OF 6.05 INFORMERE, SENDR GAS PORC, CONSTR. 6 OF 6.05 INFORMERE, SENDR INFORMATION THE INFORMACINE THE THE			SAFETY AND SHARED SERVICES LAND PLANNER, SENIOR			€			
INFORMATION TECHNOLOGY MANAGER 18,58.70 24,517.60 4,322.55 75,00 72,16			GENERATION SUPERVISOR						
GAS ENGR, CONSTRA 60'S GAS ENGINEER, SENORE INCREMATION TECHNOLOGY MANAGER INCREMATION TECHNOLOGY PROBLET MANAGER, EXPERT INCREMATION TECHNOLOGY PROBLET MANAGER, EXPERT ELECT TAXASMISSION & DISTRIBUTION METGRORILOGY STATEMS OF ANALYST, SKESC INCREMATION TECHNOLOGY STATEMS OF ANALYST, SKESC INCREMATION THE CHROLOGY STATEMS OF ANALYST, SKESC INCREMATION THE CHROLOGY STATEMS OF ANALYST, SKESC INCREMATION TO SKESC THE ANALYST			INFORMATION TECHNOLOGY MANAGER			4,352.25			
NFORMATION TECHNOLOGY SENDE MANAGER 18,325,68 36,333.0 21,425.99 100.00 3,465.89 NFORMATION TECHNOLOGY STREAM STREET 143,114 143,831.0 1,00.20 23,448 DEFENDENCE STREET 143,114 1,00.20 1,00.20 1,00.20 1,00.20 REFERENCE STREET 143,80.66 27,39.23 1,00.00 1,00.00 1,00.00 REFERENCE STREET 1,00.00 1,00.00 1,00.00 1,00.00 1,00.00 1,00.00 1,00.00 1,00.00 REFERENCE STREET 1,00.00 1,00.00 1,00.00 1,00.00 1,00.00 1,00.00 1,00.00 1,00.00 REFERENCE STREET 1,00.00			GENERATION (NUC) WORK WEEK MANAGER - ESC/SR			-		2,775.42	
STORMATION TECHNOLOFY RODUCT SPECIALIST, SPEXEY 43,811.14 18,883.10 . 1,945.20 . 234.48 . 1,945.20 . 1,945.2			GAS ENGR, CONSTR & OPS GAS ENGINEER, SENIOR			21 420 50			
NORMATION TECHNOLOGY PROJECT MANAGER, EXPERT 9,408.29 17,226.67 5,000 1,154.50						21,429.39			
INFORMATION TECHNOLOGY SYSTEMS ONS ANALYST, SRESC 11.097.54 15.820.33 15.86.73			INFORMATION TECHNOLOGY PROJECT MANAGER, EXPERT	99,408.29	17,282.67	-	50.00	3,645.84	
GAS ENGR, CONSTR. & ORS DIRECTORCHIEF NORDAMOTON TECHNOLOGY BUSINESS SPECLULST, PRIN 16,994.61 1						-		1,154.50	
NINGMATION TECHNOLOGY BUSINESS SPECIALIST, PRIN 12,931.71 16,256.72 15,051.75 1,159.15						24 494 26		4 128 85	
SAFETY AND SHARED SERVICES DIRECTORCHIFE ECHERNAL AFFAIRS & PULLE POLICY SUPERVISOR 126,656.30 17,288.75 11,094.81 16,470.16 18,211.28 11,094.81 149,491.36 12,211.28 11,094.81 149,491.36 12,211.28 11,094.81 149,491.36 12,211.28 11,094.81 149,491.36 12,211.28 11,094.81 11,094.			INFORMATION TECHNOLOGY BUSINESS SPECIALIST, PRIN	128,931.71	16,267.07	=	2,500.00	1,418.22	
ELEC TRANSMISSION & DISTRIBUTION WORK METHODS & PROCED SPCLIST PRIN 19,91,36 26,211.28 789,64 22,773			SAFETY AND SHARED SERVICES DIRECTOR/CHIEF	164,994.61		166,016.19		11,504.81	
ELEC TRANSMISTON & DISTRIBUTION MANAGER 6.771.11 32,809.80 16,470.16 828.68			EXTERNAL AFFAIRS & PUBLIC POLICY SUPERVISOR			=	790 < 4		
ELEC TRANSMISSION & DISTRIBUTION ELECTRIC REGULATORY ENGINEER, PRINCIPAL 167,911.36 32,290.81 11,488.75						16.470.16		287.73	
ELEC TRANSMISSION & DISTRIBUTION RAP PROINEER, EXPERT 159,071.00 21,939.69 - 50.00 2,274.44 GENERATION (VICU) DENGINEER - ESC 144,946.00 15,665.79 - 5,923.78 215.00 REGULATORY AFFAIRS CASE MANAGER, EXPERT 133,249.66 14,967.02 - 1,244.44 HUMAN RESOURCES LEARNING STRATEGIST 15,791.70 21,643.13 - 4,776.75 1,468.74 GENERATION (VICU) QUALITY AUDITOR - ESC.SR 14,962.00 16,552.80 - 1,9346.13 1,532.90 ENTERRISE PROGRAMS DISINISES PROILECT MANAGER, PRINCIPAL 147,183.34 29,710.28 14,90.75 4,964.60 1,592.33 CUSTOMER CASE PROGRAM MANAGER, SEKEXPPRIN 122,802.59 14,999.25 - 246.92 15,900.76 INFORMATION TECHNOLOGY MANAGER 14,962.00 14,600.07 - 6,077.22 12,540.17 CUSTOMER CASE PROQUECT MANAGER, SEKEXPPRIN 131,582.00 14,600.07 - 4,500.00 444.67 INFORMATION TECHNOLOGY MANAGER SEKEXPRIN 12,948.23 18,905.91 - 4,500.00 444.67 INFORMATION TECHNOLOGY ERP FUNCTIONAL ANALYST, SENIOR 12,948.23 18,905.91 - 4,500.00 444.67 INFORMATION TECHNOLOGY ERP FUNCTIONAL ANALYST, SENIOR 12,948.23 18,905.91 - 2,815.66 GAS ENCR, CONSTR & OFS SUPERVISOR 13,147.66 13,071.91 13,071.91 14,072.01 13,071.91 GENERATION SUPERVISOR 13,000.00 14,0			ELEC TRANSMISSION & DISTRIBUTION ELECTRIC REGULATORY ENGINEER, PRINCIPAL	167,911.36	32,250.81		=	-	
GENERATION (NUC) ENGINEER - ESC GEULATORY AFABRE CASE MANAGER, EXPRIN HUMAN RESOURCES LEARNING STRATEGIST 135,791.70 21,643.13 - 4,776.75 1,468.74 HUMAN RESOURCES LEARNING STRATEGIST 135,791.70 21,643.13 - 4,776.75 1,468.74 GENERATION (NUC) QUALITY AUDITOR - ESC/SR ENTERPRISE PROGRAMS BUSINESS PROJECT MANAGER, PRINCIPAL 141,283.00 1,632.28 ENTERPRISE PROGRAMS BUSINESS PROJECT MANAGER, PRINCIPAL 141,283.54 29,710.28 1,450.75 4,964.60 1,502.33 CUSTOMER CARE PROGRAMS BUSINESS PROJECT MANAGER, PRINCIPAL 141,283.59 1,450.75 1,468.74 1,450.75 1,450.75 1,468.74 1,450.75			INFORMATION TECHNOLOGY SENIOR MANAGER	168,941.42		-	2,500.00		
REGULATORY AFFAIRS CASE MANAGER, EXPRIN HUMAN RESOURCES LEARNING STRATEGIST 6 ENERATION (NUC) QUALITY AUDITOR - ESCAS 6 I41,228.00 141,228.00 16,352.80 19,346.13 1,522.90 ENTERPRISE PROCRAMS BUSINESS PROJECT MANAGER, PRINCIPAL 141,228.00 141,228.00 141,228.00 141,228.00 141,228.00 141,228.02 141,997.12 141,997.12 141,997.12 141,997.12 141,997.12 141,997.12 141,997.12 141,997.12 141,997.12 141,997.12 141,997.12 145,135.28			ELEC TRANSMISSION & DISTRIBUTION RAP ENGINEER, EXPERT GENERATION (MIC) ENGINEER, ESC			-			
HUMAN RESOURCES LEARNING STRATEGIST GENERATION (LOU) QULLITY AUDITOR - ESCOR ENERATION SURPENISOR ENERATION SUPERVISOR GAS ENGR. CONSTR & OS MANAGER 144,282.0 144,283.0 144,283.0 144,283.0 144,280.0 145,284.2 14,90.0 14,90.0 14,90.0 14,90.0 14,90.0 14,90.0 14,90.0 15,381.9 14,90.0 14,90.0 15,381.9 14,90.0 14,90.0 14,90.0 15,381.9 14,90.0 14,90.0 15,381.9 14,90.0 14,90.0 15,381.9 14,90.0 14,90.0 15,381.9 14,90.0 14,90.0 15,381.9 14,90.0 14,90.0 14,90.0 15,381.9 14,90.0 14,90.0 14,90.0 15,381.9 14,90.0 14,90.0 15,381.9 14,90.0 14,90.0 15,381.9 14,90.0 14,90.0 15,381.9 14,90.0 14,90.0 15,381.9 14,90.0 14,90.0 14,90.0 15,381.9 14,90.0 14,90.0 14,90.0 14,90.0 15,381.9 14,90.0 14,90			REGULATORY AFFAIRS CASE MANAGER, EX/PRIN			= =		-	
ENTERRISE PROGRAMS BUSINESS PROJECT MANAGER, PRINCIPAL 147,183.54 29,710.28 1,450.75 14,690.25 14,690.25 14,690.25 14,690.25 14,690.25 1,600.76 1NFORMATION TECHNOLOGY MANAGER 89,193.20 SAFERY AND SHARED SERVICES LAND PLANNER, SENIOR 131,582.00 14,600.07 1,500.33 1,500.33 1,500.35 1,500.36 1,500.36 1,600.07 1,500.36 1,600.07 1,500.36 1,600.07 1,500.36 1,500.36 1,600.07			HUMAN RESOURCES LEARNING STRATEGIST	135,791.70	21,643.13	=			
CUSTOMER CARE PROGRAM MANAGER, SREXPPRN INFORMATION TECHNOLOGY MANAGER SP193 20 SAFETY AND SHARED SERVICES LAND PLANNER, SENIOR 131,582.00 14,600.07 129,848.28 18,905.91 4,500.00 44,670 11,000.07						1 450 75			
INFORMATION TECHNOLOGY MANAGER \$9,192.0 \$8,195.20 \$1,600.07 \$1,073.30 \$1,582.00 \$1,600.07 \$1,000.0						1,450.75			
SAFETY AND SHARED SERVICES LAND PLANNER, SENIOR 13,158.200 14,600.07 - 6,077.22 1,240.17			INFORMATION TECHNOLOGY MANAGER	89,193.20	-	-	28,505.10	10,783.90	
INFORMATION TECHNOLOGY ERP FUNCTIONAL ANALYST. SENIOR 129,425.47 16,023.37 16,023.37 16,023.37 16,023.37 16,023.37 16,023.37 16,023.37 16,023.37 16,023.37 16,023.37 16,023.37 16,023.37 16,023.37 16,023.37 16,023.37 16,023.38 16,023.37 16,023.38 16,023.			SAFETY AND SHARED SERVICES LAND PLANNER, SENIOR	131,582.00		-	6,077.22	12,540.17	
ELEC TRANSMISSION & DISTRIBUTION INDUSTRIAL POWER ENGINEER GAS ENGR. CONSTR & OPS SUPPERVISOR GAS ENGR. CONSTR & OPS MANAGER GENERATION (VIC) SCHEDULER, SENIOR - ESC GENERATION SUPERVISOR GENERATI			CUSTOMER CARE PRODUCT MANAGER, SR/EXP/PRN			=		444.67	
GAS ENGR, CONSTR & OPS SUPERVISOR CUSTOMER CARE MANAGER 153,809.5 CUSTOMER CARE MANAGER 155,880.95 CERRATION (NUC) SCHEDULER, SENIOR - ESC 11,470.00 15,841.97 CAS ENGR, CONSTR & OPS MANAGER 11,470.00 15,841.97 CAS ENGR, CONSTR & OPS MANAGER 11,470.00 15,841.97 CENERATION SUPERVISOR 11,470.00 15,841.97 CENERATION SUPERVISOR 11,09,573.84 17,719.01 17,719.01 18,347.68 18,991.31 18,074.2 CENERATION SUPERVISOR 11,00,550 14,994.83 11,480.50 CGAS ENGR, CONSTR & OPS MANAGER 11,480.50 14,994.83 EXTERNAL AFFAIRS & PUBLIC POLICY MANAGER CENERAL LOFALER SUPERVISOR 11,480.50 11,480.50 11,480.50 CGAS ENGR, CONSTR & OPS MANAGER 11,480.50 11,480.50 11,480.50 11,480.50 CGAS ENGR, CONSTR & OPS MANAGER 11,480.50 11,					10,023.37	-		275.66	
CUSTOMER CARE MANAGER CENERATION (NUC) SCHEDULER, SENIOR - SC			GAS ENGR, CONSTR & OPS SUPERVISOR	139,071.93	26,208.67	-	69,140.00	26,221.40	
GAS ENGR, CONSTR & OPS MANAGER 18,2696.50 32,631.31 - 9,558.08 25,393.38 GENERATION PIPE INSIGNEER-BSC 121,525.31 13,002.59 - 675.17 GENERATION SUPERVISOR 130,937.84 17,719.01 - 8,347.68 6,762.51 GENERATION SUPERVISOR 150,336.70 21,298.96 - 18,919.13 1.807.42 GENERATION SUPERVISOR 141,065.50 14,994.83 - 11,480.50 GAS ENGR, CONSTR & OPS MANAGER 141,065.50 14,994.83 - 11,480.50 GAS ENGR, CONSTR & OPS MANAGER 150,366.15 8 25,290.01 - 5,800.95 5,378.88 EXTERNAL AFFAIRS & PUBLIC POLICY MANAGER 137,222.80 16,597.51 GENERAL COUNSEL ATTORNEY 49,508.72 82,342.89 2,678.44 600.00			CUSTOMER CARE MANAGER		-	-		1,134.24	
GENERATION SPI ENGINEER-ESC 121,525.31 13,602.59 675.17			GENERATION (NUC) SCHEDULER, SENIOR - ESC CAS ENICE CONSTR & ORS MANAGER			=		25 202 20	
GENERATION SUPERVISOR 139,937,84 17,719.01 - 8,347.68 6,762.51 GENERATION SUPERVISOR 150,336.70 21,299.96 - 18,919.13 1,807.42 GENERATION SUPERVISOR 141,065.50 14,994.83 - 11,480.50 GA ENGR, CONSTR & OFS MANAGER 116,861.58 25,290.01 - 5,800.95 5,378.88 EXTERNAL AFFAIRS & PUBLIC POLICY MANAGER 137,222.80 16,597.51 GENERAL COUNSEL ATTORNEY 149,455.04 49,508.72 82,342.89 2,678.44 600.00			GENERATION PRI ENGINEER-ESC			-	80.865,6		
GENERATION SUPERVISOR 141,065.50 14,994.83			GENERATION SUPERVISOR	130,937.84	17,719.01	-		6,762.51	
GAS ENGR, CONSTR & OPS MANAGER 116,861.58 25,290.01 5,800.95 5,387.88 EXTERNAL AFFAIRS & PUBLIC POLICY MANAGER 137,222.80 16,597.51 GENERAL COUNSEL ATTORNEY 149,455.04 49,508.72 82,342.89 2,678.44 600.00						-		1,807.42	
EXTERNAL AFFAIRS & PUBLIC POLICY MANAGER 137,222.80 16,597,51 GENERAL COUNSEL ATTORNEY 149,455.04 49,508.72 82,342.89 2,678.44 600.00						=		5 207 00	
GENERAL COUNSEL ATTORNEY 149,455.04 49,508.72 82,342.89 2,678.44 600.00						= =	3,000.73	3,307.88	
GENERATION PRINCIPAL 135,522.90 25,542.10 11,747.01			GENERAL COUNSEL ATTORNEY	149,455.04	49,508.72	82,342.89	2,678.44		
			GENERATION PRINCIPAL	135,522.90	25,542.10	-	-	11,747.01	

LAST NAME	INITIALS	OCCUPATION	BASE COMPENSATION PAYMENTS (1)	INCENTIVE PAYMENTS (2)	LONG TERM INCENTIVE PROGRAM PAYMENTS (3)	OTHER PAYMENTS (4)	EXPENSE REIMBURSEMENTS (5)	NOTES
		GENERATION SUPERVISOR GENERATION PRINCIPAL	126,793.34 189.887.70	17,904.78 36.869.70	=	18,711.88 30.155.20	2,737.55 14,039.98	
		INFORMATION TECHNOLOGY PROGRAMMER ANALYST, SENIOR	130.508.36	7,837.58		6,483,66	14,039.96	
		INFORMATION TECHNOLOGY PROGRAMMER ANALYST, SENIOR	130,399.14	14,019.00	-	1,255.04	658.00	
		CUSTOMER CARE MANAGER SAFETY AND SHARED SERVICES MANAGER	150,107.16 151,699.96	28,773.51 27,311.06	19,336.45	8,500.00 8,150.71	3,066.24 12,007.77	
		GENERATION SENIOR MANAGER	171,850.00	29,292.55	4,444.30	-	5,963.05	
		GAS ENGR, CONSTR & OPS SUPERVISOR	139,458.84	22,965.38	-	68,598.32	8,383.34	
		SAFETY AND SHARED SERVICES MANAGER HUMAN RESOURCES GENERALIST, PRINCIPAL	142,425.02 155,530.46	16,382.83 30,128.44	8,960.70	3,050.00 2,000.00	18,756.92 1,049.60	
		GENERATION SENIOR MANAGER	175,848.84	24,548.58	6,499.36	=	4,315.73	
		GENERATION PLANNER - ESC	129,781.60	-		16,891.65		
		INFORMATION TECHNOLOGY PROJECT MANAGER, PRINCIPAL INFORMATION TECHNOLOGY DIRECTOR/CHIEF	162,005.12 198.264.20	26,268.09 41.962.95	15,474.55 90,799.04	-	2,173.70 3.502.14	
		SAFETY AND SHARED SERVICES LAND CONSULTANT-LAND ACQUISITION, SR/EXP/PRIN	122,552.82	18,999.29		7,975.50	6,934.27	
		GENERATION SUPERVISOR EXTERNAL AFFAIRS & PUBLIC POLICY CHANNEL/USER MKTG MANAGER, EX/PRIN	159,720.00 123,750.00	20,206.29	÷	34,200.84 5.527.48	10,870.27	
		CUSTOMER CARE MANAGER	128,968.83	32,204.02		3,327.48 4,740.41	5,917.93	
		ELEC TRANSMISSION & DISTRIBUTION ELECTRIC CREW FOREMAN	123,658.75	=	-	87,322.43	-	
		GAS ENGR, CONSTR & OPS GAS DISTRIBUTION ENGINEER, SR/EXP INFORMATION TECHNOLOGY SENIOR MANAGER	130,997.32 152.847.24	14,330.52 27.010.59	-	5,550.76 2,919.87	1,648.58 4.004.32	
		ELEC TRANSMISSION & DISTRIBUTION SUBSTATION ENGR-PRJ ENGG, SR	143,798.00	15,669.74	-	1,811.43	9,132.25	
		GENERATION (NUC) ENGINEER - ESC	136,950.00	15,009.65	-	4,881.95	2,459.08	
		GENERAL COUNSEL ATTORNEY ELEC TRANSMISSION & DISTRIBUTION MANAGER	107,257.66 167,116.56	41,317.29 28,921.64	65,641.03 2,274.30	2,500.00	195.00 40.639.29	
		ELEC TRANSMISSION & DISTRIBUTION SUPERVISOR	132,721.66	21,432.70	2,274.50	68,339.84	11,848.39	
		SAFETY AND SHARED SERVICES PRINCIPAL	146,812.46	11,220.87	-	977.88	2,652.39	
		ELEC TRANSMISSION & DISTRIBUTION MANAGER CUSTOMER CARE PROGRAM MANAGER, SR/EXP/PRIN	174,416.16 137,218.22	35,120.86 28,129.09		10,523.88 11,777.60	596.32 17,436.37	
		GENERATION HH GENERATION PLANNER - ESC	16,856.10	-	-	10,907.40	149.04	
		ELEC TRANSMISSION & DISTRIBUTION SUPERVISOR ELEC TRANSMISSION & DISTRIBUTION SUPERVISOR	128,637.46 132.241.46	11,418.64 9,507.76	-	27,885.61 61.912.68	2,272.06 5,329.74	
		ELEC TRANSMISSION & DISTRIBUTION SUPERVISOR ENERGY POLICY & PROCUREMENT SETTLMNTS ANLYST/TRADER, EXP/PRIN	132,241.46	16.794.65		1.350.00	5,329.74	
		GAS ENGR, CONSTR & OPS MANAGER	156,311.75	27,507.73	-	13,618.32	16,959.54	
		GAS ENGR, CONSTR & OPS GAS PROGRAM MANAGER, SENIOR ELEC TRANSMISSION & DISTRIBUTION QUALITY ASSURANCE AUDITOR, SR/EXP	124,463.54 139.128.00	17,484.91 16.178.79	=	6,868.06 5.069.10	134.29 8.369.39	
		INFORMATION TECHNOLOGY PROGRAMMER ANALYST, EXP/PRN	139,128.00	17,952,92		3,953.60	833.55	
		FINANCE AND RISK MANAGER	146,471.50	25,969.84	-	5,512.28	10,459.86	
		GAS ENGR, CONSTR & OPS SUPERVISOR GENERATION NUC OPERATIONS INSTRUCTOR - LCNSE	133,441.70 150.925.84	23,796.81 16.953.19	÷	35,408.73 21.575.79	10,071.65	
		GAS ENGR, CONSTR & OPS GAS IM ENGINEER, SENIOR	127,548.38	14,955.99		7,511.90	5,699.27	
		ENERGY POLICY & PROCUREMENT EPPA QUANTITATIVE ANALYST, SR/EXP/PRIN	106,449.24	=	2.2.5.	40,733.77	150.78	
		HUMAN RESOURCES DIRECTOR/CHIEF INFORMATION TECHNOLOGY SUPERVISOR	196,215.30 131,548.30	52,074.88 17,705.28	71,094.94	19.851.38	5,786.46 4.575.12	
		ELEC TRANSMISSION & DISTRIBUTION SUPERVISOR	150,828.30	25,192.92	-	4,907.50	1,294.69	
		HUMAN RESOURCES MANAGER	128,953.06	15,831.60	-	1,979.92	4,910.00	
		CUSTOMER CARE MANAGER GENERATION SUPERVISOR	126,009.05 157.661.00	19,763.02 22,369.12		1,579.28 48.683.21	2,136.96 779.75	
		GENERATION SENIOR GENERATION PLANNER - ESC	133,625.20	-	÷	36,797.01	_	
		ELEC TRANSMISSION & DISTRIBUTION SUPERVISOR GAS ENGR, CONSTR & OPS GAS QUALITY MANAGEMENT SPECIALIST, SR/EXP/PRIN	129,872.50 162.844.34	17,459.37 27,508.63	-	9,324.62 3,213.88	6,723.06	
		SAFETY AND SHARED SERVICES BUSINESS OPERATIONS SPECIALIST, PRN	128,185.80	18,760.33	<u> </u>	3,213.66	446.52	
		GAS ENGR, CONSTR & OPS MANAGER	156,883.68	22,992.97	152.050.52	-	38,187.64	
		ELEC TRANSMISSION & DISTRIBUTION SENIOR DIRECTOR FINANCE AND RISK SENIOR MANAGER	247,952.36 174,619.00	96,403.33 38,251.99	163,068.53 8,587.25	11,778.72 1.450.62	6,881.22 2,445.11	
		INFORMATION TECHNOLOGY SUPERVISOR	132,885.80	18,750.42	-	-	2,315.21	
		ELEC TRANSMISSION & DISTRIBUTION ELECTRIC PROGRAM MANAGER, PRINCIPAL GAS ENGR, CONSTR & OPS MANAGER	139,065.20 175,239,96	12,532.14 26,480.30	÷	4,581.20 10.370.00	4,657.09 7,739.60	
		EXTERNAL AFFAIRS & PUBLIC POLICY DIRECTOR/CHIEF	100,000.02	20,460.30	-	20,000.00	875.80	
		GENERATION MANAGER	193,877.54	37,613.29	1,450.75	24,854.20	20,313.92	
		GENERATION SUPERVISOR GENERATION (NUC) CHEMISTRY ENGINEER/SR - ESC	128,897.14 156.130.00	16,435.31 17,354.63		848.00 642.26	8,499.89	
		GAS ENGR, CONSTR & OPS SUPERVISOR	159,067.34	24,669.81	-	=	11,315.06	
		ELEC TRANSMISSION & DISTRIBUTION SUPERVISOR CUSTOMER CARE SUPERVISOR	125,817.46 126,246.97	12,197.66 21,718.47	-	11,446.70 2,812.89	3,308.93 14,363.29	
		SAFETY AND SHARED SERVICES SUPERVISOR	120,240.97	21,718.47		2,812.89	15,000.93	
		INFORMATION TECHNOLOGY PLANNING ANALYST, PRINCIPAL	155,778.70	32,692.41	2,274.30	733.62	16,129.18	
		GENERATION MANAGER GENERATION DIRECTOR/CHIEF	181,641.64 211.543.86	30,483.41 82,382.18	5,180.28 114,416.30	6,202.84 1,333.91	15,352.91 3,407.81	
		GENERATION QUALITY OPERATIONS SPECIALIST, SR/EXP	72,050.02	· · ·	-	1,333.71	-	
		FINANCE AND RISK FINANCIAL ANALYST, EXP/PRIN	150,651.84 169,770.80	30,190.57 30,285.05	13,509.30	1,755.00 300.00	175.93 3,347.34	
		CUSTOMER CARE SENIOR MANAGER ELEC TRANSMISSION & DISTRIBUTION SENIOR MANAGER	144,455.20	25.154.48	12,632.62	3,160,00	3,347.34 4,758.60	
		HUMAN RESOURCES TECHNICAL TRAINING INSTRUCTOR	141,511.52	19,105.21	· -	18,888.81	671.91	
		SAFETY AND SHARED SERVICES LAND CONSULTANT-LAND ACQUISITION, SR/EXP/PRIN ELEC TRANSMISSION & DISTRIBUTION BUSINESS ANALYST, PRINCIPAL	135,212.30 63,912.33	17,009.70 34.757.24	-	2,987.91 6.047.62	10,659.32 821.24	
		GAS ENGR, CONSTR & OPS DIRECTOR/CHIEF	60,746.01	68,309.37	109,524.29	13,458.77	93.08	
		GENERATION SUPERVISOR	164,457.36	27,533.68	-	97,566.77	222/5	
		ELEC TRANSMISSION & DISTRIBUTION SUPERVISOR ELEC TRANSMISSION & DISTRIBUTION SPECIALIST JRNY/SR/EXP	125,000.00 136,319,35	13,613.44 15,713.30	-	21,310.84 9.209.11	3,224.26 13.145.99	
		CUSTOMER CARE SENIOR MANAGER	167,414.84	32,324.69	28,056.14	4,778.72	7,402.65	
		FINANCE AND RISK INTERNAL AUDITOR, EXPERT/PRN GAS ENGR, CONSTR & OPS SUPERVISOR	169,068.66 157,447.86	30,186.40 25,893.26	17,134.53	1,687.97	6.389.48	
		GENERATION PRJ ENGINEER-ESC, SR	152,592.00	20,013.41	= =	-	2,072.37	
		GAS ENGR, CONSTR & OPS DIRECTOR/CHIEF	196,257.66	50,809.10	49,042.63	-	11,811.22	
		SAFETY AND SHARED SERVICES CONSULTING REMED PRJECT MANAGER-ES INFORMATION TECHNOLOGY PRODUCT SPECIALIST, SR/EXP	153,988.00 137,520,20	17,117.05 14.726.87	-	-	1,777.60 397.95	
		ELEC TRANSMISSION & DISTRIBUTION MANAGER	155,693.47	25,205.92	-	5,584.71	9,367.07	
		ELEC TRANSMISSION & DISTRIBUTION CORPORATE SECURITY COMPL, PRINCIPAL GENERATION LICENSE PRJ MGR/SR-ESC	128,004.98 125,846.00	20,682.72 12.124.58	=	12,451.16 975.68	14,931.42 4,549.80	
		GAS ENGR, CONSTR & OPS SUPERVISOR	135,359.66	18,616.37	-	7/3.00	7,213.82	

LAST NAME	INITIALS	OCCUPATION	BASE COMPENSATION PAYMENTS (1)	INCENTIVE PAYMENTS (2)	LONG TERM INCENTIVE PROGRAM PAYMENTS (3)	OTHER PAYMENTS (4)	EXPENSE REIMBURSEMENTS (5)	NOTES
		SAFETY AND SHARED SERVICES LAND CONSULTANT-LAND ACQUISITION, SR/EXP/PRIN ELEC TRANSMISSION & DISTRIBUTION SUPERVISOR	129,873.40 138,012.80	15,450.67 21,124.82	-	800.00 36,819.07	14,925.05 9.144.57	
		GENERATION SUPERVISOR	149,649.20	21,311.54	- -	52,187.34	2,144.37	
		GENERATION SUPERVISOR	114,254.57	22,110.93	≘	35,338.42	649.49	
		FINANCE AND RISK DIRECTOR/CHIEF	158,084.49 188,539,54	26,562.28	3,597.86	5,500.00	393.81 14.356.44	
		GAS ENGR, CONSTR & OPS MANAGER SAFETY AND SHARED SERVICES SENIOR MANAGER	188,539.54 189,625.04	30,421.28 27,503.51	1,450.75	7,927.42 10,524.36	14,350.44 3.819.33	
		ELEC TRANSMISSION & DISTRIBUTION SUPERVISOR	82,909.13	27,303.51	- -	85.811.34	2.937.83	
		GAS ENGR, CONSTR & OPS GAS DISTRIBUTION ENGINEER, SR/EXP	124,844.90	15,507.90	≘	3,184.02	8,929.94	
		GENERATION (NUC) ENGINEER - ESC	142,915.99	7,603.21	-	20,090.80	1,391.07	
		ELEC TRANSMISSION & DISTRIBUTION CIVIL ENGINEER PRIN & PRJ ENGG, SR SAFETY AND SHARED SERVICES LAND CONSULTANT-LAND ACQUISITION, SR/EXP/PRIN	130,474.00 127,506.16	22.748.31	-	6,344.47 9,153.51	6,196.81 16,794.57	
		HUMAN RESOURCES LABOR RELATIONS, PRINCIPAL	14,000.00	28,903,75	18.718.14	1,938.48	10,794.37	
		ELEC TRANSMISSION & DISTRIBUTION MANAGER	169,850.88	31,316.34	20,752.06	14,170.69	20,925.57	
		CUSTOMER CARE PRINCIPAL	59,179.75	21,125.81		6,416.94	121.55	
		EXTERNAL AFFAIRS & PUBLIC POLICY SENIOR DIRECTOR HUMAN RESOURCES COMPENSATION CONSULTANT, PRINCIPAL	246,782.62 150,000,00	82,942.49	127,657.81	-	1,842.39 1,244.42	
		GENERATION DCPP (NUC) ENGINEER - ESC	128 360 00	14 356 53		8 688 40	4 165 22	
		ELEC TRANSMISSION & DISTRIBUTION MANAGER	172,634.90	33,325.83	-	15,737.83	9,259.54	
		ELEC TRANSMISSION & DISTRIBUTION COMPLIANCE SPECIALIST, JRNY/SR	133,791.67	13,052.33	-	37,302.38	314.08	
		ELEC TRANSMISSION & DISTRIBUTION PROJECT MANAGER ESC	129,666.00 116.106.69	16,195.85	=	4,759.76 49,626.06	5,568.57 2,482.33	
		ELEC TRANSMISSION & DISTRIBUTION SUPERVISOR ELEC TRANSMISSION & DISTRIBUTION SUPERVISOR	81,742.40	16,309.21		49,626.06 110,376.73	2,482.33 258.56	
		SAFETY AND SHARED SERVICES LAND AGENT, PRINCIPAL	128.592.00	14.890.12	- -	26.418.74	602.59	
		SAFETY AND SHARED SERVICES TERRESTRIAL BIOLOGIST, SENIOR - ESC	126,360.00	,	=	6,517.31	8,989.53	
		CUSTOMER CARE SUPERVISOR	126,047.14	17,872.89	-	3,050.00	18,376.51	
		SAFETY AND SHARED SERVICES SUPPLY CHAIN EMRGNCY MGMT SPECLST, PRN ELEC TRANSMISSION & DISTRIBUTION INDUSTRIAL POWER ENGINEER	147,056.54 133,330.56	28,486.91	-	11,040.00 532.90	17,367.93 1,468.91	
		ELECTRANSMISSION & DISTRIBUTION INDUSTRIAL POWER ENGINEER GAS ENGR, CONSTR & OPS MANAGER	133,330.56 152,467.70	22,624.65	-	532.90 4.020.80	1,468.91 21,885.81	
		GENERATION SUPERVISOR	178.205.00	24,725.18	- -	75.226.84	21,003.01	
		ELEC TRANSMISSION & DISTRIBUTION SUPERVISOR	158,481.20	26,512.31	≘	309,900.32	5,121.89	
		ENERGY POLICY & PROCUREMENT ANALYST, SR/EXP/PRIN	127,793.56	9,075.55	-	456.00	367.78	
		INFORMATION TECHNOLOGY DIRECTOR/CHIEF GENERATION (NUC) PROJECT MANAGER, SENIOR - ESC	195,000.00 133,840.00	8.487.77	-	9,150.03 19,820.72	9,502.36 1,698.08	
		ELEC TRANSMISSION & DISTRIBUTION SUPERVISOR	145.194.96	24.276.14	-	17,410.08	5.584.97	
		ENTERPRISE PROGRAMS SENIOR MANAGER	166,610.07	37,390.67	19,964.28	2,078.72	22,094.32	
		ELEC TRANSMISSION & DISTRIBUTION DIRECTOR/CHIEF	230,606.20	60,965.55	106,579.62	7,500.00	16,125.32	
		GAS ENGR, CONSTR & OPS DIRECTOR/CHIEF	198,272.86	53,259.31	69,618.71	8,342.96	26,942.67	
		INFORMATION TECHNOLOGY SUPERVISOR INFORMATION TECHNOLOGY SCADA SPECIALIST, SENIOR	140,227.46 130,503.36	19,850.04 16,869.18	-	300.00 37.269.51	3,265.70 4.895.39	
		FINANCE AND RISK DIRECTOR/CHIEF	189,640.10	37,973.07	17,734.36	6,000.00	3,016.11	
		GENERATION SUPERVISOR	162,715.30	22,492.21	-	83,681.48	841.12	
		SAFETY AND SHARED SERVICES CORPORATE SAFETY BUSINESS PARTNER, PRN	171,706.16	29,980.82	-	8,994.40	29,712.26	
		INFORMATION TECHNOLOGY PROGRAMMER ANALYST, SENIOR HUMAN RESOURCES DIRECTOR/CHIEF	74,356.04 37,771,79	39 886 26	48 186 39	4 844 06	281.82 1.193.92	
		GENERATION SUPERVISOR	37,7/1.79 143,778.20	39,886.26 20,065.34	48,186.39	4,844.06 1.408.44	1,193.92	
		SAFETY AND SHARED SERVICES MANAGER	150,466.66	7,294.70		5,543.72	7,996.16	
		ELEC TRANSMISSION & DISTRIBUTION SUPERVISOR	135,673.04	18,557.69	=	1,579.28	9,632.09	
		GAS ENGR, CONSTR & OPS SUPERVISOR	131,706.40	20,892.13	-	19,865.35	17.00	
		GENERATION SUPERVISOR ELEC TRANSMISSION & DISTRIBUTION ATS ENGINEER SR/EXP/PRIN	144,618.46 141,750.04	20,511.39 4.843.57	-	41,744.48 27,609.44	1,858.40 14,847.12	
		ELEC TRANSMISSION & DISTRIBUTION ATS ENGINEER SK/EAF/PRIN GENER ATION (NIC) PROCEDURE WRITER - FSC/SR	136 980 00	4,843.57 5,245.34		7,909.44	14,847.12	
		ELEC TRANSMISSION & DISTRIBUTION SUPERVISOR	131,961.68	6,279.98	-	51,484.38	7,528.23	
		SAFETY AND SHARED SERVICES SUPERVISOR	144,672.66	25,077.19	=	5,629.43	13,801.79	
		SAFETY AND SHARED SERVICES LAND PLANNER, PRINCIPAL	144,276.00	19,632.05	-	7,096.32	3,299.21	
		SAFETY AND SHARED SERVICES CATEGORY LEADER, SR/PRINCIPAL SAFETY AND SHARED SERVICES BUSINESS ANALYST, PRINCIPAL	128,857.50 51,811.63	16,532.95	-	36.510.43	10,804.05 492.34	
		GENERATION (NIIC) WORK WEEK MANAGER - ESC/SR	118 004 61			32.036.74	1.767.02	
		ELEC TRANSMISSION & DISTRIBUTION SUPERVISOR	132,063.98	-	-	58,691.77	145.00	
		GENERATION (NUC) ANALYST, SR -ESC	124,817.00	17,424.44	-	3,436.72	-	
		GENERATION SUPERVISOR	149,898.69	19,838.48	=	10,761.48	5,340.60	
		GENERATION (NUC) LEAD ISI / NDE SPECIALIST - ESC GENERATION HH GENERATION PLANNER - ESC	144,958.00 109,634.94	18,522.05	-	19,595.27 49,358.26	1,418.93	
		ENTERPRISE PROGRAMS MANAGER	133,791.66	7,844.58	-	150.00	2,665.93	
		ELEC TRANSMISSION & DISTRIBUTION MANAGER	135,584.97	21,570.57	÷	16,286.44	954.58	
		GENERATION SUPERVISOR	157,344.34	22,191.63	=	59,013.80	2,377.05	
		GENERATION PLANNER - ESC ENERGY POLICY & PROCUREMENT MANAGER	131,433.10 159,804.48	27.608.60	3,411.45	25,155.78 6,241.50	4.353.45	
		ELEC TRANSMISSION & DISTRIBUTION FIELD TRAINING COORDINATOR, SR/EXP	130,358,23	18,915.34	3,411.43	23,710.63	4,333.43	
		GAS ENGR, CONSTR & OPS RESERVOIR ENGINEER, SR/PRINCIPAL	133,184.80	9,597.96	-	1,708.00	4,316.02	
		SAFETY AND SHARED SERVICES LAND SURVEYOR, PRINCIPAL	144,276.00	21,138.59	=	6,120.92	4,496.22	
		GAS ENGR, CONSTR & OPS MANAGER GENERATION OUTAGE MANAGER, PRINCIPAL	149,262.00 138 375 00	28,959.03 22,379.45	=	9,538.72	18,114.43 26,063.77	
		ELEC TRANSMISSION & DISTRIBUTION MANAGER	164,165.18	24,477.68	-	19,689.92	22,217.01	
		GAS ENGR, CONSTR & OPS BUSINESS SYSTEM SPECIALIST, PRINCIPAL	170,500.00	23,001.31	-		3,150.65	
		ELEC TRANSMISSION & DISTRIBUTION FIELD SAFETY SPECIALIST, SR	126,812.16	22,173.39	÷	34,837.24	7,519.14	
		GAS ENGR, CONSTR & OPS MANAGER	150,610.85	20,445.61		9,538.44	10,793.39	
		REGULATORY AFFAIRS DIRECTOR/CHIEF HUMAN RESOURCES DIRECTOR/CHIEF	190,272.50 194,073,64	34,334.61 57,260.25	56,332.43 99.768.75	23.500.00	5,986.97 24.163.49	
		SAFETY AND SHARED SERVICES DIRECTOR/CHIEF	221.775.20	57,200.25 47,129.99	137,434.22	1.602.05	4,142.59	
		GENERATION SUPERVISOR	130,585.46	18,900.09	131,434.22	50,828.37	7,172.37	
		CUSTOMER CARE PRODUCT MANAGER, SR/EXP/PRIN	49,559.32	18,094.11	-	1,358.12	-	
		GENERATION SENIOR MANAGER	19,886.36	8 870 41	-	5 303 94	254.34	
		SAFETY AND SHARED SERVICES AQUATIC BIOLOGIST, SENIOR - ESC INFORMATION TECHNOLOGY ENGAGEMENT MANAGER. SR/EXP/PRIN	125,728.00 130.421.30	8,870.41 13,960.76	-	5,303.94 25.00	4,514.11 14.778.48	
		INFORMATION TECHNOLOGY ENGAGEMENT MANAGER, SR/EXP/PRIN INFORMATION TECHNOLOGY SENIOR MANAGER	130,421.30 181.472.54	13,960.76 36,529.76	15,997.59	7.490.69	14,7/8.48 9.223.07	
		GAS ENGR, CONSTR & OPS CORROSION ENGINEER, SR/EX/PRIN	147,093.32	19,678.89	-	1,610.00	8,986.64	
		GAS ENGR, CONSTR & OPS SUPERVISOR	137,350.04	18,705.76	-	7,207.49	34,431.13	
		GENERAL COUNSEL ATTORNEY INFORMATION TECHNOLOGY TELECOMMUNICATIONS ENGINEER-ESC, SENIOR	244,944.00	82,830.95	131,299.98	5,388.77	=	
		INFORMATION TECHNOLOGY TELECOMMUNICATIONS ENGINEER-ESC, SENIOR GENERATION MANAGER	130,934.76	12,914.71 34,097.24	12.765.69	21,453.57	= = = = = = = = = = = = = = = = = = = =	
					,/05.07			

LAST NAME INITIALS OCCUPATION	BASE COMPENSATION PAYMENTS (1)	INCENTIVE PAYMENTS (2)	LONG TERM INCENTIVE PROGRAM PAYMENTS (3)	OTHER PAYMENTS (4)	EXPENSE REIMBURSEMENTS (5)	NOTES
HUMAN RESOURCES LABOR RELATIONS, PRINCIPAL ENERGY POLICY & PROCLIFEMENT GAS TRADER SR/FXP	144,401.86	29,437.93 10.514.24	-	1,590.00	15,982.96	
ENERGY POLICY & PROCUREMENT GAS TRADER, SR/EXP ELEC BUSINESS AND PERFORMANCE MGMT BUSINESS ANALYST, SR/EXP/PRIN	125,056.30 146,987,86	10,514.24 14,449.34		178.00 7,832.45	122.41 4.847.48	
ELEC TRANSMISSION & DISTRIBUTION DIRECTOR/CHIEF	213,037.50	54,107.82	18,105.36	-	5,956.82	
ELEC TRANSMISSION & DISTRIBUTION SUPERVISOR	147,945.80	20,942.50	-	37,141.11		
ELEC TRANSMISSION & DISTRIBUTION SUPERVISOR INFORMATION TECHNOLOGY SYSTEMS ENGINEER/SR	133,740.33 124,919.20	19,015.28 14,831.88	= = = = = = = = = = = = = = = = = = = =	17,080.18 50.00	14,760.77	
ETHICS & COMPLIANCE ETHICS OR RISK EXPERT	125,050.04	18,491.16	-	18,618.05	9,258.03	
HUMAN RESOURCES MANAGER	117,630.38	15,885.50	-	2,200.00	-	
INFORMATION TECHNOLOGY PLANNING ANALYST, EXPERT FINANCE AND RISK MANAGER	124,216.68 121,709.63	16,215.53 21,224.29	= = = = = = = = = = = = = = = = = = = =	1,500.00 7,008.00	713.55 3.234.72	
INFORMATION TECHNOLOGY PROGRAMMER ANALYST, SENIOR	128,104.50	17,758.24	-	1,264.72	-	
INFORMATION TECHNOLOGY PRODUCT SPECIALIST, SRÆXP GAS ENGR. CONSTR & OPS GAS DISTRIBUTION ENGINEER. SRÆXP	134,184.50 136,955,96	18,721.12	-	25.00 5.928.72	3.185.56	
GAS ENGR, CONSTR & OFS GAS DISTRIBUTION ENGINEER, SK/EAP FINANCE AND RISK TAX ANALYST, EXP/PRIN	130,955.96	18,126.68 22,042.43	= =	5,928.72	3,185.56	
ELEC TRANSMISSION & DISTRIBUTION SUPERVISOR	154,176.00	21,924.82	=	4,471.10	7,860.08	
INFORMATION TECHNOLOGY MANAGER GAS ENGR, CONSTR & OPS SUPERVISOR	167,902.70 129,999.96	29,348.64 16,751.97	10,356.08	1,500.00	3,978.31	
INFORMATION TECHNOLOGY PORTFOLIO OPERATIONS ANALYST, PRN	155,128.70	27,352.50	26,590.83	-	114.22	
GAS ENGR, CONSTR & OPS SUPERVISOR	168,796.96	22,553.61	· -	1,000.00	17,146.96	
SAFETY AND SHARED SERVICES SUPPLY CHAIN BUSINESS OPERATIONS, PRN CUSTOMER CARE MANAGER	144,353.94 146,863.36	29,283.68 25,369.58	9,029.86	3,750.00	758.62 4,323.91	
CUSTOMER CARE STRATEGIC ANALYST, EXP/PRIN	135,924.00	24,071.35		75.00	779.01	
ELEC TRANSMISSION & DISTRIBUTION RAP ENGINEER, PRINCIPAL	166,541.50	32,156.08	-	-	2,420.97	
INFORMATION TECHNOLOGY SYSTEMS ENGINEER, EXP/PRN ELEC TRANSMISSION & DISTRIBUTION MANAGER	160,159.14 163,999.96	20,922.66	-	5,577.88 769.20	5,847.55 6.843.33	
ETHICS & COMPLIANCE, PRIN/MGR	153,967.56	31,763.88	21,900.90	10,000.00	5,113.43	
GAS ENGR, CONSTR & OPS GAS SYSTEM PLANNING ENGINEER, EXP/PRIN	170,654.46	26,368.27	-	6,163.08	2,367.26	
GAS ENGR, CONSTR & OPS PROJ MGR BSENGR-ESC, SR CNSLTNG INFORMATION TECHNOLOGY SENIOR MANAGER	178,728.00 145.863.70	20,695.03	-	27,443.21 2,000.00	37,173.60 579.47	
GENERATION SUPERVISOR	130,300.90	16,411.20		2,311.28	4,444.36	
ELEC TRANSMISSION & DISTRIBUTION RAP ENGINEER, EXPERT	154,476.50	17,856.82	-	25.00	642.36	
REGULATORY AFFAIRS PRINCIPAL ELEC TRANSMISSION & DISTRIBUTION AUTOMATION ENGINEER-ESC	145,260.80 168.892.00	17,912.27 29,224.23	-	4,250.28 10.947.88	1,705.85 5,291.44	
CUSTOMER CARE BUSINESS PROJECT MANAGER, SR/EXP/PRIN	153,829.46	27,325.39	-	3,178.09	82.25	
INFORMATION TECHNOLOGY DATABASE ANALYST	143,777.20	15,326.57	-	4,425.69	2,062.80	
GENERATION HH GENERATION PLANNER - ESC REGULATORY AFFAIRS SUPV/MANAGER	14,920.77 149.822.70	25,279.19	- -	8,783.84 2,693.09	2.181.81	
GAS ENGR, CONSTR & OPS SUPERVISOR	135,198.86	11,868.01	-	6,520.10	17,853.14	
GENERATION DCPP GEOSCIENCES CONSULTANT, SENIOR	130,557.14	15,129.51	-	100.00	2,465.64	
ELEC TRANSMISSION & DISTRIBUTION SUPERVISOR ELEC TRANSMISSION & DISTRIBUTION SUPERVISOR	126,465.20 98.233.71	9,009.28 24.529.26	-	18,625.94 32,746.19	7,732.75	
SAFETY AND SHARED SERVICES ENVIRONMENTAL SCIENTIST, SENIOR - ESC	136,968.00	15,860.47	=	6,223.62	760.55	
FINANCE AND RISK TAX ANALYST, EXP/PRIN INFORMATION TECHNOLOGY SUPERVISOR	129,032.86 130,008.46	14,824.51 17,171.25	-	2,539.64 6,433.36	471.41	
GAS ENGR, CONSTR & OPS BUSINESS ANALYST, PRINCIPAL	130,008.46	26,627.64	= -	6,433.36 2,500.00	7,513.64	
ELEC TRANSMISSION & DISTRIBUTION SUPERVISOR	146,051.04	22,761.69	=	48,358.65	21,095.83	
INFORMATION TECHNOLOGY PRODUCT SPECIALIST, SR/EXP INFORMATION TECHNOLOGY PROGRAMMER ANALYST, SENIOR	128,544.20 129,902.86	13,685.78 14,652.43	=	75.00 8.345.48	6,039.33	
INFORMATION TECHNOLOGY PROGRAMMER ANALYST, SENIOR GAS ENGR, CONSTR & OPS CONSTRUCTION MANAGER, EXPERT	129,902.86	14,652.43 17.666.70	= = = = = = = = = = = = = = = = = = = =	8,345.48 41,927.02	10.669.51	
CUSTOMER CARE MANAGER	123,582.66	21,472.14	=	6,614.69	11,719.74	
INFORMATION TECHNOLOGY NETWORK SPECIALIST, EXPERT	150,269.44 136.816.36	18,582.82 19,227.63	-	23,906.92	503.90 1,107.92	
INFORMATION TECHNOLOGY SUPERVISOR ELEC TRANSMISSION & DISTRIBUTION SUPERVISOR	136,816.36 141,229.14	19,227.63	= =	211,938.79	712.04	
INFORMATION TECHNOLOGY PROJECT MANAGER, SENIOR	124,847.90	16,562.32	-	=	937.39	
INFORMATION TECHNOLOGY PROGRAMMER ANALYST, SENIOR INFORMATION TECHNOLOGY SENIOR DIRECTOR	125,998.66 244,993.30	13,485.65 95,064.43	66.485.15	1.800.00	162.66 17.269.81	
SAFETY AND SHARED SERVICES SAFETY SPECIALIST, EXPERT	134,113.84	15,751.33	00,483.13	6,664.16	22,521.92	
ELEC TRANSMISSION & DISTRIBUTION SUPERVISOR	133,985.30	21,560.07	-	111,206.16	512.07	
SAFETY AND SHARED SERVICES MANAGER ELEC TRANSMISSION & DISTRIBUTION MANAGER	148,072.64 160.521.00	27,509.88 28,689.21	3,411.45 1.450.75	9,545.46 6,807.45	21,445.45 2,789.14	
GAS ENGR, CONSTR & OPS GAS FIMP ENGINEER, EXP/PRIN	170,824.52	9,155.12	1,+30.75	46,785.75	5,510.72	
ELEC TRANSMISSION & DISTRIBUTION SUPERVISOR	144,108.00	21,676.90	-	17,080.61	13,039.19	
GENERATION SUPERVISOR GENERATION (NUC) RAD PROTCTN ENGR-ESC	123,876.73 156,130.00	10,178.99 19,618.68	-	43,580.50 1,503.53	68.00 5,412.80	
GENERATION MANAGER	196,853.65	38,377.78	14,559.79	2,398.12	4,823.87	
CUSTOMER CARE DIRECTOR/CHIEF	204,923.50	48,154.17	121,480.70	378.00	3,738.87	
ELEC TRANSMISSION & DISTRIBUTION DIRECTOR/CHIEF ELEC TRANSMISSION & DISTRIBUTION SUPERVISOR	198,877.04 164,035.80	50,869.31 23.221.70	78,473.85	6,778.72 17.024.74	8,651.92 3,516.77	
GAS ENGR, CONSTR & OPS GAS IM ENGINEER, SENIOR	145,950.70	20,388.08	-	4,235.91	4,563.92	
GAS ENGR, CONSTR & OPS SUPERVISOR	149,586.70	23,217.07		300.00	5,577.48	
GENERATION MANAGER CUSTOMER CARE PROGRAM ENGINEER, SR/EXP	171,780.80 139,391.70	33,562.94 17,949.60	11,235.00	415.40 2,108.72	11,153.77 210.12	
SAFETY AND SHARED SERVICES PRINCIPAL RIGHT-OF-WAY AGENT	63,544.14	6,273.85	-	714.84	2,315.62	
INFORMATION TECHNOLOGY OPERATIONS SERVICE MANAGER, PRINCIPAL	86,329.19	25,007.53	-	34,873.20	-	
GENERATION (NUC) ENGINEER - ESC INFORMATION TECHNOLOGY PROGRAMMER ANALYST, SENIOR	10,606.06 125,689.30	16,886.06	- -	50.00	180.00	
GAS ENGR, CONSTR & OPS GAS IM ENGINEER, SENIOR	56,746.01	-	-	5,000.00	6,322.58	
CUSTOMER CARE PROGRAM MANAGER, SR/EXP/PRIN FLFC TRANSMISSION & DISTRIBUTION TRANSMISSION PLANNING FNGR JRNY/SR-FSC	126,893.36 124,496.00	11,318.09 5.305.46	=	25.00	1,372.54	
ELEC TRANSMISSION & DISTRIBUTION TRANSMISSION PLANNING ENGR, JRNY/SR-ESC ENERGY POLICY & PROCUREMENT RENEWABLE ENERGY ANALYST, PRINCIPAL	124,496.00 131,833.35	5,305.46 17,743.86	6,583.00	506.12 825.00	232.00 1,418.22	
GENERATION HH (NUC) PROJECT MANAGER, SR - ESC	168,677.61	-	=	38,831.00	-	
INFORMATION TECHNOLOGY MANAGER CUSTOMER CARE MANAGER	174,975.20 132,968.14	33,884.62 28.530.10	9,015.58	2,000.00 240.00	1,381.33	
GAS ENGR, CONSTR & OPS DIRECTOR/CHIEF	132,968.14 186,308.00	28,530.10 50,142.43	69,023.63	5,963.28	1,381.33 9,557.31	
GAS ENGR, CONSTR & OPS GAS DISTRIBUTION ENGINEER, SR/EXP	131,135.94	14,347.66	-	23,875.58	2,636.73	
CUSTOMER CARE SUPERVISOR ELEC TRANSMISSION & DISTRIBUTION SENIOR MANAGER	151,158.30 161,253.30	21,597.61 27,700.20	5 922 04	2,726.00 4,258.84	6,920.54 948.00	
INFORMATION TECHNOLOGY SUPERVISOR	133,141.66	5,730.08	5,822.04	4,238.84	926.35	
ELEC TRANSMISSION & DISTRIBUTION ELECTRIC DISTRIBUTION ENGINEER	136,668.00	15,824.69	-	-		
ENTERPRISE PROGRAMS BUSINESS PROJECT MANAGER, PRINCIPAL	137,750.00	26,274.60	-	1,500.00	3,325.27	

LAST NAME	INITIALS	OCCUPATION	BASE COMPENSATION PAYMENTS (1)	INCENTIVE PAYMENTS (2)	LONG TERM INCENTIVE PROGRAM PAYMENTS (3)	OTHER PAYMENTS (4)	EXPENSE REIMBURSEMENTS (5)	NOTES
		INFORMATION TECHNOLOGY DIRECTOR/CHIEF GENERATION PRJ ENGINEER-ESC, SR	163,585.36 145,198.00	35,108.19 16,520.25	4,937.89	280.20	1,353.69 4,285.49	
		ELEC TRANSMISSION & DISTRIBUTION INDUSTRIAL POWER ENGINEER	133,330.56	10,320.23		52,799.65	4,203.49	
		GAS ENGR, CONSTR & OPS SUPERVISOR	163,444.46	25,025.25	-	14,547.60	3,482.33	
		INFORMATION TECHNOLOGY STORAGE MGT ADMINISTRATOR, SENIOR	138,395.35 130,220.70	16,618.92 15,031.67	≘	6,335.46 2,518.92	1,585.71 7,504.16	
		INFORMATION TECHNOLOGY ERP FUNCTIONAL ANALYST, EXPERT GAS ENGR, CONSTR & OPS MANAGER	130,220.70 163,776.30	15,031.67 29,343.60	17.833.34	2,518.92 4,120.58	7,504.16 1,345.45	
		INFORMATION TECHNOLOGY PROGRAMMER ANALYST, SENIOR	127,800.34	14,814.21		481.52	· -	
		SAFETY AND SHARED SERVICES BUSINESS PROCESS ANALYST, EXPERT	141,540.46	17,267.45	-	50.00	15,909.46	
		FINANCE AND RISK SUPERVISOR CUSTOMER CARE SPECIALIST, SR/EXP	120,667.02 130.318.64	15,102.95 19,393.56	-	2,200.00 1,292.42	116.64 472.07	
		ELEC TRANSMISSION & DISTRIBUTION ENGR-PRJ ENGG,SR CNSLTNG	170,208.00	19,708.95	-	1,309.28	2,696.95	
		ELEC TRANSMISSION & DISTRIBUTION SUPERVISOR	68,008.75	17,958.16	≘	49,966.91	3,641.57	
		ELEC TRANSMISSION & DISTRIBUTION SENIOR DIRECTOR RECORD A TICAL TICAL TICAL CONTROL OF A NAME AND THE SERVICE OF T	241,544.64 131,462.50	97,637.52	168,040.74	6,540.47	4,344.44	
		INFORMATION TECHNOLOGY APPLICATIONS OPS ANALYST, SR-ESC INFORMATION TECHNOLOGY SENIOR MANAGER	186,660.00	14,552.28 29,792.16	4,526.34	5,000.00	6,643.80	
		INFORMATION TECHNOLOGY BUSINESS ARCHITECT, EXPERT	135,626.40	16,133.85	-	5,085.60	· -	
		GENERATION DCPP (NUC) ENGINEER - ESC	86,056.00	-	-	7,804.05	7,589.80	
		CUSTOMER CARE SUPERVISOR INFORMATION TECHNOLOGY PROGRAMMER ANALYST, SENIOR	121,679.46 21,212.13	14,498.99	-	2,347.31 10,000.00	3,312.76	
		GAS ENGR, CONSTR & OPS GAS TRANSMISSION ENGINEER, EXP/PRIN	167,088.20	29,856.26		10,000.00	2,592.13	
		GAS ENGR, CONSTR & OPS CORROSION ENGINEER, SR/EX/PRIN	124,017.88	13,365.97	-	1,307.16	6,811.64	
		FINANCE AND RISK MANAGER EXTERNAL AFFAIRS & PUBLIC POLICY COMMUNICATIONS REP, PRINCIPAL	123,468.83 14 565 30	17,130.46	=	2,061.00 7,000.00	10,859.91 155.16	
		GENERATION PROJECT MANAGER-ESC	14,565.30 125,846.00	15,797.89		7,000.00 12,074.04	2,676.58	
		ELEC TRANSMISSION & DISTRIBUTION SCADA SPECIALIST, EXPERT	70,501.84	15,842.04	=	11,826.76	3,215.35	
		ELEC TRANSMISSION & DISTRIBUTION PROTECTION ENGR, SR CNSLTNG	178,100.00	20,136.39	-	21,948.19	2,634.02	
		ELEC TRANSMISSION & DISTRIBUTION SUPERVISOR GENERATION PRJ ENGINEER-ESC, SR	107,762.00 145,198.00	16,520.25	-	48,810.56 5,802.47	1,698.87	
		INFORMATION TECHNOLOGY DATABASE ANALYST	128,219.64	8,916.77	-	3,562.42	-,070.07	
		GENERAL COUNSEL ATTORNEY	153,060.34	43,729.26	45,149.86	17,574.96	1,130.00	
		ELEC TRANSMISSION & DISTRIBUTION BUSINESS PROJECT MANAGER, EXP/PRIN SAFETY AND SHARED SERVICES PRINCIPAL	149,543.00 143,888.20	28,825.96 26,340.87	5,968.06 4,444.30	1,000.00 2,350.24	3,393.33 32.82	
		ELEC TRANSMISSION & DISTRIBUTION ENGR-PRJ ENGG,SR CNSLTNG	156,733.20	19,708.95	4,444.30	2,330.24 8,290.55	32.82 2,402.47	
		ELEC TRANSMISSION & DISTRIBUTION BUSINESS SYSTEM SPECIALIST, EXPERT	143,179.46	19,869.33	-	5,747.47	495.72	
		ENTERPRISE PROGRAMS MANAGER	158,834.16	27,263.41	12,449.85	2,024.10	9,765.20	
		ELEC TRANSMISSION & DISTRIBUTION ELECTRIC PROGRAM MANAGER, PRINCIPAL INFORMATION TECHNOLOGY MANAGER	154,259.46 158,653.54	28,274.69 32,088.44	7,770.42 4,323.55	25.00 11,539.36	731.15	
		ELEC TRANSMISSION & DISTRIBUTION SUPERVISOR	65,622.35	14,001.33	-	23,829.82	449.68	
		SAFETY AND SHARED SERVICES ANALYST, SENIOR	135,353.04	15,421.18	-	7,545.66	-	
		INFORMATION TECHNOLOGY PROGRAMMER ANALYST, EXP/PRN ENERGY POLICY & PROCUREMENT SENIOR MANAGER	148,621.16 179,604.30	21,157.44 34,705.40	32,170.04	12,514.94 70.00	64.25	
		ELEC TRANSMISSION & DISTRIBUTION SUPERVISOR	179,604.30	4,859.48	32,170.04	11,620.45	27,900.03	
		ELEC TRANSMISSION & DISTRIBUTION MANAGER	145,143.00	25,351.23	-	12,719.87	19,180.79	
		GENERATION (NUC) CONSULTING ENGINEER, SENIOR - ESC	149,824.00	19,358.39	-	10,859.22	3,485.00	
		GENERATION (NUC) ADVISING ENGINEER, SENIOR - ESC FINANCE AND RISK SENIOR MANAGER	156,130.00 157,789.50	17,404.36 26,687.58		11,959.54	2,758.45 11.687.09	
		ELEC TRANSMISSION & DISTRIBUTION BUSINESS SYSTEM SPECIALIST, EXPERT	126,882.20	14,218.87	-	-	4,216.66	
		GAS ENGR, CONSTR & OPS SUPERVISOR	133,268.78	16,031.90	-		8,698.64	
		CUSTOMER CARE PRINCIPAL GENERATION DIRECTOR/CHIEF	129,999.96 183,933.32	7,074.92 34,503.29	1,450.75	2,190.30 15,450.92	1,638.37 17,268.35	
		GENERATION (NUC) ENGINEER - ESC	183,933.32 146,436.00	19,292.92	1,430.73	12,244.00	6,801.70	
		INFORMATION TECHNOLOGY BUSINESS SPECIALIST, PRIN	144,609.96	28,148.07	=	7,629.80	4,101.75	
		ELEC BUSINESS AND PERFORMANCE MGMT CONSULTANT	141,402.16	22,374.23 15,567.30	=	4.007.40	5,775.47	
		GAS ENGR, CONSTR & OPS GAS FIMP ENGINEER, EXP/PRIN CUSTOMER CARE DIRECTOR/CHIEF	130,393.82 208.831.34	15,567.30 48,997.04	117,282.41	4,087.40	6,319.09 8,190.49	
		INFORMATION TECHNOLOGY SCADA SPECIALIST, EXPERT	133,109.32	17,146.81		6,948.56	871.53	
		FINANCE AND RISK MARKET & TRANSACTION RISK ANALYST	137,157.89	14,872.60	*******	100.00	220.00	
		CUSTOMER CARE DIRECTOR/CHIEF GENERATION (NUC) PROCEDURE WRITER- ESC/SR	180,250.00 136,716.00	45,962.04 17,778.74	25,905.34	13,626.73	17,565.29	
		GENERATION (NOC) PROCEDURE WRITER-ESC/SR GENERATION SUPERVISOR	138,326.96	22,455.33		601.92	281.00	
		ELEC TRANSMISSION & DISTRIBUTION AUTOMATION ENGINEER-ESC	156,964.00	17,792.11	=	7,909.80	=	
		FINANCE AND RISK CAP/CRED/RISK ANALYST ELEC TRANSMISSION & DISTRIBUTION SUPERVISOR	119,432.33 144,648.30	31,444.19 17.998.70	7,454.58	6,566.41	3.258.70	
		ELEC TRANSMISSION & DISTRIBUTION SUPERVISOR ELEC TRANSMISSION & DISTRIBUTION PROTECTION ENGINEER, SR	144,648.30 160,608.00	17,998.70 18,481.46	- -	26,298.01	3,258.70 924.91	
		FINANCE AND RISK ANALYSIS & MODELING RISK ANALYST, SR/EXP/PRIN	80,976.05	13,932.41	=	1,203.65	-	
		ENERGY POLICY & PROCUREMENT/PORTFOLIO MANAGEMENT	138,375.00	13,068.92	-	3,068.21	92.84	
		GENERATION SUPERVISOR SAFETY AND SHARED SERVICES CATEGORY LEADER, EXPERT	136,870.04 143,663.66	18,845.34 20,043.62	-	5,706.93 132.00	4,543.63 493.20	
		SAFETY AND SHARED SERVICES CATEGORY LEADER, EXPERT SAFETY AND SHARED SERVICES PROJECT MANAGER, EXP/PRIN	145,055.20	13,077.08	= =	100.00	9,507.77	
		CUSTOMER CARE DIRECTOR/CHIEF	185,811.64	43,909.37	49,560.35	19,536.16	7,238.91	
		GENERATION MANAGER ENTERDRISE PROCEDURES PROJECT MANAGER EXPERT	164,252.30	29,604.51	-	20,888.00	14,919.18	
		ENTERPRISE PROGRAMS BUSINESS PROJECT MANAGER, EXPERT ENERGY POLICY & PROCUREMENT MANAGER	125,000.04 139,913.00	23,634.97	- -	1,575.48 525.00	1,581.18	
		HUMAN RESOURCES GENERALIST, PRINCIPAL	156,370.04	27,747.60	5,685.75	525.00	2,275.53	
		REGULATORY AFFAIRS SUPV/MANAGER	157,601.54	21,312.31	-	3,000.00	1,938.57	
		CUSTOMER CARE PROGRAM ENGINEER, SR/EXP INFORMATION TECHNOLOGY SUPERVISOR	127,596.14 138.589.95	16,324.87 18,675.29	=	3,740.56 25.00	3,970.71 1,799.70	
		ELEC TRANSMISSION & DISTRIBUTION SUPERVISOR	138,389.93	20,425.83		6,847.22	24,293.92	
		INFORMATION TECHNOLOGY PROGRAMMER ANALYST, SENIOR	128,359.80	14,431.04	=		=	
		SAFETY AND SHARED SERVICES SUPERVISOR	127,099.98	14,061.89	-	-	12,981.66	

⁽¹⁾ BASE COMPENSATION PAYMENTS includes base compensation, workers compensation and long-term disability payments. Amounts disclosed represent actual base compensation received during the reporting year. If disclosed base compensation is below \$125,000, one, or more, of the following explanations apply: a) employee was employee for a portion of the year and their base salary exceeds \$125,000 (this includes employees that were hired, retired, or ceased employment during the current year); b) the employee received a rate/job change during the current year that caused their end of year base salary to exceed \$125,000; c) the employee whose annualized salary exceeds \$125,000; d) the employee whose annualized salary exceeds \$125,000; and/or e) the employee was on a leave of absence and their base salary prior to going on a leave of absence and their base salary prior to going on a leave of absence and restricted stock, they are disclosed above.

⁽²⁾ INCENTIVE PAYMENTS includes Short Term Incentive Program payments.

 $⁽³⁾ LONG\ TERM\ INCENTIVE\ PROGRAM\ PAYMENTS\ includes\ savings\ fund\ plan\ excesses,\ restricted\ stock\ units\ and\ performance\ shares.$

LAST NAME INITIALS OCCUPATION PAYMENTS (1) PAYMENTS (2) PROGRAM PAYMENTS (3) PAYMENTS (4) REIMBURSEMENTS (5) NOTES			BASE COMPENSATION	INCENTIVE	LONG TERM INCENTIVE	OTHER	EXPENSE	
	LAST NAME	OCCUPATION	PAYMENTS (1)	PAYMENTS (2)		PAYMENTS (4)	REIMBURSEMENTS (5)	NOTES

(4) OTHER PAYMENTS includes performance rewards, vacation buybacks, imputed income (other than relocation imputed income), shift scheduling premiums, relocation expenses, temporary living expenses, transitional leave, severance and other miscellaneous amounts.

⁽⁵⁾ EXPENSE REIMBURSEMENTS do not include travel-related charges (primarily airfare) paid directly by Pacific Gas and Electric Company to the provider.

⁽⁶⁾ Employee moved to or from an affiliated company during 2016. Full year compensation data shown.

PACIFIC GAS AND ELECTRIC COMPANY PAYMENTS TO ATTORNEYS WHO ARE EMPLOYEES FOR THE YEAR ENDED DECEMBER 31, 2016

LAST NAME	INITIALS	OCCUPATION	BASE COMPENSATION PAYMENTS (1)	INCENTIVE PAYMENTS (2)	LONG TERM INCENTIVE PROGRAM PAYMENTS (3)	OTHER PAYMENTS (4)	EXPENSE REIMBURSEMENTS (5)
		GENERAL COUNSEL ATTORNEY	195,675 30	64,819 73	84,522 61	=	5,528 88
		GENERAL COUNSEL ATTORNEY	224,044 46	74,217 24	89,178 39	-	1,687 09
		GENERAL COUNSEL ATTORNEY	209,270 86	69,323 35	111,816 11	25 00	4,067 78
		GENERAL COUNSEL CHIEF COUNSEL	291,450 96	98,373 18	152,809 47	7,321 93	-
		GENERAL COUNSEL MANAGING COUNSEL	151,299 10	85,461 96	168,677 32	125 48	7,270 54
		GENERAL COUNSEL MANAGING COUNSEL	230,250 00	74,015 52	176,080 45	10,992 43	1,578 67
		GENERAL COUNSEL CHIEF COUNSEL	203,962 50	78,484 23	112,401 38	330 75	841 49
		GENERAL COUNSEL CHIEF COUNSEL	203,780 00	67,104 17	119,739 17	-	2,095 00
		GENERAL COUNSEL CHIEF COUNSEL	149,297 66 236,858 20	49,456 63	86,616 32	4,025 00	525 00
		GENERAL COUNSEL CHIEF COUNSEL GENERAL COUNSEL ATTORNEY	207,279 96	98,244 47 68,663 96	161,510 93 130,560 36	4,023 00	1,888 22 4,401 69
		GENERAL COUNSEL ATTORNEY	122.694 40	21,303 88	130,300 30	9,668 80	2.761 70
		GENERAL COUNSEL ATTORNEY	192,688 04	74,145 85	87,067 97	494 90	1,949 28
		GENERAL COUNSEL CHIEF COUNSEL	159,851 20	52,737 14	88,509 68	.,.,,	3,465 96
		GENERAL COUNSEL CHIEF COUNSEL	208,718 20	80,401 32	135,561 02	873 95	5,078 06
		GENERAL COUNSEL ATTORNEY	64,785 84	63,970 87	104,837 25	376 40	-
		GENERAL COUNSEL CHIEF COUNSEL	239,512 54	91,977 88	212,238 91	10,099 00	1,104 87
		GENERAL COUNSEL MANAGING COUNSEL	213,868 04	82,385 22	146,850 20	17,652 44	355 63
		GENERAL COUNSEL MANAGING COUNSEL	281,151 00	94,896 67	198,223 75	6,210 32	691 47
		GENERAL COUNSEL ATTORNEY	200,930 80	66,560 56	104,769 03	167 54	665 64
		GENERAL COUNSEL CHIEF COUNSEL	191,612 82	67,670 96	131,947 81	-	1,410 80
		GENERAL COUNSEL ATTORNEY	188,854 14	10,627 87	-	-	1,276 22
		GENERAL COUNSEL ATTORNEY	169,973 80	48,599 92	73,367 63		1,037 00
		GENERAL COUNSEL VICE PRESIDENT	367,200 00	156,856 31	335,735 05	16,800 00	9,575 07
		GENERAL COUNSEL CHIEF COUNSEL	63,430 74	85,731 65	200,419 02	17,896 36	430 00
		GENERAL COUNSEL ATTORNEY	168,732 30 53,434 80	46,029 51	66,290 38	2,010 50	3,978 19
		GENERAL COUNSEL ATTORNEY GENERAL COUNSEL CHIEF COUNSEL	255,225 00	84,202 53	161,369 88	1,624 93	7,179 26
		GENERAL COUNSEL CHIEF COUNSEL GENERAL COUNSEL ATTORNEY	163,235 96	62,812 93	67,389 21	1,024 93	1,369 44
		GENERAL COUNSEL MANAGING COUNSEL	270,954 90	114,431 05	212,517 17	18,963 80	7,937 65
		GENERAL COUNSEL MANAGING COUNSEL	235,366 64	76,131 16	190,005 86	126 00	9,406 21
		GENERAL COUNSEL ATTORNEY	197,565 80	76.022 97	113.137 61	-	1,943 60
		GENERAL COUNSEL ATTORNEY	166,030 00	47,168 87	92,416 80	9,815 04	1,565 60
		GENERAL COUNSEL ATTORNEY	198,092 96	76,225 77	90,863 64	2,000 00	11,160 92
		GENERAL COUNSEL MANAGING COUNSEL	230,511 50	75,906 59	179,797 92	1,800 00	786 26
		GENERAL COUNSEL ATTORNEY	162,340 02	45,654 08	79,296 21	94 48	3,367 65
		GENERAL COUNSEL ATTORNEY	203,137 84	58,319 49	84,598 05	-	-
		GENERAL COUNSEL ATTORNEY	174,020 86	60,550 92	73,946 51	11,168 81	3,980 13
		GENERAL COUNSEL ATTORNEY	165,155 85	35,134 78	73,417 89	25 00	6,383 13
		GENERAL COUNSEL ATTORNEY	194,071 86	64,168 01	70,642 60	849 44	3,513 08
		GENERAL COUNSEL ATTORNEY	178,794 50	73,752 20 114,987 36	92,061 06 157,849 65	1,365 00	1,965 50
		GENERAL COUNSEL CHIEF COUNSEL GENERAL COUNSEL CHIEF COUNSEL	287,346 96 226,607 10	114,987 30	137,849 63	15,665 25 30,000 00	976 90
		GENERAL COUNSEL CHIEF COUNSEL GENERAL COUNSEL CHIEF COUNSEL	185,911 76	65,610 01	138,300 44	2,527 36	430 00
		GENERAL COUNSEL MANAGING COUNSEL	306,123 00	127,856 03	197,549 67	12,151 84	5,903 20
		GENERAL COUNSEL ATTORNEY	146,947 50	60,921 83	103,259 94	232 69	2,716 49
		GENERAL COUNSEL CHIEF COUNSEL	245,359 14	101,770 48	190,056 70	235 20	1,602 51
		GENERAL COUNSEL CHIEF COUNSEL	131,243 89	69,630 66	130,065 55	362 24	228 68
		GENERAL COUNSEL MANAGING COUNSEL	153,428 80	90,331 51	145,171 39	1,419 86	3,015 66
		GENERAL COUNSEL MANAGING COUNSEL	290,082 80	117,723 15	209,323 99	262 50	628 69
		GENERAL COUNSEL CHIEF COUNSEL	257,498 96	85,299 53	159,335 19	1,470 00	13,658 00
		GENERAL COUNSEL ATTORNEY	202,606 00	67,115 48	80,597 58	=	2,709 00
		GENERAL COUNSEL ATTORNEY	195,338 14	64,445 05	90,294 47	-	473 23
		GENERAL COUNSEL ATTORNEY	88,636 94	51,383 49	130,421 06	14,543 88	3,035 36
		GENERAL COUNSEL ATTORNEY	207,489 14	68,899 96	121,319 43	=	1,523 72
		GENERAL COUNSEL CHIEF COUNSEL	139,085 21	68,307 62	151,230 05	-	10,069 09
		GENERAL COUNSEL ATTORNEY	186,937 14	61,673 47	80,116 84	616 35	5,090 20
		GENERAL COUNSEL ATTORNEY GENERAL COUNSEL ATTORNEY	252,549 00 191,139 66	85,609 77 79,281 46	101,335 08 89,786 76	9,441 20 3,975 68	639 23 5,750 49
		GENERAL COUNSEL ATTORNEY GENERAL COUNSEL ATTORNEY	191,139 66	79,281 46 48,235 96	65,147 53	3,773 08	5,750 49 4,731 42
		GENERAL COUNSEL ATTORNEY	195,245 64	64,677 35	95,188 45	1.470 00	4,731 42 2.917 17
		GENERAL COUNSEL MANAGING COUNSEL	290,167 90	98,793 11	191,841 86	6,226 29	5,531 39
		GENERAL COUNSEL ATTORNEY	170,000 04	70,773 11	171,041 00		2,316 64
		GENERAL COUNSEL ATTORNEY	226,275 16	74,592 27	122,021 64	1,818 39	2,311 41
		GENERAL COUNSEL CHIEF COUNSEL	201,929 86	66,891 60	100,046 03	-	-,
					,,,,,,,,,,,,,,,,,,,,,,,,,,,,,,,,,,,,,,,		

PACIFIC GAS AND ELECTRIC COMPANY PAYMENTS TO ATTORNEYS WHO ARE EMPLOYEES FOR THE YEAR ENDED DECEMBER 31, 2016

PAYMENTS (2)	PROGRAM PAYMENTS (3)	PAYMENTS (4)	REIMBURSEMENTS (5)
41 34 62,058 97	77,982 17	-	4,313 55
88 34 87,332 83	121,528 96	8,491 00	1,908 60
06 86 61,646 62	92,061 06	4,414 00	220 00
55 04 49,508 72	82,342 89	2,678 44	600 00
04 96 103,854 35	138,892 43	17,997 51	1,204 59
57 66 41,317 29	65,641 03	-	195 00
85 96 107,165 19	202,221 31	7,949 72	-
44 00 82,830 95	131,299 98	5,388 77	-
31 96 97,211 55	146,199 67	6,321 30	1,000 98
60 34 43,729 26	45,149 86	17,574 96	1,130 00
1 2 1 2 1 3	188 34 87,332 83 206 86 61,646 62 155 04 49,508 72 1004 96 103,854 35 257 66 41,317 29 185 96 107,165 19 82,830 95 331 96 97,211 55	341 34 62,058 97 77,982 17 188 34 87,332 83 121,528 96 206 86 61,646 62 92,061 06 155 04 49,508 72 82,342 89 104 96 103,854 35 138,892 43 127 66 41,317 29 65,641 03 185 96 107,165 19 202,221 31 444 40 82,830 95 131,299 98 331 96 97,211 55 146,199 67	341 34 62,058 97 77,982 17 - 188 34 87,332 83 121,528 96 8,491 00 1006 86 61,646 62 92,061 06 4,414 00 155 04 49,508 72 82,342 89 2,678 44 104 96 103,854 35 138,892 43 17,997 51 157 66 41,317 29 65,641 03 - 185 96 107,165 19 202,221 31 7,949 72 1485 96 107,165 19 202,221 31 7,949 72 1485 96 97,211 55 131,299 98 5,388 77 131 96 97,211 55 146,199 67 6,321 30

The amounts disclosed above represent the total payments and expense reimbursements made to attorneys employed by Pacific Gas and Electric Company ("PG&E") This includes attorneys that were hired, retired, ceased employment, or moved to non-attorney positions during the current year Attorneys employed by the parent company of PG&E, PG&E Corporation, are listed on Attachment A of this report

BASE COMPENSATION, INCENTIVE, and OTHER payments were primarily charged to account 920 0 and allocated as follows:

Total	\$ 20,707,124.76
Gas	5,789,712 08
Electric	\$ 14,917,412 68

- (1) BASE COMPENSATION PAYMENTS includes base compensation, workers compensation and long-term disability payments Amounts disclosed represent actual base compensation received during the reporting year
- (2) INCENTIVE PAYMENTS includes Short Term Incentive Program payments
- (3) LONG TERM INCENTIVE PROGRAM PAYMENTS were primarily charged to account 426 5 and includes savings fund plan excesses, restricted stock units and performance shares
- (4) OTHER PAYMENTS includes performance rewards, vacation buybacks, imputed income (other than relocation imputed income), shift scheduling premiums, relocation expenses, temporary living expenses, transitional leave, severance and other miscellaneous amounts
- (5) EXPENSE REIMBURSEMENTS were primarily charged to account 921 0 and do not include travel-related charges (primarily airfare) paid directly by Pacific Gas and Electric Company to the provider

NAME	ACCOUNT	ELECTRIC AMOUNT (\$)	GAS AMOUNT (\$)	COMMON AMOUNT (\$)	ACCOUNT TOTAL (\$)	VENDOR TOTAL (\$)
ABELSON HERRON HALPERN LLP	923.0	36,947.42	14,339.93	-	51,287.35	51,287.35
AKIN GUMP STRAUSS HAUER & FELD LLP ATTORNEYS AT LAW	426.4 426.5 923.0	- - 158,935.88	613,537.32	352,695.77 127,135.16	352,695.77 127,135.16 772,473.20	1,252,304.13
ALDRICH & BONNEFIN PLC	923.0	24,678.15	9,578.02	-	34,256.17	34,256.17
ALLEN GLAESSNER HAZELWOOD & WERTH	923.0	9,110.07	3,535.79		12,645.86	12,645.86
ALLEN MATKINS LECK GAMBLE & MALLORY LLP	539.0	11,655.00	-		11,655.00	
	923.0 930.2	61,524.52 3,441.71	23,878.77 1,335.79	-	85,403.29 4,777.50	101,835.79
ALVARADOSMITH	923.0	323,773.56	125,662.24		449,435.80	449,435.80
AMANDA C LEWIS ATTORNEY AT LAW INC	566.0	5,498.87	-	_	5,498.87	,
	588.0 903.0	115,425.13 6,591.75	5,393.25	-	115,425.13 11,985.00	
	908.0 923.0	353,155.13 297,962.48	77,521.85 115,644.52	-	430,676.98 413,607.00	
	930.2 935.0	10,654.72 35,301.04	4,135.28 13,700.96		14,790.00 49,002.00	
	SAP Clearing *	55,501.04	13,700.96	43,095.00	43,095.00	1,084,079.98
ANDERSON & JOHNSON LLP TOM R JOHNSON	923.0	932.18	361.80	-	1,293.98	1,293.98
ANDREW J KOPP	923.0	1,715.45	665.80	-	2,381.25	2,381.25
ANGELI UNGAR LAW GROUP LLC	923.0	-	8,520.00	-	8,520.00	8,520.00
APPEL LAW FIRM LLP	923.0	479.07	185.93	-	665.00	665.00
ARGUEDAS CASSMAN & HEADLEY LLP	923.0	2,588.47	48,884.61	-	51,473.08	51,473.08
ARMBRUSTER GOLDMSITH & DELVAC LLP	524.0	43,832.52	-		43,832.52	
	930.2	167,254.29	64,914.35	-	232,168.64	276,001.16
BAKER & BOTTS LLP	923.0	9,860.47	3,827.03	-	13,687.50	13,687.50
BARG COFFIN LEWIS & TRAPP LLP	923.0 930.2	403,899.02 37,859.90	156,760.38 14,694.10	-	560,659.40 52,554.00	613,213.40
BOERSCH SHAPIRO LLP	859.0	-	21,384.69	-	21,384.69	
	880.0 923.0	41,963.30	68,073.19 16,286.70	-	68,073.19 58,250.00	147,707.88
BOXER & GERSON LLP	923.0	5,379.23	2,087.77	-	7,467.00	7,467.00
BRUCE GRAHAM GRAHAM & ASSOCIATES	923.0	108.06	41.94	-	150.00	150.00
BRYAN K LEISER LAW OFFICES OF BRYAN K LEISER	923.0	2,342.50	909.16	_	3,251.66	3,251.66
CARTER LAW GROUP PC	923.0	3,980.21	1,544.79	-	5,525.00	5,525.00
CASSEL GINNS A PROFESSIONAL LAW CORPORATION	923.0	-	411.80	-	411.80	411.80
CASTELLON & FUNDERBURK LLP	426.5 923.0	104,392.70	40,516.67	280.00	280.00 144,909.37	145,189.37
CHAIN COHN STILES	923.0	360.20	139.80	-	500.00	500.00
CHRISTOPHER J GONZALEZ DBA CJG LEGAL	923.0	45,700.89	17,737.31	-	63,438.20	
	930.2	16,402.74	6,366.18	-	22,768.92	86,207.12
CLARENCE DYER & COHEN LLP	923.0	3,009,810.45	4,274,069.06	-	7,283,879.51	7,283,879.51
COBLENTZ PATCH DUFFY & BASS LLP	426.5 539.0	618,358.72	-	75,193.08	75,193.08 618,358.72	
	542.0 863.0	4,467.80	- 4,969.80	-	4,467.80 4,969.80	
	923.0 930.2	294,006.92 315,362.97	114,109.28 122,397.95	-	408,116.20 437,760.92	
	935.0 SAP Clearing *	55,531.88	21,552.92	- 48,187.15	77,084.80 48,187.15	1,674,138.47
CODDINGTON HICKS & DANFORTH A PROFESSIONAL CORPORATION	923.0	-	285.00	-	285.00	285.00
COLE FISHER BOSQUEZ-FLORES COLE & OKEEFE INC.	923.0	1,084.92	421.08	_	1,506.00	1,506.00
COLEMAN CHAVEZ & ASSOCIATES LLP	923.0	516,727.99	200,551.29	_	717,279.28	717,279.28
CONNOLLY GALLAGHER LLP	923.0	1,383.81	537.09	_	1,920.90	1,920.90
COOLEY LLP	923.0	166,149.99	64,485.76	_	230,635.75	230,635.75
COX CASTLE & NICHOLSON LLP	426.5	-		12,671.00	12,671.00	,
	923.0	284,768.50	110,523.70	-	395,292.20	407,963.20
DANNING GILL DIAMOND & KOLLITZ LLP	923.0	67,540.07	26,213.50	-	93,753.57	93,753.57
DAVID HART LAW OFFICE OF DAVID L HART	923.0	1,368.76	531.24	-	1,900.00	1,900.00
DAVIS POLK & WARDWELL LLP	923.0	28,001.30	10,867.80	-	38,869.10	38,869.10
DAY CARTER & MURPHY LLP	557.0 930.2	1,755.00 15,796.07	6,130.73	-	1,755.00 21,926.80	23,681.80
DAY PITNEY LLP	923.0	189.10	73.40	-	262.50	262.50
DENTONS US LLP	923.0	2,371.91	920.59	-	3,292.50	3,292.50
DOWLING AARON INCORPORATED	923.0	810.45	314.55	-	1,125.00	1,125.00

NAME	ACCOUNT	ELECTRIC AMOUNT (\$)	GAS AMOUNT (\$)	COMMON AMOUNT (\$)	ACCOUNT TOTAL (\$)	VENDOR TOTAL (\$)
DUANE MORRIS LLP	923.0	84,891.58	1,285,507.88		1,370,399.46	1,370,399.46
DURIE TANGRI LLP	923.0	363.08	140.92	-	504.00	504.00
EASON & TAMBORNINI ALC	923.0	624.34	242.32	-	866.66	866.66
EB ENERGY LAW INC	557.0	32,080.00	-	-	32,080.00	32,080.00
EBBIN MOSER + SKAGGS LLP	426.5	7.252.50	-	10,809.50	10,809.50	
	539.0 923.0 930.2	7,252.50 67,575.31 1,409.46	26,227.19 547.04	-	7,252.50 93,802.50 1,956.50	113,821.00
EILEEN K CHAUVET	923.0 930.2	648.36 3,457.92	251.64 1,342.08	-	900.00 4,800.00	5,700.00
ERICKSEN ARBUTHNOT KILDUFF DAY & LINDSTROM INC	923.0	51,804.15	20,106.12	-	71,910.27	71,910.27
FARBER & COMPANY ATTORNEYS PC	923.0	1,837.02	712.98	-	2,550.00	2,550.00
FARELLA BRAUN & MARTEL LLP	426.5 923.0	218,343.99	84,743.19	27,770.24	27,770.24 303,087.18	330,857.42
FLESHER MCKAGUE LLP	923.0	542.10	210.40	-	752.50	752.50
FLESHER SCHAFF & SCHROEDER INC	923.0	1,058.99	411.01		1,470.00	1,470.00
FOLEY & LARDNER LLP	566.0 923.0	183,900.00 104,917.60	40,720.37	-	183,900.00 145,637.97	329,537.97
FRAULOB-BROWN	923.0	432.24	167.76	-	600.00	600.00
FRED L KURLANDER KURLANDER & BURTON	923.0	936.52	363.48	-	1,300.00	1,300.00
FREELAND COOPER & FOREMAN LLP	923.0 930.2	6,289.09 950.93	2,440.91 369.07	-	8,730.00 1,320.00	10,050.00
FRIEDMAN & SPRINGWATER LLP	923.0	2,721.74	1,056.36	-	3,778.10	3,778.10
GARDERE WYNNE SEWELL LLP	923.0	-	213,264.51	-	213,264.51	213,264.51
GHITTERMAN GHITTERMAN & FELD	923.0	819.45	318.05	-	1,137.50	1,137.50
GOLDBERG & IBAIRA APLC	923.0	810.45	314.55	-	1,125.00	1,125.00
GORDON-CREED KELLEY HOLL & SUGERMAN LLP	923.0	239,911.50	93,113.89	-	333,025.39	333,025.39
GOUGH & HANCOCK LLP	923.0	2,561,781.42	994,272.74	-	3,556,054.16	3,556,054.16
GREENBERG TRAURIG LLP	524.0 588.0 923.0	4,521.00 58,644.80 749.22	- - 290.78	- - -	4,521.00 58,644.80 1,040.00	64,205.80
GROOM LAW GROUP CHARTERED	923.0 930.2	307,033.33 424.17	119,165.07 164.63	-	426,198.40 588.80	426,787.20
HAKEEM ELLIS & MARENGO A PROFESSIONAL LAW CORP	923.0	4,152.96	1,611.84	-	5,764.80	5,764.80
HALLISEY AND JOHNSON	426.5 923.0	86,117.48	33,423.72	458.80	458.80 119,541.20	120,000.00
HANNA BROPHY MACLEAN MCLEER & JENSEN LLP	923.0	43,904.85	17,040.26	-	60,945.11	60,945.11
HANNA LEUNG PROFESSIONAL LAW CORPORATION	923.0	1,504.20	583.80	-	2,088.00	2,088.00
HANSON BRIDGETT LLP	863.0	16,000,22	1,035.50	-	1,035.50	
	908.0 923.0	16,898.32 75,959.14	3,709.39 20,090.61	-	20,607.71 96,049.75	
	930.2 935.0	72,363.48 61,334.86	28,085.55 23,805.14	-	100,449.03 85,140.00	303,281.99
HAWKE MCKEON & SNISCAK LLP	923.0	4,952.75	1,922.25	-	6,875.00	6,875.00
HOGAN LOVELLS US LLP	923.0	-	341,529.62	-	341,529.62	341,529.62
HORVITZ & LEVY LLP	923.0	43,637.03	16,936.30	-	60,573.33	60,573.33
HUNTON & WILLIAMS LLP	426.5 524.0 923.0	97,660.68 301,436.67	- - 131,776.40	30,000.00	30,000.00 97,660.68 433,213.07	560,873.75
HWANG LAW GROUP LLP	923.0 930.2	1,815.41 126,743.06	704.59 49,191.25	-	2,520.00 175,934.31	178,454.31
J BRUCE SUTHERLAND LAW OFFICE OF J BRUCE SUTHERLAND	923.0	907.70	352.30	-	1,260.00	1,260.00
JACKSON LEWIS PC	923.0	40,761.33	15,820.19	-	56,581.52	56,581.52
JAMIE VERICKER LAW OFFICES OF JAMIE VERICKER	923.0	529.49	205.51	-	735.00	735.00
JANSSEN MALLOY LLP	923.0	106,997.91	41,527.79	-	148,525.70	148,525.70
JEFFER MANGELS BUTLER & MARMARO LLP	923.0	3,012.89	1,169.36	-	4,182.25	4,182.25
JENNER & BLOCK LLP	923.0	190,832.11	2,351,554.80	-	2,542,386.91	2,542,386.91

March Marc	NAME	ACCOUNT	ELECTRIC AMOUNT (\$)	GAS AMOUNT (\$)	COMMON AMOUNT (\$)	ACCOUNT TOTAL (\$)	VENDOR TOTAL (\$)
Part		549.0		-			
1968 1968		588.0	1,343.20			1,840.00	
Property							256,972.01
Part	JENNIFER LYNN DODGE DBA LAW OFFICE OF JENNIFER L DODGE	923.0	49,209.93	19,099.26	-	68,309.19	68,309.19
PATRICES CONTROLLES CO	JOHN D CLINE DBA LAW OFFICES OF JOHN D CLINE	923.0	-	74,289.50	-	74,289.50	74,289.50
Page	JOHN H KENNEY		182,952.78		-		262,320.00
1968 1968	JOHN W BUSTERUD	923.0	4,191.79	1,626.91	-	5,818.70	5,818.70
Part	JOLYNN LAMBERT ATTORNEY AT LAW		6,254.50	-	-		
ROBER CLEATEROU ADRISON DEBENER WORD MORRISON REPETABLE BELLIF 9218		923.0		29,499.70		105,506.76	
MATERIAN NATIONAL PROPERTY OF THE PROPERTY O					281,339.13		625,440.66
Common	JONES CLIFFORD JOHNSON DEHNER WONG MORRISON SHEPPARD & BELL LLP	923.0	906.50	351.83	-	1,258.33	1,258.33
Mathematical Math	JOSEPH BOZANT KATZAKIAN LAW OFFICES OF BO KATZAKIAN	923.0	1,176.65	456.68	-	1,633.33	1,633.33
REGATISLIP RAGONTICIBESON TORRES & FREENANLIP RAGONTICIBESON TORRES & FREENANLIP RAGONTICES A PROPESSIONAL CORPORATION REGELE & VAN PICTURE OF PROPESSIONAL CORPORATION REGELE & VAN PICTURE & PROPESSIONAL CORPORATION REGELE & VAN PICTURE & VAN PICTURE & REGELE & VAN PICTURE &	JOSHUA AARON LAZAR LAWGUY911.COM	923.0	837.46	325.04	-	1,162.50	1,162.50
MATERIAN PROBLEM PRIBEMAN LEP 1210 16,741 16,000 1,121 12,121	JUNG & YUEN LLP	930.2	27,706.69	10,753.45	-	38,460.14	38,460.14
RESIRG LAW OFFICES A PROFESSIONAL CORPORATION 9216 9414 12827 - 1360.08 1.00.00 1.00.0	K&L GATES LLP	557.0	86,069.14	-	-	86,069.14	86,069.14
REPAIR C NONSER A STOCKTON LEP	KASOWITZ BENSON TORRES & FRIEDMAN LLP	923.0	16,724.10	6,490.92	-	23,215.02	23,215.02
REPATRICK TOWNSIND & STOCKTOK LIF	KEELING LAW OFFICES A PROFESSIONAL CORPORATION	923.0	864.48	335.52	_	1,200.00	1,200.00
REPATRIEX TOWNSIND A STOCKTOK LIP	KEKER & VAN NEST LLP	923.0		2,982.87	-	3,896.88	3,896.88
LATAYTTE & KUMAGAILIP LATHAM & WAKINS 1806 1807 1807 1808 1808 1808 1808 1808 1808					-		
LATIMALE WATKINS 1486 1280 1280 1280 1280 1280 1280 1280 1280				141.388.64	_		
LAW OFFICE OF LORW PAGE ABO 15.0 1.37.75 1.30			-	-	392.00		200,000
18,000 1		923.0	2,830,791.44	33,977,554.93	-	36,808,346.37	36,808,738.37
LAW OFFICE OF JOHN COGAN 9230 567.31 22019 - 787.50 787.50 10.00 1	LAW OFFICE OF J DREW PAGE		- 178,276.79	69,192.37			381,142.66
LAW OFFICE OF KOLLITZ & KOLLITZ LIP AND OFFICE OF KOLLITZ & KOLLITZ LIP LAW OFFICE OF EVAN MAU PC 9210 3636963 1412735 15163731 1412735 15163731 1412735 151637363 1412735 151637363 1412735 151637363 1412735 151637363 1412735 151637363 1412735 151637363 1412735 151637363 1412735 151637363 1412735 151637363 1412735 151637363 1412735 151637363 1412735 15163737 151	LAW OFFICE OF JEREMY D WEINSTEIN	923.0	1,317.62	511.38	-	1,829.00	1,829.00
LAW OFFICE OF YAN MAI PC 4210 4220 4230 430,394,63 436,394,634,63 436,394,63	LAW OFFICE OF JOHN COGAN	923.0	567.31	220.19	-	787.50	787.50
LAW OFFICES OF JENNIFER LODGE INC LAW OFFICES OF LARRY S BUCKLEY 9230 AND OFFICES OF LUCIDAL STORM ESQ 2301 AND OFFICES OF LUCIDAL STORM ESQ 2302 LAW OFFICES OF MARTHAJ SIMON 2303 37,486.33 41,529.72 2503 2704 2705 2707	LAW OFFICE OF KOLLITZ & KOLLITZ LLP	923.0	156,352.16	60,683.05	-	217,035.21	217,035.21
LAW OFFICES OF LARRY S BUCKLEY 192300 192300	LAW OFFICE OF RYAN MAU PC	923.0	36,399.63	14,127.35	-	50,526.98	50,526.98
LAW OFFICES OF LICTIONA L STORM ESQ 9230 426.668.9 165.597.63 - 592.266.22 1992.266.22 LAW OFFICES OF MARTHA J SIMON 9230 37.436.33 14.529.72 - 51.966.08 51.966.08 LAW OFFICES OF MICHAEL J HURLEY 9230 720.00 27.00 1.00.00	LAW OFFICES OF JENNIFER L DODGE INC	923.0	91,300.32	35,435.31	-	126,735.63	126,735.63
LAW OFFICES OF MARTHA J SIMON 9230 37,436.33 14,529.72 - 5,196.60 51,96.00 1,000.00	LAW OFFICES OF LARRY S BUCKLEY	923.0	950.93	369.07	-	1,320.00	1,320.00
LEV NOFICES OF MICHAEL J HURLEY 9230 7204 279.00 - 1,000.00 1,000.	LAW OFFICES OF LUCINDA L STORM ESQ	923.0	426,668.59	165,597.63	-	592,266.22	592,266.22
100,942.57 39,177.61 1,410,121.18 1,522.94.56 1,2174.38 1,522.94.56 1,2174.38 1,522.94.56 1,2174.38 1,522.94.56 1,2174.38 1,522.94.56 1,2174.38 1,522.94.56 1,2174.38 1,522.94.56 1,2174.38	LAW OFFICES OF MARTHA J SIMON	923.0	37,436.33	14,529.72	-	51,966.05	51,966.05
1930 1930 1930 1930 1941 1930 1941 1930 1941 1930 1941 1930 1941 1930 1941 1930 1941 1930 1941 1930 1941 1930 1941 1930 1941 1930 1941 1930 1941 1930 1941 1930 1941 1930 1941 1930 1941 1930 1941 1930 1941	LAW OFFICES OF MICHAEL J HURLEY	923.0	720.40	279.60	-	1,000.00	1,000.00
LE TRAN & LIANG LLP LTL ATTORNEYS 23.0 104,114.53 40,408.70 - 144,523.23 144,524.23 144,524.23	LEE LAW OFFICES	923.0	100,942.57	39,177.61	-	140,120.18	
LIMNEXUS LLP 1		930.2	8,770.43	3,403.95	-	12,174.38	152,294.56
LIMNEXUS LLP 93.0 291,292.99 131,055.97 2 404,348.96 692,519.50 LINDA JOANNE BROWN ATTORNEY AT LAW 923.0 720.40 279.60 2 1,000.00 LINDSEY HOW DOWNING 1923.0 138,859.49 53,893.82 2 192,753.31 262,415.90 LINER LLP 93.0 318,149.87 123,479.61 2 441,629.48 441,629.48 LINER LLP 105.0 123,0 201,149.30 138,149.87 123,479.61 2 441,629.48 441,629.48 LISA NICOL LAW OFFICE OF LISA NICOL 292.0 292.0 1,032,770.55 400,836.55 2 1,433,607.10 1,433,607.10 LITTLER MENDELSON PC 105.0 123,0	LEE TRAN & LIANG LLP LTL ATTORNEYS	923.0	104,114.53	40,408.70	-	144,523.23	144,523.23
LINDA JOANNE BROWN ATTORNEY AT LAW 923.0 720.40 727.60 1,000.00 1,	LEVINE BLASZAK BLOCK & BOOTHBY LLP	923.0	14,560.72	5,651.28	-	20,212.00	20,212.00
LINDSEY HOW DOWNING 923.0 138,859.49 53,893.82 - 192,753.31 930.2 262,415.90 LINER LLP 923.0 318,149.87 123,479.61 - 441,629.48 441,629.48 LISA NICOL LAW OFFICE OF LISA NICOL 923.0 20,179.23 7,831.91 - 28,011.14 28,011.14 LITTLER MENDELSON PC 923.0 1,032,770.55 400,836.55 - 1,433,607.10 1,433,607.10 MANATT PHELPS & PHILLIPS LLP 923.0 403,307.86 156,530.93 - 59,838.79 MARY ETCHEVERRY CLEMENS 923.0 43,978.25 17,068.75 - 61,047.00 61,845.00 MASTAGNI HOLSTEDT AMICK MILLER JOHNSEN & UHRHAMMER 923.0 43,281.6 1,679.84 - 6,008.00 61,845.00 MATTHEW GOLDBERG 923.0 13,482.72 5,232.88 - 18,715.60 18,715.60 MAYER BROWN LLP 923.0 230.3 353.0 137.00 - 490.00 MAYER BROWN LLP 923.0 298,430.5 115,826.17 - 320.00 320.00	LIMNEXUS LLP						609,519.05
LINER LLP 930.2 50,184.93 19,477.66 - 69,662.59 262,415.90 LINER LLP 923.0 318,149.87 123,479.61 - 441,629.48 441,629.48 LISA NICOL LAW OFFICE OF LISA NICOL 923.0 20,179.23 7,831.91 - 28,011.14 28,011.14 LITTLER MENDELSON PC 923.0 1,032,770.55 400,836.55 - 1,433,607.10 1,433,607.10 MANATT PHELPS & PHILLIPS LLP 923.0 403,307.86 156,530.93 - 559,838.79 559,838.79 MARY ETCHEVERRY CLEMENS 923.0 43,978.25 17,068.75 - 61,047.00 61,845.00 MASTAGNI HOLSTEDT AMICK MILLER JOHNSEN & UHRHAMMER 923.0 43,386.71 1,608.75 1,608.75 1,608.75 1,798.00 61,845.00 MATTHEW GOLDBERG 923.0 13,482.72 5,232.88 9.7 18,715.60 18,715.60 MATTHEW J. KELLER KELLER LAW OFFICE 923.0 353.00 137.00 1,509.47 1,509.490.00 MAYER BROWN LLP 923.0 298,430.1 115,826.17 1,586.17 1,586.85 1,414,256.86 1,414,256.88	LINDA JOANNE BROWN ATTORNEY AT LAW	923.0	720.40	279.60		1,000.00	1,000.00
LINER LLP 923.0 318,149.87 123,479.61 - 441,629.48 441,629.48 123,AT9.61 - 441,629.48 441,629.48 123,AT9.61 - 28,011.41 28,011.41 125,AT1.61 12	LINDSEY HOW DOWNING				-		
LISA NICOL LAW OFFICE OF LISA NICOL 923.0 20,179.23 7,831.91 - 28,011.14 28,011.14 28,011.14 1,433,607.10 1,400,68.75 1,400,					-		
LITTLER MENDELSON PC 923.0 1,032,770.55 400,836.55 - 1,433,607.10 1,433,607.10 MANATT PHELPS & PHILLIPS LLP 923.0 403,307.86 156,530.93 - 559,838.79 559,838.79 MARY ETCHEVERRY CLEMENS 923.0 43,978.25 17,068.75 - 61,047.00 61,845.00 MASTAGNI HOLSTEDT AMICK MILLER JOHNSEN & UHRHAMMER 923.0 4,328.16 1,679.84 - 6,008.00 6,008.00 MATTHEW GOLDBERG 923.0 13,482.72 5,232.88 - 18,715.60 18,715.60 MATTHEW J. KELLER KELLER LAW OFFICE 923.0 353.00 137.00 - 490.00 490.00 MAYER BROWN LLP 923.0 298,430.51 115,826.17 - 414,256.68 414,256.68							
MANATT PHELPS & PHILLIPS LLP 923.0 403.078.6 156,530.93 - 559,838.79 559,838.79 MARY ETCHEVERRY CLEMENS 923.0 43,978.25 17,068.75 - 61,047.00 61,845.00 MASTAGNI HOLSTEDT AMICK MILLER JOHNSEN & UHRHAMMER 923.0 4,328.16 1,679.84 - 6,008.00 6,008.00 MATTHEW GOLDBERG 923.0 13,482.72 5,232.88 - 18,715.60 18,715.60 MATTHEW J. KELLER KELLER LAW OFFICE 923.0 353.00 137.00 - 490.00 490.00 MAYER BROWN LLP 923.0 230.53 89.47 - 320.00 320.00 MCCLELLAN AND CORREN A LAW CORPORATION 923.0 298,430.51 115,826.17 - 414,256.68 414,256.68							
MARY ETCHEVERRY CLEMENS 923.0 you address of 17,068.75 you and 17,068.75 you and 17,068.75 you and 18,450.00 you are also and 18,450.00 you and 18,450.00 you are also and					-		
MASTAGNI HOLSTEDT AMICK MILLER JOHNSEN & UHRHAMMER 923.0 4,328.16 1,679.84 - 798.00 6,088.00 MATTHEW GOLDBERG 923.0 13,482.72 5,232.88 - 18,715.60 18,715.60 MATTHEW J. KELLER KELLER LAW OFFICE 923.0 353.00 137.00 - 490.00 490.00 MAYER BROWN LLP 923.0 230.53 89.47 - 320.00 320.00 MCCLELLAN AND CORREN A LAW CORPORATION 923.0 298,430.51 115,826.17 - 414,256.68 414,256.68					-		559,838.79
MATTHEW GOLDBERG 923.0 13,482.72 5,232.88 - 18,715.60 18,715.60 MATTHEW J. KELLER KELLER LAW OFFICE 923.0 353.00 137.00 - 490.00 490.00 MAYER BROWN LLP 923.0 230.53 89.47 - 320.00 320.00 MCCLELLAN AND CORREN A LAW CORPORATION 923.0 298,430.51 115,826.17 - 414,256.68 414,256.68	MARY ETCHEVERRY CLEMENS				-		61,845.00
MATTHEW J. KELLER KELLER LAW OFFICE 923.0 353.00 137.00 - 490.00 490.00 MAYER BROWN LLP 923.0 230.53 89.47 - 320.00 320.00 MCCLELLAN AND CORREN A LAW CORPORATION 923.0 298,430.51 115,826.17 - 414,256.68 414,256.68	MASTAGNI HOLSTEDT AMICK MILLER JOHNSEN & UHRHAMMER	923.0	4,328.16	1,679.84	-	6,008.00	6,008.00
MAYER BROWN LLP 923.0 230.53 89.47 - 320.00 320.00 MCCLELLAN AND CORREN A LAW CORPORATION 923.0 298,430.51 115,826.17 - 414,256.68 414,256.68	MATTHEW GOLDBERG	923.0	13,482.72	5,232.88	-	18,715.60	18,715.60
MCCLELLAN AND CORREN A LAW CORPORATION 923.0 298,430.51 115,826.17 - 414,256.68 414,256.68	MATTHEW J. KELLER KELLER LAW OFFICE	923.0	353.00	137.00	-	490.00	490.00
	MAYER BROWN LLP	923.0	230.53	89.47	-	320.00	320.00
MCCORMICK BARSTOW SHEPPARD WAYTE AND CARRUTH LLP 923.0 640.99 248.78 - 889.77 889.77	MCCLELLAN AND CORREN A LAW CORPORATION	923.0	298,430.51	115,826.17	-	414,256.68	414,256.68
	MCCORMICK BARSTOW SHEPPARD WAYTE AND CARRUTH LLP	923.0	640.99	248.78	-	889.77	889.77

NAME	ACCOUNT	ELECTRIC AMOUNT (\$)	GAS AMOUNT (\$)	COMMON AMOUNT (\$)	ACCOUNT TOTAL (\$)	VENDOR TOTAL (\$)
MCDERMOTT WILL & EMERY LLP	921.0 923.0 930.2	3,577.23 579.92 24.77	1,388.39 225.08 9.61	-	4,965.62 805.00 34.38	5,805.00
MCGUIREWOODS LLP	181.0 428.0	26,837.14	8,133.42	88,052.80 42.02	88,052.80 35,012.58	123,065.38
MCKENNA LONG & ALDRIDGE LLP	923.0	1,826.21	708.79	-	2,535.00	2,535.00
MICHAEL GALLO	588.0 923.0 SAP Clearing *	51,385.50 57,775.35	22,423.65	- - 48,678.00	51,385.50 80,199.00 48,678.00	180,262.50
MICHAEL J BAYARD	923.0	113.46	44.04	-	157.50	157.50
MILLER CHEVALIER CHARTERED	923.0 930.2	154,467.65 1,523.62	59,951.64 591.33	-	214,419.29 2,114.95	216,534.24
MILLER STARR REGALIA A PROFESSIONAL LAW CORPORATION	923.0 930.2	25,957.46 8,230.21	37,716.42 3,194.29	-	63,673.88 11,424.50	75,098.38
MILTON A POLICZER	426.5 908.0 921.0 930.2	0.01 48.31 0.17	- 18.75 0.06	0.12	0.12 0.01 67.06 0.23	67.42
MORGAN LEWIS & BOCKIUS LLP	923.0	11,283.87	4,379.47	-	15,663.34	15,663.34
MORRISON & FOERSTER LLP	923.0	32,283.56	12,529.82	-	44,813.38	44,813.38
NAKAMOTO CHOU, LLP	923.0	51,413.74	19,954.59	-	71,368.33	71,368.33
NIELSEN MERKSAMER PARRINELLO GROSS & LEONI LLP	426.5	- 186,127.95	72 220 55	488,426.63	488,426.63	746 704 12
NIXON PEABODY LLP	923.0 923.0	186,127.95	72,239.55 7,612.39		258,367.50 27,226.00	746,794.13 27,226.00
				-		
NOLAND HAMERLY ETIENNE & HOSS NORTON ROSE FULBRIGHT US LLP	923.0 923.0	39,715.20 120,075.66	15,414.18 46,603.48	-	55,129.38	55,129.38 166,679.14
NOSSAMAN LLP	923.0	7,175.18	2,784.82	-	166,679.14 9.960.00	9,960.00
OGLETREE DEAKINS NASH SMOAK AND STEWART PC	923.0	3,726.99	1,446.51		5,173.50	5,173.50
	923.0					
OLSON CANNON GORMLEY ANGULO & STOBERSKI	923.0 923.0	3,900.97	1,514.03		5,415.00	5,415.00 143,440.65
OMELVENY & MYERS LLP		103,334.64	40,106.01		143,440.65	143,440.65
ORRICK HERRINGTON & SUTCLIFFE LLP	428.0 923.0 181.0 427.0	26,980.79 369,960.70 - 80,669.27	8,176.96 195,143.92 - 24,445.36	42.24 - 226,631.76 126.37	35,199.99 565,104.62 226,631.76 105,241.00	932,177.37
PARAGON LEGAL GROUP PC	426.5 571.0 923.0 SAP Clearing *	94,570.00 731,965.17	- - 284,088.65 -	132,473.19 - - 103,215.00	132,473.19 94,570.00 1,016,053.82 103,215.00	1,346,312.01
PAUL HASTINGS LLP	923.0 930.2	1,669,270.89 9,326.92	647,873.60 3,619.94	-	2,317,144.49 12,946.86	2,330,091.35
PAUL M MINAULT LAW OFFICES OF PAUL M MINAULT	923.0	9,077.04	3,522.96	-	12,600.00	12,600.00
PEGNIM & IVANCICH LLP	923.0	1,613.70	626.30	-	2,240.00	2,240.00
PERKINS COIE LLP	923.0	-	29,267.82	-	29,267.82	29,267.82
PETERS HABIB MCKENNA AND JUHL-RHODES LLP	923.0 930.2 SAP Clearing *	7,671.20 11,055.26	2,977.33 4,290.74	- - 65,595.61	10,648.53 15,346.00 65,595.61	91,590.14
PILLSBURY WINTHROP SHAW PITTMAN LLP	923.0 SAP Clearing *	114,403.85	44,402.15	5,098.18	158,806.00 5,098.18	163,904.18
PROSKAUER ROSE LLP	923.0	34,806.89	13,509.16	-	48,316.05	48,316.05
QUINN EMANUEL URQUHART & SULLIVAN LLP	923.0	9,576,455.19	3,718,483.89	-	13,294,939.08	13,294,939.08
RAMSEY & EHRLICH LLP	923.0		203,274.75	-	203,274.75	203,274.75
RANCANO & RANCANO PROFESSIONAL LAW CORP	923.0	773.23	300.10	-	1,073.33	1,073.33
RATTO LAW FIRM	923.0	2,045.94	794.06	-	2,840.00	2,840.00
REED SMITH LLP	923.0	7,148.17	2,774.33	-	9,922.50	9,922.50
REGULATORY LAW CHAMBERS	923.0	13,069.56	5,072.53	-	18,142.09	18,142.09
RICHARD A HOYER HOYER & HICKS	923.0	7,370.49	2,860.62	-	10,231.11	10,231.11
ROBERT G SCHOCK LAW OFFICES OF ROBERT G SCHOCK	923.0	576.32	223.68	-	800.00	800.00
ROBERT MICHAEL MONTI	923.0	64,537.04	25,047.96	-	89,585.00	89,585.00
ROCKWELL KELLY AND DUARTE LLP	923.0	614.70	238.58	-	853.28	853.28
RONALD G MAHURIN	923.0	547.50	212.50	-	760.00	760.00
ROSE KLEIN & MARIAS LLP	923.0	1,205.23	467.77	-	1,673.00	1,673.00
ROSEN BIEN GALVAN & GRUNFELD LLP	923.0	6,535.11	359,194.97	-	365,730.08	365,730.08

NAME	ACCOUNT	ELECTRIC AMOUNT (\$)	GAS AMOUNT (\$)	COMMON AMOUNT (\$)	ACCOUNT TOTAL (\$)	VENDOR TOTAL (\$)
ROVENS LAMB LLP	923.0	382,683.12	148,526.10	-	531,209.22	531,209.22
ROY PARK A LAW CORPORATION	923.0	12,055.25	4,678.86	-	16,734.11	16,734.11
RUCKA OBOYLE LOMBARDO & MCKENNA A PROFESSIONAL CORPORATION	923.0	1,566.87	608.13		2,175.00	2,175.00
SACRAMENTO AND FORAN LAW OFFICE INC.	923.0	48,871.93	18,968.07		67,840.00	67,840.00
SAMUELSEN GONZALEZ VALENZUELA & BROWN LLP	923.0	332,417.70	129,017.19	-	461,434.89	461,434.89
SANCHEZ & AMADOR LLP	923.0	120,181.61	46,644.61	-	166,826.22	166,826.22
SCHEPER KIM & HARRIS LLP	923.0	-	112,330.74	-	112,330.74	112,330.74
SCHIFF HARDIN LLP	859.0 923.0	- 825,270.65	15,611.23 320,302.17	-	15,611.23 1,145,572.82	1,161,184.05
SEDGWICK LLP	923.0 930.2 SAP Clearing *	1,060,643.34 911,015.77	668,660.87 353,581.35	- - 716,294.04	1,729,304.21 1,264,597.12 716,294.04	3,710,195.37
SEYFARTH SHAW LLP	923.0	4,852.54	1,883.36	-	6,735.90	6,735.90
SHEPPARD MULLIN RICHTER & HAMPTON LLP ATTORNEYS AT LAW	930.2 935.0	782,987.99 131,951.35	303,891.51 51,212.65	-	1,086,879.50 183,164.00	1,270,043.50
SIDLEY AUSTIN LLP	588.0 923.0	10,553.00 2,608,158.72	4,850,022.02	-	10,553.00 7,458,180.74	7,468,733.74
SINNOTT PUEBLA CAMPAGNE & CURET APLC	923.0	189,245.46	73,449.52	-	262,694.98	262,694.98
STAFFORD ROSENBAUM LLP	923.0	2,799.05	1,086.38	-	3,885.43	3,885.43
STAMMER MCKNIGHT BARNUM & BAILEY	923.0	6,160.58	2,391.02	-	8,551.60	8,551.60
STANDER REUBENS THOMAS KINSEY A PROFESSIONAL CORPORATION	923.0	17,359.65	6,737.57	-	24,097.22	24,097.22
STEPTOE & JOHNSON LLP	923.0	1,141,229.30	455,484.20	-	1,596,713.50	1,596,713.50
STRADLEY RONAN STEVENS & YOUNG LLP	923.0	-	152,686.10	-	152,686.10	152,686.10
SWANSON & MCNAMARA LLP	923.0	-	121,274.53	-	121,274.53	121,274.53
TAMARA GABEL LAW OFFICES OF TAMARA GABEL	923.0	48,443.30	18,801.70	-	67,245.00	67,245.00
THE ARNS LAW FIRM	923.0	312.17	121.16	-	433.33	433.33
THE MONGE LAW FIRM A PROFESSIONAL CORPORATION	923.0	76.54	29.71	-	106.25	106.25
THE RYAN LAW GROUP A PROFESSIONAL CORPORATION	923.0	24,178.26	9,384.00	-	33,562.26	33,562.26
THOMAS J BUTTS LAW OFFICES	923.0	576.32	223.68	-	800.00	800.00
TIMKEN JOHNSON LLP	923.0 930.2	7,719.08 3,582.23	2,995.91 1,390.32	-	10,714.99 4,972.55	15,687.54
TRACY J EGOSCUE DBA EGOSCUE LAW GROUP	426.5 571.0 923.0 930.2	6,137.77 47,897.12 44,554.89	- 18,589.71 17,292.53	78,265.24 - - -	78,265.24 6,137.77 66,486.83 61,847.42	212,737.26
TROUTMAN SANDERS LLP	921.0	4,692.69	1,821.31	-	6,514.00	
	930.2	602.28	233.74	-	836.02	7,350.02
URRABAZO LAW PC	923.0	711,084.88	275,984.64	-	987,069.52	987,069.52
VALERIE L SHARPE ESQ	923.0	22,923.13	8,896.87	-	31,820.00	31,820.00
VEDDER PRICE PC	524.0 532.0	7,773.06 1.65	-	-	7,773.06 1.65	
	537.0 538.0	1.99 32.98	-	-	1.99 32.98	
	539.0 543.0	22.63 3.44	:		22.63 3.44	
	544.0	6.33	-	-	6.33	
	549.0 563.0	3.29 33.55	-	-	3.29 33.55	
	566.0 571.0	296.44 20.66	-	-	296.44 20.66	
	583.0 588.0	3.65 595.33	-	-	3.65 595.33	
	593.0	26.60	-	-	26.60	
	856.0 859.0	-	17.44 157.16	-	17.44 157.16	
	880.0 890.0		381.78 0.02	-	381.78 0.02	
	903.0 923.0	60.11 7.65	49.19 2.97	-	109.30 10.62	
	930.2	329.25	127.78	-	457.03	9,954.95
VINSON & ELKINS	923.0	-	2,684.50	-	2,684.50	2,684.50
WAI & CONNOR LLP	923.0	75,499.45	29,302.68	-	104,802.13	104,802.13
WHITE & CASE LLP	923.0	134,823.59	52,327.45	-	187,151.04	187,151.04
${\bf WILKINSON\ WALSH\ ESKOVITZ\ LIEBELER\ BISHOP+STEKLOFF}$	923.0	-	127,532.56	-	127,532.56	127,532.56
WILLENKEN WILSON LOH & DELGADO LLP	923.0	5,421.01	2,103.99	-	7,525.00	7,525.00
WILMER CUTLER PICKERING HALE AND DORR LLP DBA WILMER HALE	923.0	224,330.24	335,916.95	-	560,247.19	560,247.19

NAME	ACCOUNT	ELECTRIC AMOUNT (\$)	GAS AMOUNT (\$)	COMMON AMOUNT (\$)	ACCOUNT TOTAL (\$)	VENDOR TOTAL (\$)
VINSTON & STRAWN LLP	426.5		-	373.50	373.50	· · ·
	524.0	12,656.90	-	-	12,656.90	
	539.0	1,152.00	206 270 42	-	1,152.00	
	923.0 930.2	531,741.82 134,024.51	206,378.43 52,017.29	-	738,120.25 186,041.80	
	SAP Clearing *	154,024.51	52,017.27	2,834.20	2,834.20	941,178.65
VORK ENVIRONMENT LAW GROUP	SAP Clearing *	-		38,496.50	38,496.50	38,496.50
WORKERS COMBENS ATION I AW CENTER A REGISESSIONAL CORPORATION	022.0	791.42	202.27		1.095.00	1.095.00
VORKERS COMPENSATION LAW CENTER A PROFESSIONAL CORPORATION OUNOSSI LAW	923.0 426.4	781.63	303.37	3.16	1,085.00 3.16	1,085.00
00.10331.2.11	426.5	-	-	789.42	789.42	
	512.0	11.38	-	-	11.38	
	513.0 514.0	3.41 0.76	-	-	3.41 0.76	
	519.0	23.11	-	-	23.11	
	523.0	1.06	-	-	1.06	
	524.0 529.0	763.73 8.45	-	-	763.73 8.45	
	530.0	13.14			13.14	
	531.0	112.95	-	-	112.95	
	532.0	90.81	-	-	90.81	
	538.0 539.0	54.77 1,715.26	-	-	54.77 1,715.26	
	543.0	55.44	-	-	55.44	
	544.0	196.81	-	-	196.81	
	545.0 548.0	0.04 0.30	-	-	0.04 0.30	
	549.0	561.55	-	-	561.55	
	552.0	1.95	-	-	1.95	
	553.0	4.21	-	-	4.21	
	554.0 557.0	0.01 15,119.39	-	-	0.01 15,119.39	
	561.2	226.85	-	-	226.85	
	562.0	588.27	-	-	588.27	
	563.0 566.0	1.85 2,280.92		-	1.85 2,280.92	
	569.0	0.01	-	-	0.01	
	570.0	5.55	-	-	5.55	
	571.0 572.0	14.52 4.06	-	-	14.52 4.06	
	573.0	18.96	-		18.96	
	582.0	96.65	-	-	96.65	
	583.0	62.93	-	-	62.93	
	584.0 586.0	22.59 7.08	-	-	22.59 7.08	
	587.0	655.60		-	655.60	
	588.0	15,554.99	-	-	15,554.99	
	591.0 592.0	0.02 18.56	-	-	0.02 18.56	
	593.0	2,046.31	-		2,046.31	
	594.0	144.95	-	-	144.95	
	595.0	0.03	-	-	0.03	
	596.0 597.0	52.31 124.59	-	-	52.31 124.59	
	598.0	1.87	-	-	1.87	
	754.0	-	0.01	-	0.01	
	759.0 766.0	-	1.02 8.82	-	1.02 8.82	
	820.0		0.09		0.09	
	824.0		2.39	-	2.39	
	832.0	-	0.24	-	0.24	
	834.0 837.0		0.02 6.21	-	0.02 6.21	
	851.0	-	798.70	-	798.70	
	854.0 856.0	-	0.03	-	0.03	
	856.0 857.0	-	100.51 74.86	-	100.51 74.86	
	859.0	-	7,456.68	-	7,456.68	
	859.1	-	2,908.17	-	2,908.17	
	863.0 864.0	-	892.60 6.31	-	892.60 6.31	
	865.0		17.33		17.33	
	867.0		133.06	-	133.06	
	874.0 875.0	-	1.15	-	1.15 160.07	
	879.0		160.07 0.31	-	0.31	
	880.0		14,299.01	-	14,299.01	
	880.1	-	4,362.25	-	4,362.25	
	886.0 887.0		0.05 9.86	-	0.05 9.86	
	889.0	-	4.06	-	4.06	
	890.0	-	4.18	-	4.18	
	892.0 893.0	-	0.13	-	0.13	
	893.0 894.0	-	16.32 0.13	-	16.32 0.13	
	902.0	0.14	0.12	-	0.26	
	903.0	8,418.65	6,586.63	-	15,005.28	
	905.0	102.50	83.88	-	186.38 12,242.36	
		10 400 00				
	908.0	10,498.09 38.45	1,744.27 21.57			
		10,498.09 38.45 15.82	1,744.27 21.57 0.08		60.02 15.90	
	908.0 910.0 912.0 921.0	38.45 15.82 50,708.69	21.57 0.08 20,304.82	- - -	60.02 15.90 71,013.52	
	908.0 910.0 912.0	38.45 15.82	21.57 0.08	-	60.02 15.90	

		ELECTRIC AMOUNT	GAS	COMMON	ACCOUNT	VENDOR
NAME	ACCOUNT	(\$)	AMOUNT (\$)	AMOUNT (\$)	TOTAL (\$)	TOTAL (\$)
ZUBER LAWLER & DEL DUCA LLP	923.0	110,934.83	43,055.78	-	153,990.61	153,990.61
TOTAL PAYMENTS TO OUTSIDE ATTORNEYS & LAW FIRMS **		45,532,590.77	63,473,893.20	3,139,138.31		112,145,622.29

^{*} Costs charged to some departments are spread to various FERC accounts.

^{**} Gas and Electric amounts are the result of the allocation of expenses, not the direct assignment of specific activities. In some instances, allocations were updated during the course of the year.

PACIFIC GAS AND ELECTRIC COMPANY DUES FOR THE YEAR ENDED DECEMBER 31, 2016

NAME	ACCOUNT	ELECTRIC AMOUNT (\$)	GAS AMOUNT (\$)	COMMON AMOUNT (\$)	TOTAL AMOUNT (\$)	VENDOR AMOUNT (\$)
ADVANCED ENERGY ECONOMY INC	426.5 921.0	17,763.03	6,894.15	342.82	342.82 24,657.18	25,000.00
ALPINE COUNTY CHAMBER OF COMMERCE INTERAGENCY VISITORS CENTER	426.4	-	-	235.00	235.00	235.00
AMADOR COUNTY CHAMBER OF COMMERCE	426.4	-	-	375.00	375.00	375.00
AMERICAN CANYON CHAMBER OF COMMERCE	426.4	-	-	5,380.00	5,380.00	5,380.00
AMERICAN GAS ASSOCIATION	426.4 850.0 861.0 870.0	- - -	2,105.00 2,095.00 4,052.00	47,814.28 - - -	47,814.28 2,105.00 2,095.00 4,052.00	
	885.0 930.2	503,763.99	1,748.00 195,519.73	-	1,748.00 699,283.72	757,098.00
AMERICAN INSTITUTE OF CHEMICAL ENGINEERS	859.0 880.0	-	4,446.00 3,354.00	-	4,446.00 3,354.00	7,800.00
AMERICAN PRODUCTIVITY & QUALITY CTR APQC	850.0 861.0 870.0 885.0	- - -	4,385.00 4,365.00 11,352.50 4,897.50	- - -	4,385.00 4,365.00 11,352.50 4,897.50	25,000.00
ANDERSON CHAMBER OF COMMERCE	426.4	-	-	130.00	130.00	130.00
ANTIOCH CHAMBER OF COMMERCE	426.4	-	-	10,000.00	10,000.00	10,000.00
APTOS CHAMBER OF COMMERCE	426.4	-	-	1,500.00	1,500.00	1,500.00
APX INC	426.5	-	-	502.49	502.49	502.49
ARCATA AREA CHAMBER OF COMMERCE	426.4	-	-	3,000.00	3,000.00	3,000.00
ARROYO GRANDE VALLEY CHAMBER OF COMMERCE	426.4	-	-	1,740.00	1,740.00	1,740.00
ASSOCIATION OF CORPORATE CONTRIBUTIONS PROFESSIONALS	426.4	-	-	6,250.00	6,250.00	6,250.00
ATASCADERO CHAMBER OF COMMERCE	426.4	-	-	2,500.00	2,500.00	2,500.00
AUBURN AREA CHAMBER OF COMMERCE	426.4	-	-	5,000.00	5,000.00	5,000.00
AVILA BEACH CIVIC ASSOCIATION	426.4	-	-	500.00	500.00	500.00
BARSTOW AREA CHAMBER OF COMMERCE	426.4	-	-	1,500.00	1,500.00	1,500.00
BASS LAKE CHAMBER OF COMMERCE	426.4	-	-	175.00	175.00	175.00
BAY AREA COUNCIL	426.4	-	-	50,000.00	50,000.00	50,000.00
BAY PLANNING COALITION	426.4	-	-	15,500.00	15,500.00	15,500.00
BENICIA CHAMBER OF COMMERCE	426.4	-	-	2,111.00	2,111.00	2,111.00
BERKELEY CHAMBER OF COMMERCE	426.4	-	-	6,000.00	6,000.00	6,000.00
BLUE LAKE CHAMBER OF COMMERCE	426.4	-	-	70.00	70.00	70.00
BRENTWOOD CHAMBER OF COMMERCE	426.4	-	-	1,150.00	1,150.00	1,150.00
BUELLTON CHAMBER OF COMMERCE	426.4	-	-	150.00	150.00	150.00
BUILDING INDUISTRY ASSOCIATION OF TULARE/KINGS COUNTIES	426.4	-	-	675.00	675.00	675.00
BUILDING INDUSTRY ASSOCIATION OF FRESNO MADERA COUNTIES BIA-F/M	426.4	-	-	2,000.00	2,000.00	2,000.00
BUILDING OWNERS AND MANAGERS ASSOCIATION OF SAN FRANCISCO	426.4	-	-	3,500.00	3,500.00	3,500.00
BURLINGAME CHAMBER OF COMMERCE	426.4	-	-	600.00	600.00	600.00
BURNEY CHAMBER OF COMMERCE	426.4	-	-	1,000.00	1,000.00	1,000.00
BUSINESS COUNCIL FOR SUSTAINABLE ENERGY	426.5	-	-	35,000.01	35,000.01	35,000.01
BUSINESS COUNCIL SAN JOAQUIN COUNTY	426.4	-	-	3,000.00	3,000.00	3,000.00
BUTTE COUNTY FARM BUREAU	426.4	-	-	235.00	235.00	235.00
BUTTONWILLOW CHAMBER OF COMMERCE	426.4	-	-	250.00	250.00	250.00
CALAVERAS COUNTY CHAMBER OF COMMERCE	426.4 912.0	740.00	260.00	275.00	275.00 1,000.00	1,275.00
CALIFORNIA ASIAN PACIFIC CHAMBER OF COMMERCE FOUNDATION	426.4	-	-	27,350.00	27,350.00	27,350.00
CALIFORNIA CHAMBER OF COMMERCE	426.4	-	-	67,000.00	67,000.00	67,000.00
CALIFORNIA CITRUS MUTUAL	426.4	-	-	1,000.00	1,000.00	1,000.00
CALIFORNIA COMMISSIONING COLLABORATIVE	908.0	24,600.00	5,400.00	-	30,000.00	30,000.00
CALIFORNIA FRESH FRUIT ASSOCIATION	426.4	-	-	600.00	600.00	600.00
CALIFORNIA LEAGUE OF CONSERVATION VOTERS	426.4	-	-	5,000.00	5,000.00	5,000.00

PACIFIC GAS AND ELECTRIC COMPANY DUES FOR THE YEAR ENDED DECEMBER 31, 2016

NAME	ACCOUNT	ELECTRIC AMOUNT (\$)	GAS AMOUNT (\$)	COMMON AMOUNT (\$)	TOTAL AMOUNT (\$)	VENDOR AMOUNT (\$)
CALIFORNIA MINORITY COUNSEL PROGRAM	426.5 908.0	3.61	0.79	2.68	2.68 4.40	
	921.0	2,127.27	825.63	-	2,952.90	
	930.2	28.87	11.21	-	40.08	3,000.06
CALIFORNIA NATURAL GAS VEHICLE COALITION	850.0 861.0	-	1,052.50 1,047.50	-	1,052.50 1,047.50	
	870.0	-	2,026.00	-	2,026.00	
	885.0	-	874.00	-	874.00	5,000.00
CALIFORNIA RETAILERS ASSOCIATION	426.4	-	-	20,000.00	20,000.00	20,000.00
CALIFORNIA SPECIAL DISTRICTS ASSOCIATION	426.4	-	-	3,332.00	3,332.00	3,332.00
CALIFORNIA TAXPAYERS ASSOCIATION	426.5	-	-	59,435.00	59,435.00	59,435.00
CALIFORNIA WORKERS COMPENSATION INSTITUTE	921.0	2,853.67	1,107.56	-	3,961.23	3,961.23
CALISTOGA CHAMBER OF COMMERCE	426.4	-	-	990.00	990.00	990.00
CAMERON PARK COMMUNITY FOUNDATION	426.4	-	-	5,000.00	5,000.00	5,000.00
CAMPBELL CHAMBER OF COMMERCE	426.4	-	-	495.00	495.00	495.00
CARMEL CHAMBER OF COMMERCE	426.4	-	-	670.00	670.00	670.00
CCEEB (CALIFORNIA COUNCIL FOR ENVIRONMENTAL & ECONOMIC BALANCE)	426.5	-	-	145,000.00	145,000.00	145,000.00
CEATI INTERNATIONAL INC	539.0	17,650.00	-	-	17,650.00	
	566.0 570.0	1,115.97 1,602.56	- 147.44	-	1,115.97 1,750.00	
	588.0	3,663.00	337.00	-	4,000.00	
	592.0 597.0	1,602.56 8.79	147.44	-	1,750.00 8.79	
	859.0	-	1.30	-	1.30	
	863.0 880.1	7,326.00	22.14 674.00	-	22.14 8,000.00	
	903.0	1.43	1.17	-	2.60	
	908.0 921.0	5.96 6,006.70	1.16 2,331.31	-	7.12 8,338.01	
	930.2	111.01	43.08	-	154.09	42,800.02
CENTER FOR INTERNET SECURITY INC	426.5		-	13.29	13.29	
	566.0 588.0	731.57 0.21	-	-	731.57 0.21	
	859.0	-	0.86	-	0.86	
	863.0 903.0	4.48	12.86 3.66	-	12.86 8.14	
	908.0	13.84	2.66	-	16.50	
	921.0 930.2	6,455.94 183.62	2,505.66 71.26	-	8,961.60 254.88	9,999.91
CENTER FOR RESOURCE SOLUTIONS	903.0	19,200.00	-	-	19,200.00	19,200.00
CENTRAL VALLEY ASIAN-AMERICAN CHAMBER OF COMMERCE	426.4	-	-	500.00	500.00	500.00
CERES CHAMBER OF COMMERCE	426.4	-	-	250.00	250.00	250.00
CHESTER LAKE ALMANOR CHAMBER OF COMMERCE	426.4	-	-	250.00	250.00	250.00
CHINESE CHAMBER OF COMMERCE	426.4	-	-	41,600.00	41,600.00	41,600.00
CHOWCHILLA DIST CHAMBER OF COMMERCE	426.4	-	-	375.00	375.00	375.00
CIOSE LLC	921.0	21,612.00	8,388.00	1.515.00	30,000.00	30,000.00
CITRUS HEIGHTS CHAMBER OF COMMERCE CLOVIS DISTRICT CHAMBER OF COMMERCE	426.4 426.4	-	-	1,515.00 1,238.00	1,515.00 1,238.00	1,515.00 1,238.00
COALINGA AREA CHAMBER OF COMMERCE	426.4	_	_	600.00	600.00	600.00
COALITION OF LABOR AGRICULTURE & BUSINESS	426.4	-	-	1,400.00	1,400.00	1,400.00
COLAB OF SAN LUIS OBISPO COUNTY	426.4	-	-	1,000.00	1,000.00	1,000.00
COLFAX AREA CHAMBER OF COMMERCE	426.4	-	-	310.00	310.00	310.00
COLLABORATIVE FOR HIGH PERFORMANCE SCHOOLS INC (CHPS)	908.0	10,250.00	2,250.00	-	12,500.00	12,500.00
COLUSA COUNTY ECONOMIC DEV CORP	426.4	-	-	100.00	100.00	100.00
COMMITTEE ON INVESTMENT OF EMPLOYEE BENEFIT ASSESTS INC	921.0	716.80	278.20	-	995.00	995.00
COMMITTEE ON JOBS	426.4	-	-	80,000.00	80,000.00	80,000.00
COMMON GROUND ALLIANCE	863.0	-	2,500.00	-	2,500.00	2,500.00
COMMUNITYCO INC	426.4	-	-	1,400.00	1,400.00	1,400.00
COMPLIANCE WAVE LLC	903.0	10,010.00	8,190.00	-	18,200.00	18,200.00
COMPRESSED AIR CHALLENGE	908.0	5,535.00	1,215.00	-	6,750.00	6,750.00
CORCORAN CHAMBER OF COMMERCE	426.4	-	-	525.00	525.00	525.00

NAME	ACCOUNT	ELECTRIC AMOUNT (\$)	GAS AMOUNT (\$)	COMMON AMOUNT (\$)	TOTAL AMOUNT (\$)	VENDOR AMOUNT (\$)
CORPORATE EXECUTIVE BOARD	921.0	7,023.90	2,726.10	-	9,750.00	9,750.00
COUNCIL OF DEVELOPMENT FINANCE AGENCIES INC	903.0	31.48	25.75	-	57.23	
	908.0	383.56	84.20	-	467.76	524.99
CUPERTINO CHAMBER OF COMMERCE	426.4	-	-	1,100.00	1,100.00	1,100.00
CYBERTECH INC	560.0 568.0	1,501.22 698.23	-	-	1,501.22 698.23	
	580.0	2,823.29	-	-	2,823.29	
	588.0 590.0	3,999.00 2,975.26	-	-	3,999.00 2,975.26	
	901.0	2,199.45	1,799.55	-	3,999.00	15,996.00
DALY CITY COLMA CHAMBER OF COMMERCE	426.4	-	-	1,100.00	1,100.00	1,100.00
DANVILLE AREA CHAMBER OF COMMERCE	426.4	-	-	675.00	675.00	675.00
DAVIS CHAMBER OF COMMERCE	426.4	-	-	2,865.00	2,865.00	2,865.00
DINUBA CHAMBER OF COMMERCE	426.4	-	-	825.00	825.00	825.00
DIXON CHAMBER OF COMMERCE	426.4	-	-	1,500.00	1,500.00	1,500.00
DOWNTOWN BAKERSFIELD DEVELOPMENT CORPORATION	426.5 543.0	1.35	-	10.86	10.86 1.35	
	571.0	3.43	-	-	3.43	
	588.0	1.13	-	-	1.13	
	593.0 856.0	1.61	1.33	-	1.61 1.33	
	859.0	-	0.32	-	0.32	
	863.0 874.0	-	23.70 1.57	-	23.70 1.57	
	880.0	-	0.51	-	0.51	
	886.0 887.0	-	1.07 0.14	-	1.07 0.14	
	892.0	-	0.14	-	0.14	
	903.0 908.0	50.03 15.79	40.94 8.20	-	90.97 23.99	
	910.0	147.96	121.06	-	269.02	
	912.0 921.0	2.50 0.26	0.88 0.10	-	3.38 0.36	
	930.2	64.78	25.14	-	89.92	524.80
DOWNTOWN CHICO BUSINESS ASSOCIATION	426.4	-	-	3,000.00	3,000.00	3,000.00
DOWNTOWN FRESNO PARTNERSHIP	426.4	-	-	1,300.00	1,300.00	1,300.00
E SOURCE COMPANIES LLC	908.0	74,820.19	19,729.80	-	94,549.99	94,549.99
EAST BAY ECONOMIC DEVELOPMENT ALLIANCE	426.4	-	-	10,000.00	10,000.00	10,000.00
EAST BAY LEADERSHIP COUNCIL CONTRA COSTA COUNCIL	426.4	-	-	3,000.00	3,000.00	3,000.00
EASTERN MADERA COUNTY CHAMBER OF COMMERCE	426.4	-	-	500.00	500.00	500.00
ECONOMIC VITALITY CORP	426.4	-	-	7,500.00	7,500.00	7,500.00
EDISON WELDING INSTITUTE	532.0	7,500.00	-	-	7,500.00	7,500.00
EEI EDISON ELECTRIC INSTITUTE	426.5	-	-	997,070.62	997,070.62	
	524.0 539.0	250,435.41 99,436.45	-	-	250,435.41 99,436.45	
	557.0	38,400.10	-	-	38,400.10	
	566.0 570.0	392,420.99 380.21	-	-	392,420.99 380.21	
	588.0 592.0	391,037.98 204.73	-	-	391,037.98 204.73	2,169,386.49
EFFICIENCY FORWARD INC	908.0	49,200.00	10.800.00	-		
EL DORADO COUNTY CHAMBER OF COMMERCE	426.4	49,200.00	10,800.00	7,000.00	60,000.00 7,000.00	60,000.00 7,000.00
EL DORADO COUNTT CHAMBER OF COMMERCE EL DORADO HILLS CHAMBER OF COMMERCE	426.4	-	-	10,000.00	10,000.00	10,000.00
ELECTRIC POWER RESEARCH INSTITUTE EPRI	524.0	1,569,593.20		10,000.00	1,569,593.20	10,000.00
ELECTRIC POWER RESEARCH INSTITUTE EPRI	557.0	349,757.48	-	-	349,757.48	
	588.0	583,099.04	-	-	583,099.04	
	595.0 908.0	163,897.00 101,399.64	22,258.48	-	163,897.00 123,658.12	
	912.0 921.0	121,528.16 191,401.28	74,286.20	-	121,528.16 265,687.48	3,177,220.48
ELECTRIC UTILITY INDUSTRY SUSTAINAB SUPPLY CHAIN ALLIANCE	921.0	18,010.00	6,990.00	-	25,000.00	25,000.00
ELK GROVE CHAMBER OF COMMERCE	426.4	-	-	2,500.00	2,500.00	2,500.00
EMPLOYERS COUNCIL OF MENDOCINO COUNTY	426.4	-	-	1,200.00	1,200.00	1,200.00
ESCALON CHAMBER OF COMMERCE	426.4	-	-	110.00	110.00	110.00
ESPARTO CHAMBER OF COMMERCE	426.4	-	-	500.00	500.00	500.00
EUCG INC	539.0	12,300.00	_	-	12,300.00	12,300.00
	*****	,			-,	,

NAME	ACCOUNT	ELECTRIC AMOUNT (\$)	GAS AMOUNT (\$)	COMMON AMOUNT (\$)	TOTAL AMOUNT (\$)	VENDOR AMOUNT (\$)
FAIRFAX CHAMBER OF COMMERCE	426.4	-	-	1,210.00	1,210.00	1,210.00
FERNDALE CHAMBER OF COMMERCE	426.4	-	-	550.00	550.00	550.00
FILIPINO-AMERICAN CHAMBER SOLANO CO	426.4	-	-	3,500.00	3,500.00	3,500.00
FISHERMANS WHARF MERCHANTS ASSOCIATION	426.4	-	-	225.00	225.00	225.00
FOLSOM HISTORICAL SOCIETY	426.4	-	-	500.00	500.00	500.00
FORESTHILL DIVIDE CHAMBER OF COMMERCE	426.4	-	-	90.00	90.00	90.00
FORTUNA CHAMBER OF COMMERCE	426.4	-	-	510.00	510.00	510.00
FOSTER CITY CHAMBER OF COMMERCE	426.4	-	-	795.00	795.00	795.00
FREMONT CHAMBER OF COMMERCE	426.4	-	-	2,700.00	2,700.00	2,700.00
FRESNO AREA HISPANIC CHAMBER OF COMMERCE	426.4	-	-	500.00	500.00	500.00
FRESNO CHAMBER OF COMMERCE	426.4	-	-	27,500.00	27,500.00	27,500.00
FRESNO COUNTY FARM BUREAU	426.4	-	-	195.00	195.00	195.00
FRESNO METRO BLACK CHAMBER FOUNDATION	426.4	-	-	1,200.00	1,200.00	1,200.00
GALT DISTRICT CHAMBER OF COMMERCE	426.4	-	-	2,100.00	2,100.00	2,100.00
GILROY CHAMBER OF COMMERCE	426.4	-	-	525.00	525.00	525.00
GLENN COUNTY FARM BUREAU	426.4	-	-	75.00	75.00	75.00
GOLDEN GATE RESTAURANT ASSOCIATION	426.4	_	-	5,000.00	5,000.00	5,000.00
GOLDEN VALLEY CHAMBER	426.4	_	-	100.00	100.00	100.00
GRASS VALLEY/NEVADA COUNTY CHAMBER OF COMMERCE	426.4	_	-	599.00	599.00	599.00
GREATER BAKERSFIELD CHAMBER OF COMM	426.4	_	-	20,840.00	20,840.00	20,840.00
GREATER GEARY BOULEVARD MERCHANTS & PROPERTY OWNERS ASSOCIATION	426.4	-	-	1,500.00	1,500.00	1,500.00
GREATER LAMONT CHAMBER OF COMMERCE	426.4	-	-	100.00	100.00	100.00
GREATER MERCED CHAMBER OF COMMERCE	426.4	-	-	3,045.00	3,045.00	3,045.00
GREATER REDDING CHAMBER OF COMMERCE	426.4	-	-	5,000.00	5,000.00	5,000.00
GREATER REEDLEY CHAMBER OF COMMERCE	426.4	-	-	800.00	800.00	800.00
GREATER STOCKTON CHAMBER OF COMMERC	426.4	-	-	1,915.00	1,915.00	1,915.00
GREATER UKIAH CHAMBER OF COMMERCE	426.4	-	-	765.00	765.00	765.00
GREEN BUTTON ALLIANCE INC	908.0	20,000.00	-	-	20,000.00	20,000.00
GREENBIZ GROUP INC	921.0	10,806.00	4,194.00	-	15,000.00	15,000.00
GROWER SHIPPER ASSOCIATION OF SANTA BARBARA AND SAN LUIS OBISPO	426.4	-	-	400.00	400.00	400.00
GROWER SHIPPER VEGETABLE ASSOCIATION OF CENTRAL CALIFORNIA	426.4	-	-	652.00	652.00	652.00
GUSTINE CHAMBER OF COMMERCE	426.4	-	-	100.00	100.00	100.00
HALF MOON BAY COASTSIDE CHAMBER OF COMMERCE	426.4	-	-	1,197.00	1,197.00	1,197.00
HISPANIC CHAMBER OF COMMERCE MERCED COUNTY	426.4	-	-	500.00	500.00	500.00
HISPANIC CHAMBER OF COMMERCE OF SOLANO COUNTY	426.4	-	-	4,000.00	4,000.00	4,000.00
HISPANIC CHAMBER OF COMMERCE OF SONOMA COUNTY	426.4	-	-	2,500.00	2,500.00	2,500.00
HISPANIC CHAMBER OF COMMERCE SANTA CLARA COUNTY	426.4	-	-	2,000.00	2,000.00	2,000.00
HISPANIC CHAMBER OF COMMERCE-MARIN	426.4	-	-	3,500.00	3,500.00	3,500.00
HOME BUILDERS ASSN OF CENTRAL COAST	426.4	-	-	2,000.00	2,000.00	2,000.00
HOTEL COUNCIL OF SAN FRANCISCO	426.4	-	-	3,450.00	3,450.00	11 450.01
WARRAN WALLER TO STANK TO THE STANK THE STANK TO THE STANK THE STANK TO THE STANK THE STANK TO T	908.0	6,560.03	1,440.01	-	8,000.04	11,450.04
HUGHSON CHAMBER OF COMMERCE	426.4	-	-	100.00	100.00	100.00
HUMBOLDT COUNTY FARM BUREAU	426.4	-	-	110.00	110.00	110.00
INDUSTRIAL ASSOCATION OF CONTRA COSTA COUNTY	426.4	-	-	4,271.00	4,271.00	4,271.00
INSTITUTE FOR SUPPLY MANAGEMENT CAPS RESEARCH	921.0	11,953.60	4,639.40	-	16,593.00	16,593.00
INSTITUTE OF NUCLEAR PWR OPERATIONS	524.0	1,714,046.00	-	-	1,714,046.00	1,714,046.00
INTERNATIONAL ASSOCIATION FOR CONTRACT & COMMERCIAL MANAGERS INC	921.0	7,204.00	2,796.00	-	10,000.00	10,000.00
INTERNATIONAL EMISSIONS TRADING ASSOCIATION USA	426.5	1,000.00	-	-	1,000.00	1,000.00

NAME	ACCOUNT	ELECTRIC AMOUNT (\$)	GAS AMOUNT (\$)	COMMON AMOUNT (\$)	TOTAL AMOUNT (\$)	VENDOR AMOUNT (\$)
JOSE L PEREZ LATINO JOURNAL	921.0	10,085.60	3,914.40	-	14,000.00	14,000.00
KERMAN CHAMBER OF COMMERCE	426.4	-	-	400.00	400.00	400.00
KERN COUNTY BLACK CHAMBER OF COMMERCE	426.4	-	-	1,600.00	1,600.00	1,600.00
KERN COUNTY HISPANIC CHAMBER COMMERCE	426.4	-	-	4,000.00	4,000.00	4,000.00
KERN COUNTY TAXPAYERS ASSOCIATION	426.4 426.5	-	-	7,500.00 7,500.00	7,500.00 7,500.00	15,000.00
KING CITY CHAMBER OF COMMERCE AND AGRICULTURE	426.4	-	-	250.00	250.00	250.00
KINGS COUNTY FARM BUREAU	426.4	-	-	300.00	300.00	300.00
KINGSBURG CHAMBER OF COMMERCE	426.4	-	-	725.00	725.00	725.00
LAFAYETTE CHAMBER OF COMMERCE	426.4	-	-	1,330.00	1,330.00	1,330.00
LAKE COUNTY FARM BUREAU	426.4	-	-	150.00	150.00	150.00
LAKEPORT REGIONAL CHAMBER OF COMMERCE	426.4	-	-	3,110.00	3,110.00	3,110.00
LASSEN COUNTY FARM BUREAU	426.4	-	-	85.00	85.00	85.00
LATHROP CHAMBER OF COMMERCE	426.4	-	-	450.00	450.00	450.00
LEAGUE OF CALIFORNIA CITIES	426.4	-	-	161,000.00	161,000.00	161,000.00
LEMOORE CHAMBER OF COMMERCE	426.4	-	-	500.00	500.00	500.00
LEVEL NEGOTIATIONS LLC	921.0	21,612.00	8,388.00	-	30,000.00	30,000.00
LINCOLN AREA CHAMBER OF COMMERCE	426.4	-	-	7,500.00	7,500.00	7,500.00
LODI DISTRICT CHAMBER OF COMMERCE	426.4	-	-	392.00	392.00	392.00
LOOMIS BASIN CHAMBER OF COMMERCE	426.4	-	-	200.00	200.00	200.00
LOS ALTOS CHAMBER OF COMMERCE	426.4	-	-	695.00	695.00	695.00
LOS BANOS CHAMBER OF COMMERCE	426.4	-	-	330.00	330.00	330.00
LOS GATOS CHAMBER OF COMMERCE	426.4	-	-	500.00	500.00	500.00
M J BRADLEY & ASSOCIATES LLC	426.5 921.0 930.2	9,205.65 2,900.93	3,572.88 1,125.90	3,194.63	3,194.63 12,778.53 4,026.83	19,999.99
MADERA CHAMBER OF COMMERCE	426.4	-	-	1,250.00	1,250.00	1,250.00
MADERA COUNTY FARM BUREAU	426.4	-	-	500.00	500.00	500.00
MANTECA CHAMBER OF COMMERCE	426.4	-	-	2,500.00	2,500.00	2,500.00
MARIN BUILDERS ASSOCIATION	426.4	-	-	12,400.00	12,400.00	12,400.00
MARIPOSA COUNTY CHAMBER OF COMMERCE	426.4	-	-	200.00	200.00	200.00
MCKINLEYVILLE CHAMBER OF COMMERCE	426.4	-	-	1,940.00	1,940.00	1,940.00
MENDOCINO COAST CHAMBER OF COMMERCE	426.4	-	-	1,027.00	1,027.00	1,027.00
MENDOCINO COUNTY FARM BUREAU	426.4	-	-	625.00	625.00	625.00
MENLO PARK CHAMBER OF COMMERCE	426.4	-	-	795.00	795.00	795.00
MERCED COUNTY FARM BUREAU	426.4	-	-	2,500.00	2,500.00	2,500.00
MERCHANTS OF UPPER MARKET & CASTRO	426.4	-	-	150.00	150.00	150.00
MILL VALLEY CHAMBER OF COMMERCE	426.4	-	-	5,825.00	5,825.00	5,825.00
MILLBRAE CHAMBER OF COMMERCE	426.4	-	-	695.00	695.00	695.00
MILPITAS CHAMBER OF COMMERCE	426.4	-	-	1,000.00	1,000.00	1,000.00
MODESTO CHAMBER OF COMMERCE	426.4	-	-	2,400.00	2,400.00	2,400.00
MONTEREY COUNTY BUSINESS COUNCIL	426.4	-	-	7,000.00	7,000.00	7,000.00
MONTEREY COUNTY FARM BUREAU	426.4	-	-	500.00	500.00	500.00
MONTEREY COUNTY HOSPITALITY ASSN	426.4	-	-	740.00	740.00	740.00
MORGAN HILL CHAMBER OF COMMERCE	426.4	-	-	800.00	800.00	800.00
MORRO BAY CHAMBER OF COMMERCE	426.4	-	-	800.00	800.00	800.00
MOUNTAIN COUNTIES WATER RESOURCES ASSOCIATION	539.0 588.0	279.60 720.40	-	-	279.60 720.40	1,000.00
MOUNTAIN VIEW CHAMBER OF COMMERCE	426.4	-	-	1,000.00	1,000.00	1,000.00

NAME	ACCOUNT	ELECTRIC AMOUNT (\$)	GAS AMOUNT (\$)	COMMON AMOUNT (\$)	TOTAL AMOUNT (\$)	VENDOR AMOUNT (\$)
NACE INTERNATIONAL	856.0 859.0	-	1,173.24	-	1,173.24	
	863.0	-	2,946.47 223.40	-	2,946.47 223.40	
	867.0 880.0	-	1,176.75 1,735.31	-	1,176.75 1,735.31	
	930.2	594.23	230.64	-	824.87	8,080.04
NAPA CHAMBER OF COMMERCE	426.4	-	-	11,615.00	11,615.00	11,615.00
NAPA COUNTY HISPANIC CHAMBER OF COMMERCE	426.4	-	-	3,616.00	3,616.00	3,616.00
NATIONAL HYDROPOWER ASSOC	539.0	57,215.00	-	-	57,215.00	57,215.00
NATIONAL MINORITY SUPPLIER DEVELOPMENT COUNCIL INC	921.0	18,226.12	7,073.88	-	25,300.00	25,300.00
NATURAL GAS ROUNDTABLE AMERICAN GAS ASSOCIATION	426.4	-	-	274.96	274.96	
	426.5 921.0	152.13	59.04	64.89	64.89 211.17	551.02
NEEDLES CHAMBER OF COMMERCE	426.4	-	-	150.00	150.00	150.00
NEVADA CITY CHAMBER OF COMMERCE	426.4	-	-	350.00	350.00	350.00
NEVADA COUNTY ECONOMIC RESOURCE COUNCIL	912.0	3,700.00	1,300.00	-	5,000.00	5,000.00
NEWARK CHAMBER OF COMMERCE	426.4	-	-	1,000.00	1,000.00	1,000.00
NISEI FARMERS LEAGUE	426.4	-	-	5,000.00	5,000.00	5,000.00
NOE VALLEY MERCHANTS ASSN	426.4	-	-	150.00	150.00	150.00
NORTH AMERICAN TRANSMISSION FORUM I	560.0	65,978.45	-	-	65,978.45	
	568.0 580.0	30,696.96 20,160.85	-	-	30,696.96 20,160.85	
	590.0	21,251.74	-	-	21,251.74	138,088.00
NORTH BAY BLACK CHAMBER OF COMMERCE	426.4	-	-	250.00	250.00	250.00
NORTH COAST BUILDERS EXCHANGE INC	426.4	-	-	228.00	228.00	228.00
NORTH OF THE RIVER CHAMBER OF COMMERCE	426.4	-	-	1,550.00	1,550.00	1,550.00
NORTH STATE BUILDING INDUSTRY ASSOCIATION	426.4	-	-	6,719.00	6,719.00	6,719.00
NORTH TEXAS BUSINESS STREET ASSOC	426.4	-	-	1,000.00	1,000.00	1,000.00
NORTHERN CALIFORNIA ENGINEERING CONTRACTORS INC	426.4	-	-	1,920.00	1,920.00	1,920.00
NOVATO CHAMBER OF COMMERCE	426.4	-	-	5,045.00	5,045.00	5,045.00
NUCLEAR ENERGY INSTITUTE INC	426.5 524.0	468,886.00	-	568,886.00	568,886.00 468,886.00	1,037,772.00
OAKDALE DISTRICT CHAMBER OF COMMERCE	426.4	-	-	248.00	248.00	248.00
OAKLAND BUILDERS ALLIANCE	426.4	-	_	1,000.00	1,000.00	1,000.00
OAKLAND CHINATOWN CHAMBER OF COMMERCE	426.4	-	-	200.00	200.00	200.00
OAKLAND METROPOLITAN CHAMBER OF COMMERCE	426.4	-	-	59,561.00	59,561.00	59,561.00
OAKLAND ROTARY ENDOWMENT	426.4	-	_	1,500.00	1,500.00	1,500.00
OPENADR ALLIANCE	908.0	40,000.00	_	_	40,000.00	40,000.00
ORCHSE STRATEGIES LLC	921.0	12,078.23	4,687.77	_	16,766.00	16,766.00
ORINDA CHAMBER OF COMMERCE	426.4	,	-	500.00	500.00	500.00
PACIFIC GROVE CHAMBER OF COMMERCE	426.4	_	_	1,300.00	1,300.00	1,300.00
PACIFICA CHAMBER OF COMMERCE	426.4	_	_	545.00	545.00	545.00
PAJARO VALLEY CHAMBER OF COMMERCE	426.4	_	_	819.00	819.00	819.00
PARADISE RIDGE CHAMBER COMMERCE	426.4	_	_	2,000.00	2,000.00	2,000.00
PASO ROBLES CHAMBER OF COMMERCE	426.4	_	_	2,500.00	2,500.00	2,500.00
PEAK LOAD MANAGEMENT ALLIANCE	588.0	88.47	-	2,500.00	2,300.00	2,500.00
I DAN LOAD MANAUEMENT ALLIANCE	903.0 908.0	534.26	437.13	-	971.39	
	930.2	11,264.61 90.44	35.10	-	11,264.61 125.54	12,450.01
PENSIONS WEST	921.0	108.06	41.94	-	150.00	150.00
PEOPLE FOR OPEN SPACE INC GREENBELT ALLIANCE/SFHAC	426.4	-	-	1,500.00	1,500.00	1,500.00
PETALUMA AREA CHAMBER OF COMMERCE	426.4	-	-	3,500.00	3,500.00	3,500.00
PIPELINE ASSOCIATION FOR PUBLIC AWARENESS	863.0	-	1,400.00	-	1,400.00	1,400.00
PISMO BEACH CHAMBER OF COMMERCE	426.4	-	-	2,500.00	2,500.00	2,500.00
PITTSBURG CHAMBER OF COMMERCE	426.4	-	-	10,000.00	10,000.00	10,000.00

NAME PLEASANT HILL CHAMBER OF COMMERCE	ACCOUNT 426.4	ELECTRIC AMOUNT (\$)	GAS AMOUNT (\$)	COMMON AMOUNT (\$) 5,000.00	TOTAL AMOUNT (\$)	VENDOR AMOUNT (\$) 5,000.00
		-	-		5,000.00	
PLEASANTON CHAMBER OF COMMERCE	426.4	-	-	10,000.00	10,000.00	10,000.00
PLUMAS CORPORATION PLUMAS COUNTY ARTS COMMISSION	426.4 426.4	-	-	500.00 1,000.00	500.00 1,000.00	500.00 1,000.00
POTRERO HILL DOGPATCH MERCHANTS ASSOCIATION	426.4	-	-	325.00	325.00	325.00
POWER INN BUSINESS & TRANSPORTATION ASSOCIATION	426.4	-	-	2,500.00	2,500.00	2,500.00
QUINCY CHAMBER OF COMMERCE	426.4	-	-		500.00	500.00
		-	-	500.00		
REDWOOD CITY-SAN MATEO COUNTY CHAMBER OF COMMERCE REGENTS OF THE UNIVERSITY OF CALIFORNIA AT BERKELEY	426.4 921.0		16.776.00	6,125.00	6,125.00 60,000.00	6,125.00 60,000.00
REGENTS OF THE UNIVERSITY OF CALIFORNIA AT IRVINE	921.0	43,224.00	16,776.00	-		,
	908.0 426.4	5,000.00	-		5,000.00	5,000.00
REGION BUILDERS INC		-	-	2,500.00	2,500.00	2,500.00
RIDGECREST CHAMBER OF COMMERCE	426.4	-	-	600.00	600.00	600.00
RIO VISTA CHAMBER OF COMMERCE	426.4	-	-	1,875.00	1,875.00	1,875.00
RIPON CHAMBER OF COMMERCE	426.4	-	-	275.00	275.00	275.00
RIVERBANK CHAMBER OF COMMERCE	426.4	-	-	275.00	275.00	275.00
ROCKLIN AREA CHAMBER OF COMMERCE	426.4	-	-	5,000.00	5,000.00	5,000.00
ROCKY MOUNTAIN INSTITUTE CARBON WAR ROOM	901.0 905.0	12,840.00 8,250.00	2,160.00 6,750.00	-	15,000.00 15,000.00	30,000.00
ROHNERT PARK CHAMBER OF COMMERCE	426.4	-	-	850.00	850.00	850.00
ROTARY CLUB OF SAN LEANDRO	426.4	-	-	400.00	400.00	400.00
ROTARY CLUB OF SAN MATEO	426.4	-	-	500.00	500.00	500.00
RURAL COUNTY REPRESENTATIVES OF CALIFORNIA	426.4	-	-	5,000.00	5,000.00	5,000.00
SACRAMENTO BLACK CHAMBER OF COMMERCE	426.4	-	-	18,000.00	18,000.00	18,000.00
SACRAMENTO COUNTY TAXPAYERS LEAGUE	426.4	-	-	600.00	600.00	600.00
SACRAMENTO METROPOLITAN CHAMBER OF COMMERCE (METRO-CHAMBER)	426.4	-	-	26,891.00	26,891.00	26,891.00
SALINAS VALLEY CHAMBER OF COMMERCE	426.4	-	-	651.00	651.00	651.00
SAN ANSELMO CHAMBER OF COMMERCE	426.4	-	-	5,250.00	5,250.00	5,250.00
SAN BENITO COUNTY BUSINESS COUNCIL	426.4	-	-	1,500.00	1,500.00	1,500.00
SAN BENITO COUNTY CHAMBER OF COMMERCE AND VISITORS BUREAU	426.4	-	-	610.00	610.00	610.00
SAN BENITO COUNTY FARM BUREAU	426.4	-	-	72.00	72.00	72.00
SAN BRUNO CHAMBER OF COMMERCE	426.4	-	-	1,400.00	1,400.00	1,400.00
SAN BRUNO ROTARY CLUB	426.4	-	-	589.00	589.00	589.00
SAN CARLOS CHAMBER OF COMMERCE	426.4	-	-	887.00	887.00	887.00
SAN FRANCISCO ALLIANCE FOR JOBS & SUSTAINABLE	426.4	-	-	5,000.00	5,000.00	5,000.00
SAN FRANCISCO APARTMENT ASSOC	426.4	-	-	2,200.00	2,200.00	2,200.00
SAN FRANCISCO CHAMBER OF COMMERCE	426.4	-	-	89,195.00	89,195.00	89,195.00
SAN FRANCISCO COALITION FOR BETTER HOUSING	426.4	-	-	5,350.00	5,350.00	5,350.00
SAN FRANCISCO COUNCIL OF DISTRICT MERCHANTS ASSOCIATION	426.4	-	-	5,000.00	5,000.00	5,000.00
SAN FRANCISCO PARKS ALLIANCE SAN FRANCISCO PARKS TRUST	426.4	-	-	5,000.00	5,000.00	5,000.00
SAN JOAQUIN COUNTY HISPANIC CHAMBER OF COMMERCE	426.4	-	-	600.00	600.00	600.00
SAN JOAQUIN FARM BUREAU FEDERATION	426.4	-	-	3,000.00	3,000.00	3,000.00
SAN JOSE SILICON VALLEY CHAMBER OF COMMERCE	426.4	-	-	70,083.00	70,083.00	70,083.00
SAN LEANDRO CHAMBER OF COMMERCE	426.4	-	-	3,405.00	3,405.00	3,405.00
SAN LUIS OBISPO CHAMBER OF COMMERCE	426.4	-	-	3,900.00	3,900.00	3,900.00
SAN LUIS OBISPO COUNTY FARM BUREAU	426.4	-	-	400.00	400.00	400.00
SAN MATEO CHAMBER OF COMMERCE LEADERSHIP	426.4	-	-	1,525.00	1,525.00	1,525.00
SAN MATEO COUNTY CONVENTION AND VISITORS BUREAU	426.4	-	-	855.00	855.00	855.00
SAN MATEO COUNTY ECONONMIC DEVELOPMENT ASSOCIATION	426.4	-	-	7,400.00	7,400.00	7,400.00

NAME	ACCOUNT	ELECTRIC AMOUNT (\$)	GAS AMOUNT (\$)	COMMON AMOUNT (\$)	TOTAL AMOUNT (\$)	VENDOR AMOUNT (\$)
SAN RAFAEL CHAMBER OF COMMERCE	426.4	-		10,500.00	10,500.00	10,500.00
SAN RAMON CHAMBER OF COMMERCE	426.4	-	-	2,500.00	2,500.00	2,500.00
SANGER DISTRICT CHAMBER OF COMMERCE	426.4	-	-	900.00	900.00	900.00
SANTA BARBARA COUNTY FARM BUREAU	426.4	-	-	250.00	250.00	250.00
SANTA CRUZ CHAMBER OF COMMERCE	426.4	-	-	1,455.00	1,455.00	1,455.00
SANTA CRUZ COUNTY BUSINESS COUNCIL	426.4	-	-	2,615.00	2,615.00	2,615.00
SANTA CRUZ COUNTY FARM BUREAU	426.4	-	-	250.00	250.00	250.00
SARATOGA CHAMBER OF COMMERCE	426.4	-	-	875.00	875.00	875.00
SAUSALITO CHAMBER OF COMMERCE	426.4	-	-	2,000.00	2,000.00	2,000.00
SCOTTS VALLEY CHAMBER OF COMMERCE	426.4	-	-	325.00	325.00	325.00
SEASIDE CHAMBER OF COMMERCE	426.4	-	-	250.00	250.00	250.00
SELMA DISTRICT CHAMBER OF COMMERCE	426.4	-	-	675.00	675.00	675.00
SF AFRICAN AMERICAN CHAMBER OF COMMERCE FOUNDATION	426.4	-	-	1,500.00	1,500.00	1,500.00
SGIP 2.0 INC	557.0	2.86	-	-	2.86	
	566.0 588.0	28.59 308.74	-	-	28.59 308.74	
	859.0 903.0	125.78	5.72 102.92	-	5.72 228.70	
	921.0 930.2	12,173.54 1,820.54	4,724.77 706.58	-	16,898.31 2,527.12	20,000.04
SHAFTER CHAMBER OF COMMERCE	426.4	-	-	50.00	50.00	50.00
SHASTA COUNTY FARM BUREAU	426.4	_	-	120.00	120.00	120.00
SHASTA LAKE CHAMBER OF COMMERCE	426.4	_	-	300.00	300.00	300.00
SHINGLE SPRINGS/CAMERON PARK CHAMBER OF COMMERCE	426.4	-	-	3,000.00	3,000.00	3,000.00
SIERRA COUNTY CHAMBER OF COMMERCE	426.4	-	-	80.00	80.00	80.00
SILICON VALLEY LEADERSHIP GROUP	426.4	-	_	77,750.00	77,750.00	77,750.00
SLO COUNTY BUILDERS EXCHANGE	426.4	-	_	300.00	300.00	300.00
SOCIETY OF GAS LIGHTING	921.0	288.16	111.84	_	400.00	400.00
SOLANO COUNTY FARM BUREAU	426.4	_	-	500.00	500.00	500.00
SOLEDAD MISSION CHAMBER OF COMMERCE	426.4	-	_	150.00	150.00	150.00
SOLVANG CHAMBER OF COMMERCE	426.4	-	_	450.00	450.00	450.00
SONOMA COUNTY FARM BUREAU	426.4	-	_	235.00	235.00	235.00
SONOMA STATE UNIVERSITY	863.0	-	3,500.00	_	3,500.00	3,500.00
SONOMA VALLEY CHAMBER OF COMMERCE	426.4	_	-	910.00	910.00	910.00
SOURCING INTERESTS GROUP INC	921.0	15,128.40	5,871.60	-	21,000.00	21,000.00
SOUTH SAN FRANCISCO CHAMBER OF COMMERCE	426.4	-	-	770.00	770.00	770.00
ST HELENA CHAMBER OF COMMERCE	426.4	-	_	2,500.00	2,500.00	2,500.00
STANISLAUS COUNTY FARM BUREAU	426.4	-	_	1,500.00	1,500.00	1,500.00
SUSTAINABILITY INC	426.5	_	-	3,140.24	3,140.24	
	921.0 930.2	9,048.92 3,096.85	3,512.05 1,201.94	-	12,560.97 4,298.79	20,000.00
TAFT DISTRICT CHAMBER OF COMMERCE	426.4	-	-	1,400.00	1,400.00	1,400.00
TEHAMA COUNTY FARM BUREAU	426.4	_	-	150.00	150.00	150.00
TEMPLETON CHAMBER OF COMMERCE	426.4	_	-	175.00	175.00	175.00
THE ELITE SDVOB NETWORK	921.0	27,375.20	10,624.80	-	38,000.00	38,000.00
THE GREATER EUREKA CHAMBER OF COMMERCE	426.4	-	-	4,000.00	4.000.00	4,000.00
THE INGAA FOUNDATION INC	850.0	-	3,834.00	4,000.00	3,834.00	.,000.00
	861.0 870.0	-	3,816.00 10,374.75	-	3,816.00 10,374.75	
	885.0	-	4,475.25	-	4,475.25	22,500.00
THE ROTARY CLUB OF FRESNO ROTARY INTERNATIONAL	426.4	-	-	261.50	261.50	261.50
TRACY CHAMBER OF COMMERCE	426.4	-	-	609.00	609.00	609.00
TULARE COUNTY FARM BUREAU	426.4	-	-	300.00	300.00	300.00
TULARE KINGS HISPANIC CHAMBER OF COMMERCE	426.4	-	-	500.00	500.00	500.00

12,887,010.18

PACIFIC GAS AND ELECTRIC COMPANY DUES FOR THE YEAR ENDED DECEMBER 31, 2016

NAME	ACCOUNT	ELECTRIC AMOUNT (\$)	GAS AMOUNT (\$)	COMMON AMOUNT (\$)	TOTAL AMOUNT (\$)	VENDOR AMOUNT (\$)
TUOLUMNE COUNTY CHAMBER OF COMMERCE	426.4	-	-	330.00	330.00	330.00
TURLOCK CHAMBER OF COMMERCE	426.4	-	-	550.00	550.00	550.00
U S CONFERENCE OF MAYORS	426.4	-	-	18,000.00	18,000.00	18,000.00
UC REGENTS CALIFORNIA INSTITUTE ENERGY ENVIRON	908.0	41,000.00	9,000.00	-	50,000.00	50,000.00
UTILITIES SERVICE ALLIANCE INC	517.0 528.0	13,935.04 8,205.15	-	-	13,935.04 8,205.15	22,140.19
UTILITY VARIABLE-GENERATION INTEGRATION GROUP	557.0	7,500.00	-	-	7,500.00	7,500.00
VACAVILLE CHAMBER OF COMMERCE	426.4	-	-	3,500.00	3,500.00	3,500.00
VALLEJO BLACK CHAMBER OF COMMERCE	426.4	-	-	500.00	500.00	500.00
VALLEJO CHAMBER OF COMMERCE	426.4	-	-	3,000.00	3,000.00	3,000.00
VIADATA LP	859.0 880.0	- -	5,871.60 10,904.40	- -	5,871.60 10,904.40	16,776.00
WALNUT CREEK CHAMBER OF COMMERCE	426.4	-	-	6,500.00	6,500.00	6,500.00
WEST SACRAMENTO CHAMBER OF COMMERCE	426.4	-	-	7,500.00	7,500.00	7,500.00
WESTERN ENERGY INSTITUTE	426.5 921.0	47,751.50	18,533.20	255.81	255.81 66,284.70	66,540.51
WESTERN LAMPAC	921.0	1,440.80	559.20	-	2,000.00	2,000.00
WILLIAM H BERKMEIER UTILITY PENSION FUND STUDY GROUP	921.0	2,971.65	1,153.35	-	4,125.00	4,125.00
WILLITS CHAMBER OF COMMERCE	426.4	-	-	900.00	900.00	900.00
WILLOWS AREA CHAMBER OF COMMERCE	426.4	-	-	175.00	175.00	175.00
WINDSOR CHAMBER OF COMMERCE	426.4	-	-	1,685.00	1,685.00	1,685.00
WINTERS DISTRICT CHAMBER OF COMMERCE	426.4	-	-	135.00	135.00	135.00
WIRES	566.0	70,000.00	-	-	70,000.00	70,000.00
WOODLAND CHAMBER OF COMMERCE	426.4 912.0	1,850.00	650.00	855.00	855.00 2,500.00	3,355.00
YOLO COUNTY FARM BUREAU EDUCATION CORPORATION	426.4	-	-	175.00	175.00	175.00
YOUNTVILLE CHAMBER OF COMMERCE	426.4	-	-	1,664.00	1,664.00	1,664.00
YUBA SUTTER CHAMBER OF COMMERCE	426.4	-	-	3,800.00	3,800.00	3,800.00
YUBA SUTTER FARM BUREAU FUND FOR AG EDUCATION	426.4	-	-	250.00	250.00	250.00
VENDOR DUES						11,858,124.81
DUES PURCHASED BY EMPLOYEES						1 028 885.37

TOTAL DUES**

 $\ensuremath{^{*}}$ Costs charged to some departments are spread to various FERC accounts.

^{**} Dues include items such as, but not limited to, association and club dues, professional certifications, and memberships.

NAME AIR CONDITIONING HEATING & REFRIGERATION INSTITUTE	ACCOUNT 908.0	ELECTRIC AMOUNT (\$) 4,100.00	GAS AMOUNT (\$) 900.00	COMMON AMOUNT (\$)	ACCOUNT AMOUNT (\$) 5,000.00	VENDOR AMOUNT (\$) 5,000.00
ALM MEDIA LLC THE RECORDER	426.5	4,100.00	700.00	52.45	52.45	5,000.00
ALM MEDIA LEC THE RECORDER	908.0	13.31	2.92	-	16.23	
	921.0 930.2	9,899.01 111.05	3,841.97 43.10	-	13,740.98 154.15	13,963.81
AMEREX BROKERS LLC	557.0	31,200.00	-	-	31,200.00	31,200.00
BLOOMBERG FINANCE LP	426.4	=	=	15,085.19	15,085.19	
	426.5 557.0	28,034.44	- -	1,952.93	1,952.93 28,034.44	
	921.0 930.2	14,877.18 9,076.15	5,774.09 3,522.61		20,651.27 12,598.76	78,322.59
CALIFORNIA POLITICAL WEEK	426.4		=	49.62	49.62	
	921.0	0.27	0.11	=	0.38	50.00
CALIFORNIA WORKERS COMPENSATION REPORTER INC	426.5 908.0	0.26	0.06	1.25	1.25 0.32	
	921.0 930.2	300.49 0.86	116.62 0.33	-	417.11 1.19	419.87
CANADIAN ENTERDATA LED			0.33	-		
CANADIAN ENERDATA LTD	557.0	6,595.00	-		6,595.00	6,595.00
CCH INCORPORATED	426.5 908.0	33.92	7.45	164.70	164.70 41.37	
	921.0 930.2	43,704.23 918.29	16,962.40 356.42	-	60,666.63 1,274.71	62,147.41
CHARTWELL INC THE UTILITY INFORMATION SOURCE	903.0	15,617.25	12,777.75	-	28,395.00	28,395.00
COLUMBIA BOOKS INC	426.4	-	-	166.30	166.30	
	426.5 921.0	144.66	56.14	31.90	31.90 200.80	399.00
COMPUTERSHARE INC	921.0	3,241.80	1,258.20	_	4,500.00	4,500.00
CONCENTRIC ENERGY PUBLICATIONS	426.5	3,241.00	1,270.20	3.59	3.59	.,
CONCERNING ENLANGT CODECATIONS	908.0	1.66	0.36	-	2.02	
	921.0 930.2	1,578.96 1.85	612.82 0.71	-	2,191.78 2.56	2,199.95
COURTHOUSE NEWS SERVICE	426.5	-	=	10.92	10.92	
	908.0 921.0	2.93 2,800.37	0.64 1,086.88	-	3.57 3,887.25	
	930.2	16.86	6.53	-	23.39	3,925.13
DAILY JOURNAL CORPORATION CALIFORNIA NEWSPAPER GROUP	426.5 908.0	2.39	0.53	5.15	5.15 2.92	
	921.0 930.2	2,263.51 2.65	878.51 1.03	-	3,142.02 3.68	3,153.77
DEBORAH ZIOLKOWSKI Z ACCOUNTANCY		2,573.53	998.83	-	3,572.36	3,133.77
DEBURAH ZIOLKOWSKI Z ACCOUNTANC I	921.0 930.2	2,573.53 19.91	7.73	- -	27.64	3,600.00
DENALI GROUP INC	921.0	21,612.00	8,388.00	-	30,000.00	30,000.00
DEPARTMENT OF CONSUMER AFFAIRS BUREAU OF ELECTRONIC AND APPLIANCE	870.0	-	461.14	-	461.14	
	885.0	-	198.86	-	198.86	660.00
DOW JONES & COMPANY INC	426.5 908.0	4.26	0.94	10.26	10.26 5.20	
	921.0 930.2	3,424.40 22.28	1,329.06 8.64		4,753.46 30.92	4,799.84
E SOURCE COMPANIES LLC	903.0	52,035.50	42,574.50	-	94,610.00	
	908.0 921.0	17,500.00 26,049.66	10,110.34	- -	17,500.00 36,160.00	148,270.00
EBSCO	908.0	2,805.97	615.94		3,421.91	3,421.91
ENERGY INTELLIGENCE GROUP INC	557.0	9,316.41	013.54	_	9,316.41	3,121.71
EVEROT EVELLEDENCE OROOT INC	903.0 908.0	53.79 19.80	-	-	53.79 19.80	9,390.00
						9,390.00
ENVIRONMENT & ENERGY PUBLISHING LLC	426.4 426.5	-	-	2,430.20 913.24	2,430.20 913.24	
	908.0 921.0	5.81 11,723.08	1.28 4,549.93	= =	7.09 16,273.01	
	930.2	5,476.10	2,125.38	-	7,601.48	27,225.02
EP EXECUTIVE PRESS INC	426.5 908.0	24.13	5.30	18.10	18.10 29.43	
	921.0 930.2	14,429.95 195.87	5,600.52 76.02	- -	20,030.47 271.89	20,349.89
GLJ ENERGY PUBLICATIONS INC	859.0	=	1,400.00		1,400.00	1,400.00
IHS GLOBAL INC	524.0	37,783.99	1,400.00		37,783.99	1,400.00
Ino GLOBAL INC	930.2	1,124.68	436.51	-	1,561.19	39,345.18
INSIDE WASHINGTON PUBLISHERS LLC BEN FRANKLIN STATION	921.0	1,113.02	431.98	-	1,545.00	1,545.00
INSTANT TRANSACTIONS CORPORATION	426.5		5.2	13.83	13.83	
	908.0 921.0	3.02 3,256.12	0.67 1,263.74	-	3.69 4,519.86	
	930.2	16.04	6.23	=	22.27	4,559.65
INTELLIGENCE PRESS INC	426.5 908.0	2.04	0.45	4.41	4.41 2.49	
	921.0 930.2	1,937.09 2.27	751.82 0.88	-	2,688.91 3.15	2,698.96
INTELLIGIZE INC	426.5	-	-	24.66	24.66	
	908.0 921.0	11.57 10,834.54	2.54 4,205.07		14.11 15,039.61	
	930.2	12.69	4,203.07	= =	17.61	15,095.99
INTERACTIVE DATA	557.0	51,812.00	-	-	51,812.00	04 222 02
	807.5	-	42,510.00	-	42,510.00	94,322.00
ISS CORPORATE SERVICES RISK METRICS MSCI	426.5 908.0	12.28	2.69	80.04	80.04 14.97	
	921.0 930.2	28,233.34 9.88	10,957.86 3.84	-	39,191.20 13.72	39,299.93
JAMES LONGTIN LOCAL GOVERNMENT PUBLICATIONS	426.5	-	-	0.48	0.48	
	908.0 921.0	0.01 85.01	32.99	-	0.01 118.00	
	930.2	0.06	0.02	-	0.08	118.57

NAME	ACCOUNT	ELECTRIC AMOUNT (\$)	GAS AMOUNT (\$)	COMMON AMOUNT (\$)	ACCOUNT AMOUNT (\$)	VENDOR AMOUNT (\$)
JD POWER & ASSOCIATES MCGRAW HILL FINANCIAL	921.0	191,266.20	74,233.80	-	265,500.00	265,500.00
LEXIS NEXIS RISK SOLUTIONS BUREAU	921.0	7,709.74	2,992.26	-	10,702.00	10,702.00
MARTINDALE LLC MARTINDALE HUBBELL	426.5	=	-	9.24	9.24	
	908.0 921.0	7.41 4,987.51	1.62 1,935.73	-	9.03 6,923.24	
	930.2	42.21	16.38	-	58.59	7,000.10
MATTHEW BENDER & COMPANY INC	426.5 908.0	76.14	16.72	235.43	235.43 92.86	
	921.0	67,286.07	26,114.92	-	93,400.99	0.1.120.15
	930.2	497.70	193.17	-	690.87	94,420.15
MCDERMOTT WILL & EMERY LLP	921.0 930.2	3,577.23 24.77	1,388.39 9.61	-	4,965.62 34.38	5,000.00
OPTIMIZELY INC	921.0	40,177.23	15,593.49	-	55,770.72	55,770.72
PIPELINE ASSOCIATION FOR PUBLIC AWARENESS	863.0	=	50,800.00	=	50,800.00	50,800.00
POLITICO LLC	426.4	_	-	9,027.56	9,027.56	
rollineo lle	426.5	-	-	1,978.89	1,978.89	22.045.22
	921.0	9,249.12	3,589.75	-	12,838.87	23,845.32
POWER ADVOCATE INC	426.4 426.5	= =	-	0.03 0.66	0.03 0.66	
	502.0 512.0	0.43 10.30	-	-	0.43 10.30	
	513.0 514.0	167.69 7.18	-	-	167.69 7.18	
	519.0 524.0	1.94 2.96	-	-	1.94 2.96	
	529.0	0.01	-	-	0.01	
	530.0 531.0	0.54 0.44	-	- -	0.54 0.44	
	532.0 536.0	0.12 1.86	- -	- -	0.12 1.86	
	537.0 538.0	1.54 4.09	=	-	1.54 4.09	
	539.0	15,766.54	-	-	15,766.54	
	542.0 543.0	13.24 14.59	-	-	13.24 14.59	
	544.0 545.0	37.01 3.12	-	= -	37.01 3.12	
	548.0 549.0	35.23 15,142.49	-	-	35.23 15,142.49	
	552.0	0.28	-	-	0.28	
	553.0 554.0	52.88 0.80	= =	-	52.88 0.80	
	557.0 561.2	0.02 0.22	-	-	0.02 0.22	
	562.0 563.0	22.55 0.50	-	-	22.55 0.50	
	566.0 569.0	11,851.89 2.91	-	-	11,851.89 2.91	
	570.0	51.39	-	-	51.39	
	571.0 572.0	88.02 6.07	-	- -	88.02 6.07	
	582.0 583.0	0.02 1.79	-	-	0.02 1.79	
	584.0 586.0	24.00 9.97	-		24.00 9.97	
	588.0	40,348.95	-	-	40,348.95	
	592.0 593.0	59.67 18.49	-	-	59.67 18.49	
	594.0 595.0	180.55 2.49	-	- -	180.55 2.49	
	596.0 597.0	44.30 0.02	-	-	44.30 0.02	
	754.0 759.0	=	2.11 1.53	-	2.11 1.53	
	766.0	-	39.95	=	39.95	
	824.0 832.0	= =	1.42 26.46	-	1.42 26.46	
	834.0 837.0	= -	3.84 0.11	-	3.84 0.11	
	854.0 856.0	-	0.06 29.39	-	0.06 29.39	
	857.0 859.0	-	3.97 60,263.74	-	3.97 60,263.74	
	863.0	-	139.12	-	139.12	
	864.0 865.0	- -	57.47 47.05	-	57.47 47.05	
	867.0 874.0	-	0.50 0.40		0.50 0.40	
	878.0 879.0	-	0.02 0.53	- -	0.02 0.53	
	880.0 886.0	-	23,258.68 4.34	-	23,258.68 4.34	
	887.0	-	89.90	= =	89.90	
	889.0 890.0	-	35.45 4.93	- -	35.45 4.93	
	892.0 893.0	- -	7.95 0.06	- -	7.95 0.06	
	902.0 903.0	0.60 38.84	0.49 25.68	= =	1.09 64.52	
	908.0	81.55	24.93	-	106.48	
	910.0 912.0	1.73 0.01	1.42 10.89	-	3.15 10.90	
	921.0 930.2	56,807.16 33,103.49	22,047.86 12,848.06	= =	78,855.02 45,951.55	
	935.0	0.07	0.03	-	0.10	292,991.58
REGENTS OF THE UNIVERSITY OF CALIFORNIA (CEB)	426.5 908.0	9.66	2.13	31.68	31.68 11.79	
	921.0	6,061.19	2,352.45	-	8,413.64	9 525 10
	930.2	56.19	21.80	-	77.99	8,535.10
RELX INC	426.5 908.0	92.85	20.39	306.70	306.70 113.24	
	921.0 930.2	78,000.14 474.64	30,273.23 184.22	= -	108,273.37 658.86	109,352.17
C & D.C.I. ODAL MADVET INTELLICENCE INC		474.04		40.69		107,002.11
S & P GLOBAL MARKET INTELLIGENCE INC	426.5 517.0	135,383.36	-	43.57	43.57 135,383.36	
	528.0 908.0	79,715.72 8.07	1.77	- -	79,715.72 9.84	
	921.0 930.2	65,717.53 1,296.43	25,506.14 503.17	= =	91,223.67 1,799.60	308,175.76
					,	,

3,184,912.11

PACIFIC GAS AND ELECTRIC COMPANY SUBSCRIPTIONS FOR THE YEAR ENDED DECEMBER 31, 2016

NAME	ACCOUNT	ELECTRIC AMOUNT (\$)	GAS AMOUNT (\$)	COMMON AMOUNT (\$)	ACCOUNT AMOUNT (\$)	VENDOR AMOUNT (\$)
SAN FRANCISCO LAW LIBRARY	426.5	=	-	4.91	4.91	
	908.0	2.26	0.50	-	2.76	
	921.0 930.2	2,153.13 2.52	835.67 0.98	-	2,988.80 3.50	2,999.97
				=		
SNL FINANCIAL LC	936.0	88,750.00	36,250.00	-	125,000.00	125,000.00
STANDARD & POORS	557.0	16,540.00	-	=	16,540.00	16,540.00
STATE BAR OF CALIFORNIA	426.5	_	-	0.20	0.20	
	921.0	35.81	13.90	-	49.71	
	930.2	0.02	0.01	=	0.03	49.94
SUPER DERIVATIVES INC	557.0	38,000.00		-	38,000.00	
	807.5		18,000.00	-	18,000.00	56,000.00
TAX ANALYSTS	921.0	1,507.06	584.91	_	2,091.97	
	930.2	12.99	5.04	-	18.03	2,110.00
TEALIUM INC	921.0	47,546.40	18,453.60	-	66,000.00	66,000.00
TFS ENERGY FUTURES LLC	557.0	8,400.00	-	=	8,400.00	8,400.00
THE BUREAU OF NATIONAL AFFAIRS INC	426.4	-	-	0.83	0.83	
	426.5	-	-	151.46	151.46	
	908.0 921.0	30.52 58.295.32	6.71 22.625.45	-	37.23 80,920.77	
	930.2	38,293.32 169.27	22,025.45 65.68	=	234.95	81,345.24
		109.27	03.08			61,343.24
THE SACKETT GROUP INC	426.5	-	-	6.54	6.54	
	908.0	3.07	0.68	-	3.75	
	921.0 930.2	2,870.84 3.36	1,114.23 1.30	=	3,985.07 4.66	4,000.02
THE SACRAMENTO BEE PAYMENT PROCESSING CENTER	426.4	-	-	199.68	199.68	200.25
	921.0	143.85	55.83	-	199.68	399.36
THOMSON REUTERS MARKETS LLC	557.0	3,090.00	-	-	3,090.00	3,090.00
THOMSON REUTERS TAX & ACCOUNTING INC	426.5	_	_	15.73	15.73	
	539.0	6.02	-	-	6.02	
	557.0	0.18		-	0.18	
	566.0	3.30	-	-	3.30	
	570.0	0.16	-	=	0.16	
	571.0	0.24	-	-	0.24	
	588.0 824.0	1.88	1.09	•	1.88 1.09	
	856.0	_	1.27	-	1.27	
	859.0	-	0.52		0.52	
	863.0	-	0.90	-	0.90	
	867.0	-	0.32	-	0.32	
	908.0	4.97	1.09	-	6.06	
	921.0	24,802.62	9,626.36	-	34,428.98	
	930.2 935.0	134.83 0.06	52.34 0.02	-	187.17 0.08	34,653.90
THO MOON HEAT	10.5			0.47.50	0.45.50	
THOMSON WEST	426.5 908.0	307.02	67.39	947.53	947.53 374.41	
	908.0	246,190.88	95,551.05	-	341,741.93	
	930.2	1,827.12	709.13	-	2,536.25	345,600.12
TROUTMAN SANDERS LLP	921.0	2,262.66	878.17	_	3,140.83	
THOU THE COLUMN ELECTION OF THE COLUMN ELECTI	930.2	582.95	226.24	-	809.19	3,950.02
TULLETT PREBON AMERICAS CORP	557.0	18,000.00	-	_	18,000.00	18,000.00
US BANK	921.0	2,251.24	873.76	-	3,125.00	3,125.00
WHITMAN REQUARDT & ASSOC LLP	921.0	409.19	158.81	=	568.00	568.00
WSI CORPORATION	859.0	-	24,000.00	-	24,000.00	24,000.00
VENDOR SUBSCRIPTIONS						2,714,297.94
SUBSCRIPTIONS PURCHASED BY EMPLOYEES						470,614.17
DODOCKII TOTO I CICHIDED DI ENILEOTEED					_	470,014.17

 $[\]ensuremath{^{*}}$ Costs charged to some departments are spread to various FERC accounts.

TOTAL SUBSCRIPTIONS**

 $[\]ensuremath{^{**}}$ Subscriptions include items such as, but not limited to, online and print publications.

CHARITABLE ORGANIZATION	UTILITY (\$)	FOUNDATION* (\$)	TOTAL (\$)
10,000 DEGREES	5,000 00		5,000 00
101 ENTERPRISES FOUNDATION	2,500 00		2,500 00
15TH DISTRICT AGRICULTURAL ASSOCIATION, KERN COUNTY FAIR	8,000 00		8,000 00
37TH DISTRICT AGRICULTURAL ASSOCIATION-SANTA MARIA FAIRPARK	3,800 00		3,800 00
4 H FOUNDATION OF SONOMA COUNTY	2,500 00		2,500 00
826 VALENCIA		2,500 00	2,500 00
A TOUCH OF UNDERSTANDING INC	4 000 00	1,000 00	1,000 00
ABODE SERVICES	4,000 00		4,000 00
ACTION COUNCIL OF MONTEREY COUNTY INC ACTIVE BAKERSFIELD ALLIANCE	2,000 00	1,000 00	2,000 00 1,000 00
AFRICAN AMERICAN CHAMBER OF SAN JOAQUIN FOUNDATION		3,000 00	3,000 00
AFRICAN AMERICAN NETWORK OF KERN COUNTY, INC		5,000 00	5,000 00
AGAPE VILLAGES INC	5,000 00		5,000 00
AGLANTIS	3,750 00	3,750 00	7,500 00
AIDS WALK SAN FRANCISCO FOUNDATION		5,000 00	5,000 00
AIM HIGH FOR HIGH SCHOOL	10,000,00	10,000 00	10,000 00
ALAMEDA COUNTY COMMUNITY FOOD BANK	10,000 00	5,000 00	15,000 00 2,000 00
ALAMEDA MEALS ON WHEELS ALISA ANN RUCH CALIFORNIA BURN FOUNDATION	2,000 00 1,000 00		1,000 00
ALIVE & FREE-OMEGA BOYS CLUB OF SAN FRANCISCO	5,000 00		5,000 00
ALMADEN VALLEY WOMANS CLUB	1,000 00		1,000 00
ALONZO KING LINES BALLET	10,000 00		10,000 00
ALTACAL AUDUBON SOCIETY INC		1,000 00	1,000 00
ALZHEIMERS DISEASE AND RELATED DISORDERS ASSOCIATION INC	2,500 00		2,500 00
ALZHEIMERS DISEASE ASSOCIATION OF KERN COUNTY INC	2,500 00		2,500 00
AMAZING SURF ADVENTURES	5,000 00	2 500 00	5,000 00
AMERICAN ASSOCIATION OF BLACKS IN ENERGY AMERICAN ASSOCIATION OF BLACKS IN ENERGY OF SOUTHERN CALIFORNIA	3,000 00	2,500 00 8,000 00	2,500 00 11,000 00
AMERICAN ASSOCIATION OF BLACKS IN ENERGY OF SOUTHERN CALIFORNIA AMERICAN ASSOCIATION OF LATINO ENGINEERS AND SCIENTISTS	10,000 00	0,000 00	10,000 00
AMERICAN CANCER SOCIETY INC	12,000 00	1,000 00	13,000 00
AMERICAN CONSERVATORY THEATER	25,000 00	50,000 00	75,000 00
AMERICAN GAS FOUNDATION	10,000 00		10,000 00
AMERICAN HEART ASSOCIATION INC	17,500 00	2,000 00	19,500 00
AMERICAN INDIAN CHAMBER SCHOLARSHIP FUND	3,000 00	9,000 00	12,000 00
AMERICAN INSTITUTE OF CHEMICAL ENGINEERS	2 500 00	10,000 00	10,000 00
AMERICAN LEADERSHIP FORUM - MOUNTAIN VALLEY CHAPTER AMERICAN LEADERSHIP FORUM - SILICON VALLEY	2,500 00	6,000,00	2,500 00
AMERICAN LEBANESE SYRIAN ASSOC CHAR INC		6,000 00 5,000 00	6,000 00 5,000 00
AMERICAN LUNG ASSOCIATION OF CALIFORNIA	15,000 00	3,000 00	15,000 00
AMERICAN NATIONAL RED CROSS	307,500 00	515,000 00	822,500 00
AMERICAN PUBLIC WORKS ASSOCIATION	3,000 00		3,000 00
AMERICAN RIVER PARKWAY FOUNDATION INCORPORATED	1,500 00		1,500 00
ANDREW J YOUNG FOUNDATION INC	2,500 00		2,500 00
ANEW AMERICA COMMUNITY CORPORATION		2,500 00	2,500 00
ANGLERS ANONYMOUS CENTRAL COAST ANIMAL ASSISTED HAPPINESS		1,000 00	1,000 00
ANTI-DEFAMATION LEAGUE	25,000 00	2,000 00	2,000 00 25,000 00
ANTIOCH ROTARY CLUB	1,000 00		1,000 00
APA HERITAGE FOUNDATION	5,500 00		5,500 00
ARCATA ECONOMIC DEVELOPMENT CORPORATION		1,000 00	1,000 00
AREA 4 AGENCY ON AGING	5,000 00		5,000 00
ARIZONA 4-H YOUTH FOUNDATION		1,000 00	1,000 00
ARMENIAN NATIONAL COMMITTEE WESTERN REGION	2,500 00		2,500 00
ART OF YOGA PROJECT ASIA SOCIETY	1,000 00 30,000 00		1,000 00 30,000 00
ASIAN AMERICAN EDUCATION INSTITUTE	27,500 00		27,500 00
ASIAN AMERICANS ADVANCING JUSTICE-ASIAN LAW CAUCUS	13,000 00		13,000 00
ASIAN AMERICANS FOR COMMUNITY INVOLVEMENT OF SANTA CLARA COUNTY	17,500 00	7,500 00	25,000 00
ASIAN AND PACIFIC ISLANDER AMERICAN VOTE INC	5,000 00		5,000 00
ASIAN ART MUSEUM OF SAN FRANCISCO	30,000 00	25,000 00	55,000 00
ASIAN BUSINESS INSTITUTE AND RESOURCE CENTER		5,000 00	5,000 00
ASIAN BUSINESS LEAGUE OF SAN FRANCISCO	2,500 00		2,500 00
ASIAN MEALTH SERVICES	7,500 00	4 000 00	7,500 00 4,000 00
ASIAN NEIGHBORHOOD DESIGN ASIAN PACIFIC AMERICAN INSTITUTE FOR CONGRESSIONAL STUDIES	10,000 00	4,000 00	10,000 00
ASIAN PACIFIC AMERICAN LEADERSHIP FOUNDATION	400,000 00		400,000 00
ASIAN PACIFIC FUND	30,000 00		30,000 00
ASIAN PACIFIC ISLANDER AMER PUBLIC AFFAIRS-COMM EDUCATION FOUNDATION		35,000 00	35,000 00
ASIAN PACIFIC ISLANDER CAPITOL ASSOCIATION	1,000 00		1,000 00
ASIAN PACIFIC ISLANDER LEGISLATIVE CAUCUS FOUNDATION	14,500 00		14,500 00
ASIAN PACIFIC YOUTH LEADERSHIP PROJECT	3,000 00		3,000 00
ASIAN UNION ELECTION COMMITTEE EDUCATION FUND ASIAN WEEK FOUNDATION	15,000 00		15,000 00 3,000 00
ASSOCIATION OF FUNDRAISING PROFESSIONALS/GOLDEN GATE CHAPTER	3,000 00 5,000 00		5,000 00
ASTRA SOCIETY INTERNATIONAL DBA ASTRA WOMEN'S BUSINESS ALLIANCE	1,000 00	4,000 00	5,000 00
ATASCADERO ECONOMIC FOUNDATION	6,000 00	,	6,000 00
AUBURN PLACER PERFORMING ARTS CENTER INCORPORATED	3,000 00		3,000 00
AUBURN ROTARY COMMUNITY FUND	1,000 00		1,000 00
AVILA BEACH CIVIC ASSOCIATION		2,500 00	2,500 00
AVILA BEACH COMMUNITY FOUNDATION	2.500.00	2,500 00	2,500 00
BAKERSFIELD ART FOUNDATION BAKERSFIELD CHRISTMAS DAD ADE COMMITTEE	2,500 00 1,300 00		2,500 00
BAKERSFIELD CHRISTMAS PARADE COMMITTEE BAKERSFIELD CITY SCHOOL DISTRICT EDUCATION FOUNDATION	1,300 00 500 00		1,300 00 500 00
BAKERSFIELD FIREFIGHTERS BURN FOUNDATION	500 00	2,000 00	2,000 00
BAKERSFIELD POLICE ACTIVITIES LEAGUE		2,000 00	2,000 00
BAKERSFIELD RESCUE MISSION	1,000 00		1,000 00
BAKERSFIELD SYMPHONY ORCHESTRA	2,000 00		2,000 00
BARSTOW UNIFIED SCHOOL DISTRICT		1,000 00	1,000 00
BAY AREA BLACK UNITED FUND, INC	1,000 00	£ 000 00	1,000 00
BAY AREA BUSINESS ROUNDTABLE BAY AREA COMMUNITY DESCRIPCES	2 500 00	5,000 00	5,000 00
BAY AREA COMMUNITY RESOURCES BAY AREA COUNCIL FOUNDATION	2,500 00 75,000 00	100,000 00	2,500 00 175,000 00
DATE AND A COUNCIL I CONDITION	75,000 00	100,000 00	175,000 00

CHARITABLE ORGANIZATION	UTILITY (\$)	FOUNDATION* (\$)	TOTAL (\$)
BAY AREA DISCOVERY MUSEUM	***	25,000 00	25,000 00
BAY FOUNDATION OF MORRO BAY CALIFORNIA SAN LUIS OBISPO COUNTY	3,000 00	,,,,,,	3,000 00
BAY NATURE INSTITUTE	2,000 00	500 00	2,500 00
BAY ORG		25,000 00	25,000 00
BAY SCHOLARS		10,000 00	10,000 00
BAYMEC COMMUNITY FOUNDATION		1,000 00	1,000 00
BAYVIEW HUNTERS POINT CENTER FOR ARTS AND TECHNOLOGY BEALE MILITARY LIAISON COUNCIL		30,000 00 1,000 00	30,000 00 1,000 00
BENICIA COMMUNITY ACTION COUNCIL	1,500 00	1,000 00	1,500 00
BERKELEY FILM FOUNDATION	2,000 00		2,000 00
BERNAL HEIGHTS NEIGHBORHOOD CENTER	1,500 00		1,500 00
BEST BUDDIES INTERNATIONAL, INC	25,000 00		25,000 00
BETHANY CHRISTIAN SERVICES	2,500 00		2,500 00
BETHANY SERVICES DBA BAKERSFIELD HOMELESS CENTER	2,000 00		2,000 00
BIG BROTHERS BIG SISTERS OF CENTRAL CALIFORNIA BIG BROTHERS BIG SISTERS OF EL DORADO COUNTY	5,000 00	1 000 00	5,000 00
BIG BROTHERS BIG SISTERS OF EL DORADO COUNTY BIG BROTHERS BIG SISTERS OF THE BAY AREA	2,500 00 3,000 00	1,000 00 1,000 00	3,500 00 4,000 00
BIKING FOR FUN INC	1,000 00	1,000 00	1,000 00
BILLY DEFRANK LESBIAN AND GAY COMMUNITY CENTER	2,000 00		2,000 00
BIPARTISAN POLICY CENTER INC	70,000 00	30,000 00	100,000 00
BLACK YOUTH LEADERSHIP PROJECT	2,500 00		2,500 00
BLADE FOOTBALL CLUB	1,000 00		1,000 00
BLUE LINE ARTS	5,000 00		5,000 00
BLUE STAR MOTHERS OF AMERICA INC BOB MORETTI MEMORIAL SCHOLARSHIP FOUNDATION	5,000 00 10,000 00		5,000 00 10,000 00
BOOKER T WASHINGTON COMMUNITY SERVICE CENTER	5,000 00		5,000 00
BOYS & GIRLS CLUB OF EL DORADO COUNTY WESTERN SLOPE	5,000 00		5,000 00
BOYS & GIRLS CLUB OF LODI	3,500 00		3,500 00
BOYS & GIRLS CLUB OF MERCED	2,000 00	1,000 00	3,000 00
BOYS & GIRLS CLUB OF PLACER COUNTY	2,500 00		2,500 00
BOYS & GIRLS CLUB OF SANTA CRUZ	2,000 00		2,000 00
BOYS & GIRLS CLUB OF TRACY INC	10,000,00	5,000 00	5,000 00
BOYS & GIRLS CLUBS OF BAKERSFIELD KERN COUNTY BOYS & GIRLS CLUBS OF CENTRAL SONOMA COUNTY	10,000 00 7,500 00	207,724 00	217,724 00 7,500 00
BOYS & GIRLS CLUBS OF FRESNO COUNTY	186,250 00	349,323 00	535,573 00
BOYS & GIRLS CLUBS OF GREATER SACRAMENTO, INC	5,000 00	204,500 00	209,500 00
BOYS & GIRLS CLUBS OF GREATER SCOTTSDALE	3,000 00	1,000 00	1,000 00
BOYS & GIRLS CLUBS OF MARIN AND SOUTHERN SONOMA COUNTIES	7,500 00		7,500 00
BOYS & GIRLS CLUBS OF NAPA VALLEY	5,000 00		5,000 00
BOYS & GIRLS CLUBS OF OAKLAND INC		2,500 00	2,500 00
BOYS & GIRLS CLUBS OF SAN FRANCISCO	10,000 00	5,000 00	15,000 00
BOYS & GIRLS CLUBS OF THE NORTH VALLEY	5,000 00	5 000 00	5,000 00
BOYS AND GIRLS CLUB OF MANTECA BRAVA! FOR WOMEN IN THE ARTS	10,000 00	5,000 00	5,000 00 10,000 00
BRITISH BENEVOLENT SOCIETY OF CALIFORNIA INC	3,500 00		3,500 00
BUENA VISTA MUSEUM OF NATURAL HISTORY INC	1,000 00		1,000 00
BUILDING OWNERS AND MANAGERS ASSOCIATION OF SAN FRANCISCO FOUNDATION		10,000 00	10,000 00
BUTTE AGRICULTURE FOUNDATION	5,000 00		5,000 00
BUTTE COLLEGE FOUNDATION	2,500 00	6,000 00	8,500 00
BUTTE LITERACY COUNCIL		1,000 00	1,000 00
BYRON UNION SCHOOL DISTRICT		5,000 00	5,000 00
CABRILLO COLLEGE FOUNDATION CAL POLY CORPORATION	15,000 00	1,500 00	1,500 00 15,000 00
CAL STATE EAST BAY EDUCATIONAL FOUNDATION	15,000 00	30,004 00	30,004 00
CALAVERAS COMMUNITY FOUNDATION		5,000 00	5,000 00
CALAVERAS FOOTHILLS FIRE SAFE COUNCIL		1,500 00	1,500 00
CALIFORNIA ACADEMY OF SCIENCES	25,000 00	320,000 00	345,000 00
CALIFORNIA ARMENIAN LEGISLATIVE CAUCUS	5,000 00		5,000 00
CALIFORNIA ASIAN PACIFIC CHAMBER OF COMMERCE FOUNDATION	47,000 00	10,000 00	57,000 00
CALIFORNIA ASSOCIATION FOR BILINGUAL EDUCATION CALIFORNIA ASSOCIATION OF SKILLS USA INC	20,000 00	1,500 00	1,500 00 20,000 00
CALIFORNIA BAR FOUNDATION	2,500 00	7,500 00	10,000 00
CALIFORNIA BLACK CHAMBER OF COMMERCE FOUNDATION	46,000 00	19,000 00	65,000 00
CALIFORNIA CAPITAL FINANCIAL DEVELOPMENT CORPORATION	1,500 00		1,500 00
CALIFORNIA CENTER	2,000 00		2,000 00
CALIFORNIA COAST COPS N KIDS INC		5,000 00	5,000 00
CALIFORNIA COMMUNITY BUILDERS INC	2 500 55	30,000 00	30,000 00
CALIFORNIA COUNCIL OF LAND TRUSTS CALIFORNIA COUNTIES FOUNDATION INC	2,500 00 80,000 00		2,500 00 80,000 00
CALIFORNIA COUNTIES FOUNDATION INC CALIFORNIA DRAGON BOAT ASSOCIATION	6,000 00	2,500 00	80,000 00
CALIFORNIA DVBE ALLIANCE	5,000 00	5,000 00	10,000 00
CALIFORNIA FILM INSTITUTE	22,500 00	,,,,,,,,,,,,,,,,,,,,,,,,,,,,,,,,,,,,,,,	22,500 00
CALIFORNIA FIRE FOUNDATION	41,000 00	134,000 00	175,000 00
CALIFORNIA FORWARD	25,000 00		25,000 00
CALIFORNIA FOUNDATION ON THE ENVIRONMENT AND THE ECONOMY	45,000 00	17.000 **	45,000 00
CALIFORNIA HISPANIC CHAMBERS OF COMMERCE FOUNDATION CALIFORNIA INITIALIZED ESCURIDATION INC.	48,000 00	17,000 00	65,000 00
CALIFORNIA INLAND FISHERIES FOUNDATION, INC CALIFORNIA INVASIVE PLANT COUNCIL	1,500 00 1,000 00	7,500 00 500 00	9,000 00 1,500 00
CALIFORNIA INVASIVE PLAIN COUNCIL CALIFORNIA LATINO CAPITOL ASSOCIATION FOUNDATION	1,000 00	1,000 00	1,000 00
CALIFORNIA LEAGUE OF CONSERVATION VOTERS, EDUCATION FUND	7,500 00	-,	7,500 00
CALIFORNIA LEGISLATIVE BLACK CAUCUS POLICY INSTITUTE	50,000 00		50,000 00
CALIFORNIA LIVING MUSEUM FOUNDATION	3,000 00		3,000 00
CALIFORNIA MID STATE HERITAGE FOUNDATION	15,500 00	4,500 00	20,000 00
CALIFORNIA NATIVE PLANT SOCIETY	1,000 00	500 00	1,500 00
CALIFORNIA NEVADA DISTRICT EXCHANGE CLUBS CHARITABLE FOUNDATION INC	10,000 00		10,000 00
CALIFORNIA PARENTING INSTITUTE CALIFORNIA PEACE OFFICERS MEMORIAL FOUNDATION INC	1,500 00 8,500 00		1,500 00 8,500 00
CALIFORNIA POLYTECHNIC STATE UNIVERSITY FOUNDATION	1,000 00	3,000 00	4,000 00
CALIFORNIA STATE PIPE TRADES SCHOLARSHIP FUND	4,000 00	-, 00	4,000 00
CALIFORNIA STATE UNIVERSITY FRESNO FOUNDATION	30,000 00	1,000 00	31,000 00
CALIFORNIA STATE UNIVERSITY, BAKERSFIELD FOUNDATION	11,300 00		11,300 00

CHARITABLE ORGANIZATION	UTILITY (\$)	FOUNDATION* (\$)	TOTAL (\$)
CALIFORNIA STATE UNIVERSITY, CHICO RESEARCH FOUNDATION	3,500 00		3,500 00
CALIFORNIA STATE UNIVERSITY, SACRAMENTO	2,500 00	11,200 00	13,700 00
CALIFORNIA STATE UNIVERSITY, STANISLAUS CALIFORNIA STATE UNIVESITY STANISLAUS FOUNDATION	2,000 00 2,500 00		2,000 00 2,500 00
CALIFORNIA STATE UNIVESH 1 STANISLAUS FOUNDATION CALIFORNIA STORM OF SACRAMENTO	5,000 00		5,000 00
CALIFORNIA TROUT	1,300 00	8,700 00	10,000 00
CALIFORNIA VETERANS ASSISTANCE FOUNDATION INC		5,000 00	5,000 00
CALIFORNIA VETERANS BENEFIT FUND CALIFORNIA WOMEN IN ENERGY	2,500 00 5,000 00		2,500 00 5,000 00
CALIFORNIA WOMEN IN ENERGY CALIFORNIA WOMEN LEAD	52,500 00		52,500 00
CAMERON PARK COMMUNITY FOUNDATION	5,000 00		5,000 00
CAMPTONVILLE COMMUNITY PARTNERSHIP		1,000 00	1,000 00
CANCER KIDS OF SAN JOAQUIN COUNTY INC CANCER PREVENTION INSTITUTE OF CALIFORNIA	2,500 00 10,000 00		2,500 00 10,000 00
CANINE COMPANIONS FOR INDEPENDENCE	2,000 00		2,000 00
CAPA COMMUNITY EDUCATION FUND	2,500 00		2,500 00
CARBON DISCLOSURE PROJECT NORTH AMERICA INC	20,000 00		20,000 00
CAREER TECHNICAL EDUCATION FOUNDATION SONOMA COUNTY CARUTHERS DISTRICT FAIR ASSOCIATION	1,000 00 500 00		1,000 00 500 00
CASA CIRCULO CULTURAL INC	6,000 00		6,000 00
CASA EL DORADO	4,500 00		4,500 00
CASA OF SAN MATEO COUNTY		1,500 00	1,500 00
CATHOLIC COUNCIL FOR THE SPANISH SPEAKING OF THE DIOCESE OF STOCKTON CCC FOUNDATION	13,500 00		13,500 00
CCC FOUNDATION CDF FIREFIGHTERS BENEVOLENT FOUNDATION	2,500 00 3,000 00	7,000 00	2,500 00 10,000 00
CENTER FOR AMERICAN PROGRESS	15,000 00	10,000 00	25,000 00
CENTER FOR COMMUNITY ADVOCACY	2,500 00		2,500 00
CENTER FOR EMPLOYMENT TRAINING	1 000 00	4,000 00	4,000 00
CENTER FOR ENERGY EFFICIENCY AND RENEWABLE TECHNOLOGIES CENTER FOR ENERGY WORKFORCE DEVELOPMENT	1,000 00 20,000 00	25,000 00	1,000 00 45,000 00
CENTER FOR FATHERS AND FAMILIES	15,000 00	25,500 00	15,000 00
CENTER FOR HUMAN DEVELOPMENT		1,000 00	1,000 00
CENTER FOR RESOURCE SOLUTIONS	51,500 00	1.000.00	51,500 00
CENTER FOR TRAINING AND CAREERS CENTER FOR VOLUNTEER AND NONPROFIT LEADERSHIP OF MARIN	17,990 00	1,000 00	1,000 00 17,990 00
CENTRAL CALIFORNIA ASIAN PACIFIC WOMEN	2,500 00		2,500 00
CENTRAL CALIFORNIA BASEBALL ACADEMY		2,000 00	2,000 00
CENTRAL CALIFORNIA INLAND FISHERIES KOKANEE AND SALMON FOUNDATIONS INC	1.000.00	2,500 00	2,500 00
CENTRAL CALIFORNIA JUNIOR ASIAN BASKETBALL ASSOCIATION CENTRAL CALIFORNIA LEGAL SERVICES, INC	1,000 00 2,500 00		1,000 00 2,500 00
CENTRAL CALIFORNIA WOMEN'S CONFERENCE	10,500 00		10,500 00
CENTRAL COAST AQUARIUM	5,000 00		5,000 00
CENTRAL COAST ECONOMIC FORECAST	10,000 00		10,000 00
CENTRAL COAST PARKINSON SUPPORT GROUP CENTRAL COAST VETERANS HELPING VETERANS	1,000 00 1,500 00		1,000 00 1,500 00
CENTRAL COAST VETERANS MEMORIAL MUSEUM	2,500 00		2,500 00
CENTRAL COAST VINEYARD TEAM	5,000 00	2,500 00	7,500 00
CENTRAL COAST WILDLIFE REHABILITATION GUILD		1,000 00	1,000 00
CENTRAL SIERRA HISTORICAL SOCIETY CENTRAL VALLEY COMMUNITY FOUNDATION	10,500 00	2,500 00	2,500 00 10,500 00
CENTRAL VALLEY OPPORTUNITY CENTER (CVOC)	10,500 00	35,000 00	35,000 00
CENTRO LATINO DE SAN FRANCISCO	5,000 00	,	5,000 00
CERES, INC	60,000 00	20,000 00	80,000 00
CESAR CHAVEZ FOUNDATION CHABOT SPACE & SCIENCE CENTER FOUNDATION	10,000 00 10,000 00	15,000 00	10,000 00 25,000 00
CHARITABLE FUND BENEFITTING GARDENA	1,000 00	15,000 00	1,000 00
CHICANA FOUNDATION OF NORTHERN CALIFORNIA		55,000 00	55,000 00
CHICANO LATINO YOUTH LEADERSHIP PROJECT, INC	2,500 00	2,500 00	5,000 00
CHILD ADVOCATES OF NEVADA COUNTY CHILDREN FIRST CAMPAIGN INC	2,450 00 2,500 00	2,450 00	4,900 00 2,500 00
CHILDREN OF SHELTERS	15,000 00		15,000 00
CHILDREN'S HOSPITAL FOUNDATION	5,800 00		5,800 00
CHILDRENS MUSEUM OF SONOMA COUNTY	2,500 00		2,500 00
CHILDRENS MUSEUM OF STOCKTON CHINATOWN COMMUNITY DEVELOPMENT CENTER	1,000 00 25,000 00		1,000 00 25,000 00
CHINA-U S ENERGY EFFICIENCY ALLIANCE	20,000 00	15,000 00	35,000 00
CHINESE AMERICAN ASSOCIATION OF SOLANO COUNTY	5,000 00	.,	5,000 00
CHINESE AMERICAN VOTER EDUCATION COMMITTEE	2,500 00		2,500 00
CHINESE CONSOLIDATED WOMENS ASSOCIATION CHINESE CULTURAL SOCIETY OF STOCKTON CORPORATION	2,000 00 5,000 00		2,000 00 5,000 00
CHINESE FOR AFFIRMATIVE ACTION	1,000 00		1,000 00
CHINESE HISTORICAL SOCIETY OF AMERICA	10,000 00		10,000 00
CHINESE HOSPITAL ASSOCIATION	50,000 00		50,000 00
CHINESE NEWCOMERS SERVICE CENTER CHP 11 99 FOUNDATION	2,000 00	15,000 00	15,000 00 2,000 00
CHRISTMAS IN THE PARK	24,500 00	4,500 00	29,000 00
CINEMA NAPA VALLEY	10,000 00		10,000 00
CITIZEN PATROL ASSOCIATION OF MADERA COUNTY INC	2,000 00	2.500 **	2,000 00
CITY OF AMERICAN CANYON CITY OF ANDERSON	5,000 00	2,500 00	2,500 00 5,000 00
CITY OF ARCATA	5,000 00	1,000 00	1,000 00
CITY OF ARVIN	2,000 00	,	2,000 00
CITY OF ATASCADERO		1,000 00	1,000 00
CITY OF CAPITOLA CITY OF CARMEL-BY-THE-SEA		1,000 00	1,000 00
CITY OF CARMEL-BY-THE-SEA CITY OF CHOWCHILLA		5,000 00 2,000 00	5,000 00 2,000 00
CITY OF CLOVIS	10,000 00	=,000 00	10,000 00
CITY OF COALINGA		2,500 00	2,500 00
CITY OF DALLY CITY	10,000 00	2 500 00	10,000 00
CITY OF DALY CITY CITY OF DAVIS		2,500 00 5,000 00	2,500 00 5,000 00
		-, 00	-, 00

CHARITABLE ORGANIZATION	UTILITY (\$)	FOUNDATION* (\$)	TOTAL (\$)
CITY OF EUREKA	2,500 00	4,500 00	7,000 00
CITY OF FORT BRAGG		2,000 00	2,000 00
CITY OF FREMONT		2,500 00	2,500 00
CITY OF FRESNO CITY OF FRESNO PARKS, AFTER-SCHOOL, RECREATION & COMMUNITY SERVICES (PARCS) DEPT	9,000 00	5,000 00	5,000 00 9,000 00
CITY OF GALT	2,000 00	2,500 00	2,500 00
CITY OF HAYWARD	2,000 00		2,000 00
CITY OF KING CITY	1,000 00	2,500 00	3,500 00
CITY OF LINCOLN CITY OF LODI	2,500 00		2,500 00
CITY OF MADERA	1,000 00 5,000 00		1,000 00 5,000 00
CITY OF MANTECA	8,000 00		8,000 00
CITY OF MCFARLAND	2,000 00		2,000 00
CITY OF MERCED	1 000 00	3,000 00	3,000 00
CITY OF MODESTO CITY OF MONTEREY	1,000 00	2,000 00	1,000 00 2,000 00
CITY OF NEWMAN		2,000 00	2,000 00
CITY OF OAKLEY	5,000 00		5,000 00
CITY OF PATTERSON		2,000 00	2,000 00
CITY OF POINT ARENA CITY OF RED BLUFF	2,500 00	2,100 00	2,500 00 2,100 00
CITY OF ROCKLIN		1,000 00	1,000 00
CITY OF SALINAS	15,500 00	-,	15,500 00
CITY OF SAN JOSE	3,750 00		3,750 00
CITY OF SAN LEANDRO	5,000 00		5,000 00
CITY OF SANTA CRUZ CITY OF SHAFTER	1,400 00 2,000 00		1,400 00 2,000 00
CITY OF SOUTH SAN FRANCISCO	1,500 00	1,500 00	3,000 00
CITY OF TAFT	2,000 00		2,000 00
CITY OF TURLOCK	5,000 00	5,000 00	10,000 00
CITY OF UKIAH CITY OF VACAVILLE	5,000 00	2.500.00	5,000 00
CITY OF WASCO	2,000 00	2,500 00	2,500 00 2,000 00
CITY OF WILLITS	2,000 00	2,500 00	2,500 00
CITY TEAM MINISTRIES	5,000 00		5,000 00
CITY YEAR, INC		2,500 00	2,500 00
CIVIC PRIDE CIVIL AIR PATROL	2,500 00	4 000 00	2,500 00 4,000 00
CLARKE HISTORICAL MUSEUM	5,000 00	4,000 00	5,000 00
CLIMATE ACTION RESERVE	5,000 00	15,000 00	20,000 00
CLIMATE RESOLVE	8,000 00		8,000 00
CLOVIS COMMUNITY FOUNDATION	1,000 00		1,000 00
CLOVIS EMERGENCY RESPONSE TEAM CLOVIS POLICE FOUNDATION	2,500 00	2,000 00	2,000 00 2,500 00
CLOVIS RODEO ASSOCIATION FOUNDATION	3,000 00		3,000 00
CLOVIS UNIFIED SCHOOL DISTRICT	-,	5,000 00	5,000 00
COALITION FOR CLEAN AIR	20,000 00		20,000 00
COASTAL WATERSHED COUNCIL	3,000 00	2 500 00	3,000 00
COLLECTIVE IMPACT COLLEGE IS REAL INC	5,000 00 5,000 00	2,500 00	7,500 00 5,000 00
COLUMBUS DAY CELEBRATION INC	2,500 00		2,500 00
COLUSA COUNTY LITERACY COUNCIL	2,000 00		2,000 00
COMMITTEE OF 100 INC	10,000 00		10,000 00
COMMITTEE TO ENCOURAGE CORPORATE PHILANTHROPY COMMUNITY ACTION PARTNERSHIP OF KERN	15,000 00	3,000 00	15,000 00 3,000 00
COMMUNITY ENERGY SERVICES CORPORATION	3,500 00	3,000 00	3,500 00
COMMUNITY ENRICHMENT ORGANIZATION- CEO	.,	5,000 00	5,000 00
COMMUNITY FAMILY GUIDANCE CENTER	2,500 00		2,500 00
COMMUNITY FOUNDATION OF ESTERO BAY INC	2,000,00	1,000 00	1,000 00
COMMUNITY FOUNDATION OF SAN BENITO COUNTY COMMUNITY FOUNDATION OF SAN JOAQUIN, INC	3,000 00 6,000 00		3,000 00 6,000 00
COMMUNITY FOUNDATION SONOMA COUNTY	25,000 00		25,000 00
COMMUNITY GATEPATH	4,500 00		4,500 00
COMMUNITY HOSPITAL OF CENTRAL CALIFORNIA FOUNDATION	5,000 00	1.500.00	5,000 00
COMMUNITY HOUSING IMPROVEMENT SYSTEMS AND PLANNING ASSOCIATION (CHISPA) COMMUNITY HOUSING OPPORTUNITIES CORPORATION		1,500 00 10,000 00	1,500 00 10,000 00
COMMUNITY HOUSING PARTNERSHIP	5,000 00	10,000 00	5,000 00
COMMUNITY HOUSING SONOMA COUNTY	7,500 00		7,500 00
COMMUNITY INITIATIVES	30,000 00		30,000 00
COMMUNITY LINK INCORPORATED COMMUNITY OF CARING MONTEREY PENINSULA, INC	1,000 00	1,500 00	1,500 00 1,000 00
COMMUNITY RECOVERY RESOURCES	5,000 00		5,000 00
COMMUNITY RESOURCES FOR CHILDREN	2,500 00		2,500 00
COMMUNITY RESOURCES FOR SCIENCE	1,000 00		1,000 00
COMMUNITY SERVICES AGENCY	1,000 00		1,000 00
COMMUNITY YOUTH CENTER- SF CONCERTS4CHARITY INC	80,000 00 2,000 00		80,000 00 2,000 00
CONGRESS OF CALIFORNIA SENIORS EDUCATION & RESEARCH FUND	2,000 00	25,000 00	25,000 00
CONGRESSIONAL BLACK CAUCUS FOUNDATION, INC	20,000 00	15,000 00	35,000 00
CONGRESSIONAL HISPANIC CAUCUS INSTITUTE, INC	70,000 00	15,000 00	85,000 00
CONGRESSIONAL HISPANIC LEADERSHIP INSTITUTE INC	20,000 00	10,000 00	30,000 00
CONGRESSIONAL HOCKEY CHALLENGE CONNOLLY RANCH EDUCATION CENTER	5,000 00 2,500 00		5,000 00 2,500 00
CONNOLLY RANCH EDUCATION CENTER CONSERVATION LANDS FOUNDATION	35,000 00		35,000 00
CONSUMER FEDERATION OF AMERICA	2,500 00		2,500 00
CONTEMPORARY JEWISH MUSEUM	30,000 00		30,000 00
CONTRA COSTA CRISIS CENTER	10,000,00	2,500 00	2,500 00
CONTRA COSTA CRISIS CENTER CORCORAN JOINT UNIFIED SCHOOL DISTRICT	10,000 00 1,000 00		10,000 00 1,000 00
CORDOVA COMMUNITY COUNCIL FOUNDATION	3,000 00		3,000 00
CORO NORTHERN CALIFORNIA	15,000 00		15,000 00

CHARITABLE ORGANIZATION	UTILITY (\$)	FOUNDATION* (\$)	TOTAL (\$)
CORPORATE RESPONSIBILITY ASSOCIATION, INC	5,000 00		5,000 00
CORPORATION OF THE FINE ARTS MUSEUMS	25,000 00		25,000 00
COUNTY OF ALAMEDA COUNTY OF HUMBOLDT SUPERINTENDENT OF SCHOOLS SOUTH BAY UNION SCHOOL DISTRICT	2,500 00	5,000 00 5,000 00	7,500 00 5,000 00
COUNTY OF HUMBOLD'S SUPERINTENDENT OF SCHOOLS SOUTH BAT UNION SCHOOL DISTRICT		2,000 00	2,000 00
COUNTY OF KINGS	2,500 00		2,500 00
COUNTY OF LAKE	5,000 00		5,000 00
COUNTY OF MARIPOSA COUNTY OF MERCED	1,600 00 3,000 00	3,400 00	5,000 00 3,000 00
COUNTY OF MONTEREY, OFFICE OF EMERGENCY SERVICES	3,000 00	2,000 00	2,000 00
COUNTY OF SAN LUIS OBISPO		2,500 00	2,500 00
COUNTY OF SAN MATEO		7,000 00	7,000 00
COUNTY OF SANTA CLARA COUNTY OF SOLANO	1,000 00	2,000 00	1,000 00 2,000 00
COURAGE WORLDWIDE INC	2,000 00	2,000 00	2,000 00
COURT APPOINTED SPECIAL ADVOCATES OF FRESNO & MADERA COUNTY	3,000 00		3,000 00
COURT APPOINTED SPECIAL ADVOCATES OF MERCED COUNTY (CASA)	5,000 00	10.000.00	5,000 00
COURT APPOINTED SPECIAL ADVOCATES OF SAN LUIS OPISBO COUNTY INC COURT APPOINTED SPECIAL ADVOCATES OF SANTA CRUZ COUNTY	1,500 00	10,000 00	10,000 00 1,500 00
COURT APPOINTED SPECIAL REPRESENTATIVE PROGRAM INC	5,000 00		5,000 00
CRAFT COMMUNITY CARE CENTER INC	2,500 00		2,500 00
CREATIVITY EXPLORED	2,500 00		2,500 00
CUESTA COLLEGE FOUNDATION CULINARY INSTITUTE OF AMERICA	20,000 00 25,000 00		20,000 00 25,000 00
CULTURAL COMMITTEE OF SALINAS	25,000 00	1,000 00	1,000 00
CULTURED PEARLS FOUNDATION INC		2,000 00	2,000 00
CUPERTINO ROTARY ENDOWMENT FOUNDATION	3,625 00	1,375 00	5,000 00
CURIODYSSEY CYPRESS MANDELA TRAINING CENTER. INC		2,500 00 10,000 00	2,500 00 10,000 00
CYSTIC FIBROSIS FOUNDATION HEADQUARTERS		1,000 00	1,000 00
DALY CITY POLICE ATHLETIC LEAGUE	2,500 00		2,500 00
DANA ADOBE NIPOMO AMIGOS INC	2 500 00	1,000 00	1,000 00
DAVIS ODD FELLOWS HELPING HANDS INC DELL-ARTE INC	2,500 00 5,000 00		2,500 00 5,000 00
DELTA REGIONAL FOUNDATION	5,000 00	1,500 00	1,500 00
DESERT MANNA MINISTRIES INC		1,000 00	1,000 00
DESTINATION ANGELS CAMP DEVELOPMENT CORPORATION PLACE OF A GIVEN GROUP	3,000 00		3,000 00
DIABLO BLACK MENS GROUP DIABLO VALLEY COLLEGE FOUNDATION	2,000 00 5,000 00	10,000 00	2,000 00 15,000 00
DIABLO VALLEY VETERANS FOUNDATION	2,000 00	10,000 00	2,000 00
DIENTES COMMUNITY DENTAL CARE	2,500 00		2,500 00
DIGITAL NEST	2,500 00		2,500 00
DIGNITY HEALTH FOUNDATION DISABILITY RIGHTS EDUCATION AND DEFENSE FUND, INC	25,000 00	5,000 00	25,000 00 5,000 00
DISTRICT OF COLUMBIA BUSINESS LEADERSHIP NETWORK	5,000 00	2,000	5,000 00
DOLORES C HUERTA FOUNDATION	10,000 00		10,000 00
DOLORES STREET COMMUNITY SERVICES DOMINICAN SANTA CRUZ HOSPITAL FOUNDATION	8,000 00	1,000 00 1,000 00	1,000 00 9,000 00
DOMINICAN SANTA CRUZ HOSPITAL FOUNDATION DON'T TRASH ME	5,000 00	1,000 00	5,000 00
DOS PALOS YOUTH BASEBALL	5,000 00		5,000 00
DOWN SYNDROME ASSOCIATION NORTH BAY	1,200 00		1,200 00
DOWNTOWN AND COMMUNITY PARTNERSHIP INC DOWNTOWN BAKERSFIELD DEVELOPMENT CORPORATION	7,500 00 5,000 00		7,500 00 5,000 00
DOWNTOWN BAREASTIELD DEVELOPMENT CORPORATION DOWNTOWN STREETS TEAM	3,000 00	2,000 00	2,000 00
DOWNTOWN THEATRE FOUNDATION FOR THE ARTS		4,000 00	4,000 00
DPRIMERAMANO INC	2,000 00		2,000 00
DRIVERS FOR SURVIVORS INC DUCKS UNLIMITED	1,000 00 5,000 00		1,000 00 5,000 00
DUKE UNIVERSITY	3,000 00	10,000 00	10,000 00
DURHAM RECREATION AND PARK DISTRICT	1,070 00		1,070 00
EAST BAY AGENCY FOR CHILDREN	10,000,00	2,500 00	2,500 00
EAST BAY ASIAN LOCAL DEVELOPMENT CORPORATION EAST BAY ASIAN YOUTH CENTER	10,000 00 2,500 00		10,000 00 2,500 00
EAST BAY COLLEGE FUND	2,500 00	200,000 00	200,000 00
EAST BAY COMMUNITY LAW CENTER	2,000 00		2,000 00
EAST BAY ECONOMIC ALLIANCE FOUNDATION EAST BAY INNOVATIONS INC	10,500 00 3,500 00		10,500 00 3,500 00
EAST BAY NATIONAL SOCIETY OF BLACK ENGINEERS JR CHAPTER	3,500 00	1,000 00	1,000 00
EAST BAY ZOOLOGICAL SOCIETY	10,000 00	29,000 00	39,000 00
EAST OAKLAND BOXING ASSOCIATION	5,000 00		5,000 00
EAST OAKLAND YOUTH DEVELOPMENT CENTER ECOLOGY ACTION OF SANTA CRUZ	1,500 00	2,000 00	2,000 00 1,500 00
ECONOMIC DEVELOPMENT & FINANCING CORPORATION	1,500 00	2,500 00	2,500 00
ECONOMIC DEVELOPMENT CORPORATION OF MADERA COUNTY	5,000 00		5,000 00
ECONOMIC GROWTH INSTITUTE	6,000 00		6,000 00
ECONOMIC OPPORTUNITY COUNCIL OF SAN FRANCISCO INC ECONOMIC PROSPERITY COUNCIL OF TUOLUMNE COUNTY	6,500 00	3,000 00	6,500 00 3,000 00
ECONOMIC PROSPERITY COUNCIL OF TOOLUMINE COUNTY ECONOMIC VITALITY CORPORATION OF SAN LUIS OBISPO COUNTY		25,000 00	25,000 00
ECONOMIC VITALITY RESEARCH & EDUCATION FOUNDATION	25,000 00		25,000 00
EDEN COMMUNITY FOUNDATION EDEN INFORMATION & REFERRAL SERVICE INC.	3,500 00		3,500 00
EDEN INFORMATION & REFERRAL SERVICE, INC EDISON ELECTRIC INSTITUTE	26,000 00 50,000 00		26,000 00 50,000 00
EL CERRITO HIGH SCHOOL STUDENT ACTIVITY FUND	30,000 00	2,500 00	2,500 00
EL CONCILIO DE FRESNO INC		2,500 00	2,500 00
EL CONCILIO OF SAN MATEO COUNTY	2 000 00	55,000 00	55,000 00
EL DORADO AG IN THE CLASSROOM EL DORADO COMMUNITY FOUNDATION	3,000 00	1,000 00	3,000 00 1,000 00
EL DORADO COMMUNTI I POUNDATION EL DORADO COUNTY HABITAT FOR HUMANITY	5,000 00	10,000 00	15,000 00
EL OBSERVADOR FOUNDATION INC	•	1,000 00	1,000 00
ELK GROVE FOOD BANK SERVICES		1,000 00	1,000 00
ELK GROVE YOUTH SPORTS FOUNDATION		1,000 00	1,000 00

CHARITABLE ORGANIZATION	UTILITY (\$)	FOUNDATION* (\$)	TOTAL (\$)
ELSIE ALLEN HIGH SCHOOL FOUNDATION	2,500 00		2,500 00
EMERGENCY FOOD BANK	5,000 00		5,000 00
EMPOWER YOLO INC	2,500 00		2,500 00
ENLOE HEALTH FOUNDATION ENTERPRISE FOUNDATION	8,000 00	1,000 00	8,000 00 1,000 00
ENTREPRENEURS OF TOMORROW INC	5,000 00	1,000 00	5,000 00
EQUAL JUSTICE WORKS	18,000 00	10,000 00	28,000 00
EQUAL RIGHTS ADVOCATES	3,500 00	25 000 00	3,500 00
EQUALITY CALIFORNIA INSTITUTE ETERNITYWORKS	25,000 00 2,000 00	25,000 00	50,000 00 2,000 00
ETHICS RESOURCE CENTER INC	25,000 00		25,000 00
EVERYLIFE FOUNDATION FOR RARE DISEASES	2,500 00		2,500 00
EXCELENCIA IN EDUCATION INC	5,000 00	200 000 00	5,000 00
EXPLORATORIUM F I G L E A F EDUCATIONAL FESTIVALS	75,000 00 1,500 00	200,000 00	275,000 00 1,500 00
FOOD INC	10,000 00		10,000 00
FAIRFIELD HOST LIONS COMMUNITY SERVICE FOUNDATION INC	6,000 00	1,500 00	7,500 00
FAIRFIELD-SUISUN LEADERSHIP FOUNDATION INC	4,050 00	10,950 00	15,000 00
FAIRFIELD-SUISUN UNIFIED SCHOOL DISTRICT FAITH AND POLITICS INSTITUTE	5,000 00 25,000 00		5,000 00 25,000 00
FAMILIES OF SPINAL MUSCULAR ATROPHY-CURE SMA	2,500 00		2,500 00
FAMILY GIVING TREE		1,000 00	1,000 00
FAMILY HOUSE INC	30,000 00	2,500 00	32,500 00
FAMILY RESOURCE & REFERRAL CENTER OF SAN JOAQUIN FATHERS & FAMILIES OF SAN JOAQUIN	2,500 00	5,000 00	5,000 00 2,500 00
FBI NATIONAL ACADEMY ASSOCIATES INC. CALIFORNIA CHAPTER	2,500 00		2,500 00
FBIAA MEMORIAL COLLEGE FUND	_,	2,000 00	2,000 00
FEDERATION OF INDIAN ASSOCIATION OF NORTHERN CALIFORNIA	10,000 00		10,000 00
FESCO-FAMILY EMERGENCY SHELTER COALITION	3,000 00		3,000 00
FIELD COMMITTEE INC FILIPINO AMERICAN COMMUNITY OF FAIRFIELD SUISUN & VACAVILLE INC	5,000 00 5,000 00		5,000 00 5,000 00
FILIPINO AMERICAN DEVELOPMENT FOUNDATION	2,000 00		2,000 00
FINANCIAL WOMEN'S ASSOCIATION OF SAN FRANCISCO SCHOLARSHIP FUND INC	5,000 00		5,000 00
FIRE SAFE COUNCIL OF NEVADA COUNTY		1,000 00	1,000 00
FIRE SAFE SONOMA FIRST BAPTIST CHURCH OF SAN LUIS OBISPO, TROOP MISSON	2,500 00	1,000 00	1,000 00 2,500 00
FIRST GRADUATE	25,000 00		25,000 00
FIVE CITIES FIRE AUTHORITY		2,500 00	2,500 00
FIVE CITIES HOMELESS COALITION	1,000 00		1,000 00
FLINTRIDGE CENTER FOOD BANK COALITION OF SAN LUIS OBISPO COUNTY	7,500 00 7,500 00	52,500 00	7,500 00 60,000 00
FOOD BANK CONTRA COSTA AND SOLANO	1,500 00	11,300 00	12,800 00
FOOD BANK OF MONTEREY COUNTY	2,500 00	,	2,500 00
FOOD BANK OF SANTA BARBARA COUNTY	5,000 00		5,000 00
FOOD BANK OF YOLO COUNTY	5,000 00		5,000 00
FOOTHILL-DE ANZA COMMUNITY COLLEGES FOUNDATION FOOTHILLS HABITAT FOR HUMANITY INC	25,000 00 10,000 00		25,000 00 10,000 00
FORT HOPE, INC	10,000 00	2,000 00	2,000 00
FORWARD FRESNO FOUNDATION, INC	19,000 00		19,000 00
FOUNDATION FOR CALIFORNIA COMMUNITY COLLEGES	1,000 00	131,153 00	132,153 00
FOUNDATION FOR CENTRAL SCHOOLS FOUNDATION FOR CLOVIS SCHOOLS		2,500 00 2,500 00	2,500 00 2,500 00
FOUNDATION FOR DEMOCRACY AND JUSTICE	5,000 00	2,500 00	5,000 00
FOUNDATION FOR FRESNO COUNTY PUBLIC LIBRARY	1,250 00		1,250 00
FOUNDATION FOR INDEPENDENT VOTER EDUCATION	15,000 00		15,000 00
FOUNDATION FOR LEADERSHIP CALIFORNIA FOUNDATION FOR NAPA RECREATION	35,000 00 5,000 00		35,000 00 5,000 00
FOUNDATION FOR STUDENTS RISING ABOVE	5,000 00	10,000 00	10,000 00
FOUNDATION FOR THE PERFORMING ARTS CENTER	17,500 00		17,500 00
FOUNDATION TO PROMOTE BUFFALO SOLDIER HISTORY	10.000.00	5,000 00	5,000 00
FRAMELINE FRANCISCAN WORKERS OF JUNIPERO SERRA	10,000 00 4,500 00	2,000 00	10,000 00 6,500 00
FREMONT 4TH OF JULY PARADE	2,500 00	2,000 00	2,500 00
FREMONT EDUCATION FOUNDATION	1,000 00	3,000 00	4,000 00
FREMONT FAMILY RESOURCE CENTER CORPORATION	5,000 00		5,000 00
FREMONT OPERA INC FREMONT RIDEOUT FOUNDATION	1,000 00 3,000 00		1,000 00 3,000 00
FRESH PRODUCERS	1,000 00		1,000 00
FRESNO AREA HISPANIC FOUNDATION	21,500 00		21,500 00
FRESNO BARRIOS UNIDOS	12.000.00	2,500 00	2,500 00
FRESNO COUNCIL OF GOVERNMENTS FRESNO COUNTY ECONOMIC OPPORTUNITIES COMMISSION	13,000 00	2,500 00	13,000 00 2,500 00
FRESNO CRIME STOPPERS PROGRAM INC	2,500 00	2,500 00	2,500 00
FRESNO DIAMOND GROUP COMMUNITY FUND	35,000 00		35,000 00
FRESNO FIRE CHIEF'S FOUNDATION	10,000 00		10,000 00
FRESNO METRO BLACK CHAMBER FOUNDATION FRESNO POLICE AND NEIGHBORHOOD WATCH ASSOCIATION	2,500 00 2,000 00	17,500 00 3,000 00	20,000 00 5,000 00
FRESNO POLICE AND NEIGHBORHOOD WATCH ASSOCIATION FRESNO STORYLAND	2,000 00	3,000 00	2,000 00
FRESNO UNITED NEIGHBORHOODS	2,000 00		2,000 00
FRESNO VETERANS DAY PARADE COMMITTEE INC	2,000 00		2,000 00
FRESNO'S CHAFFE ZOO CORPORATION EDIENDS OF CANADA DE LOS OSOS	10,000 00		10,000 00
FRIENDS OF CANADA DE LOS OSOS FRIENDS OF CARMEL FOREST	5,000 00	25,000 00	5,000 00 25,000 00
FRIENDS OF CLOVIS PET ADOPTION CENTER	2,500 00		2,500 00
FRIENDS OF FAITH	2,500 00		2,500 00
FRIENDS OF GLENN COUNTY FAIR	2,500 00	10.000.00	2,500 00
FRIENDS OF OAKLAND PARKS AND RECREATION FRIENDS OF ROOTS	55,700 00 5,000 00	19,000 00	74,700 00 5,000 00
FRIENDS OF SAN LUIS OBISPO BOTANICAL GARDEN	-,-00 00	2,500 00	2,500 00
FRIENDS OF THE ARTS COMMISSION	1,000 00		1,000 00
FRIENDS OF THE BILL WILLIAMS RIVER AND HAVASU NATIONAL WILDLIFE REFUGES		1,000 00	1,000 00

CHARITABLE ORGANIZATION	UTILITY (\$)	FOUNDATION* (\$)	TOTAL (\$)
FRIENDS OF THE DUNES	1,500 00		1,500 00
FRIENDS OF THE FOLSOM POWERHOUSE	10,000 00		10,000 00
FRIENDS OF THE FRESNO DISTRICT FAIR	9,000 00		9,000 00
FRIENDS OF THE LIBRARY OF ATASCADERO FRIENDS OF THE NAPA RIVER INC	2,500 00	2,875 00	2,500 00 2,875 00
FRIENDS OF THE NATIONAL MUSEUM OF THE AMERICAN LATINO INC	25,000 00	2,075 00	25,000 00
FRIENDS OF THE STATE FAIR	1,750 00		1,750 00
FRIENDS OF THE URBAN FOREST	5,000 00	5,000 00	10,000 00
FRIENDS OF TRAVIS FISHER HOUSE FSG INC	5,000 00 227,000 00		5,000 00 227,000 00
FULL CIRCLE FUND	40,000 00		40,000 00
FUND FOR PHILADELPHIA INC	4,250 00		4,250 00
FUND FOR THE CITY OF NEW YORK INC	20,000 00		20,000 00
FUTURE TALENT OF SILICON VALLEY	10,000 00	11,000 00	21,000 00
GALLO CENTER FOR THE ARTS INC GAY & LESBIAN VICTORY INSTITUTE INC	5,000 00 80,000 00	10,000 00	5,000 00 90,000 00
GAY AND LESBIAN ALLIANCE OF THE CENTRAL COAST	2,000 00	10,000 00	2,000 00
GAY PRIDE CELEBRATION COMMITTEE OF SAN JOSE	2,500 00		2,500 00
GENDERS & SEXUALITIES ALLIANCE NETWORK	1,000 00		1,000 00
GENESYS WORKS - BAY AREA GIANTS COMMUNITY FUND	50,000 00 60,000 00		50,000 00 60,000 00
GIFTS TO SHARE INC	5,000 00		5,000 00
GILROY DRUG ABUSE PREVENTION COUNCIL	3,000 00		3,000 00
GILROY ECONOMIC DEVELOPMENT CORPORATION	4,200 00	1,800 00	6,000 00
GILROY LEADERSHIP & EDUCATION FOUNDATION	10.500.00	2,000 00	2,000 00
GIRLS INCORPORATED OF ALAMEDA COUNTY GIRLS ON THE RUN OF BUTTE COUNTY	10,500 00 5,000 00	11,500 00	22,000 00 5,000 00
GIRLY ON THE ROY OF BOTTE COOK! I	3,000 00	2,500 00	2,500 00
GIVE EVERY CHILD A CHANCE	7,500 00		7,500 00
GLENN COUNTY RESOURCE CONSERVATION DISTRICT	4,750 00	3,750 00	8,500 00
GODWIT DAYS	2 000 00	1,000 00	1,000 00
GOLDEN GATE AUDUBON SOCIETY GOLDEN GATE RESTAURANT ASSOCIATION SCHOLARSHIP FOUNDATION	3,000 00 25,000 00	7,000 00	10,000 00 25,000 00
GOLDEN STATE WARRIORS COMMUNITY FOUNDATION	185,000 00		185,000 00
GOLDEN VALLEY UNIFED SCHOOL DISTRICT		2,000 00	2,000 00
GOOD FOOD FOR GOOD	3,200 00	1,300 00	4,500 00
GOODWILL CENTRAL COAST	1,000 00		1,000 00
GOVERNOR'S CUP FOUNDATION, INC GREAT VALLEY BOOKFEST INC	30,000 00 2,500 00		30,000 00 2,500 00
GREAT VALLEY CENTER INC	1,000 00		1,000 00
GREATER BAKERSFIELD VISION 2000, INC	2,200 00		2,200 00
GREATER BAY AREA MAKE A WISH FOUNDATION	53,000 00		53,000 00
GREEN FOOTHILLS FOUNDATION	2 000 00	1,500 00	1,500 00
GREEN KIDS NOW GRID ALTERNATIVES	2,000 00 21,500 00	80,000 00	2,000 00 101,500 00
GROUNDWORK RICHMOND INC	3,000 00	80,000 00	3,000 00
GROWER-SHIPPER ASSOCIATION FOUNDATION		2,500 00	2,500 00
GUADALUPE RIVER PARK CONSERVANCY	10,000 00	1,500 00	11,500 00
GUARDIANS OF THE CITY	250,000 00		250,000 00
HABITAT FOR HUMANITY CALAVARAS HABITAT FOR HUMANITY FRESNO INC	1,800 00 12,500 00	70,000 00	1,800 00 82,500 00
HABITAT FOR HUMANITY GREATER SAN FRANCISCO INC	55,000 00	120,000 00	175,000 00
HABITAT FOR HUMANITY LAKE COUNTY, CA	5,500 00	65,000 00	70,500 00
HABITAT FOR HUMANITY OF BUTTE COUNTY	2,000 00	20,000 00	22,000 00
HABITAT FOR HUMANITY OF SAN JOAQUIN COUNTY HABITAT FOR HUMANITY OF SONOMA COUNTY	7,500 00	40,000 00 40,000 00	40,000 00 47,500 00
HABITAT FOR HUMANITY WESTSIDE MERCED COUNTY	2,500 00	40,000 00	2,500 00
HABITAT FOR HUMANITY YUBA/SUTTER, INC	,	155,250 00	155,250 00
HABITAT FOR HUMANITY, EAST BAY & SILICON VALLEY	35,000 00	210,000 00	245,000 00
HABITAT FOR HUMANITY, GOLDEN EMPIRE	10,000 00	20,000 00	30,000 00
HABITAT FOR HUMANITY, SAN LUIS OBISPO COUNTY HABITAT FOR HUMANITY, SANTA CRUZ COUNTY	5,000 00 2,500 00	30,000 00 20,000 00	35,000 00 22,500 00
HABITAT FOR HUMANITY, TUOLUMNE COUNTY	1,000 00	20,000 00	1,000 00
HANDI RIDERS	1,000 00		1,000 00
HANFORD JOINT UNION HIGH SCHOOL DISTRICT		2,500 00	2,500 00
HAPPY HOLLOW CORPORATION HARDING ELEMENTARY	2,100 00	900 00	3,000 00
HARTNELL COLLEGE FOUNDATION	1,000 00 8,500 00		1,000 00 8,500 00
HARVEST FAIR ASSOCIATION OF SONOMA COUNTY	5,800 00		5,800 00
HAZEL HAWKINS HOSPITAL FOUNDATION	1,000 00		1,000 00
HEALTHIER KIDS FOUNDATION SANTA CLARA COUNTY	3,500 00	1,500 00	5,000 00
HEALTHRIGHT 360 HEATHER FARM GARDEN CENTER ASSOCIATION INCORPORATED	3,000 00 3,000 00	7,000 00	10,000 00 3,000 00
HELPERS COMMUNITY, INC	3,000 00	2,500 00	2,500 00
HELPING OTHERS PROVIDE ENCOURAGEMENT MINISTRIES		2,000 00	2,000 00
HEROES ON THE WATER	1,000 00		1,000 00
HIGHWAY CITY COMMUNITY DEVELOPMENT CORP	1,000 00		1,000 00
HIP HOUSING HUMAN INVESTMENT PROJECT INC HIRE AMERICAS HEROES	6,000 00	10,000 00	6,000 00 10,000 00
HISPANAS ORGANIZED FOR POLITICAL EQUALITY	50,000 00	75,000 00	125,000 00
HISPANIC CHAMBER FOUNDATION OF TULARE-KINGS COUNTIES	2,500 00	,	2,500 00
HISPANIC FOUNDATION OF SILICON VALLEY	54,000 00	6,000 00	60,000 00
HISPANIC NETWORK OF ENTREPRENEURS	2,500 00	4.5.5.00	2,500 00
HISTORY CENTER OF SAN LUIS OBISPO COUNTY HOME BUILDING FOUNDATION OF THE DELTA		4,715 00	4,715 00
HOME BUILDING FOUNDATION OF THE DELTA HORIZONS FOUNDATION	12,950 00	5,000 00	5,000 00 12,950 00
HOSPICE OF SAN JOAQUIN	5,000 00		5,000 00
HOUSING ENDOWMENT & TRUST OF SAN MATEO COUNTY	5,000 00		5,000 00
HOUSING TRUST OF SANTA CLARA COUNTY	2,000 00		2,000 00
HUGHSON COMMUNITY PROJECT HUMBOLDT AREA FOUNDATION	1,000 00 7,250 00	2,500 00	1,000 00 9,750 00
HOMBOLD LARLA LOUADATION	1,230 00	2,300 00	2,730 00

CHARITABLE ORGANIZATION	UTILITY (\$)	FOUNDATION* (\$)	TOTAL (\$)
HUMBOLDT BOTANICAL GARDENS FOUNDATION	1,000 00		1,000 00
HUMBOLDT COUNTY FAIR	5,000 00		5,000 00
HUMBOLDT MADE CORPORATION HUNTERS POINT FAMILY	10,000 00	4,000 00	4,000 00 10,000 00
HYDRO RESEARCH FOUNDATION INC	1,500 00		1,500 00
IGNITE	2,500 00		2,500 00
ILLUMINATE THE ARTS	10,000 00		10,000 00
IMPACT TEEN DRIVERS FUND INDEPENDENCE DAY CELEBRATION INC	5,000 00	25,000 00	25,000 00 5,000 00
INDEPENDENT LIVING RESOURCE CENTER	2,000 00		2,000 00
INJURED & ORPHANED WILDLIFE		1,000 00	1,000 00
INK PEOPLE INNOVATION TRI-VALLEY INC	14 500 00	1,000 00	1,000 00
INSTITUTE OF ELECTRICAL AND ELECTRONICS ENGINEERING	14,500 00 3,000 00	3,500 00	14,500 00 6,500 00
INTERNATIONAL BIRD RESCUE	1,000 00	,,,,,,,,,,,,,,,,,,,,,,,,,,,,,,,,,,,,,,,	1,000 00
INTERNATIONAL CONSERVATION CAUCUS FOUNDATION		25,000 00	25,000 00
INVICTUS FOUNDATION IRISH IMMIGRATION PASTORAL CENTER OF THE BAY AREA	3,000 00 1,000 00		3,000 00 1,000 00
JACK MCGOVERN COATS DISEASE FOUNDATION	1,000 00		1,000 00
JACKS HELPING HAND INC	1,000 00		1,000 00
JAPANESE COMMUNITY YOUTH COUNCIL		2,500 00	2,500 00
JAPANESE CULTURAL & COMMUNITY CENTER JAPANTOWN TASK FORCE INC		2,500 00 8,000 00	2,500 00 8,000 00
JAZZFRESNO INC	3,500 00	0,000 00	3,500 00
JEFFERSON UNION HIGH SCHOOL DISTRICT	2,000 00		2,000 00
JELLY BELLY CHARITIES INC JEWISH COMMUNITY CENTER OF SAN FRANCISCO	3,500 00		3,500 00
JEWISH COMMUNITY CENTER OF SAIN FRANCISCO JEWISH VOCATIONAL & CAREER COUNSELING SERVICE	25,000 00 10,000 00		25,000 00 10,000 00
JIMMY DOOLITTLE AIR AND SPACE MUSEUM EDUCATION FOUNDATION	,,,,,,,,,,,,,,,,,,,,,,,,,,,,,,,,,,,,,,,	1,500 00	1,500 00
JOHN BURTON FOUNDATION	26,000 00		26,000 00
JOHN F KENNEDY UNIVERSITY JOINT VENTURE SILICON VALLEY NETWORK	45,500 00 3,500 00	1,500 00	45,500 00 5,000 00
JOSE VALDES MATH FOUNDATION	2,500 00	1,500 00	2,500 00
JUMA VENTURES	5,000 00	5,000 00	10,000 00
JUNCTION EDUCATIONAL FOUNDATION	1,000 00	25,000,00	1,000 00
JUNIOR ACHIEVEMENT OF NORTHERN CALIFORNIA JUNIOR CENTER OF ART & SCIENCE	92,500 00 2,500 00	25,000 00	117,500 00 2,500 00
JUNIOR LEAGUE OF SAN FRANCISCO INC	1,000 00		1,000 00
KABOOM INC		100,000 00	100,000 00
KCBX, INC	2,500 00		2,500 00
KEATON RAPHAEL MEMORIAL FOR NEUROBLASTOMA INC KENNEDY KING MEMORIAL COLLEGE SCHOLARSHIP FUND	1,000 00 3,450 00	4,050 00	1,000 00 7,500 00
KERMAN UNIFIED EDUCATION FOUNDATION	3,130 00	1,500 00	1,500 00
KERN COMMUNITY FOUNDATION	2,500 00		2,500 00
KERN COUNTY SCIENCE FOUNDATION KERN COUNTY SUPERINTENDENT OF SCHOOLS EDUCATIONAL SERVICES FOUNDATION	1,000 00 10,000 00		1,000 00 10,000 00
KERN COUNTY TAXPAYERS EDUCATION FUND INC	7,500 00		7,500 00
KERN ECONOMIC DEVELOPMENT CORPORATION	7,000 00		7,000 00
KERN HIGH SCHOOL DISTRICT- SHAFTER HIGH SCHOOL FFA	1,000 00		1,000 00
KERN RIVER BLUE STAR MOMS KIDANGO, INC	1,000 00 2,500 00		1,000 00 2,500 00
KIDSFIRST	5,000 00		5,000 00
KIMOCHI, INC	50,000 00		50,000 00
KINGS COMMUNITY ACTION ORGANIZATION, INCORPORATED KIVA MICROFUNDS	500 00 50,000 00	4,500 00	5,000 00 50,000 00
KIWANIS CLUB OF ATASCADERO FOUNDATION	1,000 00		1,000 00
KIWANIS CLUB OF MANTECA-SUNRISE KIWANIS FOUNDATION	1,000 00		1,000 00
KIWANIS CLUB OF OLD TOWN CLOVIS FOUNDATION	1,500 00	15,000,00	1,500 00
KONOCTI UNIFIED SCHOOL DISTRICT KOREAN AMERICAN COMMUNITY FOUNDATION OF SAN FRANCISCO	15,000 00	15,000 00	15,000 00 15,000 00
KRISTI YAMAGUCHI ALWAYS DREAM FOUNDATION	15,000 00	20,000 00	20,000 00
LA ALIANZA DE HAYWARD	2,000 00		2,000 00
LA COCINA INC LAKE COUNTY VOLUNTEER FIREFIGHTERS ASSOCIATION	5,000 00 7,000 00		5,000 00 7,000 00
LAKE COUNTY WINE ALLIANCE	7,500 00		7,500 00
LAKE HAVASU BAPTIST CHURCH	500 00		500 00
LAKESHORE LIONS FOUNDATION INC	5,000 00	2,500 00	7,500 00
LAO KHMU ASSOCIATION INC LARKIN STREET YOUTH SERVICES	10,000 00	2,500 00	2,500 00 10,000 00
LAS POSITAS COLLEGE FOUNDATION	2,000 00		2,000 00
LASSEN PARK FOUNDATION	1,500 00		1,500 00
LATINA COALITION OF SILICON VALLEY LATINO COALITION FOUNDATION	2,000 00 25,000 00	1,000 00 25,000 00	3,000 00 50,000 00
LATING COALITION FOUNDATION LATING COMMUNITY FOUNDATION	30,000 00	120,000 00	150,000 00
LATINO EMERGENCY COUNCIL	1,000 00	1,000 00	2,000 00
LATINO OUTREACH COUNCIL INC	1,000 00		1,000 00
LATINO ROTARY CLUB OF FRESNO INC LAWYERS COMMITTEE FOR CIVIL RIGHTS OF THE SF BAY AREA	3,750 00	2,500 00	2,500 00 3,750 00
LAWYERS FOR ONE AMERICA	3,750 00	1,500 00	1,500 00
LEADERSHIP ASSOCIATION OF VALLEJO	2,500 00		2,500 00
LEADERSHIP CAMPBELL	12,000,00	2,000 00	2,000 00
LEADERSHIP CONFERENCE EDUCATION FUND LEADERSHIP FOR URBAN RENEWAL NETWORK, INC	12,000 00 30,000 00		12,000 00 30,000 00
LEADERSHIP INSTITUTE FOR ECOLOGY AND THE ECONOMY	5,000 00		5,000 00
LEADERSHIP MORGAN HILL	2,500 00	2,500 00	5,000 00
LEADERSHIP NAPA VALLEY FOUNDATION LEADERSHIP SANTA CRUZ COUNTY	1,000 00	5,625 00	5,625 00 1,000 00
LEAVEN PROGRAM	3,500 00		3,500 00
LEMOORE UNION HIGH SCHOOL DISTRICT	1,000 00		1,000 00
LEND A HAND FOUNDATION INC OF NORTHERN CALIFORNIA		3,000 00	3,000 00
LEUKEMIA & LYMPHOMA SOCIETY INC		2,000 00	2,000 00

CHARITABLE ORGANIZATION	UTILITY (\$)	FOUNDATION* (\$)	TOTAL (\$)
LIBERTY HILL FOUNDATION	2,500 00		2,500 00
LIFE ELDERCARE INC	1,500 00		1,500 00
LIFE STEPS FOUNDATION INC	2,000 00		2,000 00
LIFEMOVES	2,500 00		2,500 00
LIGHTHOUSE COUNSELING AND FAMILY RESOURCE CENTER LINCOLN VOLUNTEER CENTER	5,000 00	3,000 00	5,000 00 3,000 00
LINDSAY WILDLIFE MUSEUM	5,000 00	15,000 00	20,000 00
LINEST LEARNING ALLIANCE	5,000 00	15,000 00	20,000 00
LINKING EDUCATION AND ECONOMIC DEVELOPMENT IN SACRAMENTO	-,	10,000 00	10,000 00
LITERACY FOR ENVIRONMENTAL JUSTICE	5,000 00		5,000 00
LITERACY LAB	6,500 00		6,500 00
LITTLE LEAGUE BASEBALL INC		2,500 00	2,500 00
LODI PUBLIC LIBRARY FOUNDATION LOS MEDANOS COLLEGE FOUNDATION	2 000 00	3,800 00	3,800 00
LOS RIOS FOUNDATION	2,000 00 2,000 00		2,000 00 2,000 00
LUCIA MAR UNIFIED SCHOOL DISTRICT	1,000 00		1,000 00
MADERA COALITION FOR COMMUNITY JUSTICE	-,	1,000 00	1,000 00
MADERA COMMUNITY HOSPITAL FOUNDATION	1,000 00		1,000 00
MADERA COUNTY FARM BUREAU SCHOLARSHIP FUND TRUST	500 00	1,500 00	2,000 00
MADERA COUNTY FOOD BANK	7,500 00		7,500 00
MADERA UNIFIED SCHOOL DISTRICT	3,500 00		3,500 00
MADERA UNIFIED SCHOOL DISTRICT FBO MADERA HIGH SCHOOL MAKE A WISH FOUNDATION OF CENTRAL CALIFORNIA	2,500 00 9,500 00		2,500 00 9,500 00
MANTECA C A P S CORPORATION	4,000 00		4,000 00
MANTECA POLICE CHIEF'S FOUNDATION	1,000 00	5,000 00	5,000 00
MANTECA UNIFIED SCHOOL DISTRICT	2,500 00	2,500 00	5,000 00
MARCH OF DIMES FOUNDATION	3,000 00		3,000 00
MARIN AGRICULTURAL LAND TRUST		5,000 00	5,000 00
MARIN AUDUBON SOCIETY INCORPORATED	1,000 00		1,000 00
MARIN CENTER AND MARIN COUNTY FAIR ASSOCIATION MARIN CENTER FOR INDEPENDENT LIVING	10,000 00 1,000 00		10,000 00 1,000 00
MARIN CITY COMMUNITY SERVICES DISTRICT	1,000 00		1,000 00
MARIN COUNTY OFFICE OF EDUCATION	5,000 00		5,000 00
MARIN SENIOR COORDINATING COUNCIL INCORPORATED	5,000 00		5,000 00
MARINE TOYS FOR TOTS FOUNDATION	5,000 00		5,000 00
MARIPOSA COUNTY FIRE SAFE COUNCIL INC		1,000 00	1,000 00
MARIPOSA COUNTY UNIFIED SCHOOL DISTRICT		2,000 00	2,000 00
MARJAREE MASON CENTER INC	3,000 00		3,000 00
MARKET STREET RAILWAY	5,000 00	5 000 00	5,000 00
MARTIN LUTHER KING JR FREEDOM CENTER MARY GRAHAM CHILDRENS SHELTER FOUNDATION	2,500 00	5,000 00	5,000 00 2,500 00
MATHYSCIENCE NUCLEUS	1,000 00		1,000 00
ME TO WE FOUNDATION	10,600 00	53,550 00	64,150 00
MEALS ON WHEELS OF SAN FRANCISCO	43,000 00	50,000 00	93,000 00
MENDOCINO COAST CHILDREN'S FUND	2,500 00		2,500 00
MENDOCINO COUNTY SHERIFF'S OFFICE		3,000 00	3,000 00
MENDOCINO FOOD & NUTRITION PROGRAM INC	1,000 00		1,000 00
MENDOTA COMMUNITY CORPORATION MENDOTA COMMUNITY CORPORATION	1,000 00		1,000 00
MERCED CENTER FOR THE PERFORMING ARTS MERCED COUNTY EDUCATION FOUNDATION	1,500 00 2,000 00	2,000,00	1,500 00 4,000 00
MERCED COUNTY FOOD BANK, INC	8,000 00	2,000 00	8,000 00
MERCED COUNTY SPRING FAIR HERITAGE FOUNDATION	2,500 00		2,500 00
MERCED LAO FAMILY COMMUNITY, INC	1,500 00		1,500 00
MERCED UNION HIGH SCHOOL DISTRICT		2,000 00	2,000 00
MERCY FOUNDATION NORTH	2,500 00		2,500 00
MERITUS COLLEGE FUND		4,000 00	4,000 00
MEXICAN AMERICAN OPPORTUNITY FOUNDATION	1 000 00	3,000 00	3,000 00
MEXICAN HERITAGE CENTER & GALLERY, INC MIDDLETOWN BOOSTERS CLUB	1,000 00	1,000 00	1,000 00 1,000 00
MID-PENINSULA BOYS & GIRLS CLUB	2,500 00	2,500 00	5,000 00
MIDPENINSULA REGIONAL OPEN SPACE DISTRICT	2,500 00	2,500 00	5,000 00
MIGHTY OAKS FOUNDATION	1,000 00	,	1,000 00
MILLBRAE COMMUNITY FOUNDATION		1,000 00	1,000 00
MIRACLE LEAGUE OF STANISLAUS COUNTY	2,500 00		2,500 00
MISSION COMMUNITY SERVICES CORP	1,000 00		1,000 00
MISSION HOUSING DEVELOPMENT CORPORATION MISSION LANGUAGE & VOCATIONAL SCHOOL INC.	20,000 00	5,000 00	20,000 00
MISSION LANGUAGE & VOCATIONAL SCHOOL, INC MISSION SOLANO RESCUE MISSION INC		1,500 00	5,000 00 1,500 00
MODESTO PREGNANCY CENTER	2,500 00	1,500 00	2,500 00
MOHAVE OASIS FELLOWSHIP	_,	1,000 00	1,000 00
MOJAVE VALLEY UNITED FUND INC		2,000 00	2,000 00
MOLLYS ANGELS	2,500 00		2,500 00
MONTEREY BAY AQUARIUM	2,500 00		2,500 00
MONTEREY COUNTY SYMPHONY ASSOCIATION	3,000 00	1 000 00	3,000 00
MONTEREY FIRE SAFE COUNCIL INC MONTEREY PENINSULA COLLEGE FOUNDATION		1,000 00 1,500 00	1,000 00
MONUMENT CRISIS CENTER	10,000 00	15,000 00	1,500 00 25,000 00
MONUMENTAL SCHOLARS FUND INC	50,250 00	15,000 00	50,250 00
MORGAN HILL COMMUNITY FOUNDATION	4,200 00	1,800 00	6,000 00
MORRO BAY HARBOR FESTIVAL	2,000 00		2,000 00
MOTHER LODE REHABILITATION ENTERPRISES INC	2,500 00		2,500 00
MOUNTAIN RANCH YOUTH ALLIANCE		3,200 00	3,200 00
MOUNTAIN VIEW CHAMBER OF COMMERCE EDUCATION FOUNDATION INC		1,000 00	1,000 00
MOUNTAIN VIEW FIRE FIGHTERS RANDOM ACTS INC MOUNTAIN VIEW PUBLIC SAFETY FOUNDATION	5,000 00	1,750 00 1,000 00	1,750 00 6,000 00
MOUNTAIN VIEW PUBLIC SAFETY FOUNDATION MOUNTAIN VIEW TREES, INC	500 00	1,500 00	2,000 00
MUIR HERITAGE LAND TRUST	10,000 00	1,500 00	10,000 00
MUSEUM OF ART & HISTORY AT THE MCPHERSON CENTER	2,000 00		2,000 00
MUSEUM OF THE AFRICAN DIASPORA	40,000 00		40,000 00
MUTUAL ASSISTANCE NETWORK OF DEL PASO HEIGHTS	2,000 00		2,000 00
MY NEW RED SHOES	3,000 00		3,000 00

CHARITABLE ORGANIZATION	UTILITY (\$)	FOUNDATION* (\$)	TOTAL (\$)
NAPA CHAMBER OF COMMERCE COMMUNITY FOUNDATION	23,330 00		23,330 00
NAPA COUNTY BICYCLE COALITION	5,000 00		5,000 00
NAPA COUNTY HISPANIC NETWORK	3,000 00		3,000 00
NAPA COUNTY LAND TRUST	3,050 00	3,050 00	6,100 00
NAPA COUNTY RESOURCE CONSERVATION DISTRICT NAPA UNIFIED SCHOOL DISTRICT	2,500 00	2,500 00 1,375 00	5,000 00 1,375 00
NAPALEARNS THE NAPA VALLEY PARTNERSHIP FOR 21ST CENTURY EDUCA	3,000 00	1,373 00	3,000 00
NATIONAL ASSOCIATION FOR THE ADVANCEMENT OF COLORED PEOPLE	1,500 00		1,500 00
NATIONAL ASSOCIATION OF HISPANIC JOURNALISTS		2,500 00	2,500 00
NATIONAL ASSOCIATION OF LATINO ELECTED OFFICIALS (NALEO) EDUCATIONAL FUND	115,000 00	10,000 00	125,000 00
NATIONAL AUDUBON SOCIETY	10,000 00		10,000 00
NATIONAL CENTER FOR LESBIAN RIGHTS NATIONAL ENERGY AND UTILITY AFFORDABILITY COALITION	25,000 00	5,000,00	25,000 00
NATIONAL ENERGY AND UTILITY AFFORDABILITY COALITION NATIONAL ENERGY EDUCATION DEVELOPMENT PROJECT, INC	7,500 00 50,000 00	5,000 00 138,847 00	12,500 00 188,847 00
NATIONAL ENVIRONMENTAL JUSTICE CONFERENCE INC	2,500 00	130,047 00	2,500 00
NATIONAL FISH AND WILDLIFE FOUNDATION	25,000 00	110,000 00	135,000 00
NATIONAL FOREST FOUNDATION	65,000 00		65,000 00
NATIONAL MINORITY SUPPLIER DEVELOPMENT COUNCIL, INC	15,000 00	10,000 00	25,000 00
NATIONAL MULTIPLE SCLEROSIS SOCIETY NATIONAL PARK FOUNDATION (WASHINGTON OFFICE)	10,000 00 15,000 00	45,000 00	10,000 00 60,000 00
NATIONAL PARK POUNDATION (WASHINGTON OFFICE) NATIONAL PARTNERSHIP FOR WOMEN AND FAMILIES	15,000 00	45,000 00	15,000 00
NATIONAL SAFETY COUNCIL	15,000 00		15,000 00
NATIONAL SOCIETY OF BLACK ENGINEERS	14,000 00	19,500 00	33,500 00
NATIONAL TUBEROUS SCLEROSIS ASSOCIATION INC	1,000 00		1,000 00
NATIONAL UTILITIES DIVERSITY COUNCIL	2 500 00	25,000 00	25,000 00
NATIONAL WOMENS LAW CENTER NATURAL AREAS ASSOCIATION	2,500 00	3 500 00	2,500 00
NATURE CONSERVANCY	1,500 00	3,500 00 10,000 00	5,000 00 10,000 00
NATUREBRIDGE	10,000 00	40,000 00	50,000 00
NAVY LEAGUE OF THE UNITED STATES	3,000 00		3,000 00
NAWBO-CALIFORNIA EDUCATION FUND	500 00	2,500 00	3,000 00
NCGA FOUNDATION	11,000 00	2 000 00	11,000 00
NEEDLES UNIFIED SCHOOL DISTRICT NEEDLES YOUTH DEVELOPMENT AND EDUCATION FOUNDATION		3,000 00 1,000 00	3,000 00 1,000 00
NEHEMIAH COMMUNITY FOUNDATION INC	5,000 00	1,000 00	5,000 00
NEHEMIAH COMMUNITY REINVESTMENT FUND INC	5,000 00		5,000 00
NET IMPACT	15,000 00		15,000 00
NEVADA COUNTY HABITAT FOR HUMANITY	500 00	20,000 00	20,500 00
NEW VISION SANTA ROSA FOUNDATION	5,000 00		5,000 00
NGLCC FOUNDATION NICHI BEI FOUNDATION	39,500 00	1,500 00	39,500 00 1,500 00
NICOS CHINESE HEALTH COALITION		5,000 00	5,000 00
NIHONMACHI STREET FAIR INCORPORATED	5,000 00	5,000 00	5,000 00
NORDSTROM HOME & SCHOOL CLUB	2,500 00		2,500 00
NORTH BEACH CITIZENS		5,000 00	5,000 00
NORTH COAST OPPORTUNITIES, INC	2 000 00	5,000 00	5,000 00
NORTH EAST EXCHANGE TEAM - SAN FRANCISCO NORTH PENINSULA FOOD PANTRY & DINING CENTER OF DALY CITY	2,000 00 1,000 00		2,000 00 1,000 00
NORTH VALLEY COMMUNITY FOUNDATION	16,500 00	6,000 00	22,500 00
NORTHBAY HEALTHCARE FOUNDATION	9,000 00		9,000 00
NORTHERN CALIFORNIA CHINESE MEDIA ASSOCIATION		5,000 00	5,000 00
NORTHERN CALIFORNIA DR MARTIN LUTHER KING JR COMMUNITY FOUNDATION	15,000 00	10,000 00	25,000 00
NORTHERN CALIFORNIA GRANTMAKERS NORTHERN CALIFORNIA INDIAN DEVELOPMENT COUNCIL INC	32,500 00 1,500 00		32,500 00 1,500 00
NORTHERN CALIFORNIA LABORERS COMMUNITY SERVICE AND TRAINING FOUNDATION	1,500 00	5,000 00	5,000 00
NORTHERN CALIFORNIA VETERANS SUPPORT GROUP	2,500 00	.,	2,500 00
NORTHERN SANTA BARBARA COUNTY UNITED WAY INC	5,000 00		5,000 00
NOTRE DAME DE NAMUR UNIVERSITY	2,500 00		2,500 00
NOVATO FIRE FOUNDATION NOVATO THEATER	5,000 00		5,000 00
NOVATO INEATER NOVATO UNIFIED SCHOOL DISTRICT	5,000 00 4,000 00		5,000 00 4,000 00
NOVATO YOUTH CENTER	10,000 00		10,000 00
NUESTRA CASA DE EAST PALO ALTO		1,500 00	1,500 00
OAKLAND AFRICAN AMERICAN CHAMBER FOUNDATION	2,800 00	7,200 00	10,000 00
OAKLAND CHILDREN'S FAIRYLAND, INC OAKLAND CHINATOWN CHAMBER FOUNDATION	10,000 00		10,000 00 2,500 00
OAKLAND METROPOLITAN CHAMBER OF COMMERCE FOUNDATION	2,500 00 1,500 00	8,500 00	10,000 00
OAKLAND MUSEUM OF CALIFORNIA FOUNDATION	7,500 00	35,000 00	42,500 00
OAKLAND NATIVES GIVE BACK FUND		5,000 00	5,000 00
OAKLAND PRIDE INC	7,500 00		7,500 00
OAKLAND SCHOOL FOR THE ARTS OCCUR	25,000 00		25,000 00
OLD SKOOL CAFE	15,000 00 1,000 00		15,000 00 1,000 00
ONE COOL EARTH	3,500 00		3,500 00
ONE EAST PALO ALTO NEIGHBORHOOD IMPROVEMENT INITIATIVE	2,500 00		2,500 00
ONE HUNDRED CLUB OF SAN MATEO COUNTY EDWIN JOHNSON		1,500 00	1,500 00
O'NEILL SEA ODYSSEY	12,500 00		12,500 00
ONLY KINDNESS INC OPEN HEART KITCHEN OF LIVERMORE INCORPORATED	5,000 00 10,000 00		5,000 00 10,000 00
OPEN HOUSE	10,000 00	5,000 00	5,000 00
OPERATION FREEDOMS PAWS	2,000 00	- ,	2,000 00
ORCUTT AREA SENIORS IN SERVICE, INC		2,500 00	2,500 00
ORGANIZATION OF CHINESE-AMERICANS INC		1,000 00	1,000 00
OUR CITY FOREST	5,000 00	2,000 00	7,000 00
OUR FAMILY COALITION OUT & EQUAL	3,000 00 2,500 00	5,000 00	3,000 00 7,500 00
PACIFIC ASIAN AMERICAN WOMEN BAY AREA COALITION	5,000 00	3,000 00	5,000 00
PACIFIC GAS AND ELECTRIC COMPANY EMPLOYEES COMMUNITY FUND	15,000 00		15,000 00
PACIFIC GROVE FEAST OF LANTERNS, INC		1,000 00	1,000 00
PACIFIC REPERTORY THEATER	10,000 00	. 250 ***	10,000 00
PACIFICA S ENVIRONMENTAL FAMILY	1,250 00	1,250 00	2,500 00

CHARITABLE ORGANIZATION	UTILITY (\$)	FOUNDATION* (\$)	TOTAL (\$)
PAJARO VALLEY COMMUNITY HEALTH TR	2,500 00		2,500 00
PAJARO VALLEY SHELTER SERVICES	1 000 00	2,500 00	2,500 00
PARADISE CHOCOLATE FEST INC PARENT INSTITUTE FOR QUALITY EDUCATION	1,000 00	2,500 00	1,000 00 2,500 00
PARENTS FOR PUBLIC SCHOOLS OF SAN FRANCISCO INC		12,500 00	12,500 00
PARKER AREA ALLIANCE FOR COMMUNITY EMPOWERMENT P A A C E INC		1,000 00	1,000 00
PARKER UNIFIED SCHOOL DISTRICT PASO ROBLES ACORN	5,000 00	1,000 00	1,000 00 5,000 00
PASO ROBLES LIBRARY FOUNDATION	3,000 00	1,000 00	1,000 00
PASO ROBLES ROTARY SERVICES INC	2,500 00		2,500 00
PASTOR OF ST FRANCIS OF ASSISI PARISH SACRAMENTO A CORPORATION SOLE	2 000 00	2,000 00	2,000 00
PASTOR OF ST ROBERT PARISH - SACRAMENTO A CORPORATION SOLE PEACE & JUSTICE NETWORK OF SAN JOAQUIN COUNTY	2,000 00 5,000 00		2,000 00 5,000 00
PENINSULA FAMILY SERVICE	5,000 00	1,000 00	1,000 00
PENINSULA TELEVISION, INC		1,500 00	1,500 00
PENNY LANE CENTERS PEOPLE ACTING IN COMMUNITY TOGETHER, INC	2,500 00 7,000 00	3,000 00	2,500 00 10,000 00
PEOPLE FOR OPEN SPACE/GREENBELT ALLIANCE	7,000 00	1,500 00	1,500 00
PEOPLE RESOURCES INC	5,000 00		5,000 00
PERALTA COMMUNITY COLLEGE DISTRICT PETALUMA EDUCATIONAL FOUNDATION	2,500 00 7,000 00		2,500 00 7,000 00
PETALUMA PEOPLE SERVICES CENTER	5,000 00		5,000 00
PG&E-PSEA EMERGENCY ASSISTANCE FUND		17,000 00	17,000 00
PHASE2CAREERS PHASE2CAREERS	1,000 00		1,000 00
PILIPINO BAYANIHAN RESOURCE CENTER PIPELINE SAFETY TRUST	1,000 00 2,500 00	2,500 00	1,000 00 5,000 00
PLACER COMMUNITY FOUNDATION	2,500 00	5,000 00	5,000 00
PLACER COUNTY SOCIETY FOR THE PREVENTION OF CRUELTY TO ANIMALS	2,500 00		2,500 00
PLACER FOOD BANK PLACER LAND TRUST	2,000 00 3,750 00	3,750 00	2,000 00 7,500 00
PLACER UNION HIGH SCHOOL DISTRICT	3,000 00	3,730 00	3,000 00
PLANNED PARENTHOOD CALIFORNIA CENTRAL COAST	,,,,,,,,,,,,,,,,,,,,,,,,,,,,,,,,,,,,,,,	1,000 00	1,000 00
PLANNED PARENTHOOD: SHASTA DIABLO, INC	2,500 00		2,500 00
PLANTING JUSTICE PLAYING AT LEARNING	5,000 00	50,000 00	5,000 00 50,000 00
PLAYWORKS EDUCATION ENERGIZED	35,000 00	30,000 00	35,000 00
PLUMAS COUNTY	3,500 00		3,500 00
PLUMAS COUNTY ARTS COMMISSION POINT REYES BIRD OBSERVATORY	20,000 00	1,500 00	1,500 00 20,000 00
POINT REYES NATIONAL SEASHORE ASSOCIATION	1,000 00		1,000 00
POINT SAN LUIS LIGHTHOUSE KEEPERS	5,000 00		5,000 00
POLLINATOR PARTNERSHIP	2,000 00	1,000 00	3,000 00
POMEROY RECREATION AND REHABILITATION CENTER POMONA COMMUNITY HEALTH CENTER	2,000 00 5,000 00		2,000 00 5,000 00
POVERELLO HOUSE	5,000 00	1,000 00	6,000 00
POWERHOUSE SCIENCE CENTER		120,000 00	120,000 00
PREVENT CANCER FOUNDATION PROFESSIONAL AND BUSINESS WOMEN OF CALIFORNIA	10,000 00 43,000 00	7,000 00	10,000 00 50,000 00
PROJECT HIRED	43,000 00	5,000 00	5,000 00
PTA CALIFORNIA CONGRESS OF PARENTS ARNOLD ADREANI ELEMENTARY	1,000 00		1,000 00
PTA CALIFORNIA CONGRESS OF PARENTS TEACHERS & STUDENTS INC	15,000,00	1,000 00	1,000 00
PUBLIC POLICY INSTITUTE OF CALIFORNIA PUBLIC RECREATION UNLIMITED INC	15,000 00 3,500 00		15,000 00 3,500 00
PUENTE DE LA COSTA SUR	5,000 00		5,000 00
PUTAH CREEK COUNCIL INC	2,500 00	2,500 00	5,000 00
QUEER LIFE SPACE INC RAINBOW COMMUNITY CENTER OF CONTRA COSTA COUNTY	5,000 00	2,500 00	2,500 00 5,000 00
RANCHO CIELO	1,500 00		1,500 00
RAPHAEL HOUSE OF SAN FRANCISCO INC	20,000 00		20,000 00
READING AND BEYOND REBUILDING TOGETHER OAKLAND	12,000 00	2,000 00	2,000 00 12,000 00
REBUILDING TOGETHER PENINSULA	10,000 00		10,000 00
REBUILDING TOGETHER SAN FRANCISCO	10,000 00		10,000 00
REBUILDING TOGETHER SOLANO COUNTY INC RECREATION ENCOURAGES COMMUNITY INC	3,800 00	1,000 00	4,800 00
RED BLUFF JOINT UNION HIGH SCHOOL DISTRICT	2,500 00 5,000 00		2,500 00 5,000 00
REDWOOD AGRICULTURAL EDUCATION FOUNDATION	1,500 00		1,500 00
REDWOOD CITY INTERNATIONAL		2,500 00	2,500 00
REDWOOD CITY LIBRARY FOUNDATION REDWOOD CITY POLICE ACTIVITIES LEAGUE INC		1,000 00 5,000 00	1,000 00 5,000 00
REDWOOD COAST MUSIC FESTIVALS INC	5,000 00	3,000 00	5,000 00
REEDLEY PARKS RECREATION FOUNDATION	2,500 00		2,500 00
REGENTS OF THE UNIVERSITY OF CALIFORNIA REGENTS OF THE UNIVERSITY OF CALIFORNIA AT BERKELEY	1,000 00	25,000 00 20,000 00	26,000 00 20,000 00
REGIONAL PARKS FOUNDATION	15,000 00	20,000 00	15,000 00
REHABILITATION SERVICES OF NORTHERN CALIFORNIA	5,000 00	500 00	5,500 00
RENAISSANCE ENTREPRENEURSHIP CENTER	15,000 00	2.500.00	15,000 00
RESOURCE CONSERVATION DISTRICT OF SANTA CRUZ COUNTY RESOURCES FOR THE FUTURE	2,500 00	2,500 00 25,000 00	5,000 00 25,000 00
RESOURCES LEGACY FUND	3,000 00	1,000 00	4,000 00
RICHMOND DISTRICT NEIGHBORHOOD CENTER, INC	13,000 00		13,000 00
RIDE TO WALK	5,000 00	1,000 00	1,000 00
RIPON CHAMBER FOUNDATION RISING SUN ENERGY CENTER	10,000 00		5,000 00 10,000 00
RITTER CENTER		1,000 00	1,000 00
RIVER CATS FOUNDATION	2,000 00		2,000 00
RIVER CITY HIGH SCHOOL MUSIC BOOSTERS ROBERTS FAMILY DEVELOPMENT CENTER	1,500 00	1,000 00	1,500 00 1,000 00
ROCKEFELLER PHILANTHROPY ADVISORS INC	40,000 00	1,000 00	40,000 00
ROCKLIN POLICE OFFICERS ASSOCIATION MATT REDDING MEMORIAL FOUNDATION		1,000 00	1,000 00
ROCKLIN UNIFIED SCHOOL DISTRICT		1,500 00	1,500 00

CHARITABLE ORGANIZATION	UTILITY (\$)	FOUNDATION* (\$)	TOTAL (\$)
RODEO YOUTH MENTORING PROGRAM INC	2,000 00		2,000 00
ROSEVILLE COMMUNITY DEVELOPMENT CORPORATION, INC		5,000 00	5,000 00
ROSIE THE RIVETER TRUST ROTARY CHARITIES OF DAVIS	2,000 00 2,000 00	1,000 00	3,000 00 2,000 00
ROTARY CLUB OF BURNEY FOUNDATION	4,500 00		4,500 00
ROTARY CLUB OF MENLO PARK FOUNDATION		2,500 00	2,500 00
ROTARY CLUB OF PISMO BEACH-FIVE CITIES CHARITABLE FOUNDATION ROTARY CLUB OF SAN JOSE FOUNDATION INC	2,500 00	4.500.00	2,500 00
ROTARY CLUB OF SAN JUSE FOUNDATION INC. ROTARY CLUB OF SAN LUIS OBISPO DE TOLOSA CHARITIES INC	10,500 00	4,500 00 2,500 00	15,000 00 2,500 00
ROTARY CLUB OF SANTA CRUZ SUNRISE FOUNDATION INC	2,000 00	,	2,000 00
ROTARY CLUB OF SANTA ROSA FOUNDATION	1,000 00		1,000 00
RUBICON PROGRAMS INC RUNNING START	3,000 00 10,000 00	15,000 00	3,000 00 25,000 00
RUSSIAN RIVER ROTARY FOUNDATION	2,500 00	15,000 00	2,500 00
SAC CULTURAL HUB MEDIA FOUNDATION	500 00	2,500 00	3,000 00
SACRAMENTO BLACK CHAMBER OF COMMERCE FOUNDATION INC SACRAMENTO BUSINESS SERVICES CENTER	6,000 00	9,000 00	15,000 00
SACRAMENTO FOOD BANK SERVICES SACRAMENTO FOOD BANK SERVICES	15,000 00 20,000 00		15,000 00 20,000 00
SACRAMENTO GAY AND LESBIAN CENTER	2,000 00		2,000 00
SACRAMENTO HABITAT FOR HUMANITY	10,000 00	70,000 00	80,000 00
SACRAMENTO KINGS FOUNDATION SACRAMENTO LOAVES AND FISHES	10,000 00	1,000 00	10,000 00 1,000 00
SACRAMIENTO LOAVES AND FISHES SACRAMIENTO NEIGHBORHOOD HOUSING SERVICES INC	5,000 00	1,000 00	5,000 00
SACRAMENTO REGION COMMUNITY FOUNDATION	8,500 00		8,500 00
SACRAMENTO RIVER DISCOVERY CENTER INC		3,500 00	3,500 00
SACRAMENTO SELF HELP HOUSING INC SACRED HEART COMMUNITY SERVICE	1,000 00	12,000 00	1,000 00 12,000 00
SAFE ALTERNATIVES TO VIOLENT ENVIRONMENTS, INC	1,000 00	12,000 00	1,000 00
SAGE MENTORSHIP PROJECT INC	5,000 00		5,000 00
SAINT FRANCIS FOUNDATION	1,500 00	25,000 00	26,500 00
SAINT HOPE ACADEMY SALINAS AREA CHAMBER OF COMMERCE FOUNDATION	10,000 00	1,000 00	10,000 00 1,000 00
SALMON RESTORATION ASSOCIATION OF CALIFORNIA INC	2,500 00	1,000 00	2,500 00
SALMONID RESTORATION FEDERATION	2,500 00		2,500 00
SAMARITAN HOUSE		2,500 00	2,500 00
SAN BENITO COUNTY HERITAGE FOUNDATION SAN BRUNO MOUNTAIN WATCH	2,000 00	2,500 00 2,000 00	2,500 00 4,000 00
SAN CARLOS EDUCATIONAL FOUNDATION	2,000 00	5,000 00	5,000 00
SAN DIEGO PROFESSIONAL CHAPTER OF THE SOCIETY OF HISPANIC PROFESSIONAL ENGINEERS INC		5,000 00	5,000 00
SAN FRANCISCO AIDS FOUNDATION	50,000 00		50,000 00
SAN FRANCISCO ASSOCIATION OF REALTORS FOUNDATION SAN FRANCISCO BALLET ASSOCIATION	2,500 00 35,000 00	50,000 00	2,500 00 85,000 00
SAN FRANCISCO BAY AREA CHAPTER OF THE NATIONAL BLACK M B A ASSOC	1,000 00	4,000 00	5,000 00
SAN FRANCISCO BAY AREA SPORTS HALL OF FAME	85,000 00		85,000 00
SAN FRANCISCO BICYCLE COALITION EDUCATION FUND INC	2,500 00		2,500 00
SAN FRANCISCO CHAMBER OF COMMERCE FOUNDATION SAN FRANCISCO CHAPTER OF THE A PHILLIP RANDOLPH INSTITUTE	69,715 00 95,000 00		69,715 00 95,000 00
SAN FRANCISCO DAY SCHOOL	75,000 00	2,000 00	2,000 00
SAN FRANCISCO EDUCATION FUND	2,375 00		2,375 00
SAN FRANCISCO FIREFIGHTERS TOY PROGRAM SAN FRANCISCO FIRST TEE		55,000 00	55,000 00
SAN FRANCISCO FLEET WEEK ASSOCIATION	5,000 00	50,000 00	50,000 00 5,000 00
SAN FRANCISCO FOOD BANK	25,000 00	50,000 00	75,000 00
SAN FRANCISCO FOUNDATION	5,250 00	1,410 00	6,660 00
SAN FRANCISCO GENERAL HOSPITAL FOUNDATION SAN FRANCISCO JAZZ ORGANIZATION	25,000 00 10,000 00	25,000 00	50,000 00 10,000 00
SAN FRANCISCO LESBIAN GAY BISEXUAL TRANSGENDER COMMUNITY CENTER	10,000 00		10,000 00
SAN FRANCISCO LESBIAN GAY FREEDOM DAY PARADE AND CELEBRATION COMMITTEE INC	5,500 00	8,000 00	13,500 00
SAN FRANCISCO MUSEUM OF MODERN ART	31,000 00	50,000 00	81,000 00
SAN FRANCISCO NEIGHBORHOOD THEATER FOUNDATION SAN FRANCISCO OPERA ASSOCIATION	5,000 00	15,000 00	5,000 00 15,000 00
SAN FRANCISCO OPERA GUILD	18,000 00	15,000 00	18,000 00
SAN FRANCISCO PARKS ALLIANCE/SAN FRANCISCO PARKS TRUST INC	41,000 00	5,000 00	46,000 00
SAN FRANCISCO PLANNING AND URBAN RESEARCH ASSOCIATION SAN FRANCISCO POLICE ACTIVITIES LEAGUE	85,000 00 2,000 00		85,000 00 2,000 00
SAN FRANCISCO FEBELS	2,000 00	5,000 00	5,000 00
SAN FRANCISCO SAFE, INC		1,500 00	1,500 00
SAN FRANCISCO SHANGHAI FRIENDSHIP COMMITTEE	5,000 00		5,000 00
SAN FRANCISCO SPECIAL EVENTS COMMITTEE SAN FRANCISCO STATE UNIVERSITY FOUNDATION	10,000 00 25,000 00		10,000 00 25,000 00
SAN FRANCISCO SYMPHONY	140,000 00	70,000 00	210,000 00
SAN FRANCISCO ZEN CENTER	5,000 00		5,000 00
SAN FRANCISCO ZOOLOGICAL SOCIETY	10,000 00	15,000 00	25,000 00
SAN FRANCISCO-MANILA SISTER CITY COMMITTEE SAN JOAQUIN A PLUS INC	2,000 00 10,000 00		2,000 00 10,000 00
SAN JOAQUIN COUNTY HISPANIC FOUNDATION INC	5,000 00		5,000 00
SAN JOAQUIN COUNTY OFFICE OF EDUCATION EDUCATIONAL FOUNDATION	7,500 00	4,000 00	11,500 00
SAN JOAQUIN FARM BUREAU FOUNDATION SAN JOAQUIN JUNIOR GOLF FOUNDATION	2,500 00 5,000 00	2,500 00	5,000 00 5,000 00
SAN JOAQUIN JUNIOR GOLF FOUNDATION SAN JOAQUIN PRIDE CENTER INC	8,000 00		8,000 00
SAN JOAQUIN RIVER PARKWAY & CONSERVATION TRUST, INC	-,	5,000 00	5,000 00
SAN JOSE DOWNTOWN FOUNDATION	10,850 00	4,650 00	15,500 00
SAN JOSE EARTHQUAKES COMMUNITY FUND SAN JOSE GRAIL FAMILY SERVICES	123,150 00 5,000 00		123,150 00 5,000 00
SAN JOSE GRAIL FAMILY SERVICES SAN JOSE PARKS FOUNDATION	5,000 00 10,500 00	12,400 00	5,000 00 22,900 00
SAN JOSE STAGE COMPANY	2,100 00	900 00	3,000 00
SAN JUAN EDUCATION FOUNDATION	1,100 00		1,100 00
SAN JUAN-AROMAS TENNIS & FITNESS SAN LEANDRO EDUCATION FOUNDATION	1,000 00 1,500 00		1,000 00 1,500 00
SAN LUIS OBISPO COMMUNITY LEADERSHIP FOUNDATION	1,500 00	5,000 00	5,000 00
SAN LUIS OBISPO COUNTY COMMUNITY COLLEGE DISTRICT CUESTA COLLEGE	2,500 00		2,500 00

CHARITABLE ORGANIZATION	UTILITY (\$)	FOUNDATION* (\$)	TOTAL (\$)
SAN LUIS OBISPO COUNTY COMMUNITY FOUNDATION	6,000 00		6,000 00
SAN LUIS OBISPO COUNTY OFFICE OF EDUCATION		5,000 00	5,000 00
SAN LUIS OBISPO COUNTY SHERIFF'S ADVISORY COUNCIL	1,000 00	1 000 00	1,000 00
SAN LUIS OBISPO COUNTY SYMPHONY SAN LUIS OBISPO COUNTY WOMENADE		1,000 00 1,000 00	1,000 00 1,000 00
SAN LUIS OBISPO LAW ENFORCEMENT ASSISTANCE FOUNDATION		2,000 00	2,000 00
SAN LUIS OBISPO LEGAL ASSISTANCE FOUNDATION		1,500 00	1,500 00
SAN LUIS OBISPO REGIONAL TRANSIT AUTHORITY	10,000,00	1,000 00	1,000 00
SAN MATEO COUNTY COMMUNITY COLLEGE FOUNDATION SAN MATEO COUNTY HISTORICAL ASSOCIATION	10,000 00 3,000 00		10,000 00 3,000 00
SAN MATEO COUNTY PARKS AND RECREATION FOUNDATION	3,000 00	7,500 00	7,500 00
SAN MATEO COUNTY SHERIFFS ACTIVITIES LEAGUE	5,000 00		5,000 00
SAN MATEO COUNTY UNION COMMUNITY ALLIANCE	24.500.00	5,000 00	5,000 00
SAN MATEO POLICE ACTIVITIES LEAGUE SAN RAMON PRESBYTERIAN CHURCH	24,500 00 5,000 00		24,500 00 5,000 00
SAN RAMON VALLEY EDUCATION FOUNDATION	5,000 00		5,000 00
SANCHEZ FAMILY FOUNDATION	1,900 00		1,900 00
SAND CITY	2,500 00		2,500 00
SANDY HOOK PROMISE FOUNDATION SANGER UNIFIED SCHOOL DISTRICT	2,500 00 1,000 00		2,500 00 1,000 00
SANTA CLARA COUNTY OPEN SPACE AUTHORITY	2,500 00	2,500 00	5,000 00
SANTA CLARA COUNTY VETERANS ALLIANCE	4,500 00		4,500 00
SANTA CLARA FIRE SAFE COUNCIL INC	4,550 00	1,950 00	6,500 00
SANTA CRUZ NEIGHBORS INC SANTA MARIA VALLEY COMMUNIY FOUNDATION	5,500 00	1,000 00 4,000 00	1,000 00 9,500 00
SANTA MARIA VALLEY YOUNG MENS CHRISTIAN ASSOCIATION	2,500 00	4,000 00	2,500 00
SANTA ROSA JUNIOR COLLEGE FOUNDATION	1,500 00		1,500 00
SATELLITE AFFORDABLE HOUSING ASSOCIATES	1,000 00		1,000 00
SAVE OUR SHORES SAVE THE BAY	2,500 00	5 000 00	2,500 00 50,000 00
SCHOLARSHIP AMERICA INC	45,000 00 114,670 00	5,000 00 851,000 00	965,670 00
SCHOOL OF ARTS AND CULTURE AT MHP	7,000 00	051,000 00	7,000 00
SCHWAB CHARITABLE FUND	5,000 00		5,000 00
SECOND HARVEST FOOD BANK OF SAN JOAQUIN & STANISLAUS COUNTY INC	7,500 00		7,500 00
SECOND HARVEST FOOD BANK OF SANTA CLARA & SAN MATEO COUNTIES SECOND HARVEST FOOD BANK SERVING SANTA CRUZ	10,000 00 2,500 00	5,000 00	10,000 00 7,500 00
SELF-ESTEM	2,000 00	3,000 00	2,000 00
SELF-HELP FOR THE ELDERLY	25,000 00		25,000 00
SELMA COMMUNITY ENHANCEMENT CORPORATION	1,500 00	4.500.00	1,500 00
SELMA PUBLIC EDUCATION FOUNDATION SENECA FAMILY OF AGENCIES	1,500 00	1,500 00	1,500 00 1,500 00
SENIOR ADVOCACY NETWORK	2,000 00		2,000 00
SENTINELS OF FREEDOM SCHOLARSHIP FOUNDATION	61,000 00	10,000 00	71,000 00
SEQUOIA PARK ZOO FOUNDATION	10,000 00		10,000 00
SERVANT HEARTS SERVICE CORPS OF RETIRED EXECUTIVES ASSOCIATION	1,000 00	1,500 00	1,000 00 1,500 00
SERVICE CORES OF RETIRED EXECUTIVES ASSOCIATION SERVICE LEAGUE OF SAN MATEO COUNTY	2,500 00	1,500 00	2,500 00
SF SB LEGACY INC	25,000 00		25,000 00
SFMADE, INC	50,000 00	15,000 00	65,000 00
SHANNON NICOLE LEMIEUX MEMORIAL FUND	12 000 00	1,000 00	1,000 00
SHARE OUR STRENGTH INC SHASTA UNION HIGH SCHOOL DISTRICT	12,000 00 1,000 00		12,000 00 1,000 00
SHE SHOULD RUN	205,000 00	20,000 00	225,000 00
SHELTER PROVIDERS OF NORTHERN CALIFORNIA INC	8,000 00		8,000 00
SHEPHERD'S GATE	7,500 00	5 000 00	7,500 00
SHERIFFS CHARITIES INC SHRINERS HOSPITALS FOR CHILDREN	1,000 00	5,000 00 3,000 00	5,000 00 4,000 00
SIERRA COLLEGE FOUNDATION	11,000 00	2,000	11,000 00
SIERRA FOOTHILL CONSERVANCY		2,500 00	2,500 00
SIERRA NEVADA MEMORIAL HOSPITAL FOUNDATION	2,000 00		2,000 00
SIERRA REPERTORY THEATRE SILICON VALLEY COUNCIL OF NONPROFITS	5,000 00 11,550 00	4.950 00	5,000 00 16,500 00
SILICON VALLEY EDUCATION FOUNDATION	14,000 00	6,000 00	20,000 00
SILICON VALLEY LEADERSHIP		2,000 00	2,000 00
SILICON VALLEY LEADERSHIP GROUP SUSTAINABLE VALLEY FOUNDATION SLO BASEBALL ALLIANCE FOUNDATION	2,000 00	10,000 00	10,000 00
SLO BASEBALL ALLIANCE FOUNDATION SLO NOOR FOUNDATION	2,000 00		2,000 00 2,000 00
SOCCER ACADEMY OF MERCED INC	3,000 00		3,000 00
SOCIAL AND ENVIRONMENTAL ENTREPRENEURS INC	4,000 00		4,000 00
SOCIETY FOR ART PUBLICATIONS OF THE AMERICAS SOCIETY FOR CALIFORNIA ARCHAEOLOGY	1,000 00 1,000 00	1,000 00	1,000 00 2,000 00
SOCIETY FOR THE PREVENTION OF CRUELTY TO ANIMALS OF SOLANO CNTY	950 00	4,050 00	5,000 00
SOCIETY OF HISPANIC PROFESSIONAL ENGINEERS (SHPE) BAKERSFIELD PROFESSIONAL CHAPTER	,,,,,,,,,,,,,,,,,,,,,,,,,,,,,,,,,,,,,,,	1,000 00	1,000 00
SOCIETY OF HISPANIC PROFESSIONAL ENGINEERS FRESNO		2,000 00	2,000 00
SOCIETY OF WOMEN ENCINEERS	3,500 00 11,000 00	22,500 00	3,500 00 33,500 00
SOCIETY OF WOMEN ENGINEERS SOLANO COALITION FOR BETTER HEALTH	5,000 00	22,300 00	5,000 00
SOLANO COMMUNITY COLLEGE EDUCATIONAL FOUNDATION	6,100 00	1,400 00	7,500 00
SOLANO COMMUNITY FOUNDATION	10,000 00		10,000 00
SOLANO COUNTY FAIR ASSOCIATION SOME CAME ALL THE LOFY OF AMES FOUNDATION INC	5,000 00		5,000 00
SOME GAVE ALL THE JOEY GRAVES FOUNDATION INC SOMOS MAYFAIR INC	1,500 00 7,000 00	3,000 00	1,500 00 10,000 00
SONOMA COUNTY FAIR & EXPOSITION INC	40,000 00	3,000 00	40,000 00
SONOMA COUNTY FIRE CHIEFS ASSOCIATION		5,000 00	5,000 00
SONOMA COUNTY JUNIOR COLLEGE DISTRICT	1,000 00	2.500 **	1,000 00
SONOMA COUNTY REGIONAL PARKS FOUNDATION SONOMA STATE UNIVERSITY	2,500 00 2,500 00	2,500 00	5,000 00 2,500 00
SONORA AREA FOUNDATION	5,000 00		5,000 00
SOUTH SKYLINE FIRE SAFE COUNCIL		1,000 00	1,000 00
SOUTHERN CALIFORNIA LEAD FOUNDATION	2,000 00		2,000 00
SOUTHWEST DISTRICT KIWANIS FOUNDATION		1,000 00	1,000 00

CHARITABLE ORGANIZATION	UTILITY (\$)	FOUNDATION* (\$)	TOTAL (\$)
SPANISH-SPEAKING UNITY COUNCIL OF ALAMEDA COUNTY INC		20,000 00	20,000 00
SPARK	2,000 00		2,000 00
SPARTAN FOUNDATION INC	15,000 00		15,000 00
SPECIAL OLYMPICS OF NORTHERN CALIFORNIA SPECIAL OLYMPICS SOUTHERN CALIFORNIA	1,750 00 3,000 00		1,750 00 3,000 00
SPECIAL SERVICE FOR GROUPS INC	3,000 00	4,500 00	4,500 00
SPEEDWAY CHILDRENS CHARITIES	10,000 00		10,000 00
SPIRIT OF UNITY IN NAPA DBA PUERTAS ABIERTAS COMMUNITY RESOURCE CENTER	5,000 00	2 000 00	5,000 00
SPOKES-NONPROFIT SUPPORT CENTER SQUARE AND CIRCLE CLUB	7,000 00 1,000 00	3,000 00	10,000 00 1,000 00
ST ANTHONY FOUNDATION	1,000 00	30,000 00	30,000 00
ST JOHNS SHELTER FOR WOMEN AND CHILDREN		5,000 00	5,000 00
ST JOSEPH HOSPITAL EUREKA	5,000 00	1 000 00	5,000 00
ST VINCENT DE PAUL SOCIETY OF MARIN COUNTY ST JEANNE DE LESTONNAC FREE CLINIC	2,500 00	1,000 00	1,000 00 2,500 00
ST ROSE HOSPITAL FOUNDATION	1,500 00		1,500 00
STAND UP PLACER, INC	1,000 00		1,000 00
STANISLAUS COMMUNITY FOUNDATION	2,000 00		2,000 00
STARVISTA STATE CENTER COMMUNITY COLLEGE FOUNDATION	4,500 00 17,000 00		4,500 00 17,000 00
STATE OF CALIFORNIA DEPARTMENT OF PARKS AND RECREATION	3,000 00		3,000 00
STERN GROVE FESTIVAL ASSOCIATION	20,000 00		20,000 00
STILES HALL	5 000 00	50,000 00	50,000 00
STOCKTON THUNDER AND LIGHTNING FOUNDATION STOCKTON UNIFIED SCHOOL DISTRICT	5,000 00 10,000 00		5,000 00 10,000 00
STONE SOUP FRESNO	10,000 00	1,000 00	1,000 00
STRATEGIES FOR THE GLOBAL ENVIRONMENT		35,000 00	35,000 00
STREET ACADEMY FOUNDATION	5 500 00	2,000 00	2,000 00
STREET SOCCER USA INC STRIVE SURVIVE SUCCEED	7,500 00 2,000 00		7,500 00 2,000 00
SINDAY FRIENDS FOUNDATION	2,000 00		2,000 00
SUNNYVALE COMMUNITY SERVICES	3,800 00	1,200 00	5,000 00
SUPER STARS LITERACY INC	4,000 00	5 000 00	4,000 00
SUSTAINABLE CONSERVATION SUSTAINABLE CONTRA COSTA	2,500 00 5,000 00	5,000 00	7,500 00 5,000 00
SUSTAINABLE SAN MATEO COUNTY	7,000 00	3,000 00	10,000 00
SUTTER BUTTES REGIONAL LAND TRUST	.,	1,000 00	1,000 00
SUTTER HEALTH SACRAMENTO SIERRA REGION		3,000 00	3,000 00
SUTTER ROSEVILLE MEDICAL CENTER FOUNDATION SWORDS TO PLOWSHARES VETERANS RIGHTS ORGANIZATION		8,500 00 3,000 00	8,500 00 3,000 00
SWORDS TO FLOWSHARES VEIERANS RIGHTS ORGANIZATION TAFT COLLEGE FOUNDATION		5,000 00	5,000 00
TEAM GIVING, INC		2,500 00	2,500 00
TEATRO NAHUAL	1,500 00		1,500 00
TEHACHAPI MOUNTAIN RODEO ASSOCIATION TELEGRAPH HILL NEIGHBORHOOD ASSOCIATION	5,000 00	5,000 00	5,000 00 5,000 00
THE ALLAN HANCOCK COLLEGE FOUNDATION	10,500 00	3,000 00	10,500 00
THE ALLIANCE TO SAVE ENERGY	25,000 00	30,000 00	55,000 00
THE ARC SAN FRANCISCO	4,500 00	13,000 00	17,500 00
THE BAKERSFIELD FOUNDATION THE BOARD OF TRUSTEES OF THE LELAND STANFORD JUNIOR UNIVERSITY	25,000 00 25,500 00		25,000 00 25,500 00
THE BREAD PROJECT	1,000 00	2,000 00	3,000 00
THE BRITTON FUND	5,000 00		5,000 00
THE CALIFORNIA MUSEUM FOR HISTORY, WOMEN AND THE ARTS	10,000 00	15,000 00	25,000 00
THE CALIFORNIA STATE PARKS FOUNDATION THE CENTER FOR LAND-BASED LEARNING	75,000 00 2,000 00	125,000 00 3,000 00	200,000 00 5,000 00
THE CLIMATE REGISTRY	27,500 00	3,000 00	27,500 00
THE COMMONWEALTH CLUB OF CALIFORNIA	25,000 00		25,000 00
THE COMMUNITY PARTNERSHIP FOR FAMILIES OF SAN JOAQUIN	10.200.00	5,000 00	5,000 00
THE CONFERENCE BOARD THE DAVIS STREET COMMUNITY CENTER INCORPORATED	49,200 00 6,000 00	1,500 00	49,200 00 7,500 00
THE DIABLO SYMPHONY ASSOCIATION	0,000 00	2,000 00	2,000 00
THE DOWN SYNDROME CONNECTION OF THE BAY AREA		10,000 00	10,000 00
THE ECONOMIC ALLIANCE FOUNDATION THE ECONOMIC DEVELOPMENT CORPORATION OF FLOOR ADD COLDITY.	4,000 00 7,900 00	5 100 00	4,000 00
THE ECONOMIC DEVELOPMENT CORPORATION OF EL DORADO COUNTY THE FOREST FOUNDATION	1,500 00	5,100 00	13,000 00 1,500 00
THE FOUNDATION FCOE, INC	42,500 00		42,500 00
THE FOX THEATRE FOUNDATION	2,500 00		2,500 00
THE FRANKLIN AND ELEANOR ROOSEVELT INSTITUTE THE GATHERING INN	2,500 00 2,000 00		2,500 00 2,000 00
THE GREENLINING INSTITUTE	245,000 00		245.000 00
THE HEALTH TRUST	2,250 00	6,750 00	9,000 00
THE JEFFERSON AWARDS FOR PUBLIC SERVICE (AMERICAN INSTITUTE)	10,000 00	20,000 00	30,000 00
THE JUSTICE AND DIVERSITY CENTER OF THE BAR ASSOCIATION OF SAN FRANCISCO THE KEYSTONE CENTER	2,500 00 35,000 00		2,500 00 35,000 00
THE LAND CONSERVANCY OF SAN LUIS OBISPO COUNTY	5,000 00	25,000 00	30,000 00
THE LEAGUE OF VOLUNTEERS	1,500 00		1,500 00
THE LEGAL AID SOCIETY - ELC	2,500 00		2,500 00 5,000 00
THE LIME FOUNDATION THE MARINE MAMMAL CENTER	5,000 00 10,000 00	95,000 00	5,000 00 105,000 00
THE MEXICAN MUSEUM	10,000 00	50,000 00	50,000 00
THE NATIONAL ARBOR DAY FOUNDATION		25,000 00	25,000 00
THE NORTH COAST ENVIRONMENTAL CENTER	25 000 00	1,000 00	1,000 00
THE OAKLAND MILITARY INSTITUTE COLLEGE PREPARATORY ACADEMY THE PANETTA INSTITUTE FOR PUBLIC POLICY	25,000 00 30,000 00		25,000 00 30,000 00
THE PLEASANT HILL COMMUNITY FOUNDATION	25,000 00	25,000 00	50,000 00
THE REPRESENTATION PROJECT	5,000 00	85,000 00	90,000 00
THE RESOURCE CONNECTION OF AMADOR AND CALAVERAS COUNTIES	1,500 00		1,500 00
THE RICHMOND/ERMET FOUNDATION THE SALVADORAN-AMERICAN LEADERSHIP AND EDUCATIONAL FUND	46,500 00 10,000 00	10,000 00	46,500 00 20,000 00
THE SALVATION ARMY	27,000 00	358,332 00	385,332 00
THE SAN CARLOS PARKS & RECREATION FOUNDATION INC	42,500 00	7,500 00	50,000 00

CHARITABLE ORGANIZATION	UTILITY (\$)	FOUNDATION* (\$)	TOTAL (\$)
THE SAN FRANCISCO BAY TRAIL	3,000 00	1,000 00	4,000 00
THE SIERRA FUND	5,000 00		5,000 00
THE SOCIETY OF HISPANIC PROFESSIONAL ENGINEERS FOUNDATION	10,000 00	10,100 00	20,100 00
THE TIDES FOUNDATION THE TRUST FOR PUBLIC LAND	5,000 00	10,000 00	5,000 00 10,000 00
THE UNIVERSITY FOUNDATION CALIFORNIA STATE UNIVERSITY CHICO	10,000 00	10,000 00	10,000 00
THE VOLUNTEER CENTER SERVING SAN FRANCISCO AND SAN MATEO COUNTIES	13,500 00	17,250 00	30,750 00
THE WOMENS CENTER OF SAN JOAQUIN COUNTY	1,500 00		1,500 00
THOMAS ALVA EDISON FOUNDATION THOMASIANS, U S A	50,000 00	2,000 00	50,000 00 2,000 00
THRIVE ALLIANCE	3,000 00	2,000 00	3,000 00
THUMBS UP, CANCER DOWN		1,000 00	1,000 00
TIDES CENTER	2,000 00	10,000 00	12,000 00
TOPOCK 66 FOUNDATION TOPOCK ELEMENTARY SCHOOL DISTRICT #12		1,000 00 1,000 00	1,000 00 1,000 00
TOWER FOUNDATION OF SAN JOSE STATE UNIVERSITY	22,500 00	4,500 00	27,000 00
TOWN OF WINDSOR	4,200 00	800 00	5,000 00
TOWN OF YOUNTVILLE	2.500.00	1,000 00	1,000 00
TRACYS KIDS INC TRADESWOMEN INCORPORATED	2,500 00 1,000 00	4,000 00	2,500 00 5,000 00
TRAINING INSTITUTE FOR LEADERSHIP ENRICHMENT	2,000 00	5,000 00	7,000 00
TRANSGENDER LAW CENTER	12,000 00		12,000 00
TREE DAVIS	3,750 00	3,750 00	7,500 00
TREE FRESNO TRINIDAD COASTAL LAND TRUST	4,350 00	2,500 00 2,000 00	6,850 00 2,000 00
TRINITY CENTER WALNUT CREEK	4,000 00	2,000 00	4,000 00
TROUT UNLIMITED	2,500 00	7,500 00	10,000 00
TRUST FOR CONSERVATION INNOVATION	25,000 00		25,000 00
TULARE COUNTY FARM BUREAU EDUCATIONAL & SCHOLARSHIP FUND TULEYOME	1,000 00	1,500 00	1,000 00 1,500 00
TUOLUMNE COUNTY ALLIANCE FOR RESOURCES AND ENVIRONMENT INC	3,000 00	2,000 00	5,000 00
TUOLUMNE RIVER PRESERVATION TRUST	2,500 00		2,500 00
UASPIRE INC		2,500 00	2,500 00
UC SANTA CRUZ FOUNDATION UCLA FOUNDATION		10,000 00 25,000 00	10,000 00 25,000 00
UNITED CEREBRAL PALSY ASSOCIATION	5,000 00	23,000 00	5,000 00
UNITED CEREBRAL PALSY ASSOCIATION INC OF STANISLAUS COUNTY	1,000 00		1,000 00
UNITED CEREBRAL PALSY OF SAN LUIS OBISPO	2,500 00		2,500 00
UNITED IRISH SOCIETIES UNITED NATIONS FOUNDATION	5,000 00 125,000 00		5,000 00 125,000 00
UNITED NEGRO COLLEGE FUND	27,000 00		27,000 00
UNITED ROOTS	5,000 00		5,000 00
UNITED STATES HISPANIC CHAMBER OF COMMERCE FOUNDATION	34,200 00	30,000 00	64,200 00
UNITED STATES PAN ASIAN AMERICAN CHAMBER OF COMMERCE EDUCATION FOUNDATION UNITED WAY BAY AREA	5,000 00 560,000 00		5,000 00 560,000 00
UNITED WAY FRESNO AND MADERA COUNTIES	5,000 00		5,000 00
UNITED WAY OF SAN JOAQUIN COUNTY	10,000 00		10,000 00
UNITED WAY OF SAN LUIS OBISPO COUNTY	5,000 00	2 270 00	5,000 00
UNITED WAY OF SANTA CRUZ COUNTY UNIVERSITY CORPORATION AT MONTEREY BAY	5,230 00	2,270 00 2,500 00	7,500 00 2,500 00
UNIVERSITY OF CALIFORNIA MERCED FOUNDATION	5,000 00	2,300 00	5,000 00
UNIVERSITY OF CALIFORNIA SAN FRANCISCO FOUNDATION	35,000 00		35,000 00
UNIVERSITY OF CALIFORNIA SANTA BARBARA UNIVERSITY OF CALIFORNIA. DAVIS FOUNDATION	2,500 00 10,000 00	90,000 00	2,500 00 100,000 00
UNIVERSITY OF CALIFORNIA, DAVIS FOUNDATION UNIVERSITY OF SAN FRANCISCO	12,500 00	90,000 00	12,500 00
UPWARDLY GLOBAL	12,500 00		12,500 00
URBAN ALLIANCE FOUNDATION INC	12,500 00		12,500 00
URBAN RELEAF USA CARES CORPORATION	3,750 00 35,000 00	3,750 00	7,500 00 35,000 00
VACAVILLE NEIGHBORHOOD BOYS & GIRLS CLUB	33,000 00	5,000 00	5,000 00
VALLEJO NAVAL AND HISTORIC MUSEUM INCORPORATED		2,500 00	2,500 00
VALLEJO OUTREACH INC	4,500 00		4,500 00
VALLEY CHILDRENS HEALTHCARE FOUNDATION VALLEY CHILDRENS HOSPITAL	1,500 00	1,000 00	1,000 00 1,500 00
VALLEY CHURCHES UNITED	1,500 00	4,000 00	4,000 00
VALLEY VERDE	1,000 00	4,000 00	5,000 00
VENTANA WILDLIFE SOCIETY	2 000 00	15,000 00	15,000 00
VETERANS EQUITY CENTER VETERANS IN COMMUNITY ADVOCACY/AMERICAN GI FORUM	2,000 00 2,000 00		2,000 00 2,000 00
VETFUND FOUNDATION	10,500 00	14,500 00	25,000 00
VETSINTECH	10,000 00	10,000 00	20,000 00
VICTORY IN PRAISE CHURCH VIETNAMESE YOUTH DEVELOPMENT CENTER	2,000 00 2,500 00		2,000 00 2,500 00
VOLUNTEERS IN MEDICINE - SAN FRANCISCO	10,000 00		10,000 00
VOLUNTEERS OF AMERICA INC	3,000 00	1,000 00	4,000 00
VOTO LATINO INC	110,000 00	5 000 °°	110,000 00
WACE EDUCATIONAL FOUNDATION WASHINGTON HOSPITAL HEALTHCARE FOUNDATION	3,000 00	5,000 00	5,000 00 3,000 00
WASHINGTON HOSPITAL HEALTHCARE FOUNDATION WATER EDUCATION FOUNDATION	3,000 00	3,500 00	3,500 00
WATSONVILLE POLICE ACTIVITIES LEAGUE INC	2,000 00		2,000 00
WE CARE SOLAR, INC		286,894 00	286,894 00
WEAVE INCORPORATED WENDER WEIS FOUNDATION FOR CHILDREN	2,000 00 5,000 00	1,500 00	3,500 00 5,000 00
WEST BAY LOCAL DEVELOPMENT CORPORATION	2,500 00		2,500 00
WEST CONTRA COSTA BUSINESS DEVELOPMENT CENTER		5,000 00	5,000 00
WEST FRESNO HEALTH CARE COALITION	2,500 00	7 500 00	2,500 00
WEST HILLS COMMUNITY COLLEGE FOUNDATION WEST SACRAMENTO FOUNDATION	1,000 00	7,500 00	7,500 00 1,000 00
WEST VALLEY COMMUNITY SERVICES OF SANTA CLARA COUNTY INC	1,000 00		1,000 00
WESTERN GOVERNORS FOUNDATION	15,000 00		15,000 00
WESTERN REGIONAL MINORITY SUPPLIER DEVELOPMENT COUNCIL	7,000 00	21,000 00	28,000 00

CHARITABLE ORGANIZATION	UTILITY (\$)	FOUNDATION* (\$)	TOTAL (\$)
WESTHAVEN VOLUNTEER FIRE DEPT		3,000 00	3,000 00
WESTSIDE COMMUNITY FOUNDATION	3,000 00		3,000 00
WESTSIDE COMMUNITY IMPROVEMENT ASSOCIATION		1,000 00	1,000 00
WILDCARE	10,000 00		10,000 00
WILDLIFE CENTER OF SILICON VALLEY		1,000 00	1,000 00
WILDLIFE HABITAT COUNCIL INC	10,000 00		10,000 00
WILDLIFE HERITAGE FOUNDATION		1,000 00	1,000 00
WILLIAM O LOCKRIDGE COMMUNITY FOUNDATION	2,500 00		2,500 00
WILLIE L BROWN JR CENTER ON POLITICS AND PUBLIC SERVICE	5,000 00		5,000 00
WINTERS FARM TO SCHOOL		1.000 00	1,000 00
WOMEN IN CALIFORNIA LEADERSHIP INC	21,000 00		21,000 00
WOMEN'S BUSINESS ENTERPRISE NATIONAL COUNCIL	10,000 00	5,000 00	15,000 00
WOMENS COUNCIL ON ENERGY AND THE ENVIRONMENT	10,000 00		10,000 00
WOMEN'S FOUNDATION OF CALIFORNIA	150,000 00		150,000 00
WOODLAND RECREATION FOUNDATION	7,500 00		7,500 00
WOODLAND TREE FOUNDATION		3,500 00	3,500 00
WORK TRAINING CENTER ASSOCIATION FOR THE HANDICAPPED	1,500 00		1,500 00
WORKING PARTNERSHIPS USA	7,525 00	8,975 00	16,500 00
WORLD INSTITUTE ON DISABILITY	9,000 00		9,000 00
XENOPHON THERAPEUTIC RIDING CENTER	7,500 00		7,500 00
YMCA OF SILICON VALLEY	8,000 00	3,000 00	11,000 00
YOLO BASIN FOUNDATION	2,500 00	.,	2,500 00
YOLO COUNTY OFFICE OF EDUCATION (YCOE)	_,,-	2,000 00	2,000 00
YOLO FARM TO FORK	2,550 00	,	2,550 00
YOLO INTERFAITH IMMIGRATION NETWORK	1,500 00		1,500 00
YOLO LAND TRUST	1,000 00		1,000 00
YOSEMITE FOUNDATION	1,500 00		1,500 00
YOSEMITE-SEQUOIA RESOURCE CONSERVATION & DEVELOPMENT COUNCIL	5,000 00		5,000 00
YOUNG MENS CHRISTIAN ASSOCIATION OF SAN FRANCISCO METROPOLITAN	52,500 00		52,500 00
YOUNG MENS CHRISTIAN ASSOCIATION OF THE CENTRAL BAY AREA	,	15,000 00	15,000 00
YOUNG MENS CHRISTIAN ASSOCIATION OF THE EAST BAY	7,000 00	5,000 00	12,000 00
YOUNG MENS CHRISTIAN ASSOCIATION SAN LUIS OBISPO	2,500 00	5,000 00	2,500 00
YOUNG WOMENS CHRISTIAN ASSOCIATION OF SILICON VALLEY	4,000 00		4,000 00
YOUR CAUSE, LLC	32,220 00	5,115,353 00	5,147,573 00
YOUTH LEADERSHIP INSTITUTE	32,220 00	1,500 00	1,500 00
YOUTH MAKING A DIFFERENCE	3,000 00	1,500 00	3,000 00
YOUTH OUTSIDE	3,000 00	5.000 00	5,000 00
YOUTH SPIRIT ARTWORKS	2,000 00	3.000 00	5,000 00
YOUTH VIOLENCE PREVENTION COUNCIL	1,500 00	3,000 00	1,500 00
YUBA SUTTER ECONOMIC DEVELOPMENT CORPORATION	1,500 00	5,000 00	5,000 00
YWCA OF SAN FRANCISCO, MARIN, SAN MATEO	1.000 00	5,000 00	1,000 00
YWCA OF SONOMA COUNTY	5,000 00		5,000 00
TOTAL CHARITABLE DONATIONS	13,000,000.00	15,000,000.00	28,000,000.00

^{*} PG&E Corporation Foundation donations are funded by PG&E Corporation and not Pacific Gas and Electric Company

COMPARED VALUE		ELECTRIC	GAS	COMMON	OTHER	ACCOUNT
COMMITTEE NAME	ACCOUNT	AMOUNT (\$)	AMOUNT (\$)	AMOUNT (\$)	AMOUNT (\$)	TOTAL (\$)
TOTAL CONTRIBUTIONS*		-	-	-	-	-

^{*}Pacific Gas and Electric Company made no contributions during the year ended December 31, 2016

ATTACHMENT A

Named Executive Officers, Officers¹ of Pacific Gas and Electric Company,

and Non-Officers of Pacific Gas and Electric Company with Base Salaries of \$250,000 or more

COMPENSATION GRANTED AND COMPENSATION OPPORTUNITY

			Base Salary	Short-Term Incentive Plan		Long-Term Incen	itive Program		Other Annual	Other One-Time
			Salary ²	Target Value ³	Restricted Sta Shares Granted	ock Units ⁴ Value at Grant	Performance Shares Granted	e <u>Shares⁵</u> Value at Grant	Other Annual ⁶	Other One-Time ⁷
		osed Proxy Statement				******		0.1.500.000	****	
Earley	Anthony	Chairman, Chief Executive Officer, and President	\$1,325,000	\$1,656,250	53,372	\$3,000,040	83,925	\$4,500,032	\$35,000	\$0
Halpin	Ed	SVP, Generation and Chief Nuclear Officer	\$575,700	\$316,635	21,446	\$1,280,062	7,834	\$420,058	\$20,000	\$0
Mistry	Dinyar	SVP, Human Resources	\$410,000	\$225,500	13,009	\$740,062	6,715	\$360,057	\$20,000	\$0
Park	Hyun	SVP and General Counsel ⁸	\$638,800	\$415,220	8,540	\$480,033	13,429	\$720,059	\$25,000	\$20,000
Simon	John	EVP, Corporate Services and Human Resources	\$520,000	\$338,000	10,675	\$600,042	16,786	\$900,061	\$25,000	\$0
Stavropoulos	Nickolas	President, Gas	\$665,000	\$498,750	16,012	\$900,035	25,178	\$1,350,036	\$25,000	\$0
Thomason	David	VP, Chief Financial Officer and Controller	\$275,000	\$110,000	2,054	\$120,054	3,174	\$180,151	\$15,000	\$25
Wells	Jason	SVP and Chief Financial Officer	\$500,000	\$375,000	14,233	\$800,037	22,381	\$1,200,064	\$25,000	\$0
Williams	Geisha	President, Electric	\$700,000	\$525,000	16,012	\$900,035	25,178	\$1,350,036	\$25,000	\$0
Other Officers	of Pacific Gas and	l Electric Company								
		VP	\$353,500	\$159,075	2,491	\$140,019	3,917	\$210,029	\$15,000	\$1,964
		VP	\$330,000	\$132,000	6,841	\$390,057	3,917	\$210,029	\$15,000	\$0
		VP	\$303,000	\$121,200	1,780	\$100,054	2,798	\$150,028	\$15,000	\$0
		VP	\$348,000	\$139,200	1,780	\$100,054	2,798	\$150,028	\$15,000	\$0
		SVP	\$555,800	\$305,690	5,338	\$300,049	8,394	\$450,085	\$20,000	\$0
		SVP	\$424,800	\$233,640	4,270	\$240,017	6,715	\$360,057	\$20,000	\$0
		VP	\$354,300	\$141,720	2,135	\$120,008	3,358	\$180,055	\$15,000	\$0
		VP	\$308,400	\$123,360	2,135	\$120,008	3,358	\$180,055	\$15,000	\$304
		SVP	\$413,000	\$227,150	4,804	\$270,033	7,554	\$405,043	\$20,000	\$0
		VP	\$298,000	\$119,200	1,780	\$100,054	2,798	\$150,028	\$15,000	\$459,651
		VP	\$309,000	\$123,600	1,957	\$110,003	3,078	\$165,043	\$15,000	\$13,445
		VP	\$314,500	\$125,800	1,780	\$100,054	2,798	\$150,028	\$15,000	\$0
		VP	\$312,700	\$125,080	1,993	\$112,027	3,135	\$168,099	\$15,000	\$0
		VP	\$309,000	\$123,600	1,780	\$100,054	2,798	\$150,028	\$15,000	\$0
		VP	\$286,000	\$114,400	1,068	\$60,032	1,679	\$90,028	\$7,500	\$0
		VP	\$406,800	\$162,720	2,491	\$140,019	3,917	\$210,029	\$15,000	\$0
		SVP	\$396,900	\$218,295	5,693	\$320,004	8,953	\$480,059	\$20,000	\$0
		VP	\$311,000	\$124,400	1,780	\$100,054	2,798	\$150,028	\$15,000	\$0
		VP	\$368,700	\$147,480	1,602	\$90,048	2,519	\$135,070	\$15,000	\$0
		VP	\$290,500	\$116,200	2,491	\$140,019	\$3,917	\$210,029	\$15,000	\$0
		SVP	\$355,000	\$195,250	4,270	\$240,017	\$6,715	\$360,057	\$20,000	\$0
		VP	\$296,800	\$118,720	2,491	\$140,019	\$3,917	\$210,029	\$15,000	\$22,000
		VP	\$305,700	\$122,280	1,780	\$100,054	\$2,798	\$150,028	\$15,000	\$0
		SVP	\$440,000	\$242,000	4,270	\$240,017	\$6,715	\$360,057	\$20,000	\$13,500
		VP	\$334,800	\$133,920	1,780	\$100,054	\$2,798	\$150,028	\$15,000	\$0

Named Executive Officers, Officers¹ of Pacific Gas and Electric Company,

and Non-Officers of Pacific Gas and Electric Company with Base Salaries of \$250,000 or more

COMPENSATION GRANTED AND COMPENSATION OPPORTUNITY


	Base Salary	Short-Term Incentive Plan		Long-Term Incen	tive Program		Other Annual	Other One-Time
	2		Restricted St Shares	Value at	Performance Shares	Value at	Other	Other
	Salary ²	Target Value ³	Granted	Grant	Granted	Grant	Annual ⁶	One-Time ⁷
VP	\$312,000	\$124,800	2,491	\$140,019	\$3,917	\$210,029	\$15,000	\$0
VP	\$281,000	\$112,400	2,491	\$140,019	\$3,917	\$210,029	\$15,000	\$0
SVP	\$378,600	\$208,230	0	\$0	0	\$0	\$0	\$629,281
VP	\$290,000	\$116,000	2,135	\$120,008	3,358	\$180,055	\$15,000	\$0
VP	\$349,300	\$139,720	6,205	\$370,028	3,358	\$180,055	\$15,000	\$10,000
VP	\$304,000	\$121,600	1,780	\$100,054	2,798	\$150,028	\$15,000	\$0
VP	\$339,800	\$135,920	0	\$0	0	\$0	\$0	\$100,000
SVP	\$370,700	\$203,885	5,338	\$300,049	8,394	\$450,085	\$20,000	\$0
VP	\$294,000	\$117,600	1,424	\$80,043	2,239	\$120,055	\$7,500	\$2,555
VP	\$326,600	\$130,640	1,957	\$110,003	3,078	\$165,043	\$15,000	\$0
VP	\$269,600	\$107,840	2,491	\$140,019	3,917	\$210,029	\$15,000	\$0
SVP	\$427,900	\$235,345	6,049	\$340,014	9,513	\$510,086	\$20,000	\$0
VP	\$318,300	\$127,320	1,780	\$100,054	2,798	\$150,028	\$15,000	\$488,071
VP	\$330,000	\$132,000	1,780	\$100,054	2,798	\$150,028	\$15,000	\$0
VP	\$282,000	\$112,800	1,780	\$100,054	2,798	\$150,028	\$15,000	\$0
SVP	\$380,800	\$209,440	4,982	\$280,038	7,834	\$420,058	\$20,000	\$0
VP	\$308,000	\$138,600	7,787	\$460,085	4,477	\$240,056	\$15,000	\$0
VP	\$323,700	\$129,480	2,491	\$140,019	3,917	\$210,029	\$15,000	\$0
Non-Officers of Pacific Gas and Electric Company with Base Salaries of \$250,000 or more								
Director	\$262,448	\$78,734	1,246	\$70,038	1,959	\$105,043	\$0	\$0
Sr. Director	\$260,000	\$78,000	2,537	\$150,038	0	\$0	\$0	\$80,000
Sr. Director	\$291,957	\$87,587	1,424	\$80,043	2,239	\$120,055	\$0	\$360
Chief Counsel	\$291,451	\$87,435	997	\$56,041	1,568	\$84,078	\$0	\$6,412
Managing Counsel	\$261,011	\$78,303	890	\$50,027	1,400	\$75,069	\$0	\$0
Sr. Director	\$257,300	\$77,190	1,424	\$80,043	2,239	\$120,055	\$0	\$0
Sr. Director	\$253,200	\$75,960	1,139	\$64,023	1,791	\$96,034	\$0	\$0
Sr. Director	\$255,195	\$76,559	1,424	\$80,043	2,239	\$120,055	\$0	\$0
Sr. Director	\$261,801	\$78,540	1,424	\$80,043	2,239	\$120,055	\$0	\$0
Sr. Director	\$264,459	\$79,338	1,424	\$80,043	2,239	\$120,055	\$0	\$0
Managing Counsel	\$281,151	\$84,345	1,139	\$64,023	1,791	\$96,034	\$0	\$6,210
Chief Counsel	\$253,723	\$76,117	0	\$0	0	\$0	\$0	\$11,125
Sr. Director	\$279,470	\$83,841	1,317	\$74,029	2,072	\$111,102	\$0	\$299,616
Sr. Director	\$304,433	\$91,330	1,246	\$70,038	1,959	\$105,043	\$0	\$4,000
Chief Counsel	\$256,470	\$76,941	997	\$56,041	1,568	\$84,078	\$0	\$0
Sr. Director	\$252,000	\$75,600	1,281	\$72,005	2,015	\$108,046	\$0	\$0
St. Director	\$252,000	\$15,000	1,201	\$12,003	2,013	\$100,040	\$0	30

Named Executive Officers, Officers¹ of Pacific Gas and Electric Company,

and Non-Officers of Pacific Gas and Electric Company with Base Salaries of \$250,000 or more

COMPENSATION GRANTED AND COMPENSATION OPPORTUNITY

Base Salary	Short-Term Incentive Plan		Long-Term Inco	entive Program		Other Annual	Other One-Time
		Restricted S Shares	tock Units ⁴ Value at	<u>Performan</u> Shares	ce Shares ⁵ Value at	Other	Other
Salary ²	Target Value ³	Granted	Grant	Granted	Grant	Annual ⁶	One-Time ⁷
\$276,44	0 \$82,932	1,353	\$76,052	2,128	\$114,105	\$0	\$17,164
\$257,03	2 \$77,110	1,424	\$80,043	2,239	\$120,055	\$0	\$0
\$280,84	4 \$84,253	1,602	\$90,048	2,519	\$135,070	\$0	\$0
\$259,49	6 \$77,849	1,424	\$80,043	2,239	\$120,055	\$0	\$0
\$252,78	5 \$75,836	1,068	\$60,032	1,679	\$90,028	\$0	\$0
\$295,97	4 \$88,792	1,424	\$80,043	2,239	\$120,055	\$0	\$8,538
\$287,34	7 \$86,204	890	\$50,027	1,400	\$75,069	\$0	\$13,659
\$260,21	6 \$78,065	1,424	\$80,043	2,239	\$120,055	\$0	\$0
\$306,12	3 \$91,837	1,281	\$72,005	2,015	\$108,046	\$0	\$8,265
\$256,30	0 \$76,890	1,068	\$60,032	1,679	\$90,028	\$0	\$16,021
\$275,00	0 \$82,500	1,269	\$75,049	0	\$0	\$0	\$75,000
\$259,20	0 \$77,760	997	\$56,041	1,568	\$84,078	\$0	\$2,500
\$291,72	7 \$87,518	1,281	\$72,005	2,015	\$108,046	\$0	\$0
\$258,55	0 \$77,565	926	\$52,050	1,456	\$78,082	\$0	\$0
\$253,24	8 \$75,974	854	\$48,003	1,344	\$72,066	\$0	\$3,343
\$256,97	6 \$77,093	1,210	\$68,014	1,903	\$102,040	\$0	\$0
\$267,90	9 \$80,373	890	\$50,027	1,400	\$75,069	\$0	\$189,729
\$252,54	9 \$75,765	534	\$30,016	840	\$45,042	\$0	\$5,556
\$258,75	0 \$77,625	1,424	\$80,043	2,239	\$120,055	\$0	\$75,000
\$295,08	6 \$88,526	890	\$50,027	1,400	\$75,069	\$0	\$4,426
\$258,07	3 \$77,422	1,068	\$60,032	1,679	\$90,028	\$0	\$0
\$266,03	7 \$79,811	1,424	\$80,043	2,239	\$120,055	\$0	\$5,000
\$281,13	8 \$84,341	1,246	\$70,038	1,959	\$105,043	\$0	\$0
\$289,69	8 \$86,909	1,281	\$72,005	2,015	\$108,046	\$0	\$0
\$298,40	5 \$89,522	997	\$56,041	1,568	\$84,078	\$0	\$7,590
\$307,48	6 \$92,246	1,281	\$72,005	2,015	\$108,046	\$0	\$6,150
\$261,41	6 \$78,425	1,068	\$60,032	1,679	\$90,028	\$0	\$3,863
\$287,33	2 \$86,200	783	\$44,012	1,232	\$66,060	\$0	\$6,321
\$253,32	8 \$75,998	1,139	\$64,023	1,791	\$96,034	\$0	\$0



2016 Compensation Named Executive Officers, Officers¹ of Pacific Gas and Electric Company, and Non-Officers of Pacific Gas and Electric Company with Base Salaries of \$250,000 or more

COMPENSATION RECEIVED OR DEFERRED

Base	Short-Term		Other	Other	
Salary	Incentive Plan	Long-Term Incentive Program	Annual	One-Time	Total

Part				Salary ⁹	Short-Term Incentive Payout ¹⁰	Vested Restricted Stock Units ¹¹	Vested Performance Shares ¹²	Other Annual ¹³	Other One-Time ¹⁴	Total Received or Deferred
				¢1 210 750	\$2.245.255	Ø5 210 072	62.005.020	#25 000		611.014.007
Marcy SPE/Imma Resource SMS,700 S.29,781 S.29,781 S.29,780 S.20,000 50 SLP/R03 Pik Rym SPY mid General Connoid* SSB,300 SLB,300 SLB,700 SLB,700 30.00 SLB,700,00 <	-	•								
Park Hym SVP and Genant Genand* 503,800 \$10,000 \$1,000,000 \$20,000 \$20,000 \$2,000,000	•									
Sime	•	•								
Steen-provide Nicolate Penider Gas Penider Gas Section Section		-								
Thomson										
Wells Jason SVP and Chief Financial Officer \$500,000 \$500,000 \$100,000 \$210,000 \$810,000 \$21,00,000 \$21,00,000 \$21,00,000 \$21,00,000 \$21,00,000 \$21,00,000 \$21,00,000 \$21,00,000 \$21,00,000 \$21,00,000 \$21,000 \$21,000,000 <td>-</td> <td></td> <td></td> <td></td> <td></td> <td></td> <td></td> <td></td> <td></td> <td></td>	-									
William Geisha Pesidor, Electric Sepp. 533 Sepp. 533 \$1,100,783 \$438,782 \$25,000 50 \$22,880,803 Other Officers of Pacific Company VP \$351,233 \$213,029 \$300,522 \$150,000 \$315,000 \$300,805 \$300,805 \$100,622 \$150,000 \$300,805 \$300,805 \$100,622 \$150,000 \$300,805 \$300,805 \$150,000 \$0 \$300,805 \$300,805 \$150,000 \$0 \$300,805 \$300,805 \$150,000 \$0 \$300,805 \$300,805 \$150,000 \$0 \$300,805 \$300,805 \$150,000 \$0 \$300,805 \$300,805 \$150,000 \$0 \$300,805										
Other Officers of Pacific Gas and Discertic Company VP \$351,233 \$213,029 \$208,907 \$100,522 \$15,000 \$1,964 \$890,655 VP \$321,323 \$189,124 \$172,627 \$88,463 \$15,000 \$9 \$506,697 VP \$330,155 \$189,124 \$172,627 \$88,463 \$15,000 \$9 \$500,690 VP \$345,783 \$177,537 \$262,118 \$100,522 \$15,000 \$9 \$500,690 SVP \$545,783 \$177,537 \$262,118 \$100,522 \$15,000 \$9 \$1,460,690 SVP \$545,783 \$426,674 \$606,851 \$255,911 \$20000 \$0 \$1,460,690 SVP \$531,492 \$204,000 \$313,276 \$190,494 \$15,000 \$90 \$1,800,893 VP \$531,492 \$204,000 \$31,407 \$1,400 \$15,000 \$90 \$1,800,893 VP \$300,000 \$140,853 \$262,891 \$490,291 \$237,738 \$2,000 \$0 \$1,800,493										
VP \$351,233 \$213,029 \$208,907 \$100,522 \$15,000 \$1,964 \$890,655 VP \$322,283 \$191,44 \$172,627 \$88,463 \$15,000 \$0 \$560,455 VP \$361,550 \$127,529 \$156,376 \$0 \$15,000 \$0 \$900,455 VP \$345,783 \$177,537 \$262,118 \$100,522 \$15,000 \$0 \$900,960 SVP \$351,833 \$426,674 \$606,851 \$255,931 \$20,000 \$0 \$1,860,893 VP \$351,492 \$204,020 \$213,276 \$109,649 \$15,000 \$0 \$892,437 VP \$351,492 \$204,020 \$213,276 \$109,649 \$15,000 \$0 \$892,437 VP \$351,693 \$205,999 \$91,457 \$15,000 \$0 \$892,437 VP \$296,530 \$136,633 \$292,999 \$91,457 \$15,000 \$0 \$897,607 VP \$296,530 \$139,923 \$35,4677 \$91,457 \$15	Williams	Geisha	President, Electric	\$695,833	\$620,585	\$1,100,783	\$438,782	\$25,000	\$0	\$2,880,983
VP \$325,283 \$189,124 \$172,627 \$58,463 \$15,000 \$50 \$760,497 VP \$310,500 \$127,299 \$156,376 \$0 \$15,000 \$0 \$500,045 VP \$345,733 \$177,373 \$262,118 \$100,522 \$15,000 \$0 \$100,040 SVP \$345,733 \$175,373 \$252,931 \$20,000 \$0 \$1,860,839 SVP \$422,733 \$274,266 \$876,733 \$259,931 \$20,000 \$0 \$18,466,633 VP \$305,950 \$156,503 \$205,999 \$91,457 \$15,000 \$0 \$874,271 VP \$305,950 \$156,503 \$205,999 \$91,457 \$15,000 \$0 \$877,213 SVP \$410,350 \$235,416 \$490,291 \$237,738 \$20,000 \$0 \$877,213 VP \$100,000 \$139,203 \$145,77 \$91,457 \$15,000 \$0 \$879,279 VP \$100,000 \$170,18 \$168,378 \$82,229 \$15	Other Officers	of Pacific Gas a		227, 222	****	*****	0400 #88	***		****
VP S301,550 S12,529 S156,376 S0 S15,000 S0 S600,455 VP S345,783 S117,537 S202,118 S100,522 S15,000 S0 S900,960 SVP S551,383 S426,674 S606,851 S255,931 S20,000 S0 S18,080,863 SVP S422,733 S274,66 S576,733 S255,931 S20,000 S0 S14,946,663 VP S311,492 S204,020 S215,276 S109,649 S15,000 S0 S894,847 VP S305,950 S156,503 S205,999 S91,457 S15,000 S0 S894,847 SVP S410,330 S203,891 S490,291 S237,738 S20,000 S0 S434,1270 VP S296,550 S156,630 S13,045 S82,239 S15,000 S0 S897,607 VP S12,000 S70,818 S168,378 S82,239 S15,000 S0 S897,607 VP S140,000 S10,033 S16,021 S91,						,				, ,
VP \$345,783 \$177,537 \$262,118 \$100,522 \$15,000 \$0 \$900,960 SVP \$551,383 \$426,674 \$606,851 \$255,931 \$20,000 \$0 \$1,808,389 SVP \$422,733 \$274,266 \$576,733 \$255,931 \$20,000 \$0 \$1,808,389 VP \$351,492 \$204,020 \$213,276 \$109,649 \$15,000 \$0 \$898,487 VP \$305,950 \$156,503 \$205,999 \$91,457 \$15,000 \$0 \$1,431,270 SVP \$10,350 \$263,891 \$499,291 \$237,738 \$20,000 \$0 \$1,431,270 VP \$290,505 \$139,993 \$344,677 \$91,457 \$15,000 \$0 \$897,647 VP \$290,500 \$170,818 \$168,378 \$82,329 \$15,000 \$0 \$897,647 VP \$310,933 \$160,733 \$216,850 \$91,457 \$15,000 \$0 \$789,590 VP \$310,933 \$160,733 \$216,850										
SVP \$551,383 \$42,674 \$606,851 \$255,931 \$20,000 \$0 \$1,800,839 SVP \$422,733 \$274,266 \$576,733 \$255,931 \$20,000 \$0 \$1,406,663 VP \$351,492 \$200,200 \$213,276 \$199,649 \$15,000 \$30 \$893,437 VP \$305,950 \$156,503 \$205,599 \$91,457 \$15,000 \$30 \$873,431 SVP \$410,350 \$236,891 \$499,291 \$237,738 \$20,000 \$0 \$876,607 VP \$300,000 \$170,818 \$168,378 \$82,239 \$15,000 \$13,445 \$758,976 VP \$312,967 \$155,174 \$205,999 \$91,457 \$15,000 \$13,445 \$758,979 VP \$310,933 \$160,733 \$216,850 \$91,457 \$15,000 \$0 \$794,973 VP \$310,933 \$160,733 \$216,850 \$91,457 \$15,000 \$0 \$794,973 VP \$310,933 \$160,733 \$51,650										
SVP \$422,733 \$274,266 \$576,733 \$225,931 \$20,000 \$0 \$1,549,663 VP \$351,492 \$204,020 \$13,276 \$106,693 \$15,000 \$0 \$893,437 VP \$305,950 \$156,503 \$205,999 \$104,57 \$15,000 \$30 \$874,312 SVP \$410,350 \$263,891 \$499,291 \$237,788 \$20,000 \$0 \$143,1270 VP \$296,550 \$139,923 \$354,677 \$91,457 \$15,000 \$0 \$897,607 VP \$309,000 \$170,818 \$168,378 \$82,329 \$15,000 \$13,445 \$758,970 VP \$312,967 \$155,174 \$205,999 \$91,457 \$15,000 \$0 \$794,973 VP \$310,933 \$160,733 \$216,880 \$91,457 \$15,000 \$0 \$794,973 VP \$307,500 \$52,157 \$65,021 \$0 \$15,000 \$0 \$439,678 VP \$322,290 \$52,846 \$116,765 \$54										
VP \$331,492 \$204,020 \$213,276 \$10,649 \$15,000 \$0 \$893,437 VP \$305,950 \$156,503 \$205,999 \$91,457 \$15,000 \$304 \$775,213 SVP \$410,350 \$236,891 \$499,291 \$237,738 \$20,000 \$0 \$1,431,270 VP \$296,550 \$139,923 \$335,677 \$91,457 \$15,000 \$0 \$876,070 VP \$309,000 \$170,818 \$168,378 \$82,329 \$15,000 \$13,445 \$758,970 VP \$312,967 \$155,174 \$205,999 \$91,457 \$15,000 \$0 \$780,597 VP \$310,933 \$160,733 \$216,850 \$91,457 \$15,000 \$0 \$794,973 VP \$310,933 \$160,733 \$216,850 \$91,457 \$15,000 \$0 \$439,678 VP \$372,796 \$95,846 \$116,755 \$54,866 \$75,000 \$0 \$547,793 VP \$392,000 \$228,873 \$411,719 <t< td=""><td></td><td></td><td></td><td></td><td></td><td></td><td></td><td></td><td></td><td></td></t<>										
VP \$305,950 \$156,503 \$205,999 \$91,457 \$15,000 \$304 \$775,213 SVP \$410,350 \$263,891 \$499,291 \$237,738 \$20,000 \$0 \$1,431,270 VP \$296,550 \$139,923 \$354,677 \$91,457 \$15,000 \$0 \$897,697 VP \$300,000 \$170,818 \$168,378 \$82,329 \$15,000 \$31,445 \$758,970 VP \$312,967 \$155,174 \$205,999 \$91,457 \$15,000 \$0 \$790,973 VP \$310,933 \$160,733 \$216,850 \$91,457 \$15,000 \$0 \$794,973 VP \$307,500 \$52,157 \$65,021 \$0 \$15,000 \$0 \$434,973 VP \$404,817 \$218,824 \$500,003 \$0 \$15,000 \$0 \$434,793 VP \$392,000 \$268,437 \$411,719 \$109,588 \$20,000 \$0 \$11,201,44 VP \$392,000 \$146,300 \$190,761 \$91,45										
\$\text{SVP}\$ \text{\$410,350} \qquad \qquad \qquad \qqqq \qqqqq \qqqq \qqqq \qqqq \qqqq \qqqq \qqqq \qqqq \qqqq \qqqq \qqqqq \q										
VP \$296,550 \$139,923 \$354,677 \$91,457 \$15,000 \$0 \$897,607 VP \$309,000 \$170,818 \$168,378 \$82,329 \$15,000 \$13,445 \$758,970 VP \$312,967 \$155,174 \$205,999 \$91,457 \$15,000 \$0 \$780,977 VP \$310,933 \$160,733 \$216,850 \$91,457 \$15,000 \$0 \$780,977 VP \$307,500 \$52,157 \$65,021 \$0 \$15,000 \$0 \$494,973 VP \$272,796 \$95,846 \$116,765 \$54,886 \$7,500 \$0 \$547,793 VP \$444,817 \$218,824 \$500,003 \$0 \$15,000 \$0 \$1,139,544 SVP \$307,500 \$268,437 \$411,719 \$109,588 \$20,000 \$0 \$1,201,744 VP \$307,200 \$16,6300 \$190,761 \$91,457 \$15,000 \$0 \$753,018 VP \$367,200 \$16,6856 \$231,028 \$100,522 <td></td>										
VP \$309,000 \$170,818 \$168,378 \$82,329 \$15,000 \$13,445 \$758,970 VP \$312,967 \$155,174 \$205,999 \$91,457 \$15,000 \$0 \$780,597 VP \$310,933 \$160,733 \$216,850 \$91,457 \$15,000 \$0 \$794,973 VP \$307,500 \$52,157 \$65,021 \$0 \$15,000 \$0 \$439,678 VP \$272,796 \$95,846 \$116,765 \$54,866 \$7,500 \$0 \$547,93 VP \$404,817 \$218,824 \$500,903 \$0 \$15,000 \$0 \$547,93 SVP \$392,000 \$268,437 \$411,719 \$109,588 \$20,000 \$0 \$1,201,744 VP \$309,500 \$146,300 \$190,761 \$91,457 \$15,000 \$0 \$8753,018 VP \$367,200 \$156,856 \$231,028 \$100,522 \$15,000 \$0 \$870,606 VP \$288,750 \$127,436 \$178,398 \$51,186				\$410,350						
VP \$312,967 \$155,174 \$205,999 \$91,457 \$15,000 \$0 \$780,597 VP \$310,933 \$160,733 \$216,850 \$91,457 \$15,000 \$0 \$794,973 VP \$307,500 \$52,157 \$65,021 \$0 \$15,000 \$0 \$439,678 VP \$272,796 \$95,846 \$116,765 \$54,886 \$7,500 \$0 \$547,793 VP \$404,817 \$218,824 \$500,903 \$0 \$15,000 \$0 \$1,195,544 \$VP \$392,000 \$268,437 \$411,719 \$109,588 \$20,000 \$0 \$1,201,744 VP \$367,200 \$16,686 \$231,028 \$100,522 \$15,000 \$0 \$875,3018 VP \$288,750 \$124,876 \$281,244 \$0 \$20,000 \$0 \$860,770 \$VP \$349,050 \$214,876 \$281,244 \$0 \$20,000 \$0 \$860,770 \$VP \$294,000 \$129,222 \$158,470 \$58,463 <t< td=""><td></td><td></td><td></td><td></td><td></td><td></td><td></td><td></td><td></td><td></td></t<>										
VP \$310,933 \$160,733 \$216,850 \$91,457 \$15,000 \$0 \$794,973 VP \$307,500 \$52,157 \$65,021 \$0 \$15,000 \$0 \$439,678 VP \$272,796 \$95,846 \$116,765 \$54,886 \$7,500 \$0 \$547,793 VP \$404,817 \$218,824 \$500,903 \$0 \$15,000 \$0 \$1,139,544 \$VP \$392,000 \$268,437 \$411,719 \$109,588 \$20,000 \$0 \$1,201,744 VP \$309,500 \$146,300 \$190,761 \$91,457 \$15,000 \$0 \$753,018 VP \$367,200 \$156,856 \$231,028 \$100,522 \$15,000 \$0 \$870,606 VP \$288,750 \$127,436 \$178,398 \$51,186 \$15,000 \$0 \$860,770 \$VP \$349,050 \$214,876 \$281,244 \$0 \$20,000 \$0 \$8660,770 VP \$294,000 \$129,222 \$158,470 \$58,463				\$309,000			\$82,329	\$15,000		
VP \$307,500 \$52,157 \$65,021 \$0 \$15,000 \$0 \$439,678 VP \$272,796 \$95,846 \$116,765 \$54,886 \$7,500 \$0 \$547,793 VP \$404,817 \$218,824 \$500,903 \$0 \$15,000 \$0 \$1,139,544 SVP \$404,817 \$218,824 \$500,903 \$0 \$15,000 \$0 \$1,139,544 SVP \$392,000 \$268,437 \$411,719 \$109,588 \$20,000 \$0 \$1,201,744 VP \$309,500 \$146,300 \$190,761 \$91,457 \$15,000 \$0 \$753,018 VP \$367,200 \$156,856 \$231,028 \$100,522 \$15,000 \$0 \$870,606 VP \$288,750 \$127,436 \$178,398 \$51,186 \$15,000 \$0 \$8650,700 SVP \$349,050 \$214,876 \$281,244 \$0 \$20,000 \$0 \$8651,70 VP \$294,000 \$129,222 \$158,400 \$58,463				\$312,967			\$91,457			
VP \$272,796 \$95,846 \$116,765 \$54,886 \$7,500 \$0 \$547,793 VP \$404,817 \$218,824 \$500,903 \$0 \$15,000 \$0 \$1,139,544 SVP \$392,000 \$268,437 \$411,719 \$109,588 \$20,000 \$0 \$1,201,744 VP \$309,500 \$146,300 \$190,761 \$91,457 \$15,000 \$0 \$753,018 VP \$367,200 \$156,856 \$231,028 \$100,522 \$15,000 \$0 \$870,606 VP \$288,750 \$127,436 \$178,398 \$51,186 \$15,000 \$0 \$860,770 SVP \$349,050 \$214,876 \$281,244 \$0 \$20,000 \$0 \$865,170 VP \$294,000 \$129,222 \$158,470 \$58,463 \$15,000 \$0 \$650,939 SVP \$202,317 \$143,785 \$198,380 \$91,457 \$15,000 \$0 \$650,939 SVP \$440,000 \$183,487 \$177,825 \$0			VP	\$310,933	\$160,733	\$216,850	\$91,457	\$15,000	\$0	\$794,973
VP \$404,817 \$218,824 \$500,903 \$0 \$15,000 \$0 \$1,139,544 \$VP \$392,000 \$268,437 \$411,719 \$109,588 \$20,000 \$0 \$1,201,744 VP \$309,500 \$146,300 \$190,761 \$91,457 \$15,000 \$0 \$753,018 VP \$367,200 \$156,856 \$231,028 \$100,522 \$15,000 \$0 \$870,606 VP \$288,750 \$127,436 \$178,398 \$51,186 \$15,000 \$0 \$660,770 \$VP \$349,050 \$214,876 \$281,244 \$0 \$20,000 \$0 \$865,170 VP \$294,000 \$129,222 \$158,470 \$58,463 \$15,000 \$0 \$650,939 \$VP \$20,317 \$143,785 \$198,380 \$91,457 \$15,000 \$0 \$650,939 \$VP \$440,000 \$183,487 \$177,825 \$0 \$20,000 \$13,500 \$8494,799			VP	\$307,500	\$52,157	\$65,021	\$0	\$15,000	\$0	\$439,678
SVP \$392,000 \$268,437 \$411,719 \$109,588 \$20,000 \$0 \$1,201,744 VP \$309,500 \$146,300 \$190,761 \$91,457 \$15,000 \$0 \$753,018 VP \$367,200 \$156,856 \$231,028 \$100,522 \$15,000 \$0 \$870,606 VP \$288,750 \$127,436 \$178,398 \$51,186 \$15,000 \$0 \$660,770 SVP \$349,050 \$214,876 \$281,244 \$0 \$20,000 \$0 \$865,170 VP \$294,000 \$129,222 \$158,470 \$58,463 \$15,000 \$97,000 \$752,155 VP \$20,317 \$143,785 \$198,380 \$91,457 \$15,000 \$0 \$650,939 SVP \$440,000 \$183,487 \$177,825 \$0 \$20,000 \$13,500 \$8494,799 VP \$333,167 \$58,010 \$88,622 \$0 \$15,000 \$0 \$494,799			VP	\$272,796	\$95,846	\$116,765	\$54,886	\$7,500	\$0	\$547,793
VP \$309,500 \$146,300 \$190,761 \$91,457 \$15,000 \$0 \$753,018 VP \$367,200 \$156,856 \$231,028 \$100,522 \$15,000 \$0 \$870,606 VP \$288,750 \$127,436 \$178,398 \$51,186 \$15,000 \$0 \$660,770 SVP \$349,050 \$214,876 \$281,244 \$0 \$20,000 \$0 \$865,170 VP \$294,000 \$129,222 \$158,470 \$58,463 \$15,000 \$97,000 \$752,155 VP \$20,2317 \$143,785 \$198,380 \$91,457 \$15,000 \$0 \$650,939 SVP \$440,000 \$183,487 \$177,825 \$0 \$20,000 \$13,500 \$8494,799 VP \$333,167 \$58,010 \$88,622 \$0 \$15,000 \$0 \$494,799			VP	\$404,817	\$218,824	\$500,903	\$0	\$15,000	\$0	\$1,139,544
VP \$367,200 \$156,856 \$231,028 \$100,522 \$15,000 \$0 \$870,606 VP \$288,750 \$127,436 \$178,398 \$51,186 \$15,000 \$0 \$660,770 SVP \$349,050 \$214,876 \$281,244 \$0 \$20,000 \$0 \$865,170 VP \$294,000 \$129,222 \$158,470 \$58,463 \$15,000 \$97,000 \$752,155 VP \$202,317 \$143,785 \$198,380 \$91,457 \$15,000 \$0 \$650,939 SVP \$440,000 \$183,487 \$177,825 \$0 \$20,000 \$13,500 \$834,812 VP \$333,167 \$58,010 \$88,622 \$0 \$15,000 \$0 \$494,799			SVP	\$392,000	\$268,437	\$411,719	\$109,588	\$20,000	\$0	\$1,201,744
VP \$288,750 \$127,436 \$178,398 \$51,186 \$15,000 \$0 \$660,770 SVP \$349,050 \$214,876 \$281,244 \$0 \$20,000 \$0 \$865,170 VP \$294,000 \$129,222 \$158,470 \$58,463 \$15,000 \$97,000 \$752,155 VP \$202,317 \$143,785 \$198,380 \$91,457 \$15,000 \$0 \$650,939 SVP \$440,000 \$183,487 \$177,825 \$0 \$20,000 \$13,500 \$834,812 VP \$333,167 \$58,010 \$88,622 \$0 \$15,000 \$0 \$494,799			VP	\$309,500	\$146,300	\$190,761	\$91,457	\$15,000	\$0	\$753,018
SVP \$349,050 \$214,876 \$281,244 \$0 \$20,000 \$0 \$865,170 VP \$294,000 \$129,222 \$158,470 \$58,463 \$15,000 \$97,000 \$752,155 VP \$202,317 \$143,785 \$198,380 \$91,457 \$15,000 \$0 \$650,939 SVP \$440,000 \$183,487 \$177,825 \$0 \$20,000 \$13,500 \$834,812 VP \$333,167 \$58,010 \$88,622 \$0 \$15,000 \$0 \$494,799			VP	\$367,200	\$156,856	\$231,028	\$100,522	\$15,000	\$0	\$870,606
VP \$294,000 \$129,222 \$158,470 \$58,463 \$15,000 \$97,000 \$752,155 VP \$202,317 \$143,785 \$198,380 \$91,457 \$15,000 \$0 \$650,939 SVP \$440,000 \$183,487 \$177,825 \$0 \$20,000 \$13,500 \$834,812 VP \$333,167 \$58,010 \$88,622 \$0 \$15,000 \$0 \$494,799			VP	\$288,750	\$127,436	\$178,398	\$51,186	\$15,000	\$0	\$660,770
VP \$202,317 \$143,785 \$198,380 \$91,457 \$15,000 \$0 \$650,939 SVP \$440,000 \$183,487 \$177,825 \$0 \$20,000 \$13,500 \$834,812 VP \$333,167 \$58,010 \$88,622 \$0 \$15,000 \$0 \$494,799			SVP	\$349,050	\$214,876	\$281,244	\$0	\$20,000	\$0	\$865,170
SVP \$440,000 \$183,487 \$177,825 \$0 \$20,000 \$13,500 \$834,812 VP \$333,167 \$58,010 \$88,622 \$0 \$15,000 \$0 \$494,799			VP	\$294,000	\$129,222	\$158,470	\$58,463	\$15,000	\$97,000	\$752,155
VP \$333,167 \$58,010 \$88,622 \$0 \$15,000 \$0 \$494,799			VP	\$202,317	\$143,785	\$198,380	\$91,457	\$15,000	\$0	\$650,939
			SVP	\$440,000	\$183,487	\$177,825	\$0	\$20,000	\$13,500	\$834,812
VP \$310,000 \$52,157 \$86,650 \$0 \$15,000 \$0 \$463,807			VP	\$333,167	\$58,010	\$88,622	\$0	\$15,000	\$0	\$494,799
			VP	\$310,000	\$52,157	\$86,650	\$0	\$15,000	\$0	\$463,807

2016 Compensation

Named Executive Officers, Officers¹ of Pacific Gas and Electric Company,
and Non-Officers of Pacific Gas and Electric Company with Base Salaries of \$250,000 or more

COMPENSATION RECEIVED OR DEFERRED

Base	Short-Term		Other	Other	
Salary	Incentive Plan	Long-Term Incentive Program	Annual	One-Time	Total

		Short-Term	Vested	Vested			Total
		Incentive	Restricted	Performance	Other	Other	Received or
	Salary ⁹	Payout ¹⁰	Stock Units ¹¹	Shares ¹²	Annual ¹³	One-Time ¹⁴	Deferred
VP	\$278,333	\$116,087	\$135,051	\$54,886	\$15,000	\$0	\$599,357
SVP	\$68,587	\$251,787	\$435,796	\$219,360	\$0	\$629,281	\$1,604,811
VP	\$285,767	\$147,410	\$172,422	\$73,079	\$15,000	\$0	\$693,678
VP	\$347,883	\$206,129	\$237,398	\$100,522	\$15,000	\$10,000	\$916,932
VP	\$302,033	\$162,908	\$166,681	\$51,186	\$15,000	\$0	\$697,808
VP	\$29,665	\$164,685	\$203,952	\$100,522	\$0	\$100,000	\$598,824
SVP	\$366,117	\$251,073	\$350,769	\$109,588	\$20,000	\$0	\$1,097,547
VP	\$265,223	\$101,965	\$145,336	\$58,463	\$7,500	\$2,555	\$581,042
VP	\$324,500	\$174,795	\$224,748	\$100,522	\$15,000	\$0	\$839,565
VP	\$267,867	\$137,083	\$412,791	\$53,036	\$15,000	\$0	\$885,777
SVP	\$424,500	\$356,024	\$808,783	\$219,360	\$20,000	\$0	\$1,828,667
VP	\$317,000	\$150,827	\$209,893	\$91,457	\$15,000	\$0	\$784,177
VP	\$327,333	\$189,548	\$213,276	\$109,649	\$15,000	\$0	\$854,806
VP	\$280,650	\$132,685	\$198,380	\$91,457	\$15,000	\$0	\$718,172
SVP	\$377,767	\$251,356	\$349,037	\$109,588	\$20,000	\$0	\$1,107,748
VP	\$303,333	\$199,345	\$157,941	\$51,186	\$15,000	\$0	\$726,805
VP	\$321,625	\$181,820	\$247,131	\$109,649	\$15,000	\$0	\$875,225
Non-Officers of Pacific Gas and Electric Company with Bas	e Salaries of \$250,000 or more						
Director	\$261,174	\$92,360	\$118,186	\$51,186	\$0	\$0	\$522,906
Sr. Director	\$173,333	\$0	\$0	\$0	\$0	\$80,000	\$253,333
Sr. Director	\$290,312	\$112,738	\$151,110	\$73,079	\$0	\$360	\$627,599
Chief Counsel	\$291,451	\$98,373	\$104,539	\$47,178	\$0	\$6,412	\$547,953
Managing Counsel	\$151,299	\$85,462	\$114,461	\$51,186	\$0	\$0	\$402,408
Sr. Director	\$255,258	\$101,183	\$126,264	\$51,186	\$0	\$0	\$533,891
Sr. Director	\$251,000	\$97,819	\$117,530	\$47,486	\$0	\$0	\$513,835
Sr. Director	\$252,788	\$108,674	\$119,455	\$51,186	\$0	\$0	\$532,103
Sr. Director	\$260,123	\$100,450	\$108,017	\$0	\$0	\$0	\$468,590
Sr. Director	\$262,969	\$101,960	\$146,803	\$69,564	\$0	\$0	\$581,296
Managing Counsel	\$281,151	\$94,897	\$135,543	\$62,163	\$0	\$6,210	\$579,964
Chief Counsel	\$63,431	\$85,732	\$131,701	\$65,864	\$0	\$11,125	\$357,853
Sr. Director	\$123,558	\$99,628	\$140,197	\$51,186	\$0	\$299,616	\$714,185
Sr. Director	\$302,132	\$121,242	\$105,491	\$0	\$0	\$4,000	\$532,865
Chief Counsel	\$255,225	\$84,203	\$112,034	\$49,336	\$0	\$0	\$500,798
Sr. Director	\$250,000	\$96,386	\$99,620	\$0	\$0	\$0	\$446,006
Managing Counsel	\$270,955	\$114,431	\$139,405	\$65,864	\$0	\$17,164	\$607,819
Sr. Director	\$249,118	\$93,335	\$112,312	\$43,971	\$0	\$0	\$498,736
Sr. Director	\$277,578	\$123,107	\$107,900	\$0	\$0	\$0	\$508,585
							. ,

2016 Compensation

Named Executive Officers, Officers¹ of Pacific Gas and Electric Company,
and Non-Officers of Pacific Gas and Electric Company with Base Salaries of \$250,000 or more

COMPENSATION RECEIVED OR DEFERRED

Base	Short-Term		Other	Other	
Salary	Incentive Plan	Long-Term Incentive Program	Annual	One-Time	Total

Sr. Director
Sr. Director
Sr. Director
Chief Counsel
Sr. Director
Managing Counsel
Sr. Director
Sr. Director
Sr. Director
Managing Counsel
Chief Counsel
Senior Counsel
Sr. Director
Sr. Director
Senior Counsel
Sr. Director
Managing Counsel
Director
Sr. Director
Sr. Director
Sr. Director
Chief Counsel
Managing Counsel
Sr. Director
Chief Counsel
Sr. Director

	Short-Term	Vested	Vested			Total
Incentive		Restricted	Performance	Other	Other	Received or
Salary ⁹	Payout ¹⁰	Stock Units ¹¹	Shares ¹²	Annual ¹³	One-Time ¹⁴	Deferred
\$257,833	\$103,931	\$363,534	\$54,886	\$0	\$0	\$780,184
\$251,558	\$89,099	\$108,304	\$49,336	\$0	\$0	\$498,297
\$294,077	\$134,314	\$127,914	\$64,013	\$0	\$8,538	\$628,856
\$287,347	\$114,987	\$107,554	\$49,336	\$0	\$13,659	\$572,883
\$258,953	\$73,312	\$147,304	\$58,463	\$0	\$0	\$538,032
\$306,123	\$127,856	\$129,994	\$65,864	\$0	\$8,265	\$638,102
\$226,770	\$55,528	\$40,143	\$10,977	\$0	\$16,021	\$349,439
\$199,702	\$0	\$0	\$0	\$0	\$75,000	\$274,702
\$256,000	\$105,149	\$85,826	\$32,870	\$0	\$2,500	\$482,345
\$290,083	\$117,723	\$142,199	\$65,864	\$0	\$0	\$615,869
\$257,499	\$85,300	\$110,903	\$47,486	\$0	\$0	\$501,188
\$88,637	\$51,383	\$86,450	\$43,971	\$0	\$3,343	\$273,784
\$255,528	\$99,075	\$118,186	\$51,186	\$0	\$0	\$523,975
\$156,280	\$58,450	\$102,788	\$0	\$0	\$189,729	\$507,247
\$252,549	\$85,610	\$68,465	\$32,870	\$0	\$5,556	\$445,050
\$257,292	\$30,045	\$114,166	\$0	\$0	\$0	\$401,503
\$290,168	\$98,793	\$121,108	\$65,864	\$0	\$4,426	\$580,359
\$256,025	\$98,153	\$106,142	\$51,186	\$0	\$0	\$511,506
\$264,332	\$118,231	\$109,007	\$51,186	\$0	\$0	\$542,756
\$279,773	\$99,170	\$84,202	\$0	\$0	\$0	\$463,145
\$287,399	\$120,197	\$134,690	\$58,463	\$0	\$0	\$600,749
\$298,405	\$103,854	\$91,980	\$40,271	\$0	\$7,590	\$542,100
\$307,486	\$107,165	\$134,603	\$65,864	\$0	\$6,150	\$621,268
\$260,772	\$105,126	\$121,380	\$51,186	\$0	\$3,863	\$542,327
\$287,332	\$97,212	\$101,151	\$43,971	\$0	\$6,321	\$535,987
\$251,607	\$89,452	\$103,776	\$45,636	\$0	\$0	\$490,471

Named Executive Officers, Officers' of Pacific Gas and Electric Company, and Non-Officers of Pacific Gas and Electric Company with Base Salaries of \$250,000 or more

BENEFITS OPPORTUNITY RECEIVED

Post-Retirement	Health and Welfare	Other	Total

				Defined Benefit Plans ¹⁵	Defined Contribution Plans ¹⁶	Post- Retirement Medical ¹⁷	Post- Retirement Life ¹⁸	Medical ¹⁹	Dental ¹⁹	Vision ¹⁹	AD&D/ Life ¹⁹	Executive Health ²⁰	Fitness ²¹	Other Benefits ²²	Benefits Total
ficers Named	in Publicly Disc	losed Proxy Statement													
rley	Anthony	Chairman, Chief Executive	Officer, and President	\$1,607,416	\$59,344	\$2,136	\$116	\$15,533	\$1,343	\$151	\$74	\$0	\$0	\$3,176	\$1,689,289
lpin	Ed	SVP, Generation and Chief	Nuclear Officer	\$440,873	\$25,740	\$2,136	\$116	\$15,533	\$1,343	\$151	\$74	\$3,800	\$0	\$0	\$489,766
stry	Dinyar	SVP, Human Resources		\$286,602	\$18,257	\$2,136	\$116	\$15,533	\$1,343	\$151	\$74	\$0	\$0	\$0	\$324,212
·k	Hyun	SVP and General Counsel ⁸		\$515,072	\$28,746	\$2,136	\$116	\$15,533	\$1,343	\$151	\$74	\$5,000	\$0	\$9,515	\$577,686
non	John	EVP, Corporate Services an	nd Human Resources	\$413,901	\$23,063	\$2,136	\$116	\$15,533	\$1,343	\$151	\$74	\$5,000	\$0	\$10,177	\$471,494
vropoulos	Nickolas	President, Gas		\$579,781	\$29,737	\$2,136	\$116	\$15,533	\$1,343	\$151	\$74	\$3,250	\$1,127	\$8,322	\$641,570
omason	David	VP, Chief Financial Officer	and Controller	\$156,753	\$35,914	\$2,136	\$116	\$15,533	\$1,343	\$151	\$74	\$0	\$0	\$0	\$212,020
ells	Jason	SVP and Chief Financial O	fficer	\$324,361	\$22,500	\$2,136	\$116	\$15,533	\$1,343	\$151	\$74	\$0	\$0	\$7,116	\$373,330
lliams	Geisha	President, Electric		\$593,705	\$31,312	\$2,136	\$116	\$15,533	\$1,343	\$151	\$74	\$3,150	\$0	\$28,225	\$675,745
her Officers	f Pacific Gas an	nd Electric Company													
		VP		\$254,482	\$15,805	\$2,136	\$116	\$15,533	\$1,343	\$151	\$74	\$0	\$476	\$0	\$290,116
		VP		\$119,515	\$50,646	\$2,136	\$116	\$15,533	\$1,343	\$151	\$74	\$0	\$2,741	\$2,160	\$194,415
		VP		\$18,550	\$48,129	\$2,136	\$116	\$15,533	\$1,343	\$151	\$74	\$0	\$0	\$50,000	\$136,032
		VP		\$236,017	\$15,560	\$2,136	\$116	\$15,533	\$1,343	\$151	\$74	\$0	\$0	\$1,800	\$272,730
		SVP		\$441,104	\$24,812	\$2,136	\$116	\$15,533	\$1,343	\$151	\$74	\$2,694	\$0	\$1,800	\$489,763
		SVP		\$314,347	\$19,023	\$2,136	\$116	\$15,533	\$1,343	\$151	\$74	\$0	\$0	\$7,560	\$360,283
		VP		\$250,536	\$15,817	\$2,136	\$116	\$15,533	\$1,343	\$151	\$74	\$0	\$0	\$10,524	\$296,230
		VP		\$208,566	\$13,768	\$2,136	\$116	\$15,533	\$1,343	\$151	\$74	\$0	\$1,442	\$1,800	\$244,929
		SVP		\$304,083	\$18,466	\$2,136	\$116	\$15,533	\$1,343	\$151	\$74	\$0	\$0	\$1,800	\$343,702
		VP		\$196,849	\$13,345	\$2,136	\$116	\$15,533	\$1,343	\$151	\$74	\$0	\$2,389	\$1,800	\$233,736
		VP		\$216,398	\$13,905	\$2,136	\$116	\$15,533	\$1,343	\$151	\$74	\$0	\$700	\$0	\$250,356
		VP		\$211,132	\$14,084	\$2,136	\$116	\$15,533	\$1,343	\$151	\$74	\$0	\$113	\$1,174	\$245,856
		VP		\$212,721	\$13,992	\$2,136	\$116	\$15,533	\$1,343	\$151	\$74	\$0	\$0	\$900	\$246,966
		VP		\$18,550	\$43,626	\$2,136	\$116	\$15,533	\$1,343	\$151	\$74	\$0	\$0	\$120,976	\$202,505
		VP		\$166,258	\$12,276	\$2,136	\$116	\$15,533	\$1,343	\$151	\$74	\$0	\$1,235	\$1,800	\$200,922
		VP		\$18,550	\$67,944	\$2,136	\$116	\$15,533	\$1,343	\$151	\$74	\$0	\$208	\$1,800	\$107,855
		SVP		\$297,857	\$17,640	\$2,136	\$116	\$15,533	\$1,343	\$151	\$74	\$0	\$0	\$1,800	\$336,650
		VP		\$205,566	\$13,928	\$2,136	\$116	\$15,533	\$1,343	\$151	\$74	\$0	\$1,360	\$0	\$240,207
		VP		\$236,349	\$16,524	\$2,136	\$116	\$15,533	\$1,343	\$151	\$74	\$0	\$0	\$1,800	\$274,026
		VP		\$119,515	\$42,127	\$2,136	\$116	\$15,533	\$1,343	\$151	\$74	\$0	\$5,126	\$0	\$186,121
		SVP		\$18,550	\$60,418	\$2,136	\$116	\$15,533	\$1,343	\$151	\$74	\$5,038	\$0	\$0	\$103,359
		VP		\$119,515	\$42,856	\$2,136	\$116	\$15,533	\$1,343	\$151	\$74	\$0	\$521	\$0	\$182,245
		VP		\$156,092	\$9,104	\$1,424	\$77	\$10,355	\$895	\$101	\$49	\$0	\$0	\$21,920	\$200,017
		SVP		\$18,550	\$70,044	\$2,136	\$116	\$15,533	\$1,343	\$151	\$74	\$5,000	\$0	\$241,155	\$354,102
		VP		\$18,550	\$47,372	\$2,136	\$116	\$15,533	\$1,343	\$151	\$74	\$0	\$685	\$50,342	\$136,302
		VP		\$15,900	\$43,951	\$2,136	\$116	\$15,533	\$1,343	\$151	\$74	\$0	\$0	\$285,489	\$364,693
		VP		\$119,515	\$40,134	\$2,136	\$116	\$15,533	\$1,343	\$151	\$74	\$0	\$0	\$0	\$179,002
		SVP		\$144,489	\$3,086	\$534	\$29	\$3,883	\$336	\$38	\$19	\$0	\$0	\$16,745	\$169,159

\$12,860

\$2,136

\$116 \$15,533 \$1,343 \$151 \$74 \$0 \$53


\$8,415 \$236,044

\$195,363

Named Executive Officers, Officers' of Pacific Gas and Electric Company, and Non-Officers of Pacific Gas and Electric Company with Base Salaries of \$250,000 or more

BENEFITS OPPORTUNITY RECEIVED

Post-Retirement	Health and Welfare	Other	Total



Non Officers of Pecific	Gas and Electric Company	with Bose Salaries	of \$250 000 or more

Director	
Sr. Director	
Sr. Director	
Chief Counsel	
Managing Counsel	
Sr. Director	
Managing Counsel	
Chief Counsel	
Sr. Director	
Sr. Director	
Chief Counsel	
Sr. Director	
Managing Counsel	
Sr. Director	
Chief Counsel	
Sr. Director	
Managing Counsel	

Benefit Plans ¹⁵	Contribution Plans ¹⁶	Retirement Medical ¹⁷	Retirement Life ¹⁸	Medical ¹⁹	Dental ¹⁹	Vision ¹⁹	AD&D/ Life ¹⁹	Executive Health ²⁰	Fitness ²¹	Other Benefits ²²	Benefits Total
\$249,859	\$15,655	\$2,136	\$116	\$15,533	\$1,343	\$151	\$74	\$0	\$0	\$1,800	\$286,667
\$119,515	\$46,137	\$2,136	\$116	\$15,533	\$1,343	\$151	\$74	\$0	\$0	\$25,401	\$210,406
\$87,652	\$1,335	\$356	\$19	\$2,589	\$224	\$25	\$12	\$0	\$0	\$9,856	\$102,068
\$278,353	\$16,475	\$2,136	\$116	\$15,533	\$1,343	\$151	\$74	\$0	\$0	\$1,800	\$315,981
\$119,616	\$11,935	\$2,136	\$116	\$15,533	\$1,343	\$151	\$74	\$0	\$0	\$0	\$150,904
\$225,182	\$14,603	\$2,136	\$116	\$15,533	\$1,343	\$151	\$74	\$0	\$0	\$1,800	\$260,938
\$119,515	\$40,401	\$2,136	\$116	\$15,533	\$1,343	\$151	\$74	\$0	\$0	\$13,956	\$193,225
\$352,016	\$19,103	\$2,136	\$116	\$15,533	\$1,343	\$151	\$74	\$2,508	\$0	\$8,112	\$401,092
\$210,990	\$14,265	\$2,136	\$116	\$15,533	\$1,343	\$151	\$74	\$0	\$0	\$78,986	\$323,594
\$233,113	\$14,730	\$2,136	\$116	\$15,533	\$1,343	\$151	\$74	\$0	\$0	\$1,800	\$268,996
\$186,414	\$12,629	\$2,136	\$116	\$15,533	\$1,343	\$151	\$74	\$0	\$0	\$0	\$218,396
\$283,734	\$17,000	\$2,136	\$116	\$15,533	\$1,343	\$151	\$74	\$3,605	\$582	\$7,592	\$331,866
\$119,515	\$48,837	\$2,136	\$116	\$15,533	\$1,343	\$151	\$74	\$0	\$0	\$2,961	\$190,666
\$227,054	\$14,473	\$2,136	\$116	\$15,533	\$1,343	\$151	\$74	\$0	\$341	\$10,773	\$271,994
\$117,789	\$11,753	\$2,136	\$116	\$15,533	\$1,343	\$151	\$74	\$0	\$0	\$900	\$149,795
\$10,400	\$10,400	\$1,424	\$77	\$10,355	\$895	\$101	\$49	\$0	\$0	\$95,199	\$128,900
\$130,931	\$13,064	\$2,136	\$116	\$15,533	\$1,343	\$151	\$74	\$0	\$0	\$0	\$163,348
\$131,444	\$13,115	\$2,136	\$116	\$15,533	\$1,343	\$151	\$74	\$0	\$910	\$0	\$164,822
\$68,236	\$6,808	\$1,246	\$68	\$9,061	\$783	\$88	\$43	\$0	\$0	\$125	\$86,458
\$115,121	\$11,487	\$2,136	\$116	\$15,533	\$1,343	\$151	\$74	\$0	\$0	\$0	\$145,961
\$113,201	\$11,295	\$2,136	\$116	\$15,533	\$1,343	\$151	\$74	\$0	\$0	\$3,577	\$147,426
\$114,007	\$11,375	\$2,136	\$116	\$15,533	\$1,343	\$151	\$74	\$0	\$876	\$1,800	\$147,411
\$18,209	\$15,607	\$2,136	\$116	\$15,533	\$1,343	\$151	\$74	\$0	\$0	\$0	\$53,169
\$118,599	\$11,834	\$2,136	\$116	\$15,533	\$1,343	\$151	\$74	\$0	\$0	\$0	\$149,786
\$126,799	\$12,652	\$2,136	\$116	\$15,533	\$1,343	\$151	\$74	\$0	\$0	\$0	\$158,804
\$28,607	\$2,854	\$534	\$29	\$3,883	\$336	\$38	\$19	\$0	\$315	\$6,456	\$43,071
\$55,725	\$5,560	\$1,068	\$58	\$7,767	\$672	\$76	\$37	\$0	\$0	\$34,626	\$105,589
\$24,171	\$18,128	\$2,136	\$116	\$15,533	\$1,343	\$151	\$74	\$0	\$0	\$0	\$61,652
\$115,106	\$11,485	\$2,136	\$116	\$15,533	\$1,343	\$151	\$74	\$0	\$667	\$958	\$147,569
\$15,000	\$15,000	\$2,136	\$116	\$15,533	\$1,343	\$151	\$74	\$0	\$0	\$0	\$49,353
\$122,201	\$12,193	\$2,136	\$116	\$15,533	\$1,343	\$151	\$74	\$0	\$0	\$1,800	\$155,547
\$112,352	\$11,210	\$2,136	\$116	\$15,533	\$1,343	\$151	\$74	\$0	\$0	\$0	\$142,915
\$16,655	\$16,655	\$2,136	\$116	\$15,533	\$1,343	\$151	\$74	\$0	\$0	\$0	\$52,663
\$116,283	\$11,602	\$2,136	\$116	\$15,533	\$1,343	\$151	\$74	\$0	\$9,826	\$1,800	\$158,864
\$113,453	\$11,320	\$2,136	\$116	\$15,533	\$1,343	\$151	\$74	\$0	\$0	\$1,215	\$145,341
\$132,629	\$13,233	\$2,136	\$116	\$15,533	\$1,343	\$151	\$74	\$0	\$0	\$0	\$165,215
\$129,593	\$12,931	\$2,136	\$116	\$15,533	\$1,343	\$151	\$74	\$0	\$0	\$4,006	\$165,883
\$116,788	\$11,653	\$2,136	\$116	\$15,533	\$1,343	\$151	\$74	\$0	\$2,100	\$0	\$149,894
\$138,061	\$13,776	\$2,136	\$116	\$15,533	\$1,343	\$151	\$74	\$0	\$2,087	\$1,800	\$175,077

Defined

Defined

Post-

Post-

Sr. Director	
Sr. Director	
Sr. Director	
Managing Counsel	
Chief Counsel	
Senior Counsel	
Sr. Director	
Sr. Director	
Senior Counsel	
Sr. Director	
Managing Counsel	
Director	
Sr. Director	
Sr. Director	
Sr. Director	
Chief Counsel	
Managing Counsel	
Sr. Director	
Chief Counsel	
Sr. Director	

Named Executive Officers, Officers' of Pacific Gas and Electric Company, and Non-Officers of Pacific Gas and Electric Company with Base Salaries of \$250,000 or more

BENEFITS OPPORTUNITY RECEIVED

Post-Retirement	Health and Welfare	Other	Total

Defined Benefit	Defined Contribution	Post- Retirement	Post- Retirement				AD&D/	Executive		Other	Benefits
Plans ¹⁵	Plans ¹⁶	Medical ¹⁷	Life ¹⁸	Medical ¹⁹	Dental ¹⁹	Vision ¹⁹	Life ¹⁹	Health ²⁰	Fitness ²¹	Benefits ²²	Total
\$102,273	\$10,205	\$2,136	\$116	\$15,533	\$1,343	\$151	\$74	\$0	\$0	\$1,800	\$133,631
\$11,982	\$11,982	\$1,602	\$87	\$11,650	\$1,007	\$113	\$56	\$0	\$0	\$141,853	\$180,332
\$115,456	\$11,520	\$2,136	\$116	\$15,533	\$1,343	\$151	\$74	\$0	\$0	\$0	\$146,329
\$130,827	\$13,054	\$2,136	\$116	\$15,533	\$1,343	\$151	\$74	\$0	\$263	\$0	\$163,497
\$116,132	\$11,587	\$2,136	\$116	\$15,533	\$1,343	\$151	\$74	\$0	\$1,470	\$0	\$148,542
\$39,975	\$3,989	\$2,136	\$116	\$15,533	\$1,343	\$151	\$74	\$0	\$0	\$11,201	\$74,518
\$115,243	\$11,499	\$2,136	\$116	\$15,533	\$1,343	\$151	\$74	\$0	\$0	\$0	\$146,095
\$10,940	\$9,377	\$1,246	\$68	\$9,061	\$783	\$88	\$43	\$0	\$315	\$39,166	\$71,087
\$113,900	\$11,365	\$2,136	\$116	\$15,533	\$1,343	\$151	\$74	\$0	\$0	\$3,885	\$148,503
\$15,438	\$15,438	\$2,136	\$116	\$15,533	\$1,343	\$151	\$74	\$0	\$0	\$97,222	\$147,451
\$130,866	\$13,058	\$2,136	\$116	\$15,533	\$1,343	\$151	\$74	\$0	\$0	\$1,800	\$165,077
\$115,467	\$11,521	\$2,136	\$116	\$15,533	\$1,343	\$151	\$74	\$0	\$0	\$68,124	\$214,465
\$119,214	\$11,895	\$2,136	\$116	\$15,533	\$1,343	\$151	\$74	\$0	\$0	\$12,032	\$162,494
\$19,584	\$16,786	\$2,136	\$116	\$15,533	\$1,343	\$151	\$74	\$0	\$0	\$1,800	\$57,523
\$129,617	\$12,933	\$2,136	\$116	\$15,533	\$1,343	\$151	\$74	\$0	\$0	\$0	\$161,903
\$134,581	\$13,428	\$2,136	\$116	\$15,533	\$1,343	\$151	\$74	\$0	\$0	\$10,408	\$177,770
\$138,676	\$13,837	\$2,136	\$116	\$15,533	\$1,343	\$151	\$74	\$0	\$0	\$1,800	\$173,666
\$117,608	\$11,735	\$2,136	\$116	\$15,533	\$1,343	\$151	\$74	\$0	\$0	\$0	\$148,696
\$129,587	\$12,930	\$2,136	\$116	\$15,533	\$1,343	\$151	\$74	\$0	\$0	\$0	\$161,870
\$113,475	\$11,322	\$2,136	\$116	\$15,533	\$1,343	\$151	\$74	\$0	\$0	\$1,800	\$145,950

Named Executive Officers, Officers¹ of Pacific Gas and Electric Company, and Non-Officers of Pacific Gas and Electric Company with Base Salaries of \$250,000 or more

			Total Compensation Received or Deferred ²³	Total Benefits ²⁴	Expense Reimbursements	Aggregate Compensation
Officers Name Earley		closed Proxy Statement Chairman, Chief Executive Officer, and President	\$11,914,007	\$1,689,289	\$118,073	\$13,721,369
•	Anthony				•	
Halpin	Ed :	SVP, Generation and Chief Nuclear Officer	\$1,797,630	\$489,766	\$35,356	\$2,322,752
Mistry	Dinyar	SVP, Human Resources	\$1,079,033	\$324,212	\$8,756	\$1,412,001
Park	Hyun	SVP and General Counsel ⁸	\$2,593,846	\$577,686	\$14,013	\$3,185,545
Simon	John	EVP, Corporate Services and Human Resources	\$1,708,901	\$471,494	\$46,612	\$2,227,007
Stavropoulos	Nickolas	President, Gas	\$2,770,437	\$641,570	\$87,619	\$3,499,626
Thomason	David	VP, Chief Financial Officer and Controller	\$554,807	\$212,020	\$19,551	\$786,378
Wells	Jason	SVP and Chief Financial Officer	\$1,163,053	\$373,330	\$58,729	\$1,595,112
Williams	Geisha	President, Electric	\$2,880,983	\$675,745	\$83,091	\$3,639,819
Other Officers	of Pacific Gas a	NP VP	\$890,655	\$290,116	\$33,662	\$1,214,433
		VP	\$760,497	\$194,415	\$26,513	\$981,425
		VP	\$600,455	\$136,032	\$45,293	\$781,780
		VP	\$900,960	\$272,730	\$2,358	\$1,176,048
		SVP	\$1,860,839	\$489,763	\$19,651	\$2,370,253
		SVP	\$1,549,663	\$360,283	\$19,053	\$1,928,999
		VP	\$893,437	\$296,230	\$23,655	\$1,213,322
		VP	\$775,213	\$244,929	\$36,700	\$1,056,842
		SVP	\$1,431,270	\$343,702	\$39,179	\$1,814,151
		VP	\$897,607	\$233,736	\$16,613	\$1,147,956
		VP	\$758,970	\$250,356	\$40,108	\$1,049,434
		VP	\$780,597	\$245,856	\$6,739	\$1,033,192
		VP	\$794,973	\$246,966	\$4,208	\$1,046,147
		VP	\$439,678	\$202,505	\$44,204	\$686,387

Named Executive Officers, Officers¹ of Pacific Gas and Electric Company, and Non-Officers of Pacific Gas and Electric Company with Base Salaries of \$250,000 or more

AGGREGATE COMPENSATION

Total

Compensation Received or Total Aggregate Expense Benefits²⁴ Deferred²³ Reimbursements Compensation VP \$547,793 \$200,922 \$6,735 \$755,450 VP \$1,139,544 \$107,855 \$1,283,072 \$35,673 SVP \$1,201,744 \$336,650 \$33,698 \$1,572,092 VP \$753,018 \$240,207 \$53,807 \$1,047,032 VP \$870,606 \$274,026 \$9,575 \$1,154,207 VP \$660,770 \$186,121 \$11,407 \$858,298 SVP \$865,170 \$103,359 \$39,021 \$1,007,550 VP \$752,155 \$182,245 \$23,819 \$958,219 VP \$650,939 \$200,017 \$5,836 \$856,792 SVP \$834,812 \$354,102 \$9,078 \$1,197,992 VP \$494,799 \$136,302 \$29,447 \$660,548 VP \$463,807 \$364,693 \$46,412 \$874,912 VP \$599,357 \$179,002 \$22,818 \$801,177 SVP \$1,604,811 \$169,159 \$7,930 \$1,781,900 VP \$943,838 \$693,678 \$236,044 \$14,116 VP \$916,932 \$286,667 \$9,270 \$1,212,869 VP \$697,808 \$210,406 \$33,184 \$941,398 VP \$598,824 \$102,068 \$984 \$701,876 SVP \$1,097,547 \$315,981 \$76,209 \$1,489,737 VP \$581,042 \$150,904 \$18,232 \$750,178 VP \$839,565 \$260,938 \$33,500 \$1,134,003 VP \$885,777 \$193,225 \$1,101,999 \$22,997 SVP \$1,828,667 \$401,092 \$46,271 \$2,276,030 VP \$784,177 \$323,594 \$48,990 \$1,156,761 VP \$854,806 \$268,996 \$23,981 \$1,147,783

Named Executive Officers, Officers¹ of Pacific Gas and Electric Company, and Non-Officers of Pacific Gas and Electric Company with Base Salaries of \$250,000 or more

		Total Compensation Received or Deferred ²³	Total Benefits ²⁴	Expense Reimbursements	Aggregate Compensation
VP		\$718,172	\$218,396	\$4,658	\$941,226
SVP		\$1,107,748	\$331,866	\$30,293	\$1,469,907
VP		\$726,805	\$190,666	\$36,727	\$954,198
VP		\$875,225	\$271,994	\$12,914	\$1,160,133
Non-Officers of Pacific Gas and Electric Company with Ba	ase Salaries of \$250,000 or more				
Director		\$522,906	\$149,795	\$3,170	\$675,871
Sr Director		\$253,333	\$128,900	\$415	\$382,648
Sr Director		\$627,599	\$163,348	\$32,700	\$823,647
Chief Counsel		\$547,953	\$164,822	\$0	\$712,775
Managing Counsel		\$402,408	\$86,458	\$7,270	\$496,136
Sr Director		\$533,891	\$145,961	\$16,694	\$696,546
Sr Director		\$513,835	\$147,426	\$16,193	\$677,454
Sr Director		\$532,103	\$147,411	\$10,673	\$690,187
Sr Director		\$468,590	\$53,169	\$7,041	\$528,800
Sr Director		\$581,296	\$149,786	\$5,403	\$736,485
Managing Counsel	_	\$579,964	\$158,804	\$691	\$739,459
Chief Counsel		\$357,853	\$43,071	\$430	\$401,354
Sr Director		\$714,185	\$105,589	\$3,188	\$822,962
Sr Director		\$532,865	\$61,652	\$14,291	\$608,808
Chief Counsel		\$500,798	\$147,569	\$7,179	\$655,546
Sr Director		\$446,006	\$49,353	\$8,373	\$503,732
Managing Counsel		\$607,819	\$155,547	\$7,938	\$771,304
Sr Director		\$498,736	\$142,915	\$20,627	\$662,278
Sr Director		\$508,585	\$52,663	\$12,236	\$573,484

Named Executive Officers, Officers¹ of Pacific Gas and Electric Company, and Non-Officers of Pacific Gas and Electric Company with Base Salaries of \$250,000 or more

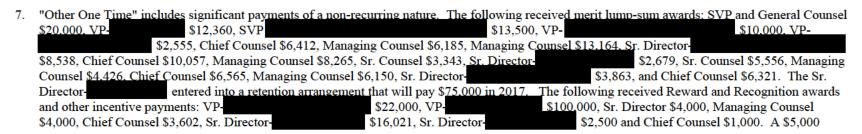
	Total Compensation Received or Deferred ²³	Total Benefits ²⁴	Expense Reimbursements	Aggregate Compensation
Sr Director	\$780,184	\$158,864	\$5,264	\$944,312
Sr Director	\$498,297	\$145,341	\$33,741	\$677,379
Sr Director	\$628,856	\$165,215	\$16,743	\$810,814
Chief Counsel	\$572,883	\$165,883	\$0	\$738,766
Sr Director	\$538,032	\$149,894	\$3,719	\$691,645
Managing Counsel	\$638,102	\$175,077	\$5,903	\$819,082
Sr Director	\$349,439	\$133,631	\$9,434	\$492,504
Sr Director	\$274,702	\$180,332	\$1,504	\$456,538
Sr Director	\$482,345	\$146,329	\$29,133	\$657,807
Managing Counsel	\$615,869	\$163,497	\$629	\$779,995
Chief Counsel	\$501,188	\$148,542	\$13,658	\$663,388
Senior Counsel	\$273,784	\$74,518	\$3,035	\$351,337
Sr Director	\$523,975	\$146,095	\$8,252	\$678,322
Sr Director	\$507,247	\$71,087	\$4,401	\$582,735
Senior Counsel	\$445,050	\$148,503	\$639	\$594,192
Sr Director	\$401,503	\$147,451	\$24,887	\$573,841
Managing Counsel	\$580,359	\$165,077	\$5,531	\$750,967
Director	\$511,506	\$214,465	\$34,017	\$759,988
Sr Director	\$542,756	\$162,494	\$4,420	\$709,670
Sr Director	\$463,145	\$57,523	\$17,581	\$538,249
Sr Director	\$600,749	\$161,903	\$12,445	\$775,097
Chief Counsel	\$542,100	\$177,770	\$1,204	\$721,074
Managing Counsel	\$621,268	\$173,666	\$0	\$794,934
Sr Director	\$542,327	\$148,696	\$6,816	\$697,839
Chief Counsel	\$535,987	\$161,870	\$1,001	\$698,858

Named Executive Officers, Officers¹ of Pacific Gas and Electric Company, and Non-Officers of Pacific Gas and Electric Company with Base Salaries of \$250,000 or more

	Total Compensation Received or	Total	Expense	Aggregate	
		Benefits ²⁴	Reimbursements	Compensation	
Sr Director	\$490,471	\$145,950	\$5,611	\$642,032	

<u>Notes</u>

- 1. Officers of Pacific Gas and Electric Company include those employees in positions with titles of Vice President or above. It does not include employees who function in an officer capacity solely for governance purposes such as assistant corporate secretary and assistant treasurer.
- 2. Reflects the annual base salary approved for March 1, 2016 or, upon hire/promotion.
- 3. Represents target Short-Term Incentive Plan award based on annual salary at March 1, 2016 or, upon hire/promotion. Target awards range from 30% to 125% of base salary. An overall company-wide STIP score is applied that can range from 0 to 2, depending on the extent to which objectives are met. 2016 objectives were based 50% on safety, 25% on customer satisfaction, and 25% on financial results. An individual performance modifier is then applied that can range from 0 to 1.5. Actual awards were paid in 2017.
- 4. Restricted stock units (RSUs) granted in 2016. Value is based on the grant date closing price of PG&E Corporation common stock. RSUs granted in 2016 generally vest in one-third increments over the first three years following the grant. Upon vesting, the RSUs settle in net shares of PG&E Corporation common stock.
- 5. Performance shares granted in 2016. Approximately 83% (based on grant date value) of the performance shares granted are subject to a total shareholder return measure. Generally, these performance shares vest, if at all, at the end of a three-year period, depending on PG&E Corporation's TSR relative to its comparator group. There will be no payout for TSR performance below the 25th percentile; there will be a 25% payout for TSR performance at the 25th percentile; there will be a 200% payout for performance at the 90th percentile. Approximately 17% (based on grant date value) of the performance shares granted are subject to equally weighted safety and cost efficiency measures. Generally, these performance shares vest, if at all, at the end of a three-year period, depending on actual results as compared to the established safety and cost efficiency goals, with a maximum payout factor of 200%. Upon vesting, performance shares settle in net shares of PG&E Corporation common stock. The value of performance shares using the TSR measure is based on the grant date fair value of a performance share as determined by Monte Carlo simulation. The value of performance shares using safety and cost efficiency measures is based on the grant date closing price of PG&E Corporation common stock.
- 6. Represents the annual perquisite allowance. The annual allowance ranges from \$15,000 to \$35,000, depending on officer level and is paid in cash, net of taxes. It is intended to cover items such as insurance, dues, membership fees, and security costs.



Reward and Recognition award was approved in	for the Sr. Director-	to be paid in January 20	<u>017. The following received</u>
payments pursuant to separation agreements: S	VP-	\$629,281, Sr. Director-	\$299,616, and Sr.
Director- \$187,000. A separa	ation agreement was reached with the VP-		providing for a
payment of \$459,651 to be made in March 201	7. A separation agreement was reached wi	th the VP	providing for a
payment of \$488,071 to be made in January, 20	017. The following received hiring bonuses	s: Sr. Director-	\$80,000, and Sr.
Director- \$75,000.	Chief Counsel received a payment of \$11.1	25 required by Healthy San Fran	cisco. Also includes the
following non-monetary awards: VP, Chief Fin	nancial Officer and Controller \$25, VP-	\$1,964, VP	\$304,
VP-	\$360, Managing Counsel \$2:	5, Sr. Director-	\$50, and Chief Counsel \$25.
			The

DCPP base retention program was created to retain the services of employees through the decommissioning of the Diablo Canyon Power Plant. The program is generally available to the broad population of employees at the power plant and is contingent on receiving approval from the CPUC. As proposed, the program provides payments equal to 25% of base salary to be paid in December of each year for the prior period of September 1 through August 31, with the initial period to commence September 1, 2016. The initial agreement is for a 4-year commitment period with any payments to be repaid if the employee voluntary resigns or transfers to a non-eligible position prior to completion of the commitment period.

- 8. Mr. Park, the SVP and General Counsel, was included in the 2016 proxy but was not named in the publicly disclosed 2017 proxy statement.
- 9. Represents actual base salary received or deferred during 2016.
- 10. Represents STIP payments received or deferred in 2016 for achievement of corporate or organizational objectives in 2015. Target awards range from 30% to 120% of base salary. A company-wide STIP performance score is applied which can range from 0 to 2.0, depending on the extent to which objectives are met. The company score used in calculating 2016 payments was 1.217. An individual performance modifier is also applied which can range from 0 to 1.5.
- 11. Represents the value realized from restricted stock units upon vesting in 2016. Amounts include dividends paid at the time the awards vested.
- 12. Represents the value realized from performance shares vesting in 2016. PG&E Corporation's TSR for the three-years ended December 31, 2015 ranked 8th relative to the 12 comparator companies resulting in a payout factor of 50%. Amounts include dividends paid at the time the awards vested.
- 13. Represents the perquisite allowance received or deferred in 2016. The annual allowance ranges from \$15,000 to \$35,000, depending on officer level and is paid in cash, net of taxes. It is intended to cover items such as insurance, dues, membership fees, and security costs.
- 14. "Other One Time" includes significant payments of a non-recurring nature. The following received merit lump-sum awards: SVP and General Counsel \$20,000, VP- \$12,360, SVP \$12,360, SVP \$13,500, VP- \$10,000, VP- \$10,000, VP- \$10,000, VP- \$2,555, Chief Counsel \$6,412, Managing Counsel \$6,185, Managing Counsel \$13,164, Sr. Director- \$2,679, Sr. Counsel \$5,556, Managing Counsel \$4,426, Chief Counsel \$6,565, Managing Counsel \$6,150, Sr. Director- \$3,863, and Chief Counsel \$6,321. The VP-

received \$75,000 pursuant to a prior year retention arrangement. The following received Reward and Recognition awards and other incentive payments: VP-\$22,000, VP-\$100,000, Sr. Director \$4,000, Managing Counsel \$4,000, Chief Counsel \$3,602, Sr. Director-\$16,021, Sr. Director-\$2,500 and Chief Counsel \$1,000. The following received payments pursuant to separation agreements: SVP-\$629,281, Sr. Director-\$299,616, \$187,000. The following received hiring bonuses: Sr. Directorand Sr. Director-\$80,000, and Sr. Director-\$75,000. Chief Counsel received a payment of \$11,125 required by Healthy San Francisco. Also includes the following non-monetary awards: VP, Chief Financial Officer and Controller \$25, VP-\$1,964, VP \$304, VP-\$1,085, Sr. Director-\$360, Managing Counsel \$25, Sr. Director-\$50, and Chief Counsel \$25.

- 15. Represents the value of benefits earned during 2016 under defined benefit pension plans. Values were determined by multiplying the estimated average value (45.1%) of benefits earned under the defined benefit pension plans using a final average pay formula by 2016 by eligible earnings. For employees using the cash balance formula, values were determined by multiplying eligible earnings by the appropriate crediting rate.
- 16. Represents the maximum company contributions to defined contribution plans. For the savings plans, the value is determined by multiplying 2016 actual base salary by 4.5% (6% for those participating in the cash balance feature of the retirement plan). The value for the Defined Contribution-Executive Supplemental Retirement plan is determined by multiplying eligible earning by 7%.
- 17. Represents the average annual cost, per employee, of post-retirement medical benefits. Amounts are prorated for employees that were not employed for the entire year.
- 18. Represents the average cost, per employee, of post-retirement life insurance. Amounts are prorated for employees that were not employed for the entire year.
- 19. Represents the average annual cost, per employee, for medical, dental, vision, AD&D insurance and life insurance. Amounts are prorated for employees that were not employed for the entire year. Regarding disability benefits, PG&E is self-insured. Liabilities are only recorded at the time a disability occurs. As none of the employees included in the section of the report have incurred a disability, no cost is reported here.
- Represents the cost of executive physicals provided to senior officers.
- 21. Represents a partial subsidy of health club dues.

22. Other benefits include relocation costs (VP
\$50,000, VP

\$48,542, VP
\$283,689, Sr. Director
\$95,199, Sr. Director
\$141,853, Sr. Director
\$97,222, and Director
\$50,400), subsidy for financial services (SVP and General Counsel \$7,715,

EVP-Corporate Services and Human Resources \$8,377, President-Gas \$8,322, SVP and Chief Financial Officer \$5,316, President-Electric \$8,274, SVP
\$8,112), car transportation services for commute and non-business travel (Chairman,

CEO and President \$3,176, and President-Electric \$19,951), and the sale of vacation (VP-T \$1,174, VP-\$21,920, \$16,745, VP-\$6,615, VP SVP-\$23,601, VP-\$9,856, VP-\$13,956, VP \$78,956, \$2,961, VP-\$10,773, Managing Counsel \$125, SVP-\$4,532, VP-\$3,577, Chief Counsel \$6,456, Sr. Director-\$34,626, Chief Counsel \$958, Sr. Director-Sr. Director-\$1,215, Chief Counsel \$4,006, Sr. Counsel \$11,201, Sr. Director-\$13,266, Sr. Counsel \$3,885, Director-\$17,724, Sr. Director-\$10,232, and Chief Counsel \$8,608). Also includes domestic partner benefits and the value of company-provided parking.

domestic paralet benefits and are value of company provided p

- 23. Total from Compensation Received or Deferred Schedule.
- 24. Total from Benefits Opportunity Received Schedule.

ATTACHMENT B

PACIFIC GAS AND ELECTRIC COMPANY PROPORTION OF COMPENSATION PAID DIRECTLY OR INDIRECTLY BY UTILITY CUSTOMERS FOR THE YEAR ENDED DECEMBER 31, 2016

In the 2014 General Rate Case (GRC), PG&E did not seek recovery of all of the costs included in "Aggregate Compensation". The 2014 GRC request excluded costs for the Long-Term Incentive Program, Special Incentive Stock Ownership Premiums, officer perquisite allowances, and the Short-Term Incentive Plan payments for officers. On the "Compensation Received or Deferred" schedule those costs are presented in the columns titled "Vested Restricted Stock Units", "Vested Performance Shares", "Other Annual", and "Other One Time." The amounts received by employees in 2016 for the Short-Term Incentive Plan reflect performance in 2015 and were accrued during 2015. As provided in the 2014 GRC decision, PG&E's recovery of Short-Term Incentive Plan awards for employees other than officers was reduced by \$41 million (31%). Assuming that the 2014 GRC and other proceedings provided for recovery of Base Salary, Total Benefits, and Expense Reimbursements, and 69% of the Short-Term Incentive Plan payments to non-officers, the proportion of "Aggregate Compensation" paid directly or indirectly by utility customers amounted to approximately 51%. Note that in computing this percentage, PG&E has not excluded the portion of "Aggregate Compensation" that is recorded below-the-line.

ATTACHMENT C



To the Management of PG&E Corporation:

We have performed the procedures enumerated in the Independent Accountants' Report on Applying Agreed-Upon Procedures dated May 1, 2017 ("Report"), solely to assist the management of PG&E Corporation ("PG&E") and Greenlining Institute ("parties") in verifying the full disclosure of the elements of the Executive and Non-Officer Compensation of PG&E Corporation and Pacific Gas and Electric Company ("2016 Compensation") which includes the elements of the PG&E Corporation 2016 Compensation Supplement to the General Order 77-M Report filed with the Public Utilities Commission of the State of California containing the Compensation Granted and Compensation Opportunity and the Compensation Received or Deferred ("2016 Compensation Supplement") prepared in accordance with the criteria specified therein for the year ended December 31, 2016 PG&E Corporation's management is responsible for the 2016 Compensation Supplement.

These agreed-upon procedures enumerated in our Report were agreed to by the parties, and we make no representations on the sufficiency of the procedures described in the Report either for the purpose for which that Report is prepared or for any other purpose.

The agreed-upon procedures engagement was conducted in accordance with attestation standards established by the American Institute of Certified Public Accountants.

Based on the procedures we performed, except as described in the accompanying Report and Exhibits, we noted no exceptions as disclosed on the accompanying 2016 Compensation Supplement. The elements of the accompanying 2016 Compensation Supplement are fully disclosed and clearly described; and are consistent with the books and records of PG&E, authorization of PG&E's Compensation Committee, and the documents filed with the Securities Exchange Commission and other sources available on the internet.

mad & auscistes . we

San Francisco, California May 1, 2017

ATTACHMENT D

PG&E Corporation Internet Links for Executive Compensation

PG&E Web Site: http://www.pgecorp.com/

Link to 2017 Proxy Statement:

http://d18rn0p25nwr6d.cloudfront.net/CIK-0001004980/fca72f2a-5abb-40a7-84be-8d12d9f983f8.pdf

Page Number Reference from 2017 Proxy Statement to Internet PDF Files:

Compensation Discussion and Analysis	Proxy Statement p. 39 - 57, PDF p. 47 - 67
Summary Compensation Table	Proxy Statement p. 58 - 59, PDF p. 68 - 69
Grants of Plan-Based Awards in 2016	Proxy Statement p. 60 - 61, PDF p. 70- 71
Outstanding Equity Awards at Fiscal Year-End - 2016	Proxy Statement p. 62, PDF p. 72
Option Exercises and Stock Vested During 2016	Proxy Statement p. 63, PDF p. 73
Pension Benefits - 2016	Proxy Statement p. 63 - 64, PDF p. 73 - 74
Non-Qualified Deferred Compensation - 2016	Proxy Statement p. 65 - 66, PDF p. 75 - 76

Link to PG&E Corporation 2014 Long-Term Incentive Plan as adopted effective May 12, 2014 and as amended effective January 1, 2016:

https://www.sec.gov/Archives/edgar/data/75488/000100498016000065/exhibit1042.htm

Link to PG&E Corporation 2006 Long-Term Incentive Plan, as amended through January 1, 2013:

http://www.sec.gov/Archives/edgar/data/75488/000100498013000013/ex1040.htm

Link to 2016 10-K Report from SEC Website:

https://www.sec.gov/Archives/edgar/data/75488/000100498017000006/form10k htm

Link to 2017 Proxy Statement from SEC Website:

https://www.sec.gov/Archives/edgar/data/1004980/000130817917000143/lpcg2017_def14a htm

Link to Form of Restricted Stock Unit Award agreement for 2016 grants under the PG&E Corporation 2014 Long-Term Incentive Plan:

https://www.sec.gov/Archives/edgar/data/75488/000100498017000006/exhibit1055.htm

Link to Form of Performance Share Agreement subject to financial goals for 2016 Grants under the PG&E Corporation 2014 Long-Term Incentive Plan:

https://www.sec.gov/Archives/edgar/data/75488/000100498017000006/exhibit1061.htm

Link to Form of Performance Share Agreement subject to safety and affordability goals for 2016 Grants under the PG&E Corporation 2014 Long-Term Incentive Plan:

https://www.sec.gov/Archives/edgar/data/75488/000100498017000006/exhibit1063.htm

Link to Restricted Stock Unit Agreement between Anthony F. Earley, Jr. and PG&E Corporation for 2016 grant under the PG&E Corporation 2014 Long-Term Incentive Plan:

https://www.sec.gov/Archives/edgar/data/75488/000100498017000006/exhibit1007.htm

Link to Performance Share Agreement subject to financial goals between Anthony F. Earley, Jr. and PG&E Corporation for 2016 grant under the PG&E Corporation 2006 Long-Term Incentive Plan:

https://www.sec.gov/Archives/edgar/data/75488/000100498017000006/exhibit1012.htm

Link to Performance Share Agreement subject to safety and affordability goals between Anthony F. Earley, Jr. and PG&E Corporation for 2016 grant under the PG&E Corporation 2014 Long-Term Incentive Plan:

https://www.sec.gov/Archives/edgar/data/75488/000100498017000006/exhibit1014.htm

Link to Non-Annual Restricted Stock Unit Agreement between Dinyar Mistry and PG&E Corporation for 2016 grant under the PG&E Corporation 2014 Long-Term Incentive Plan:

https://www.sec.gov/Archives/edgar/data/75488/000100498016000073/exhibit1002.htm

Link to Non-Annual Restricted Stock Unit Agreement between David Thomason and PG&E Corporation for 2016 grant under the PG&E Corporation 2014 Long-Term Incentive Plan:

 $\underline{https://www.sec.gov/Archives/edgar/data/75488/000100498016000097/exhibit1001.htm}$

Link to Performance Share Agreement subject to financial goals between David Thomason and PG&E Corporation for 2016 grant under the PG&E Corporation 2014 Long-Term Incentive Plan:

https://www.sec.gov/Archives/edgar/data/75488/000100498016000097/exhibit1002.htm

Link to Performance Share Agreement subject to safety and affordability goals between David Thomason and PG&E Corporation for 2016 grant under the PG&E Corporation 2014 Long-Term Incentive Plan:

https://www.sec.gov/Archives/edgar/data/75488/000100498016000097/exhibit1003.htm

Link to Non-Annual Restricted Stock Unit Agreement between Edward Halpin and PG&E Corporation for 2016 grant under the PG&E Corporation 2014 Long-Term Incentive Plan:

https://www.sec.gov/Archives/edgar/data/75488/000100498017000006/exhibit1032 htm

Link to Description of Short-Term Incentive Plan for Officers for 2015: https://www.sec.gov/Archives/edgar/data/75488/000100498015000038/ex1003.htm

 $\label{link to Description of Short-Term Incentive Plan for Officers for 2016: $$ $$ $$ https://www.sec.gov/Archives/edgar/data/75488/000114036116054058/form8k htm $$ $$ $$ $$$