

Dr. Jake Beniflah
Executive Director
Center for Multicultural Science

A Presentation for En Banc - October 8, 2015

CPUC Supplier Diversity Study

### **Economic Power of California**

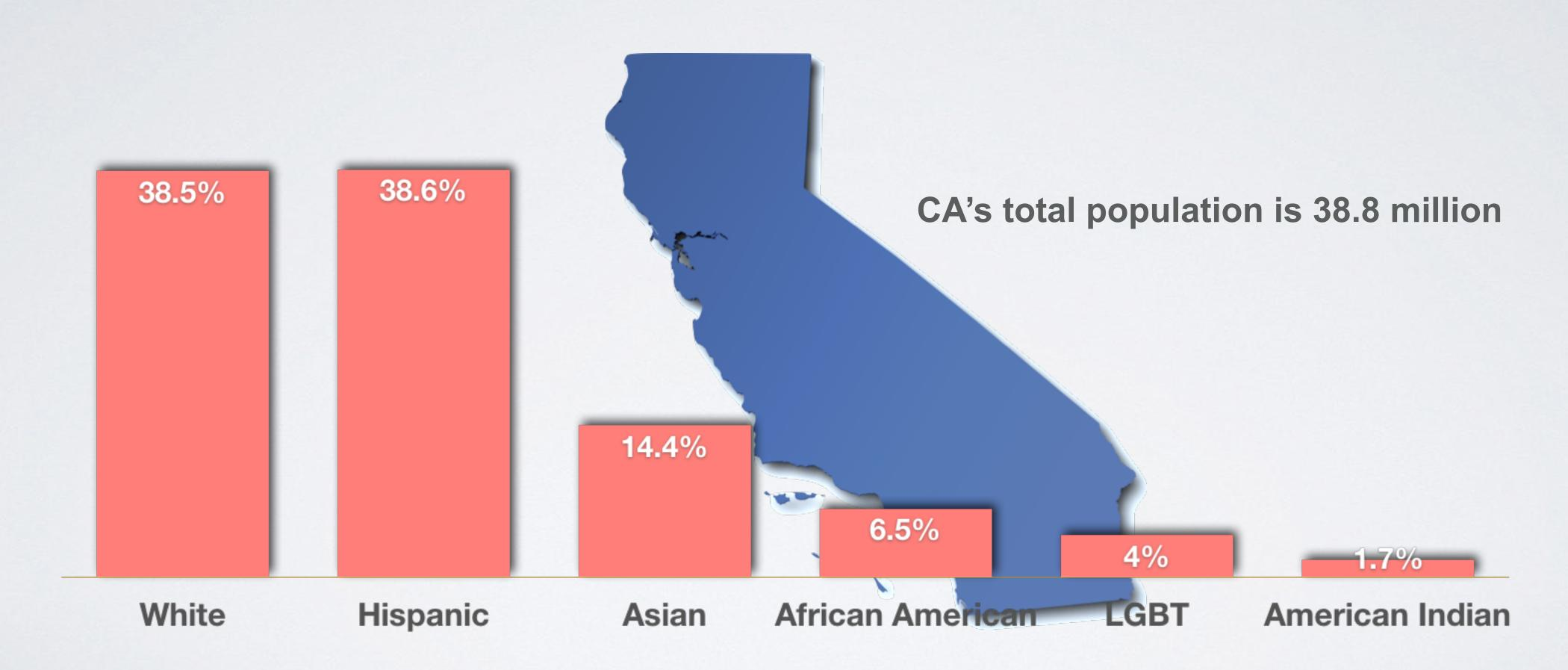
California is considered the 8th largest economy in the world (GDP)



Source: World Bank (2014)

## Demographic Power of California

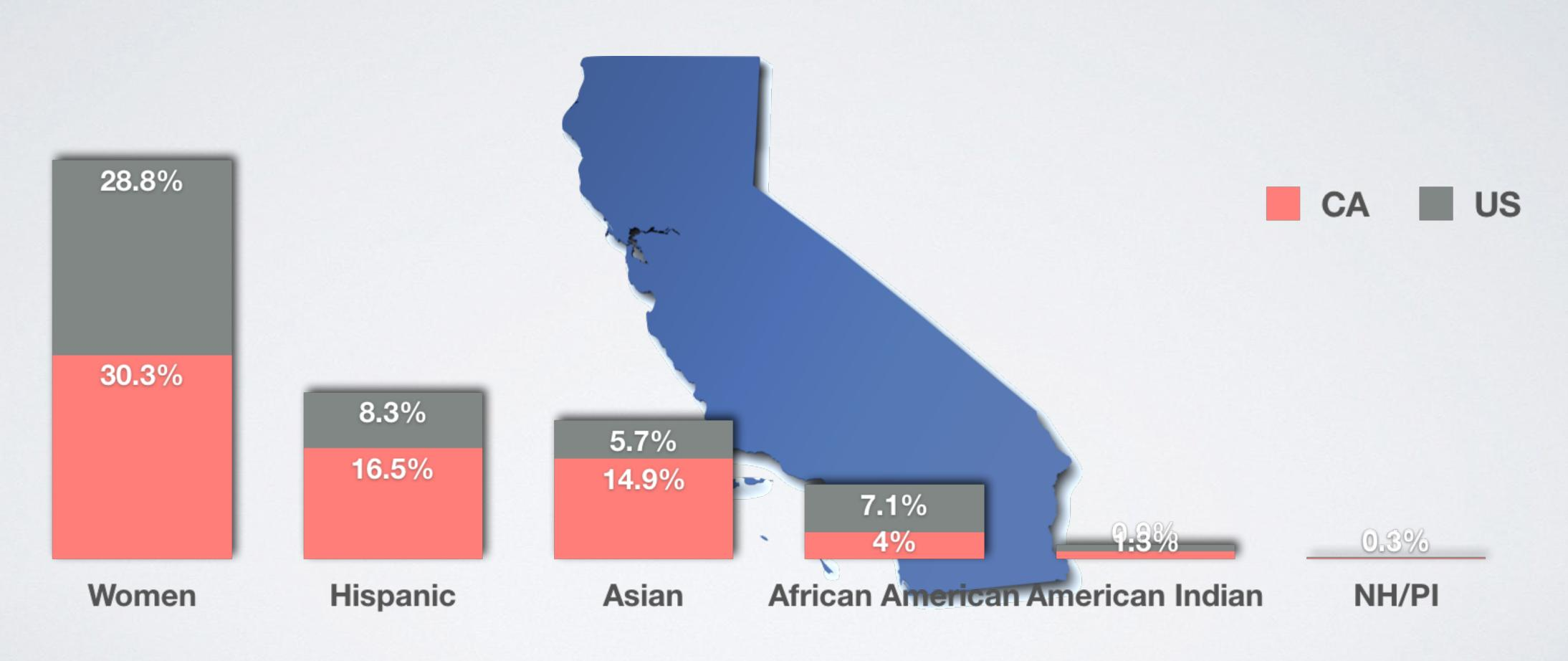
In 2015, California became a majority "minority" state due to growing diverse population



Source: US Census (2014)

### **Small Business Power of California**

Ethnic/racial diversity is a key to driving CA's small business engine



Source: US Census (2014)

# **CPUC Supplier Diversity Study**

First ever study to quantify supplier diversity to GO 156



#### General Order 156: A Study to Quantify the Value of Supplier Diversity

#### Authors:

#### Stephanie Green

Supplier Diversity Manager
California Public Utilities Commission
stephanie.green@cpuc.ca.gov

#### **Douglas Phason**

Supplier Diversity Officer
California Public Utilities Commission
douglas.phason@cpuc.ca.gov

#### Dr. Jake Beniflah

Executive Director
The Center for Multicultural Science
jake@multicultural-science.org

September 28, 2015

September 28, 2015



# **CPUC Supplier Diversity Study**

# Methodology



8,600 companies in Clearinghouse database Approx. 3,000 identified, 342 responses (11%)

### Certification





47%



1%

18%

1%

### Industries



20% "Construction;" 25% "Professional, Scientific and Technical Services;" 34% "Other" services

70% "Owners," 15% "Managers," 6% "Directors," and 9% from "Other"

## Geography

82% of all respondents said they were headquartered in the Bay Area (23%) and the Los Angeles regions (59%)

44% percent of all respondents said they did business in every county in California

## **Total CA Gross Receipts**

About 60% of respondents earned \$4 million or less in gross receipts in 2014



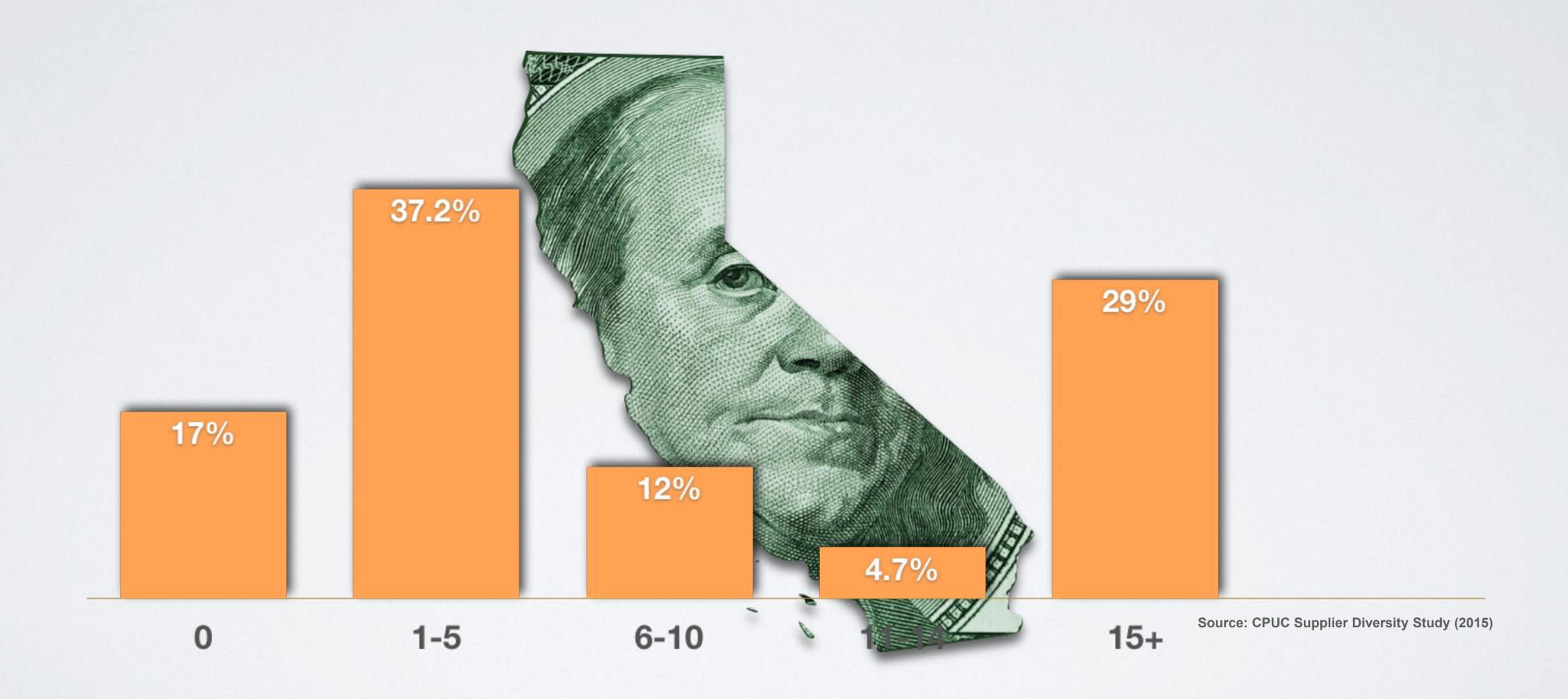
# **CA Gross Receipts Based on Utility Contracts**

60% of respondents had utility contracts worth \$500,000 or less in 2014



### **Number of Total Contracts**

37% of respondents were awarded 1-5 contracts in 2014




### **Dollar Value of Total Contracts Awarded**

26% of respondents were awarded \$1-4.9 million in total contracts in 2014



## **Number of Utility Contracts**

Close to Half (47%) of respondents were awarded 1-5 utility contracts in 2014



Q18: Based on the total number of contract awarded, how many contracts were you awarded by the utility companies in 2014?

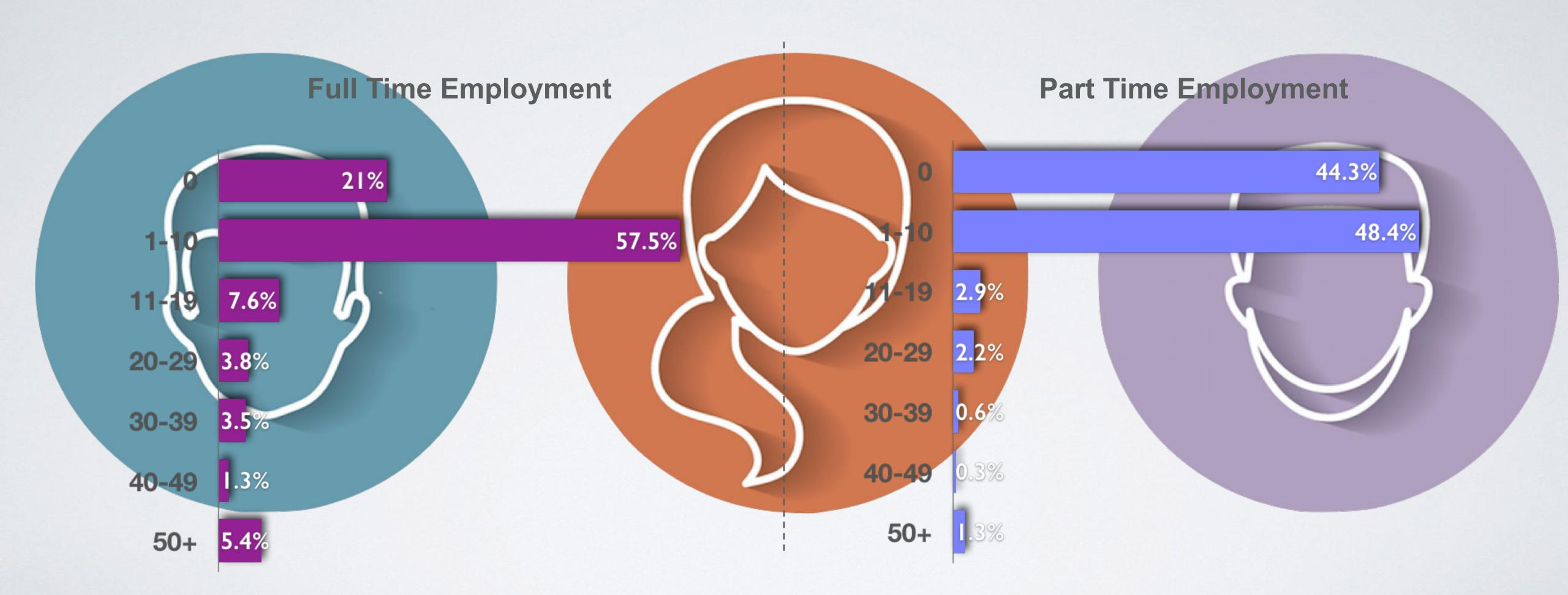
## Dollar Value of Utility Contracts Awarded

Close to Half (47%) of respondents were awarded utility contracts worth \$50,000 or less in 2014



## **Employment - FT and PT**

57% and 48% of respondents hired 1-10 FT and PT employees respectively in 2014



Source: CPUC Supplier Diversity Study (2015)

### **State Taxes**

80% of respondents paid \$500,000 or less in CA States taxes in 2014



# Outsourcing

63% of respondents in study sub-contracted to diverse suppliers





### What's Next?

Conduct Phase 2 study in 2016 to delve into "best practices" of diverse suppliers part of GO 156

Continue to measure progress and challenges of diverse suppliers in 2017 to drive superior value



#### http://www.cpuc.ca.gov/PUC/supplierdiversity/



#### General Order 156: A Study to Quantify the Value of Supplier Diversity

Authors:

#### Stephanie Green

Supplier Diversity Manager
California Public Utilities Commission
stephanie.green@cpuc.ca.gov

#### **Douglas Phason**

Supplier Diversity Officer
California Public Utilities Commission
douglas.phason@cpuc.ca.gov

#### Dr. Jake Beniflah

Executive Director
The Center for Multicultural Science
jake@multicultural-science.org

September 28, 2015

September 28, 2015

